Primordial black hole formation from a nonspherical density profile with a misaligned deformation tensor

Chul-Moon Yoo*

Division of Particle and Astrophysical Science, Graduate School of Science,

Nagoya University, Nagoya 464-8602, Japan

We perform the numerical simulation of primordial black hole formation from a nonspherical profile of the initial curvature perturbation ζ . We consider the background expanding universe filled with the perfect fluid with the linear equation of state $p = w\rho$ (w = 1/3 or 1/5), where p and ρ are the pressure and the energy density, respectively. The initial condition is set in a way such that the principal directions of the second derivatives of ζ and $\Delta \zeta$ at the central peak are misaligned, where Δ is the Laplacian. In this setting, since the linearized density is proportional to $\Delta \zeta$, the inertia tensor and deformation tensor $\partial_i \partial_j \zeta$ are misaligned. Thus tidal torque may act and the spin of a resultant primordial black hole would be non-zero in general, although it is estimated to be very small from previous perturbative analyses. As a result, we do not find a finite value of the spin within our numerical precision, giving support for the negligibly small value of the black hole spin for $1/5 \leq w \leq 1/3$. More specifically, our results suggest that the dimensionless PBH spin s is typically so small that $s \ll 0.1$ for $w \gtrsim 0.2$.

^{*}Electronic address: yoo.chulmoon.k6@f.mail.nagoya-u.ac.jp

I. INTRODUCTION

The possibility of black hole formation in the early universe has been proposed in Refs. [1–3] more than half a century ago. Since then, it had been a fascinating but relatively minor possible scenario until the first detection of the gravitational waves from a binary black hole [4]. However, after the possibility for the binary to originate from primordial black holes (PBHs) is pointed out [5], people started to realize the utility of PBHs for many kinds of subjects in cosmology and astrophysics.

PBHs are the remnants of primordial inhomogeneity and there is no doubt that black holes can be formed if sufficiently over-dense regions exist in the early universe. They may play the role of dark matter [6–8] or could be the source of micro-lensing events [9] and/or black hole binaries observed by the gravitational waves [5, 10–12]. In addition, they may be the seeds of supermassive black holes and cosmic structures [13–19]. Another attractive observable associated with large primordial perturbations is the gravitational waves induced by the primordial curvature perturbations [20–29]. Since the induced gravitational waves and PBHs share the primordial curvature perturbations as those origins, combination of those observations are attractive tools to probe the early universe.

In this paper, we focus on the PBH formation in a nonspherical setting and possible generation of the black hole spin. Although spherically symmetric dynamics for PBH formation has been mainly considered [30–49] for many years, we can also find several works in which nonspherical PBH formation is considered [50–59]. Some of them [50, 51, 53] focus on the PBH formation in a matter-dominated universe, in which the non-spherical collapse would be essential for understanding the criterion of the PBH formation. In the case of a radiation-dominated universe [52, 54–56], the pressure gradient is the main obstacle to PBH formation and a large amplitude of the curvature perturbation is required. Then, according to the peak theory [60], the system approaches a spherically symmetric configuration in the high peak limit, so that the deviation from the spherical configuration becomes relatively ineffective. The situation would not change much for the cases of somewhat softer equations of states [58].

The previous works [54, 55, 58] suggest that, for the case of a perfect fluid with nonnegligible pressure, the PBH spin is negligibly small immediately after the formation. Nevertheless, the PBH spin has been estimated based on the perturbative analyses and nonlinear simulation with a standard initial setting has not been done yet (see Refs. [57, 59] for simulations with massive and massless scalar fields). The purpose of this work is to check the validity of the results obtained in Refs. [54, 55, 58] through fully non-linear numerical simulations. Therefore, following the setting in Refs. [54, 55, 58], we consider only one field variable, which corresponds to the growing mode solution of the curvature perturbation in the long-wavelength limit, characterizing the initial condition. Then we suppose the tidal torque as the mechanism to generate angular momentum transfer. That is, we do not explicitly introduce the initial angular momentum in an ad-hoc manner, and check the efficiency of the tidal torque in the PBH formation.

Throughout this paper, we use the geometrized units in which both the speed of light

and Newton's gravitational constant are set to unity, c = G = 1.

II. BASIC SETUPS

First, let us introduce the characteristic comoving length scale 1/k for the initial perturbation. Since we are interested in the perturbations which are initially super-horizon scale, we assume $\epsilon := k/(a_iH_i) \ll 1$ with a_i and H_i being the scale factor and the Hubble expansion rate at the initial time, respectively. For simplicity, hereafter we assume that the matter field is given by the perfect fluid with the linear equation of states $p = w\rho$, where p and ρ are the pressure and the energy density of the fluid. In this paper, we consider the two specific values 1/3 and 1/5 for w. Growing mode solutions for super-horizon scale perturbations can be obtained by performing the gradient expansion [32, 38] and it turns out that, at the leading order, the solution can be characterized by the conformal factor of the spatial metric given as an arbitrary function of spatial coordinates x^i . Following a convention, we write the spatial metric of the initial condition as $e^{-2\zeta(x)}a_i^2\eta_{ij}$, where η_{ij} is the reference flat metric and ζ is an arbitrary function of the spatial coordinates x. We simply call ζ the curvature perturbation hereafter.

In practice, setting the functional form of ζ , we calculate all geometrical variables following Ref. [38] with the uniform Hubble (constant-mean-curvature) slicing and the normal coordinates (vanishing shift vectors). Then the fluid variables are calculated by using the exact form of the Hamiltonian and momentum constraint equations. That is, the fluid configuration is set in a way such that the constraint equations are satisfied within the machine's precision. The configuration is also consistent with the long-wavelength approximation as long as the typical length scale a_i/k of the perturbation is sufficiently larger than the Hubble length $1/H_i$.

For the numerical simulation, we only consider the numerical domain given by $-L \leq X \leq L$, $0 \leq Y \leq L$ and $0 \leq Z \leq L$, where X, Y and Z are the reference Cartesian coordinates. We note that the Cartesian coordinates can be different from the reference spatial coordinates x^i in general. Indeed, we will introduce scale-up coordinates as x^i later. We identify the boundary surface $(0 < X \leq L, Y = 0, 0 \leq Z \leq L)$ as $(-L \leq X < 0, Y = 0, 0 \leq Z \leq L)$ with the π rotation around Z axis (see Fig. 1). The reflection symmetries are assumed for other boundary surfaces. The numerical region and the boundary conditions are summarized in Fig. 1.

In this paper, we use the following specific functional form of ζ :

$$\begin{aligned} \zeta &= -\mu \Big[1 + \frac{1}{2} \left(k_1^2 (X+Y)^2 / 2 + k_2^2 (X-Y)^2 / 2 + k_3^2 Z^2 \right) \\ &+ \frac{1}{4} \left(k_1^2 (X+Y)^2 / 2 + k_2^2 (X-Y)^2 / 2 + k_3^2 Z^2 \right)^2 \\ &+ \frac{1}{280} k^2 R^2 \left(9\kappa_1^2 - \kappa_2^2 - \kappa_3^2 \right) X^2 + (\kappa_1^2 - 9\kappa_2^2 + \kappa_3^2) Y^2 + (\kappa_1^2 + \kappa_2^2 - 9\kappa_3^2) Z^2 \Big]^{-1} \\ &+ \exp \left[-\frac{1}{2880} k^6 R^6 \right], \end{aligned}$$
(1)

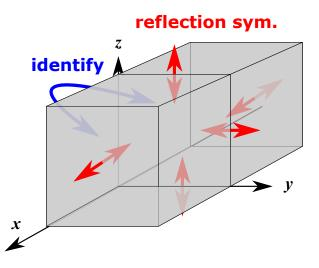


FIG. 1: The numerical region and boundary conditions.

where

$$R^2 = X^2 + Y^2 + Z^2, (2)$$

$$k_1^2 = \frac{1}{3} \left(\hat{\xi}_1 + 3\hat{\xi}_2 + \hat{\xi}_3 \right), \tag{3}$$

$$k_2^2 = \frac{1}{3} \left(\hat{\xi}_1 - 3\hat{\xi}_2 + \hat{\xi}_3 \right), \tag{4}$$

$$k_3^2 = \frac{1}{3} \left(\hat{\xi}_1 - 2\hat{\xi}_3 \right), \tag{5}$$

$$\kappa_1^2 = \frac{1}{3} \left(\tilde{\xi}_1 + 3\tilde{\xi}_2 + \tilde{\xi}_3 \right), \tag{6}$$

$$\kappa_2^2 = \frac{1}{3} \left(\tilde{\xi}_1 - 3\tilde{\xi}_2 + \tilde{\xi}_3 \right), \tag{7}$$

$$\kappa_3^2 = \frac{1}{3} \left(\tilde{\xi}_1 - 2\tilde{\xi}_3 \right) \tag{8}$$

with

$$k^{2} = \sum_{i=1,2,3} k_{i}^{2} = \hat{\xi}_{1} = \sum_{i=1,2,3} \kappa_{i}^{2} = \tilde{\xi}_{1} = 100/L^{2},$$
$$\hat{\xi}_{2} = 10/L^{2}, \ \tilde{\xi}_{2} = 15/L^{2}, \ \hat{\xi}_{3} = \tilde{\xi}_{3} = 0.$$
(9)

There are some reasons for using this specific form of the curvature perturbation ζ .

First, by expanding ζ around the origin, we can find

$$\frac{\zeta}{\mu} \simeq -1 + \frac{1}{2} \left(k_1^2 (X+Y)^2 / 2 + k_2^2 (X-Y)^2 / 2 + k_3^2 Z^2 \right) + \mathcal{O}(R^4), \tag{10}$$

$$\frac{\Delta\zeta}{\mu k^2} \simeq 1 - \frac{1}{2} \left(\kappa_1^2 X^2 + \kappa_2^2 Y^2 + \kappa_3^2 Z^2 \right) + \mathcal{O}(R^4), \tag{11}$$

where \triangle is the Laplacian for the reference flat metric. Since the linear density perturbation δ is proportional to $\triangle \zeta$, the principal directions of the deformation tensor $\partial_i \partial_j \zeta$ and the

inertia tensor are misaligned with each other with $\pi/4$. Because of this misalignment, we may expect the tidal torque acts and the gravitational collapse is accompanied by the rotation [54, 55]. The last factor $\exp\left[-\frac{1}{2880}k^6R^6\right]$ is multiplied to realize $\zeta \simeq 0$ around the outer boundary. In practice, we also introduce a window function as in Ref. [61] to regularize ζ in the vicinity of the outer boundary (see Eq. (24) in Ref. [61] for the specific form of the window function).

The eigenvalues of the inertia and deformation tensors k_i and κ_i are characterized by $\hat{\xi}_i$ and $\tilde{\xi}_i$. The reason for using this expression is in the probability distribution based on the peak theory for those parameters [60]. Let us introduce the *n*-th order gradient moment σ_n [60]. According to the peak theory, the values of $-\zeta|_{\text{peak}}/\sigma_0$, $\Delta\zeta|_{\text{peak}}/\sigma_2$ and $-\Delta\Delta\zeta|_{\text{peak}}/\sigma_4$ are significantly correlated with each other (see Eq. (A7) in Ref. [62] for the probability distribution function), where $|_{\text{peak}}$ indicates the value at the peak. From these correlations, we expect that the orders of magnitude for those variables are similar to each other. Here we simply assumed $-\zeta k^2 \kappa^2 = \Delta\zeta \kappa^2 = -\Delta\Delta\zeta = \mu k^2 \kappa^2$ at the peak with $k^2 = \hat{\xi}_1 = \kappa^2 = \tilde{\xi}_1$. The probability distribution of $\xi_2 := \hat{\xi}_2/\sigma_2$ and $\xi_3 := \hat{\xi}_3/\sigma_2$ are given by

$$P(\xi_2,\xi_3) = \frac{5^{5/2}3^2}{\sqrt{2\pi}}\xi_2(\xi_2^2 - \xi_3^2) \exp\left[-\frac{5}{2}(3\xi_2^2 + \xi_3^2)\right]$$
(12)

without correlation with $-\zeta|_{\text{peak}}/\sigma_0$ and $\bigtriangleup \zeta|_{\text{peak}}/\sigma_2$ (see, e.g., Eqs.(2-6) in Ref. [56] with $\lambda_2 \leftrightarrow \lambda_3$). The parameter region of ξ_2 and ξ_3 are restricted to $-\xi_2 \leq \xi_3 \leq -\xi_2$ and $0 \leq \xi_2$. Then we choose the most probable value for ξ_3 , namely, $\xi_3 = 0$. We can make a similar argument for $\tilde{\xi}_3$ assigning $\bigtriangleup \zeta$ to the role of ζ in the above discussion. Thus we set $\hat{\xi}_3 = \tilde{\xi}_3 = 0$. Then the probability distribution for ξ_2 takes the maximum value at $\xi_2 = 1/\sqrt{5} \simeq 0.45$. Therefore we can roughly estimate the typical value of $\hat{\xi}_2$ as $\hat{\xi}_2 = \frac{\xi_2 \sigma_2}{\sqrt{5}} \sim k^2 \sigma/\sqrt{5} = 100 \sigma/(\sqrt{5}L^2)$ with σ^2 being the typical amplitude of the curvature power spectrum. Since, for PBH formation scenario, the value of σ is typically given by $\sigma < 0.1$, we may evaluate the value of $\hat{\xi}_2$ as $\hat{\xi}_2 \lesssim 5/L^2$. Therefore the values of $\hat{\xi}_2 = 10/L^2$ and $\tilde{\xi}_2 = 15/L^2$ are unexpectedly large. These large values of $\hat{\xi}_2$ and $\tilde{\xi}_2$ together with the finely tuned misalignment angle $\pi/4$ are assumed to make the tidal torque more effective. That is, the setting is optimized for the generation of the PBH spin, and the value of the PBH spin is expected to be larger than the typical value.

III. TIME EVOLUTION

Our simulation code is based on the COSMOS code developed in Refs. [63, 64]. For the simulation, we follow the numerical schemes adopted in Ref. [56], newly implementing a mesh-refinement procedure in the central region. The 4th-order Runge-Kutta method with the BSSN (Baumgarte-Shapiro-Shibata-Nakamura) formalism is used for solving the Einstein equations [65, 66]. For the spatial coordinates, we employ the scale-up coordinates introduced in Ref. [61] with the parameter $\eta = 10$, where the ratio between the scale-up coordinate interval Δx and the Cartesian coordinate interval ΔX is given by $\Delta x/\Delta X =$ $1 + \eta$ at the center. For the mesh refinement, we introduce two upper layers to resolve the gravitational collapse around the center. Therefore 4 times finer resolution is realized near the center when they are introduced. We start the calculation with the single layer, and the upper layers are introduced when the value of the lapse function gets smaller than 0.1 and 0.05 at the origin¹. For the initial condition, we set $a_i = 1$ and $H_i = 50/L = 5k$. The number of grids for each side is taken as 60, 70 and 80 for the initial lowest layer, and the convergence is checked.

First, let us show the existence of the threshold value of the amplitude μ for the black hole formation. In order to explicitly show the existence of the threshold value, we show the time evolution of the value of the lapse function at the origin. In our gauge condition for the numerical simulation, the value of the lapse function significantly decreases and approaches zero before the horizon formation. On the other hand, if the value of the amplitude μ is not sufficiently large, the value of the lapse function at the origin bounces back and no horizon formation is observed. In Fig. 2, we show the value of the lapse function at the origin as a function of the coordinate time. From the behavior of the lapse function, we can see that

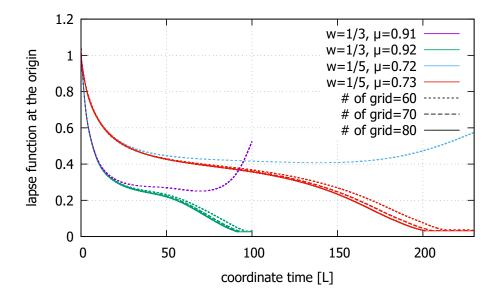


FIG. 2: The time evolution of the lapse function at the origin. The detection of the horizon triggers the excision procedure inside the horizon and the lapse function at the origin is fixed after that.

¹ The values at newly introduced grid points are evaluated by the Lagrange interpolation. In the upper layer, 7 grid points on the boundary are regarded as buffer points, and 3 of them (every two) are shared with the lower layer. In an iteration step of the time evolution, first, the values on the buffer grid points are evaluated by the interpolation from the values on the lower layer. Then the values at the inner 4 buffer points are evaluated by solving the evolution equations while the values at the outer 3 points are evaluated by the interpolation from the values on the lower layer. In the inside bulk region, the values obtained by the time evolution are kept and taken to the lower layer grid points while, for the buffer grid points, they are discarded just before the next evolution step of the lower layer.

there are threshold values of μ between 0.91 and 0.92 for w = 1/3 and between 0.72 and 0.73 for the w = 1/5 case.

Hereafter we show the results for the case $I:(w, \mu) = (1/3, 0.92)$ and case $II:(w, \mu) = (1/5, 0.73)$, that is, the cases slightly above the threshold values. First, let us show the violation of the Hamiltonian constraint in Fig. 3. The violation of the Hamiltonian constraint

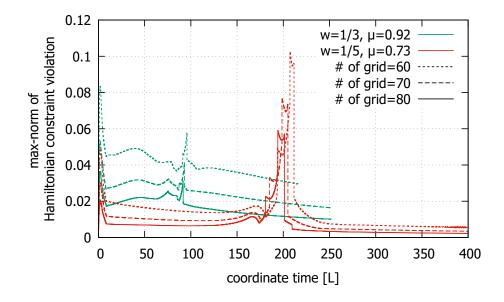


FIG. 3: Time evolution of the normalized max-norm of the Hamiltonian constraint violation.

is evaluated at each grid point with an appropriate normalization, and the maximum value H_{max} is taken including the grid points on the higher layers if they exist. We excluded the grid points well inside the horizon for the evaluation of the constraint violation. A discontinuous change can happen when a higher layer is introduced or the horizon is formed. In addition, depending on how to exclude the grid points inside the horizon, the value of H_{max} slightly changes. Due to this dependence, a discontinuous change also may be observed when the calculation is terminated once and continued with the data at the termination (it can be seen at around t = 210L for the red solid line in Fig. 3). Overall, the constraint violation is acceptably small outside the horizon and reasonable convergent behaviors with different resolutions can be found.

Let us show the snapshots of the contour map of the fluid comoving density on the z = Z = 0 plane in Figs. 4 and 5. It can be seen that the system is highly non-spherical until the apparent horizon forms. The time evolutions of the contour map show oscillating behaviors rather than rotation. The two cases (I and II) are qualitatively similar to each other if the time scale is appropriately tuned.



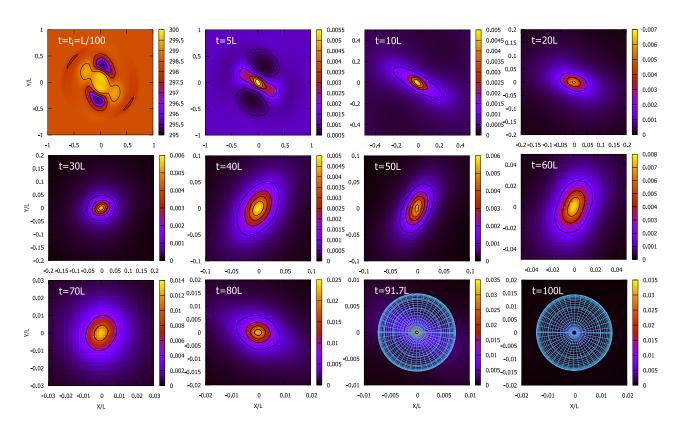


FIG. 4: Snapshots of the contour map of the fluid comoving density on the z = Z = 0 plane for the case I: $(w, \mu) = (1/3, 0.92)$. The figures are described in the Cartesian coordinates X and Y. The green meshes in the last two panels describe the apparent horizon. The horizon is first found at the time t = 91.7L.

IV. EVALUATION OF SPIN AND ASPHERICITY OF THE HORIZON

In this section, we try to estimate the spin and asphericity of the black hole by using geometrical quantities of the horizon. In a realistic situation, if we can perform the numerical simulation for a sufficiently long time. The black hole would approach a stationary asymptotically flat black hole, namely, a Kerr black hole, because the size of the cosmological horizon becomes much larger than the black hole horizon scale and the effect of accretion becomes negligible. First, let us check the accretion effect by plotting the time evolution of the horizon area A. We plot the value $\sqrt{A/(4\pi)}/(2M_H)$ rather than A itself noting that $\sqrt{A/(4\pi)}$ has the mass dimension, where M_H is the horizon mass defined in Eq. (A6). For case I, the mass accretion almost ends around t = 150L. For case II, although the area of the horizon is gradually increasing even around t = 400L, the contribution of the accreting mass is expected to be subdominant for the black hole.

In order to evaluate the spin of the black hole, let us refer to the Kerr black hole with the mass M and the spin parameter a. The area of the horizon A_{Kerr} is given by

$$A_{\text{Kerr}} = 8\pi (M^2 + \sqrt{M^4 - a^2 M^2}).$$
(13)

The equatorial circumference d_{Kerr} and meridional circumference ℓ_{Kerr} of the Kerr black hole

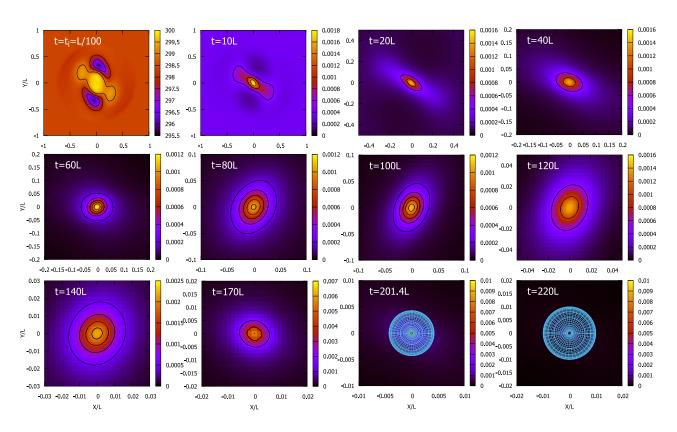


FIG. 5: Snapshots of the contour map of the fluid comoving density on the z = Z = 0 plane for the case II: $(w, \mu) = (1/5, 0.73)$. The figures are described in the Cartesian coordinates X ad Y. The green meshes in the last two panels describe the apparent horizon. The horizon is first found at the time t = 201.4L.

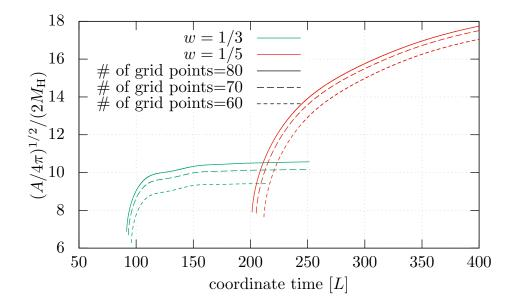


FIG. 6: Time evolution of the value of $\sqrt{A/(4\pi)/(2M_H)}$, where M_H is the horizon mass defined in Eq. (A6).

can be calculated as

$$d_{\text{Kerr}} = 4\pi M, \tag{14}$$

$$\ell_{\text{Kerr}} = 4\sqrt{2Mr_{+}}E\left(\frac{a^{2}}{2Mr_{+}}\right),\tag{15}$$

where $r_+ = M + \sqrt{M^2 - a^2}$ and E() is the complete elliptic integral of the 2nd kind. Combining Eq. (13) and (14), we find

$$\frac{a^2}{M^2} = \frac{4\pi A_{\text{Kerr}} \left(d_{\text{Kerr}}^2 - \pi A_{\text{Kerr}} \right)}{d_{\text{Kerr}}^4}.$$
(16)

Therefore, by using the horizon area A and the equatorial circumference d, we define the effective dimensionless spin parameter s as

$$s^{2} := \frac{4\pi A \left(d^{2} - \pi A \right)}{d^{4}}.$$
(17)

We also define the following indicators for the asphericity of the horizon:

$$\alpha := \frac{\ell_{x=0}}{d},\tag{18}$$

$$\beta := \frac{\ell_{y=0}}{d},\tag{19}$$

where $\ell_{X=0}$ and $\ell_{Y=0}$ are the meridional circumference measured on the X = 0 and Y = 0 planes, respectively. The deviation of α or β from 1 indicates that the horizon is non-spherical.

In Fig. 7, we plot the effective dimensionless spin parameter s^2 as a function of the time t for each parameter set. It can be found that the value of s^2 seems to converge to a negatively small value at a late time. The absolute value of s^2 tends to be a smaller value for a finer resolution and seems to converge to a very small value $|s^2| \leq 10^{-3}$ for a sufficiently fine resolution. Therefore we conclude that our result is consistent with $s^2 = 0$ within the numerical precision.

Since our setting is not exactly vacuum and not asymptotically flat, the value of s^2 , which is defined in analogy with the Kerr black hole solution, may not be perfectly suitable for our purpose. Thus we also check the values of α and β , which are the indicators of the asphericity of the horizon. If the horizon is highly spherically symmetric, we may not expect the large value of the spin parameter. As is shown in Fig. 8, the horizon is highly spherically symmetric at a late time. We also show the value of $\ell_{\text{Kerr}}/d_{\text{Kerr}}$ for the case $s_{\text{Kerr}}^2 := a^2/M^2 = 10^{-2}$ in Fig. 8. We can see that the dimensionless spin parameter is expected to be much smaller than 10^{-2} .

V. SUMMARY AND DISCUSSIONS

We performed numerical simulations of primordial black hole formation from a nonspherical initial density profile with a misaligned deformation tensor. The equation of states

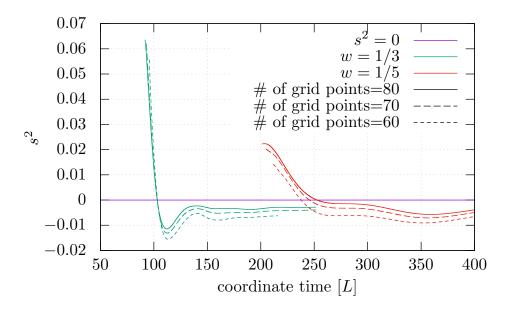


FIG. 7: Time evolution of the effective dimensionless spin s^2 .

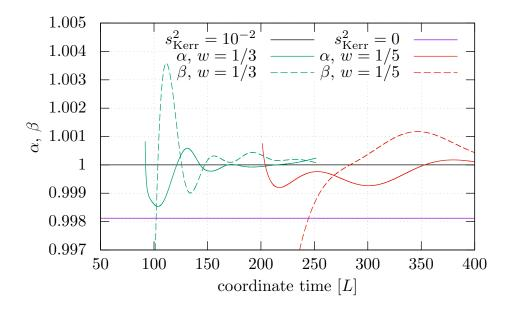


FIG. 8: Time evolution of the values of α and β for each parameter set. The solid black line shows the value of $\ell_{\text{Kerr}}/d_{\text{Kerr}}$ for the case $s_{\text{Kerr}}^2 := a^2/M^2 = 10^{-2}$. The results for the highest resolution (80 grid points for each side in the lowest layer) are used for this figure.

is assumed to be the linear relation between the energy density ρ and the pressure p, namely, $p = w\rho$ (w = 1/3 or 1/5). We have optimized the initial profile for the generation of PBH spin due to the tidal torque taking the probability estimation based on the peak theory into account. That is, the initial setting is finely tuned to make the tidal torque more effective. Then the probability of obtaining such a situation is highly suppressed based on the peak theory for PBH formation, and the PBH spin is expected to be larger than the typical value. Nevertheless, our results are consistent with non-rotating PBH formation, that is, the spin parameter of the resultant PBH is so small that we cannot detect the non-zero value of the spin within our numerical precision. This result is qualitatively consistent with the prediction provided by the analyses based on perturbative approaches [54, 55, 58].

It should be mentioned that there are several caveats to our results. First, we only performed the numerical simulation for a specific initial inhomogeneity. Other initial profiles could give different results. Due to the limitation of the computer resources, the support of the initial inhomogeneity could not be much smaller than the numerical domain to keep a sufficient resolution. Therefore, essentially, in our simulation, the system has been characterized by only one scale of 1/k. The contribution of multiple scales might promote angular momentum transfer.

Even if we stick to the initial configuration treated in this paper, for a value of the amplitude μ very close to the threshold for the black hole formation, we would get a very small black hole associated with the critical behavior[67, 68]. Since a larger spin parameter has been predicted in this critical scaling regime from the perturbative analyses[54, 55, 58], we may expect to detect a non-zero spin in the case near the threshold.

Our results suggest that, for $p/\rho = w \gtrsim 0.2$, the dimensionless PBH spin s is typically so small that $s \ll 0.1$. Since the softening due to the QCD crossover is expected to satisfy w > 0.2, the crossover seems not to contribute much to spinning up PBHs. One interesting possibility is considering a much softer equation of states $w \ll 0.2$ with a beyond-standard model in the universe earlier than electroweak phase transition [69, 70]. PBH formation from scalar condensate objects is also an interesting possibility for having highly spinning PBHs (see, e.g., Refs. [71, 72]). For the PBH formation in a matter-dominated universe, since the pressure gradient force is absent, asphericity is essential in the consideration of the PBH formation criterion [53, 55]. Then we can expect highly spinning PBH formation [55]. The simulations of the spinning PBH formation in the early universe with the extremely soft equation of states and an early matter-dominated universe would be interesting future works.

Acknowledgements

We would like to thank T. Harada for useful comments on the draft. This work was supported by JSPS KAKENHI Grant Numbers JP20H05850 and JP20H05853.

Appendix A: Horizon entry time and horizon mass

We calculate the horizon entry time for the inhomogeneity whose length scale is given by 1/k in the universe filled with the perfect fluid with the equation of states given by $p = w\rho$. The scale factor and the Hubble parameter behave as functions of the cosmological time t as

$$a = a_{\rm i} \left(\frac{t}{t_{\rm i}}\right)^{\frac{2}{3(1+w)}},\tag{A1}$$

$$H = \frac{2}{3(1+w)} \frac{1}{t},$$
 (A2)

where t_i and a_i are the initial time and the scale factor, respectively. The value of aH is given by

$$aH = a_{i}H_{i}\left(\frac{3}{2}(1+w)H_{i}t\right)^{-\frac{1+3w}{3(1+w)}},$$
(A3)

where H_i is the initial Hubble parameter. Then the horizon entry condition $a_{ent}H_{ent} = k$ can be rewritten as

$$a_{\rm ent}H_{\rm ent} = a_{\rm i}H_{\rm i}\left(\frac{3}{2}(1+w)H_{\rm i}t_{\rm ent}\right)^{-\frac{1+3w}{3(1+w)}} = k.$$
 (A4)

The horizon entry time t_{ent} is given by

$$t_{\rm ent} = \left(\frac{k}{a_{\rm i}H_{\rm i}}\right)^{-\frac{3(1+w)}{1+3w}} \frac{2}{3(1+w)H_{\rm i}}.$$
 (A5)

The horizon mass $M_{\rm H}$ can be estimated as follows:

$$M_{\rm H} = \frac{1}{2} H_{\rm ent}^{-1} = \frac{3}{4} (1+w) t_{\rm ent} = \frac{1}{2H_{\rm i}} \left(\frac{k}{a_{\rm i}H_{\rm i}}\right)^{-\frac{3(1+w)}{1+3w}}.$$
 (A6)

- Y. B. Zel'dovich and I. D. Novikov, Soviet Ast. 10, 602 (1967), The Hypothesis of Cores Retarded during Expansion and the Hot Cosmological Model.
- [2] S. Hawking, Mon. Not. Roy. Astron. Soc. 152, 75 (1971), Gravitationally collapsed objects of very low mass.
- [3] B. J. Carr and S. Hawking, Mon. Not. Roy. Astron. Soc. 168, 399 (1974), Black holes in the early Universe.
- [4] Virgo, LIGO Scientific, B. P. Abbott et al., Phys. Rev. Lett. 116, 061102 (2016), arXiv:1602.03837, Observation of Gravitational Waves from a Binary Black Hole Merger.
- [5] M. Sasaki, T. Suyama, T. Tanaka, and S. Yokoyama, Phys. Rev. Lett. 117, 061101 (2016), arXiv:1603.08338, Primordial Black Hole Scenario for the Gravitational-Wave Event GW150914.

- [6] B. J. Carr, K. Kohri, Y. Sendouda, and J. Yokoyama, Phys. Rev. D81, 104019 (2010), arXiv:0912.5297, New cosmological constraints on primordial black holes.
- [7] B. Carr, K. Kohri, Y. Sendouda, and J. Yokoyama, (2020), arXiv:2002.12778, Constraints on Primordial Black Holes.
- [8] B. Carr and F. Kuhnel, (2020), arXiv:2006.02838, Primordial Black Holes as Dark Matter: Recent Developments.
- H. Niikura, M. Takada, S. Yokoyama, T. Sumi, and S. Masaki, Phys. Rev. D 99, 083503 (2019), arXiv:1901.07120, Constraints on Earth-mass primordial black holes from OGLE 5year microlensing events.
- [10] S. Bird et al., Phys. Rev. Lett. 116, 201301 (2016), arXiv:1603.00464, Did LIGO detect dark matter?
- [11] S. Clesse and J. García-Bellido, (2017), arXiv:1711.10458, Seven Hints for Primordial Black Hole Dark Matter.
- [12] M. Sasaki, T. Suyama, T. Tanaka, and S. Yokoyama, Class. Quant. Grav. 35, 063001 (2018), arXiv:1801.05235, Primordial black holes-perspectives in gravitational wave astronomy.
- [13] M. Kawasaki, A. Kusenko, and T. T. Yanagida, Phys. Lett. B 711, 1 (2012), arXiv:1202.3848, Primordial seeds of supermassive black holes.
- [14] K. Kohri, T. Nakama, and T. Suyama, Phys. Rev. D 90, 083514 (2014), arXiv:1405.5999, Testing scenarios of primordial black holes being the seeds of supermassive black holes by ultracompact minihalos and CMB μ-distortions.
- [15] T. Nakama, T. Suyama, and J. Yokoyama, Phys. Rev. D 94, 103522 (2016), arXiv:1609.02245, Supermassive black holes formed by direct collapse of inflationary perturbations.
- [16] B. Carr and J. Silk, Mon. Not. Roy. Astron. Soc. 478, 3756 (2018), arXiv:1801.00672, Primordial Black Holes as Generators of Cosmic Structures.
- [17] P. D. Serpico, V. Poulin, D. Inman, and K. Kohri, Phys. Rev. Res. 2, 023204 (2020), arXiv:2002.10771, Cosmic microwave background bounds on primordial black holes including dark matter halo accretion.
- [18] C. Unal, E. D. Kovetz, and S. P. Patil, Phys. Rev. D 103, 063519 (2021), arXiv:2008.11184, Multimessenger probes of inflationary fluctuations and primordial black holes.
- [19] K. Kohri, T. Sekiguchi, and S. Wang, Phys. Rev. D 106, 043539 (2022), arXiv:2201.05300, Cosmological 21-cm line observations to test scenarios of super-Eddington accretion on to

- [20] K. N. Ananda, C. Clarkson, and D. Wands, Phys. Rev. D 75, 123518 (2007), arXiv:gr-qc/0612013, The Cosmological gravitational wave background from primordial density perturbations.
- [21] D. Baumann, P. J. Steinhardt, K. Takahashi, and K. Ichiki, Phys. Rev. D 76, 084019 (2007), arXiv:hep-th/0703290, Gravitational Wave Spectrum Induced by Primordial Scalar Perturbations.
- [22] R. Saito and J. Yokoyama, Phys. Rev. Lett. 102, 161101 (2009), arXiv:0812.4339, Gravitational wave background as a probe of the primordial black hole abundance, [Erratum: Phys.Rev.Lett. 107, 069901 (2011)].
- [23] R. Saito and J. Yokoyama, Prog. Theor. Phys. 123, 867 (2010), arXiv:0912.5317, Gravitational-Wave Constraints on the Abundance of Primordial Black Holes, [Erratum: Prog.Theor.Phys. 126, 351–352 (2011)].
- [24] H. Assadullahi and D. Wands, Phys. Rev. D 79, 083511 (2009), arXiv:0901.0989, Gravitational waves from an early matter era.
- [25] E. Bugaev and P. Klimai, Phys. Rev. D 81, 023517 (2010), arXiv:0908.0664, Induced gravitational wave background and primordial black holes.
- [26] E. Bugaev and P. Klimai, Phys. Rev. D 83, 083521 (2011), arXiv:1012.4697, Constraints on the induced gravitational wave background from primordial black holes.
- [27] J. R. Espinosa, D. Racco, and A. Riotto, JCAP 09, 012 (2018), arXiv:1804.07732, A Cosmological Signature of the SM Higgs Instability: Gravitational Waves.
- [28] K. Kohri and T. Terada, Phys. Rev. D 97, 123532 (2018), arXiv:1804.08577, Semianalytic calculation of gravitational wave spectrum nonlinearly induced from primordial curvature perturbations.
- [29] G. Domènech, Universe 7, 398 (2021), arXiv:2109.01398, Scalar Induced Gravitational Waves Review.
- [30] J. C. Niemeyer and K. Jedamzik, Phys. Rev. Lett. 80, 5481 (1998), arXiv:astro-ph/9709072, Near-critical gravitational collapse and the initial mass function of primordial black holes.
- [31] J. C. Niemeyer and K. Jedamzik, Phys. Rev. D59, 124013 (1999), arXiv:astro-ph/9901292, Dynamics of primordial black hole formation.
- [32] M. Shibata and M. Sasaki, Phys. Rev. D60, 084002 (1999), arXiv:gr-qc/9905064, Black hole

formation in the Friedmann universe: Formulation and computation in numerical relativity.

- [33] I. Hawke and J. M. Stewart, Classical and Quantum Gravity 19, 3687 (2002), The dynamics of primordial black-hole formation.
- [34] I. Musco, J. C. Miller, and L. Rezzolla, Class. Quant. Grav. 22, 1405 (2005), arXiv:gr-qc/0412063, Computations of primordial black hole formation.
- [35] T. Harada, C.-M. Yoo, and K. Kohri, Phys. Rev. D88, 084051 (2013), arXiv:1309.4201, Threshold of primordial black hole formation, [Erratum: Phys. Rev.D89,no.2,029903(2014)].
- [36] T. Nakama, T. Harada, A. G. Polnarev, and J. Yokoyama, JCAP 1401, 037 (2014), arXiv:1310.3007, Identifying the most crucial parameters of the initial curvature profile for primordial black hole formation.
- [37] T. Nakama, JCAP 1410, 040 (2014), arXiv:1408.0955, The double formation of primordial black holes.
- [38] T. Harada, C.-M. Yoo, T. Nakama, and Y. Koga, Phys. Rev. D91, 084057 (2015), arXiv:1503.03934, Cosmological long-wavelength solutions and primordial black hole formation.
- [39] I. Musco, Phys. Rev. D 100, 123524 (2019), arXiv:1809.02127, Threshold for primordial black holes: Dependence on the shape of the cosmological perturbations.
- [40] A. Escrivà, Phys. Dark Univ. 27, 100466 (2020), arXiv:1907.13065, Simulation of primordial black hole formation using pseudo-spectral methods.
- [41] A. Escrivà, C. Germani, and R. K. Sheth, Phys. Rev. D101, 044022 (2020), arXiv:1907.13311, Universal threshold for primordial black hole formation.
- [42] A. Escrivà, C. Germani, and R. K. Sheth, (2020), arXiv:2007.05564, Analytical thresholds for black hole formation in general cosmological backgrounds.
- [43] A. Escrivà, Universe 8, 66 (2022), arXiv:2111.12693, PBH Formation from Spherically Symmetric Hydrodynamical Perturbations: A Review.
- [44] I. Musco and T. Papanikolaou, Phys. Rev. D 106, 083017 (2022), arXiv:2110.05982, Primordial black hole formation for an anisotropic perfect fluid: Initial conditions and estimation of the threshold.
- [45] A. Escrivà, E. Bagui, and S. Clesse, (2022), arXiv:2209.06196, Simulations of PBH formation at the QCD epoch and comparison with the GWTC-3 catalog.
- [46] G. Franciolini, I. Musco, P. Pani, and A. Urbano, (2022), arXiv:2209.05959, From inflation to

black hole mergers and back again: Gravitational-wave data-driven constraints on inflationary scenarios with a first-principle model of primordial black holes across the QCD epoch.

- [47] T. Papanikolaou, Phys. Rev. D 105, 124055 (2022), arXiv:2205.07748, Toward the primordial black hole formation threshold in a time-dependent equation-of-state background.
- [48] A. Escrivà and C.-M. Yoo, (2023), arXiv:2310.16482, Primordial Black Hole formation from overlapping cosmological fluctuations.
- [49] K. Uehara, A. Escrivà, T. Harada, D. Saito, and C.-M. Yoo, (2024), arXiv:2401.06329, Numerical simulation of type II primordial black hole formation.
- [50] M. Yu. Khlopov and A. G. Polnarev, Phys. Lett. 97B, 383 (1980), PRIMORDIAL BLACK HOLES AS A COSMOLOGICAL TEST OF GRAND UNIFICATION.
- [51] T. Harada, C.-M. Yoo, K. Kohri, K.-i. Nakao, and S. Jhingan, Astrophys. J. 833, 61 (2016), arXiv:1609.01588, Primordial black hole formation in the matter-dominated phase of the Universe.
- [52] T. Chiba and S. Yokoyama, PTEP 2017, 083E01 (2017), arXiv:1704.06573, Spin Distribution of Primordial Black Holes.
- [53] T. Harada, C.-M. Yoo, K. Kohri, and K.-I. Nakao, (2017), arXiv:1707.03595, Spins of primordial black holes formed in the matter-dominated phase of the Universe.
- [54] V. De Luca, V. Desjacques, G. Franciolini, A. Malhotra, and A. Riotto, JCAP 05, 018 (2019), arXiv:1903.01179, The initial spin probability distribution of primordial black holes.
- [55] T. Harada, C.-M. Yoo, K. Kohri, Y. Koga, and T. Monobe, Astrophys. J. 908, 140 (2021), arXiv:2011.00710, Spins of primordial black holes formed in the radiation-dominated phase of the universe: first-order effect.
- [56] C.-M. Yoo, T. Harada, and H. Okawa, (2020), arXiv:2004.01042, Threshold of Primordial Black Hole Formation in Nonspherical Collapse.
- [57] E. de Jong, J. C. Aurrekoetxea, and E. A. Lim, (2021), arXiv:2109.04896, Primordial black hole formation with full numerical relativity.
- [58] D. Saito, T. Harada, Y. Koga, and C.-M. Yoo, JCAP 07, 030 (2023), arXiv:2305.13830, Spins of primordial black holes formed with a soft equation of state.
- [59] E. de Jong, J. C. Aurrekoetxea, E. A. Lim, and T. França, JCAP 10, 067 (2023), arXiv:2306.11810, Spinning primordial black holes formed during a matter-dominated era.
- [60] J. M. Bardeen, J. R. Bond, N. Kaiser, and A. S. Szalay, Astrophys. J. 304, 15 (1986), The

statistics of peaks of Gaussian random fields.

- [61] C.-M. Yoo, T. Ikeda, and H. Okawa, Class. Quant. Grav. 36, 075004 (2019), arXiv:1811.00762, Gravitational Collapse of a Massless Scalar Field in a Periodic Box.
- [62] C.-M. Yoo, T. Harada, S. Hirano, and K. Kohri, (2020), arXiv:2008.02425, Abundance of Primordial Black Holes in Peak Theory for an Arbitrary Power Spectrum.
- [63] C.-M. Yoo, H. Okawa, and K.-i. Nakao, Phys. Rev. Lett. 111, 161102 (2013), arXiv:1306.1389, Black Hole Universe: Time Evolution.
- [64] H. Okawa, H. Witek, and V. Cardoso, Phys. Rev. D 89, 104032 (2014), arXiv:1401.1548, Black holes and fundamental fields in Numerical Relativity: initial data construction and evolution of bound states.
- [65] M. Shibata and T. Nakamura, Phys. Rev. D 52, 5428 (1995), Evolution of three-dimensional gravitational waves: Harmonic slicing case.
- [66] T. W. Baumgarte and S. L. Shapiro, Phys. Rev. D 59, 024007 (1998), arXiv:gr-qc/9810065, On the numerical integration of Einstein's field equations.
- [67] M. W. Choptuik, Phys. Rev. Lett. 70, 9 (1993), Universality and scaling in gravitational collapse of a massless scalar field.
- [68] T. Koike, T. Hara, and S. Adachi, Phys. Rev. Lett. 74, 5170 (1995), arXiv:gr-qc/9503007, Critical behavior in gravitational collapse of radiation fluid: A Renormalization group (linear perturbation) analysis.
- [69] A. Escrivà and J. G. Subils, Phys. Rev. D 107, L041301 (2023), arXiv:2211.15674, Primordial black hole formation during a strongly coupled crossover.
- [70] A. Escrivà, Y. Tada, and C.-M. Yoo, (2023), arXiv:2311.17760, Primordial Black Holes and Induced Gravitational Waves from a Smooth Crossover beyond Standard Model.
- [71] E. Cotner, A. Kusenko, and V. Takhistov, Phys. Rev. D 98, 083513 (2018), arXiv:1801.03321, Primordial Black Holes from Inflaton Fragmentation into Oscillons.
- [72] E. Cotner, A. Kusenko, M. Sasaki, and V. Takhistov, JCAP 10, 077 (2019), arXiv:1907.10613,
 Analytic Description of Primordial Black Hole Formation from Scalar Field Fragmentation.