# PlanNetX: Learning an Efficient Neural Network Planner from MPC for Longitudinal Control

Jasper Hoffmann Diego Fernandez Clausen Julien Brosseit Neurorobotics Lab, University of Freiburg, Germany.

Julian Bernhard Klemens Esterle Moritz Werling Michael Karg BMWGroup, Unterschleissheim, Germany. HOFFMAJA @ INFORMATIK.UNI-FREIBURG.DE FERNANDI @ INFORMATIK.UNI-FREIBURG.DE BROSSEIT @ INFORMATIK.UNI-FREIBURG.DE

> JULIAN.BERNHARD@BMW.DE KLEMENS.ESTERLE@BMW.DE MORITZ.WERLING@BMW.DE MICHAEL.KARG@BMW.DE

Joschka Bödecker

Neurorobotics Lab, University of Freiburg, Germany.

JBOEDECK@INFORMATIK.UNI-FREIBURG.DE

### Abstract

Model predictive control (MPC) is a powerful, optimization-based approach for controlling dynamical systems. However, the computational complexity of online optimization can be problematic on embedded devices. Especially, when we need to guarantee fixed control frequencies. Thus, previous work proposed to reduce the computational burden using imitation learning (IL) approximating the MPC policy by a neural network. In this work, we instead learn the whole planned trajectory of the MPC. We introduce a combination of a novel neural network architecture PlanNetX and a simple loss function based on the state trajectory that leverages the parameterized optimal control structure of the MPC. We validate our approach in the context of autonomous driving by learning a longitudinal planner and benchmarking it extensively in the CommonRoad simulator using synthetic scenarios and scenarios derived from real data. Our experimental results show that we can learn the open-loop MPC trajectory with high accuracy while improving the closed-loop performance of the learned control policy over other baselines like behavior cloning.

Keywords: imitation learning, model predictive control, autonomous driving

### 1. Introduction

Motion planning for autonomous driving is challenging due to the high uncertainty of the surrounding traffic requiring constant re-planning to adjust the plan to newly obtained information. Model predictive control (MPC) is an optimization-based approach that relies on rapidly resolving an optimal control problem (OCP) numerically, planning a trajectory at each step. However, one challenge lies in the worst-case solving time of the optimization problem which is crucial for safety critical systems such as autonomous driving, where a control update is required after a fixed time interval.

To address this problem, a lot of effort was put into computing the MPC solutions offline and storing them in an appropriate representation to allow fast online evaluation during deployment. One example of this is *explicit MPC*. In the case of linear MPC, the MPC policy, defined as the first control of the MPC solution, is a piece-wise linear function that can be stored as a look-up table

Bemporad et al. (1999). However, for non-linear dynamics or constraints representing the MPC policy exactly is challenging and often done approximately Johansen and Grancharova (2003). Another prominent example is imitation learning (IL). Here, we try to approximate the MPC policy by using function approximators like neural networks. Previous work focused on improving the safety aspects of the learned policy or replacing the loss function of standard behavior cloning, which tries to minimize the Euclidean distance to the first control of the MPC solution, using objectives that are aware of the underlying OCP structure of the MPC.

In this work, instead of just learning the first control we want to learn the whole planned trajectory of the MPC solution. This is important in autonomous driving where we use the planned trajectory as a tracking signal for low-level controllers that might directly control the motors. Additionally, we find that learning the whole planned trajectory allows us to define a simple loss formulation that uses the underlying OCP structure during training being potentially aware of the network's approximation errors. Furthermore, learning the trajectory could be used to warm start the MPC solver for significantly faster convergence and better safety guarantees. The goal of this work is to achieve a higher planning frequency in comparison to numerically solving the OCP. Thus, we further investigate common neural network compression techniques like pruning and quantization to reduce the inference time.

The contributions of this work are threefold: (1) We propose an imitation learning framework called PlanNetX specifically for learning the planned trajectory of an MPC planner, consisting of a simple loss function and a specialized neural network architecture. (2) We validate the approach by learning a longitudinal planner for autonomous driving and extensively testing it on a handcrafted CommonRoad, Althoff et al. (2017), benchmark set consisting of real and synthetic driving data. (3) We investigate how common neural network compression techniques like pruning and quantization can reduce the inference time even further.

#### 1.1. Related Work

In the context of IL from an MPC policy, various aspects were considered: (1) *Safety and Stability*: Mamedov et al. (2022) use a safety filter formulation similar to Wabersich and Zeilinger (2021) to guarantee the safety of the final control policy. Using the concept of control-barrier functions, Cosner et al. (2022) show that under certain conditions one can transfer the safety guarantees of a robust MPC expert to the learned policy. Schwan et al. (2023) provide an upper bound on the approximation error of the learned policy to the original MPC policy by solving a mixed-integer formulation. (2) *Improved Loss Function*: Further research tries to replace the surrogate loss of standard behavior cloning, which is often the Euclidean distance, with an objective that takes into account the underlying OCP problem: In Carius et al. (2020); Reske et al. (2021) a loss based on the control Hamiltonian for continuous-time OCP is introduced, whereas in Ghezzi et al. (2023) a Q-loss is introduced which calculates the value of a fixed first control by solving the rest of the discrete-time OCP.

Imitation learning from trajectory optimization was considered in Mordatch and Todorov (2014) where an alternating direction method of multipliers (ADMM) method jointly optimizes a task and policy reconstruction cost. Related to this approach, is the work in Xie et al. (2021) where an additional trajectory is optimized to follow the expert trajectories, which is then used to optimize a policy in an optimal tracking formulation. In Levine and Koltun (2013a,b) an iterative linear quadratic regulator (iLQR) Li and Todorov (2004) is used for guiding a reinforcement learning

policy to low costs regions. However, all the mentioned approaches just focus on learning the control policy but not the planned trajectory.

### 2. Preliminaries

In this section, we give a quick introduction to model predictive control and imitation learning.

### 2.1. Model Predictive Control

In the following, we introduce the notion of a parameterized discrete-time OCP. At each time step, an MPC planner observes a current state  $\bar{x}_0 \in \mathbb{R}^{n_x}$  to generate an optimal control and state trajectory  $U \in \mathbb{R}^{n_u \times N}$  and  $X \in \mathbb{R}^{n_x \times N+1}$  by solving the OCP

$$\min_{X,U} \quad T(x_N) + \sum_{k=0}^{N-1} L_k(x_k, u_k)$$
(1a)

s.t. 
$$x_{k+1} = f(x_k, u_k), \quad k = 0, \dots, N-1,$$
 (1b)

$$h(x_k, u_k, p_k) \le 0, \quad k = 0, \dots, N-1,$$
 (1c)

$$x_0 = \bar{x}_0,\tag{1d}$$

with a planning horizon length N, stage costs  $L_k$ , terminal costs T, and known, potentially simplified, system dynamics f. Furthermore, in (1c) we assume that we can parameterize the inequality constraints h at each planning step with additional parameters  $P \in \mathbb{R}^{n_p \times N}$ . For the rest of the work, we denote  $X^* \in \mathbb{R}^{n_x \times N+1}$  and  $U^* \in \mathbb{R}^{n_u \times N}$  as the optimal solution found by the MPC when solving the above OCP.

#### 2.2. Imitation Learning

With imitation learning (IL) we try to approximate the behavior of an expert by using a function approximator like a neural network. In the context of this work, the MPC planner is the expert. We differentiate between learning the *control policy* or control law  $\bar{x}_0 \mapsto u_0^*$  of the MPC, which is already enough to control the system, and learning the *planning policy* of the MPC planner, where we want to approximate the mapping  $\bar{x}_0 \mapsto (X^*, U^*)$ . Note, that the second formulation contains the first one as a sub-problem. In more mathematical terms, we want to approximate either the MPC control or plan by the following parameterized policies

$$\pi_{\theta}^{\text{policy}} : \mathbb{R}^{n_x} \times \mathbb{R}^{n_p \times N} \to \mathbb{R}^{n_u}, \qquad \pi_{\theta}^{\text{plan}} : \mathbb{R}^{n_x} \times \mathbb{R}^{n_p \times N} \to \mathbb{R}^{n_x \times (N+1)} \times \mathbb{R}^{n_u \times N}, \quad (2)$$
$$\bar{x}_0, P \mapsto \hat{u}_0^{\theta} \qquad \qquad \bar{x}_0, P \mapsto \hat{X}^{\theta} \times \hat{U}^{\theta}$$

where  $\theta$  denotes the parameter vector of the policy which could be for example the weights of a neural network. For the planning policy  $\pi_{\theta}^{\text{plan}}$ , we assume that  $\hat{x}_{0}^{\theta} = \bar{x}_{0}$ . The goal of both learning formulations is to minimize the following two objectives:

$$\mathcal{L}^{\text{policy}}(\theta) = \mathbb{E}_{\bar{x}_0, P \sim \mathcal{D}} \left[ \ell \left( \hat{u}_0^{\theta}, \ u_0^{\star} \right) \right], \qquad \mathcal{L}^{\text{plan}}(\theta) = \mathbb{E}_{\bar{x}_0, P \sim \mathcal{D}} \left[ \ell \left( \hat{U}^{\theta}, \ \hat{X}^{\theta}, U^{\star}, \ X^{\star} \right) \right], \tag{3}$$

where  $\mathcal{D}$  is a given state and parameter distribution over  $\mathbb{R}^{n_x} \times \mathbb{R}^{n_p \times (N+1)}$  whereas  $\ell$  is an arbitrary point wise loss functions.

**Behavior Cloning:** For learning just the control policy, the simplest formulation is behavior cloning (BC) which does not use any information about the underlying OCP. Instead, here we minimize the distance of our predicted control  $\hat{u}_0^{\theta}$  to the optimal control  $u_0^{\star}$  quadratically

$$\mathcal{L}^{\mathrm{BC}}(\theta) \coloneqq \mathbb{E}_{\bar{x}_0, P \sim \mathcal{D}} \left[ \| \hat{u}_0^{\theta} - u_0^{\star} \|_2^2 \right].$$
(4)

Recent work tries to replace the quadratic distance with a distance measure that considers the underlying OCP structure like in Ghezzi et al. (2023) or Carius et al. (2020); Reske et al. (2021).

### 3. Learning a MPC Trajectory Planner

In the following, we want to discuss how we can use the knowledge of the experts underlying OCP structure to learn the planned trajectory. We first discuss different loss formulations and then continue with the PlanNetX architecture tailored to learning the MPC planning policy  $\pi^{\text{plan}}$  of (2).

#### 3.1. Loss Formulation

Given the initial state  $\bar{x}_0$  and the dynamics model f, predicting the controls  $\hat{U}^{\theta}$  is already enough to also generate the according state trajectory  $\hat{X}^{\theta}$ . One idea would be to minimize the distance  $\hat{U}^{\theta}$  between  $U^*$ , which we define as the *control trajectory loss* 

$$\mathcal{L}^{u}(\theta) \coloneqq \mathbb{E}_{\bar{x}_{0}, P \sim \mathcal{D}} \left[ \frac{1}{N} \sum_{k=0}^{N-1} \gamma^{k} \left\| \hat{u}_{k}^{\theta} - u_{k}^{\star} \right\|_{W}^{2} \right],$$
(5)

where  $\gamma$  is a discount factor, with  $0 < \gamma \leq 1$  allowing to put more weights on early controls in the loss, and W is a positive-definite weight matrix, defining a norm via  $||x||_W^2 = x^T W x$ . However, the loss function defined in (5) does not consider any approximation errors of the neural network. Thus, if there is a mismatch early in the predicted trajectory, there is no incentive for the network to correct it in the later parts of the predicted trajectory.

Instead of minimizing the distance between  $\hat{U}^{\theta}$  and  $U^{\star}$  in control space, we instead minimize the distance in the state space, thus between the predicted state trajectory  $\hat{X}^{\theta}$  and  $X^{\star}$ . We define the *state trajectory loss* with

$$\mathcal{L}^{x}(\theta) \coloneqq \mathbb{E}_{\bar{x}_{0}, P \sim \mathcal{D}} \left[ \frac{1}{N} \sum_{k=1}^{N} \gamma^{k} \left\| \hat{x}_{k}^{\theta} - x_{k}^{\star} \right\|_{W}^{2} \right].$$
(6)

If there are specific constraints and costs regarding the control trajectory, one could also potentially combine the two loss formulations (5) and (6). Note, that using the above loss formulations we are implicitly able to learn the underlying expert cost function and the respective constraints.

### 3.2. PlanNetX

The motivation for the PlanNetX architecture comes from taking a look at the original OCP formulation of (1) that we solve for MPC inference. The idea is to replace the free decision variables X, U with predictions of a neural network policy  $\pi$  and use the state trajectory loss (6), by starting a roll-out from the initial state  $\bar{x}_0$  and iteratively applying our learned policy  $\pi_{\theta}$  and the dynamics fresulting into the following formulation:

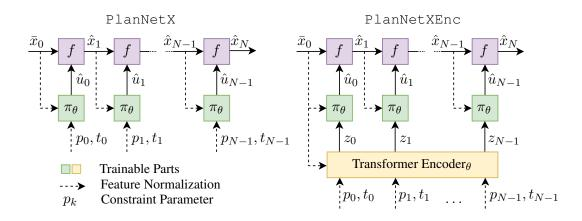


Figure 1: The two proposed architectures PlanNetX and PlanNetXEnc. The PlanNetXEnc includes an additional Transformer encoder layer that contains potentially the information of the parameters of all different time steps.

$$\min_{\theta} \quad \mathbb{E}_{\bar{x}_0, P \sim \mathcal{D}} \left[ \frac{1}{N} \sum_{k=1}^{N} \gamma^k \left\| \hat{x}_k^{\theta} - x_k^{\star} \right\|_W^2 \right]$$
(7a)

$$\hat{x}_{k+1} = f(\hat{x}_k, \hat{u}_k), \ \hat{u}_k = \pi^{\theta}(\hat{x}_k, z_k), \ z_k = \psi_k^{\theta}(P, \ T), \hat{x}_0 = \bar{x}_0.$$
 (7b)

The policy  $\pi^{\theta}$  takes an information vector  $z_k$  containing the necessary information of the constraint parameter P. The information vector is derived from an additional constraint network  $\psi_k^{\theta}$ that bundles all the information of the inequality constraint parameter P. We additionally introduce a time vector  $T = (0, t_d, 2t_d, \dots, (N-1)t_d)^T \in \mathbb{R}^N$  to give the policy the information, for which time step it predicts a control, where  $t_d$  denotes the discretization time of the MPC planner. Note, that optimizing (7) requires backpropagating through the dynamics function f.

We derive two neural network architectures, see figure 1. The PlanNetX architecture does not use an additional parameter network  $\psi_{\theta}$ . Instead, we directly give the parameter  $p_k$  and time  $t_k$  as an input, assuming that to predict  $\hat{u}_k$  we do not need the full parameter matrix P, but  $\hat{x}_k$ ,  $p_k$  and  $t_k$  are enough. The second architecture PlanNetXEnc adds a Transformer encoder as described in Vaswani et al. (2017) to compress the information of the whole parameter matrix P and the time vector T into a latent vector  $Z \in \mathbb{R}^{n_z \times N}$ . Here, each parameter and time tuple  $p_k$  is one token, which is first embedded with a linear layer like in Dosovitskiy et al. (2021) and then processed by the self-attention layer. The time information is added by a learned positional encoding, as often used in Transformer models Devlin et al. (2019). We further normalize the input features by minmax normalization where the minimum and maximum values are derived from the values that would be obtained when solving the OCP numerically.

### 3.3. Compression of the Network

The goal of this work is to reduce the inference time of an MPC planner by replacing it with a neural network planner. To reduce the inference time further, we considered pruning and quantization:

Velocity	Acceleration	Jerk	Speed Limits	Cost Weights	Slack Weights
$v_{ m min}=0$ $v_{ m max}=50$	$a_{\min} = -6.5$ $a_{\max} = 1$	$j_{\min} = -8$ $j_{\max} = 16$	$v_{\max,1} \in \{50, 80, 120, 130\}$ $v_{\max,2} \in \{50, 80, 120, 130\}$ $s_{\text{change}} \in [0, \infty)$	$w_s = 0.4$ $w_a = 0.8$ $w_j = 0.2$ $w_u = 0.2$	$w_{\zeta,a_N} = 100$ $w_{\zeta,\text{dist}} = 500$

Table 1: Longitudinal Planner Specifications

Pruning removes the weights of the neural network. We used iterative  $\ell^1$ -structured pruning to prune the columns of the linear layers of the neural network, Li et al. (2017), which prunes the columns with the smallest  $\ell^1$ -norm of one linear layer. Neural network quantization is a technique that involves reducing the precision of the numerical values in a neural network, typically from 32bit floating-point numbers to lower-bit fixed-point numbers typically 16-bit floating point or 8-bit integers. This is often done by linearly scaling the calculations into a range where they are more precise. In this work, we focus on post-training static quantization which pre-calculates the scaling and re-scaling factors on the validation dataset  $\mathcal{D}_{valid}$  before online inference Gholami et al. (2021).

### 4. Experiments

In the following, we present the empirical results of this work. After introducing the longitudinal MPC Planner, we continue with our benchmarking setup, and then present and discuss the results in terms of open-loop planning performance, closed-loop performance, and worst-case inference time.

### 4.1. Longitudinal Planner

The following MPC formulation is adopted from Gutjahr et al. (2017) and Pek and Althoff (2021). We define the longitudinal state of the ego car with  $x = [s, v, a, j]^T \in \mathbb{R}^4$ , where s is the longitudinal position of the front of the car, v is the velocity, a is the acceleration, and j is the jerk. The input of the system is the snap given by  $u(t) = \ddot{a}(t) \in \mathbb{R}$  which is the derivative of the jerk resulting in the linear time-invariant system:

$$\frac{d^4}{dt^4}s(t) = u(t). \tag{8}$$

Integrating the dynamics with a time discretization  $t_d$  and assuming piecewise constant inputs we get the discrete-time dynamics system

$$x_{k+1} = f(x_k, u_k) = A_d x_k + B_d u_k.$$
(9)

The cost function L is a mixture of quadratic costs penalizing high accelerations, jerk, and controls with weights  $w_a, w_j, w_u > 0$  for comfort and encourages the progress made in the longitudinal direction with a linear weight  $w_s > 0$ , resulting in the following loss

$$L_k(x,u) = \gamma^k \left( w_a a^2 + w_j j^2 + w_u u^2 - w_s s \right).$$
(10)

An additional discount factor  $\gamma$ , can be used to favor cost minimization of short-term over long-term costs.




Figure 2: Exemplary cut-in scenario of the CommonRoad benchmark created from recordings of the HighD dataset. The green car is the ego car and the yellow region is the goal position the ego car needs to reach. The surrounding traffic is depicted in blue.

To guarantee the feasibility of the planned trajectory, we assume the following box constraints for the velocity  $v_{\min} \le v_k \le v_{\max}$ , acceleration  $a_{\min} \le a_k \le a_{\max}$  and jerk  $j_{\min} \le j_k \le j_{\max}$  for  $k = 0, \ldots, N$ . We further added a terminal acceleration box constraint,  $0 \le a_N \le 0$ , such that the final acceleration is 0. We describe the rear position of the *lead vehicle* that is in front of us by  $\bar{x}_0^{\text{lead}} = [s^{\text{lead}}, v^{\text{lead}}, a^{\text{lead}}]^T$  and use a simple forward prediction  $\hat{X}^{\text{lead}} \in \mathbb{R}^{n_{x,\text{lead}}}$  that assumes that the lead car keeps its acceleration for  $t_{\text{acc}}$  seconds and then has an acceleration of 0. With the forward prediction of the lead vehicle  $\hat{X}^{\text{lead}}$ , a minimum distance  $d_{\min}$  and a reaction time  $t_{\text{brake}}$ , the safety distance to the leading vehicle is assured by the constraint

$$h_k^{\text{dist}}(x_k, \hat{x}_k^{\text{lead}}) \coloneqq \max\left(\frac{v_k^2 - (\hat{v}_k^{\text{lead}})^2}{2|a_{\max}|} + v_k \ t_{\text{brake}}, \ d_{\min}\right) - (\hat{s}_k^{\text{lead}} - s_k) \ . \tag{11}$$

Additionally, to respect speed limits we use the following constraint

$$h_k^v(x_k, v^{\max}) \coloneqq v_k - v^{\max}(s_k), \quad \text{with } v^{\max}(s_k) \coloneqq \begin{cases} v_{\max, 1} & \text{if } s_k < s_{\text{change}} \\ v_{\max, 2} & \text{else} \end{cases}$$
(12)

where  $v^{\text{max}}$  is a position-based function encoding the current speed limit, with  $v_{\text{max}, 1}$  being the current speed limit,  $v_{\text{max}, 2}$  the next speed limit, and  $s_{\text{change}}$  the position where the speed limit changes. Note, that in the context of (1a) the parameter  $p_k$  is given by the forward prediction  $\hat{x}_k^{\text{lead}}$  and the constant speed limit parameters  $v_{\text{max},1}$ ,  $v_{\text{max},2}$ ,  $s_{\text{change}}$ . Additionally, we introduced a quadratic slack variable  $\zeta_{\text{dist}}$  to loosen the distance constraint of (11) with a weight  $w_{\zeta,\text{dist}} > 0$  and a slack variable  $\zeta_{a_N}$  for the terminal acceleration constraint with a weight  $w_{\zeta,a_N} > 0$ . The exact values of the different parameters and cost weights can be seen in table 1.

### 4.2. CommonRoad Benchmark

To test the closed-loop performance, we benchmarked our learned models with the composable benchmark simulator CommonRoad Althoff et al. (2017) on real and synthetic scenarios. The real scenarios were created from the HighD Krajewski et al. (2018) dataset, a collection of vehicle trajectories recorded on German highways, and then transformed into the CommonRoad format. As the real scenarios do not cover the whole space of potential driving maneuvers we additionally created synthetic scenarios: (1) Breaking, involving uniformly sampled lead cars with decreasing acceleration, (2) Synthetic speed limit changes, which include uniformly sampled lead cars with either decreasing or increasing speed limit changes and (3) Synthetic cut-ins, where cut-ins in front of the ego car are generated with velocities uniformly sampled. The trajectories of the lead car

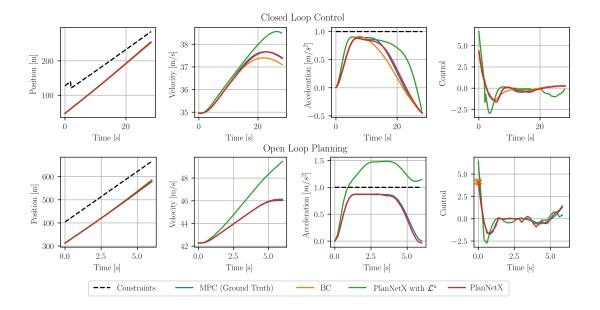


Figure 3: The closed-loop control plots show a trajectory generated in the CommonRoad simulator. The open-loop plan shows a predicted trajectory with sampled inputs from the test set  $\mathcal{D}_{test}$ . For the open-loop behavior of BC, we only report the first control, marked with an orange cross. The position constraints are either the forward prediction (open-loop) or the driven trajectory of the leading vehicle (closed-loop). In the closed-loop control example, the dashed line jumps because of a cut-in, thus a different car becomes the leading vehicle.

were generated via the intelligent driver model (IDM) Treiber et al. (2000). The average scenario duration is around 6.5 seconds and we tested on 1540 scenarios. In figure 3 we can further see that the predicted open-loop trajectory takes into account constraints such as the terminal acceleration constraint  $a_N = 0$ .

#### 4.3. Experimental Setup

**Dataset** For solving the MPC formulation we used the NLP solver acados Verschueren et al. (2021) with HPIPM Frison and Diehl (2020). For creating training data, we uniformly sampled the initial state  $\bar{x}_0$  from the box constraints of the longitudinal planner and filtered out scenarios where a crash was inevitable. With a probability of 1/3, we sample a speed limit change and with a probability of 1/3 we sample that the car makes a cut-in, leading to a different forward prediction. We created a training dataset  $\mathcal{D}$  with 10<sup>5</sup> samples, a validation dataset  $\mathcal{D}_{valid}$  with 33333 samples and a test set  $\mathcal{D}_{test}$  with 33333 samples.

**Metrics** We use the following metrics averaged over three training seeds: 1) *Plan MSE*: Is the mean squared error between the predicted trajectory and the ground truth  $\hat{X}^{\theta}$  and  $X^{\text{MPC}}$  on the test set  $\mathcal{D}_{\text{test}}$ . 2) *Policy MSE*: Is the mean squared error between  $\hat{u}_0^{\theta}$  and  $u_0^{\text{MPC}}$  on the test set  $\mathcal{D}_{\text{test}}$ . 3)

*Planning Time*: We randomly sample 1000 inputs and estimate their inference times. As there is some additive CPU noise e.g. from background processes, we repeat the inference benchmark 20 times for each input, taking the minimum. Across all samples, we take the 95% quantile to estimate the worst-case runtime. 4) *Policy Time*: Similar to the planning time estimation, we estimate the inference time, but only for the first control. 5) *Collisions*: Number of collisions encountered during simulation. We checked for collisions with the CommonRoad feasibility checker 6) *Avg.*  $||s||_2$ , *Avg.*  $||v||_2$  and *Avg.*  $||a||_2$ : Are the average  $\ell^2$ -distances between the driven trajectories of the closed-loop MPC policy and the learned policy, in terms of the position *s*, velocity *v*, and acceleration *a*.

**Hyperparameters** For each neural network architecture and loss combination, we did a hyperparameter search using the Optuna library Akiba et al. (2019). The search space was defined by  $[1 \times 10^{-5}, 1 \times 10^{-2}]$  for the learning rate,  $\{1, 2, 3\}$  for the number of hidden layers in  $\pi_{\theta}$ ,  $\{32, 64, 128, 256, 512\}$  for the width of the hidden layers and  $\{8, 16, 32, 64\}$  for the batch size. For the policy part of the PlanNetX architectures and the baselines, we found that a width of 512 and a depth of 3 worked the best. Thus, this was also the model that we used for the pruning and quantization experiments. For the PlanNetXEnc Experiments we used three self-attention Transformer layers with embedding dimension 32 and 4 attention heads. For the hyperparameter search, we used 100 training epochs, whereas for the full training, we used 300 epochs. In all experiments, we used the Adam optimizer Kingma and Ba (2015). For the weight matrix W in (5) and (6), we always used the identity matrix, as this gave us the best performance. For the discount factor  $\gamma$  we always used a value of 0.98. For measuring the inference time, we used an AMD Ryzen 9 5950X @ 3.40 GHz CPU.

### 4.4. Results

**Open-loop performance** For the open-loop planning performance, we measured the *Policy MSE* and *Plan MSE* on the test dataset  $\mathcal{D}_{test}$ . From table 2, we can see that the proposed methods PlanNetX and PlanNetXEnc can approximate the MPC plan policy very well especially when compared to the PlanNetX network with the  $\mathcal{L}^u$  loss. Interestingly, the *Policy MSE* of the PlanNetX methods that use the state-trajectory loss is significantly

Method	Policy MSE	Plan MSE	
BC	0.66	-	
PlanNetX PlanNetXEnc PlanNetX with $\mathcal{L}^{\mathrm{u}}$	107.68 96.72 9.37	0.01 0.02 0.84	

Table 2: Open-loop performance

higher than of BC, indicating that sometimes the PlanNetX deviates from the MPC plan to find its control sequence that leads to better tracking in state space. We noticed that this was especially true when the MPC planner showed bang-bang behavior for the control sequence.

**Closed-loop performance** When applying the approach PlanNetX in simulation for closedloop control, we find that the driven trajectories are closer to the trajectories of the MPC policy than when just using the BC baseline, see figure 3 and table 2. The PlanNetXEnc achieves a similar performance then PlanNetX, whereas the control trajectory loss from (5) leads to significantly worse results, indicating that learning the full control trajectory  $U^*$  does not necessarily help for learning the first control  $u_0^*$ . For the inference time of the control policy, we achieve a significant, speed-up over the MPC solver. Even though, for the planning time, the speed up is not as significant, we were able to reduce the planning time using structured  $\ell^1$ -pruning, without losing significantly in closed-loop performance. For quantization, we found a reduced inference time at the expense of

Method	Avg. $\ \Delta s\ _2$ [m]	Avg. $\ \Delta v\ _2$ [m/s]	Avg. $\ \Delta a\ _2$ [m/s <sup>2</sup> ]	# Collisions	Policy Time [ms]	Planning Time [ms]
MPC	-	-	-	0	6.44	6.44
MPC warm start	-	-	-	-	5.08	5.08
BC	0.65	0.17	0.05	0	0.06	-
PlanNetX	0.24	0.05	0.04	0	0.10	2.62
PlanNetXEnc	0.29	0.05	0.03	0	0.31	2.79
<code>PlanNetX</code> with $\mathcal{L}^{u}$	2.00	0.56	0.13	0	0.10	2.61
PlanNetX quant.	1.19	0.39	0.19	0	0.07	1.94
PlanNetX $\hat{\ell}^1$ -str	0.27	0.11	0.06	0	0.06	1.83

Table 3: The closed-loop performance for the proposed PlanNetX and PlanNetXEnc approaches and some further ablations, where we tested the control trajectory loss  $\mathcal{L}^u$ , a pruned and quantized network as well as warm starting the MPC.

the accuracy of our predictions. Since inference is done over multiple time steps, errors accumulate, leading to a large decrease in accuracy, making this architecture unsuitable for static quantization after training. Further experiments could be done with quantized aware training, which introduces quantization during training to get better accuracy. To further speed up the inference time, we could also predict only a couple of steps of the planned trajectory.

When to use the encoder? We further tested the capabilities of the encoder architecture to adapt to varying forward predictions of the lead car  $\hat{X}^{\text{lead}}$ . In such a scenario, the PlanNetX misses information about the whole parameter matrix P. For this, we create a dataset, where the forward predictions are randomized by incorporating a cut-in in the forward prediction, such that the forward prediction contains a jump at a random time point. The results can be seen in figure 4. Unsurprisingly, only the encoder architecture is able to fit the MPC plan in that scenario. We defer a more detailed analysis for future research, as in our example, there was no need for varying forward predictions.

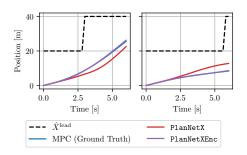


Figure 4: Trajectory predictions for varying forward pred.  $\hat{X}^{\text{lead}}$ .

### 5. Conclusion

We found that our proposed PlanNetX framework can imitate the trajectories of the longitudinal MPC planner to high accuracy while achieving a better closed-loop control in simulation than BC and having a significantly lower inference time than the MPC planner. Further, directions could be to extend the method to MPC with non-linear dynamics where stability issues due to vanishing or exploding gradients might arise. Here, reducing the roll-out horizon, or using an MPC-based value function Ghezzi et al. (2023) might further stabilize the training. Another interesting direction would be to investigate the generalization capabilities of the PlanNetXEnc architecture for more MPC formulations with a potentially more complex parameterization of the MPC.

## Acknowledgments

The authors thank Rudolf Reiter for providing helpful feedback throughout this work. This project has been supported by the European Union's Horizon 2020 research and innovation programme, Marie Skłodowska-Curie grant agreement 953348, ELO-X, and by the Deutsche Forschungsgemeinschaft (DFG, German Research Foundation) with grant number 428605208.

# References

- Takuya Akiba, Shotaro Sano, Toshihiko Yanase, Takeru Ohta, and Masanori Koyama. Optuna: A Next-generation Hyperparameter Optimization Framework. In Ankur Teredesai, Vipin Kumar, Ying Li, Rómer Rosales, Evimaria Terzi, and George Karypis, editors, *Proceedings of the 25th* ACM SIGKDD International Conference on Knowledge Discovery & Data Mining, KDD 2019, Anchorage, AK, USA, August 4-8, 2019, pages 2623–2631. ACM, 2019. doi: 10.1145/3292500. 3330701.
- Matthias Althoff, Markus Koschi, and Stefanie Manzinger. CommonRoad: Composable benchmarks for motion planning on roads. In 2017 IEEE Intelligent Vehicles Symposium (IV), pages 719–726, June 2017. doi: 10.1109/IVS.2017.7995802.
- A. Bemporad, F. Borrelli, and M. Morari. The explicit solution of constrained LP-Based receding horizon control. In *Proceedings of the IEEE Conference on Decision and Control (CDC)*, Sydney, Australia, 1999.
- Jan Carius, Farbod Farshidian, and Marco Hutter. MPC-Net: A First Principles Guided Policy Search. *IEEE Robotics and Automation Letters*, 5(2):2897–2904, April 2020. ISSN 2377-3766, 2377-3774. doi: 10.1109/LRA.2020.2974653.
- Ryan K. Cosner, Yisong Yue, and Aaron D. Ames. End-to-End Imitation Learning with Safety Guarantees using Control Barrier Functions. In 2022 IEEE 61st Conference on Decision and Control (CDC), pages 5316–5322, Cancun, Mexico, December 2022. IEEE. ISBN 978-1-66546-761-2. doi: 10.1109/CDC51059.2022.9993193.
- Jacob Devlin, Ming-Wei Chang, Kenton Lee, and Kristina Toutanova. BERT: Pre-training of Deep Bidirectional Transformers for Language Understanding. In Jill Burstein, Christy Doran, and Thamar Solorio, editors, Proceedings of the 2019 Conference of the North American Chapter of the Association for Computational Linguistics: Human Language Technologies, NAACL-HLT 2019, Minneapolis, MN, USA, June 2-7, 2019, Volume 1 (Long and Short Papers), pages 4171– 4186. Association for Computational Linguistics, 2019. doi: 10.18653/V1/N19-1423.
- Alexey Dosovitskiy, Lucas Beyer, Alexander Kolesnikov, Dirk Weissenborn, Xiaohua Zhai, Thomas Unterthiner, Mostafa Dehghani, Matthias Minderer, Georg Heigold, Sylvain Gelly, Jakob Uszkoreit, and Neil Houlsby. An Image is Worth 16x16 Words: Transformers for Image Recognition at Scale. In 9th International Conference for Learning Representations. International Conference for Learning Representations, 2021.
- G. Frison and M. Diehl. HPIPM: A high-performance quadratic programming framework for model predictive control. In *Proceedings of the IFAC World Congress*, Berlin, Germany, July 2020.

- Andrea Ghezzi, Jasper Hoffman, Jonathan Frey, Joschka Boedecker, and Moritz Diehl. Imitation Learning from Nonlinear MPC via the Exact Q-Loss and its Gauss-Newton Approximation. In *Proceedings of the IEEE Conference on Decision and Control (CDC)*. arXiv, 2023. doi: 10. 48550/arXiv.2304.01782.
- Amir Gholami, Sehoon Kim, Zhen Dong, Zhewei Yao, Michael W. Mahoney, and Kurt Keutzer. A Survey of Quantization Methods for Efficient Neural Network Inference. In *Low-Power Computer Vision*, pages 291–326. Chapman and Hall/CRC, June 2021.
- Benjamin Gutjahr, Lutz Gröll, and Moritz Werling. Lateral Vehicle Trajectory Optimization Using Constrained Linear Time-Varying MPC. *IEEE Transactions on Intelligent Transportation Systems*, 18(6):1586–1595, June 2017. ISSN 1558-0016. doi: 10.1109/TITS.2016.2614705.
- T.A. Johansen and A. Grancharova. Approximate explicit constrained linear model predictive control via orthogonal search tree. *IEEE Trans. Automatic Control*, 48:810–815, 2003.
- Diederik P. Kingma and Jimmy Ba. Adam: A Method for Stochastic Optimization. In 3rd International Conference for Learning Representations, volume 3rd. International Conference for Learning Representations, 2015. doi: 10.48550/arXiv.1412.6980.
- Robert Krajewski, Julian Bock, Laurent Kloeker, and Lutz Eckstein. The highD Dataset: A Drone Dataset of Naturalistic Vehicle Trajectories on German Highways for Validation of Highly Automated Driving Systems. In 2018 21st International Conference on Intelligent Transportation Systems (ITSC), pages 2118–2125, 2018. doi: 10.1109/ITSC.2018.8569552.
- Sergey Levine and Vladlen Koltun. Guided Policy Search. In Proceedings of the 30th International Conference on Machine Learning, pages 1–9. PMLR, May 2013a.
- Sergey Levine and Vladlen Koltun. Variational Policy Search via Trajectory Optimization. In *Advances in Neural Information Processing Systems*, volume 26. Curran Associates, Inc., 2013b.
- Hao Li, Asim Kadav, Igor Durdanovic, Hanan Samet, and Hans Peter Graf. Pruning Filters for Efficient ConvNets. In 5th International Conference on Learning Representations. International Conference on Learning Representations, 2017.
- Weiwei Li and Emanuel Todorov. Iterative linear quadratic regulator design for nonlinear biological movement systems. In *First International Conference on Informatics in Control, Automation and Robotics*, volume 2, pages 222–229. SciTePress, 2004.
- Shamil Mamedov, Rudolf Reiter, Moritz Diehl, and Jan Swevers. Safe Imitation Learning of Nonlinear Model Predictive Control for Flexible Robots. *CoRR*, abs/2212.02941, 2022. doi: 10.48550/ARXIV.2212.02941.
- Igor Mordatch and Emo Todorov. Combining the benefits of function approximation and trajectory optimization. In *Robotics: Science and Systems X*. Robotics: Science and Systems Foundation, July 2014. ISBN 978-0-9923747-0-9. doi: 10.15607/RSS.2014.X.052.
- Christian Pek and Matthias Althoff. Fail-Safe Motion Planning for Online Verification of Autonomous Vehicles Using Convex Optimization. *IEEE Transactions on Robotics*, 37(3):798–814, June 2021. ISSN 1941-0468. doi: 10.1109/TRO.2020.3036624.

- Alexander Reske, Jan Carius, Yuntao Ma, Farbod Farshidian, and Marco Hutter. Imitation Learning from MPC for Quadrupedal Multi-Gait Control. In 2021 IEEE International Conference on Robotics and Automation (ICRA), pages 5014–5020, May 2021. doi: 10.1109/ICRA48506.2021. 9561444.
- Roland Schwan, Colin N. Jones, and Daniel Kuhn. Stability Verification of Neural Network Controllers Using Mixed-Integer Programming. *IEEE Transactions on Automatic Control*, pages 1–16, 2023. ISSN 1558-2523. doi: 10.1109/TAC.2023.3283213.
- Martin Treiber, Ansgar Hennecke, and Dirk Helbing. Congested Traffic States in Empirical Observations and Microscopic Simulations. *Physical Review E*, 62(2):1805–1824, August 2000. ISSN 1063-651X, 1095-3787. doi: 10.1103/PhysRevE.62.1805.
- Ashish Vaswani, Noam Shazeer, Niki Parmar, Jakob Uszkoreit, Llion Jones, Aidan N Gomez, Łukasz Kaiser, and Illia Polosukhin. Attention is All you Need. In *Advances in Neural Information Processing Systems*, volume 30. Curran Associates, Inc., 2017.
- Robin Verschueren, Gianluca Frison, Dimitris Kouzoupis, Jonathan Frey, Niels van Duijkeren, Andrea Zanelli, Branimir Novoselnik, Thivaharan Albin, Rien Quirynen, and Moritz Diehl. Acados a modular open-source framework for fast embedded optimal control. *Mathematical Programming Computation*, October 2021. ISSN 1867-2957. doi: 10.1007/s12532-021-00208-8.
- Kim Peter Wabersich and Melanie N. Zeilinger. A predictive safety filter for learning-based control of constrained nonlinear dynamical systems. *Automatica*, 129:109597, July 2021. ISSN 0005-1098. doi: 10.1016/j.automatica.2021.109597.
- Mandy Xie, Anqi Li, Karl Van Wyk, Frank Dellaert, Byron Boots, and Nathan Ratliff. Imitation Learning via Simultaneous Optimization of Policies and Auxiliary Trajectories. *CoRR*, abs/2105.03019, June 2021.