## SUPERMASSIVE BLACK HOLE FORMATION AT HIGH REDSHIFTS THROUGH A PRIMORDIAL MAGNETIC FIELD

SHIV SETHI<sup>1,3</sup>, ZOLTÁN HAIMAN<sup>2</sup> & KANHAIYA PANDEY<sup>1</sup>

<sup>1</sup>Raman Research Institute, C. V. Raman Avenue, Sadashivanagar, Bengalooru, 560 080, India; (sethi,kanhaiya)@rri.res.in
<sup>2</sup>Department of Astronomy, Columbia University, 550 West 120th Street, New York, NY 10027, USA; zoltan@astro.columbia.edu
<sup>3</sup> McWilliams Center for Cosmology, Department of Physics, Carnegie Mellon University, 5000 Forbes Ave., Pittsburgh, PA 15213, USA

Draft version October 23, 2018

## **ABSTRACT**

It has been proposed that primordial gas in early dark matter halos, with virial temperatures  $T_{\rm vir} \gtrsim 10^4 {\rm K}$ , can avoid fragmentation and undergo rapid collapse, possibly resulting in a supermassive black hole (SMBH). This requires the gas to avoid cooling and to remain at temperatures near  $T \sim 10^4 {\rm K}$ . We show that this condition can be satisfied in the presence of a sufficiently strong primordial magnetic field, which heats the collapsing gas via ambipolar diffusion. If the field has a strength above  $|B| \gtrsim 3.6$  (comoving) nG, the collapsing gas is kept warm ( $T \sim 10^4 {\rm K}$ ) until it reaches the critical density  $n_{\rm crit} \approx 10^3 {\rm cm}^{-3}$  at which the roto–vibrational states of  $H_2$  approach local thermodynamic equilibrium.  $H_2$ –cooling then remains inefficient, and the gas temperature stays near  $\sim 10^4 {\rm K}$ , even as it continues to collapse to higher densities. The critical magnetic field strength required to permanently suppress  $H_2$ –cooling is somewhat higher than upper limit of  $\sim 2 {\rm nG}$  from the cosmic microwave background (CMB). However, it can be realized in the rare  $\gtrsim (2-3)\sigma$  regions of the spatially fluctuating B–field; these regions contain a sufficient number of halos to account for the  $z \approx 6$  quasar BHs.

Subject headings: cosmology:theory – black hole physics – molecular processes – magnetic fields.

### 1. INTRODUCTION

The discovery of very bright quasars, with luminosities  $\geq 10^{47} \text{ erg s}^{-1}$ , at redshift  $z \simeq 6$  in the Sloan Digital Sky Survey (SDSS) suggests that some SMBHs as massive as a few $\times 10^9$  M<sub> $\odot$ </sub> already existed when the universe was less than 1 Gyr old (see, e.g., Fan 2006 for a review). The presence of these SMBHs presents a puzzle. Metal-free stars, with masses  $\sim 100 \text{ M}_{\odot}$ , are expected to form at redshifts as high as  $z \gtrsim 25$  (Abel et al. 2002; Bromm et al. 2002; Yoshida et al. 2008), and leave behind remnant BHs with similar masses (Heger et al. 2003). However, the natural time-scale, i.e. the Eddington time, for growing these seed BHs by  $\gtrsim 7 \text{ orders}$ of magnitude in mass is comparable to the age of the universe (e.g. Haiman & Loeb 2001). This makes it difficult to reach 10<sup>9</sup> M<sub>☉</sub> without a phase of rapid (super–Eddington) accretion, unless a list of optimistic assumptions are made in hierarchical merger models, in which multiple seed BHs are allowed to grow without interruption, and to combine into a single SMBH (Haiman 2004; Yoo & Miralda-Escudé 2004; Bromley et al. 2004; Shapiro 2005, Volonteri & Rees 2006; Li et al. 2007; Tanaka & Haiman 2009).

An alternative class of explanations involves rapid gas accretion or collapse. In this family of models, primordial gas collapses rapidly into a SMBH as massive as  $10^4-10^6~{\rm M}_{\odot}$  (Oh & Haiman 2002; Bromm & Loeb 2003; Koushiappas et al. 2004; Lodato & Natarajan 2006; Spaans & Silk 2006; Begelman et al. 2006; Volonteri et al. 2008; Wise & Abel 2008; Regan & Haehnelt 2009; Shang et al. 2010), possibly by accreting onto a pre–existing smaller seed BH (Volonteri & Rees 2005), or going through the intermediate state of a very massive star (Bromm & Loeb 2003), a dense stellar cluster (Omukai et al. 2008), or a "quasistar" (Begelman et al. 2008). These so–called "direct collapse" models involve metal–free gas in relatively massive ( $\gtrsim 10^8~{\rm M}_{\odot}$ ) dark matter halos at redshift  $z \gtrsim 10$ , with virial temperatures  $T_{\rm vir} \gtrsim 10^4{\rm K}$ . The gas

that cools and collapses in these halos must avoid fragmentation, shed angular momentum efficiently, and collapse rapidly. These conditions are unlikely to be met, unless the gas remains "warm", i.e. at temperatures  $T_{\rm vir} \sim 10^4 {\rm K}$ . In particular, in recent numerical simulations, Shang et al. (2010) found that the gas in such halos, when collapsing in isolation, forms  $H_2$  efficiently, and cools to temperatures of  $T \sim 300$  K. Although no fragmentation was seen, the gas could ultimately fragment on smaller scales that have not yet been resolved (e.g. Turk et al. 2009). More importantly, even if fragmentation was avoided, the cold gas flows inward at low velocities, near the sound speed of  $\sim 2-3~km~s^{-1},$  with a correspondingly low accretion rate of  $\sim 0.01~M_{\odot}~yr^{-1}.$  This results in conditions nearly identical to those in the cores of lower-mass minihalos; extensive ultra-high resolution simulations have concluded that the gas then forms a single  $\sim 100~M_{\odot}$  star (Abel et al. 2002; Bromm et al. 2002; Yoshida et al. 2008) or perhaps a massive binary (Turk et al. 2009), rather than a supermassive star or BH.

H<sub>2</sub>–cooling in early galaxies may be avoided when the gas is exposed to an intense UV flux J, either directly photodissociating H<sub>2</sub> (in the Lyman–Werner bands near a photon energy of  $\sim 12 \mathrm{eV}$ ) or photo–dissociating the intermediary H<sup>-</sup> (at photon energies  $\gtrsim 0.76 \mathrm{eV}$ ). Requiring the photodissociation timescale,  $t_{\mathrm{diss}} \propto J^{-1}$ , to be shorter than the H<sub>2</sub>–formation timescale,  $t_{\mathrm{form}} \propto \rho^{-1}$ , generically yields a critical flux that increases linearly with density,  $J^{\mathrm{crit}} \propto \rho$ . Since the gas in halos with  $T_{\mathrm{vir}} \gtrsim 10^4 \mathrm{K}$  can cool via atomic Lyman  $\alpha$  radiation and loose pressure support, it inevitably collapses further. As a result, in these halos, the critical flux is high,  $J^{\mathrm{crit}} \approx 10^2 - 10^5$  (depending on the assumed spectral shape; Shang et al. 2010; see also Omukai 2001 and Bromm & Loeb 2003 who found similar, but somewhat higher values), which exceeds the expected level of the cosmic UV background at high redshifts. Only a small subset of all  $T_{\mathrm{vir}} \gtrsim 10^4 \mathrm{K}$  halos,

which have unusually close and bright neighbors, may see a sufficiently high flux (Dijkstra et al. 2008). In order to avoid fragmentation, the gas in these halos must also remain essentially free of any metals and dust (Omukai et al. 2008), which may be incompatible with the presence of such nearby luminous galaxies.

In this paper, we consider a different possibility to keep the gas warm, relying on heating by a primordial magnetic field. Several mechanisms have been proposed to produce a global primordial magnetic field (PMF), with a field strength of order 1 (comoving) nG, during inflation and/or during various phase transitions in the early universe (see, e.g. Widrow 2002 and references therein). If present, the PMF can be strongly amplified by flux–freezing inside a collapsing primordial gas, affecting H<sub>2</sub>–formation and cooling. Sethi et al. (2008; hereafter S08) have shown that 0.2-2 nG fields can significantly enhance the H<sub>2</sub> fraction during the early stages of collapse. Schleicher et al. (2009) found similar results, and emphasized that at the high densities ( $n \gtrsim 10^8 \text{ cm}^{-3}$ ) corresponding to later stages of the collapse, magnetic heating from 0.1-1nG fields results in significantly elevated temperatures.

In this paper, we consider field strengths higher than those in the two previous studies by S08 and Schleicher et al. (2009). Our main result is that, in analogy with the UVirradiation, there exists a critical magnetic field, which leads to a bifurcation of behaviors. If the PMF has a strength above  $B>B_{\rm crit}\approx 3.5$  nG, then the collapsing gas is kept warm  $(T\sim 10^4~{\rm K})$  until it reaches the critical density  $n_{\rm crit}\approx 10^3{\rm cm}^{-3}$ at which the roto-vibrational states of H<sub>2</sub> approach local thermodynamic equilibrium. H<sub>2</sub>-cooling then remains inefficient, and the temperature stays near  $\sim 10^4$  K, even as the gas collapses further. On the other hand if  $B < B_{crit}$ , H<sub>2</sub>-cooling is delayed, but the gas eventually cools down below  $\sim 1000 K$ . The critical magnetic field strength we find is a factor of ~two higher than the existing upper limit from the CMB anisotropies (Yamazaki 2010; see more discussion in § 5 below). However, it can be realized in the rare  $\gtrsim (2-3)\sigma$  regions of the spatially fluctuating B-field. As we argue, the abundance of halos located in these high-field regions is sufficient to explain the number of the  $z \approx 6$  quasars observed in the SDSS.

# 2. CHEMISTRY AND THERMAL EVOLUTION OF COLLAPSING PRIMORDIAL GAS

The thermal and ionization history of gas collapsing into a high–redshift halo, in the presence of a primordial magnetic field, is described in detail in S08. The dissipation of the magnetic field owing to ambipolar diffusion and to decaying turbulence in the post recombination era can substantially alter the ionization fraction and temperature of the gas, even beginning before the halo collapse (Sethi & Subramanian 2005 [hereafter SS05]; Yamazaki et al. 2006; S08; Schleicher et al. 2009).

Here we extend the analysis of S08 up to a higher particle density in the collapsing halo, and explore higher magnetic field strengths. In addition, we made the following changes: (a) we track the density evolution of gas in a collapsing halo with the model of Dekel and Birnboim (2006; this affects the compressional heating rate), (b) we updated the H<sub>2</sub> chemistry network; specifically, we use the recent compilation in Shang et al. (2010; the most significant change is an increase in the collisional H<sub>2</sub>-dissociation rate).

The evolution of the ionization fraction ( $x_e$ ), magnetic field energy density ( $E_B$ ), temperature (T), and  $H_2$  molecule frac-

tion  $(x_{H_2})$  are described by the equations

$$\dot{x_e} = \left[ \beta_e (1 - x_e) \exp\left(-h\nu_\alpha/(k_B T_{\rm cbr})\right) - \alpha_e n_b x_e^2 \right] C + \gamma_e n_b (1 - x_e) x_e$$
 (1)

$$\frac{dE_B}{dt} = \frac{4}{3} \frac{\dot{\rho}}{\rho} - \left(\frac{dE_B}{dt}\right)_{\text{turb}} - \left(\frac{dE_B}{dt}\right)_{\text{ambi}} \tag{2}$$

$$\frac{dT}{dt} = \frac{2}{3} \frac{n_b}{n_b} T + k_{iC} x_e (T_{cbr} - T) + \frac{2}{3n_b k_B} (L_{heat} - L_{cool}), \quad (3)$$

$$\frac{dx_{H_2}}{dt} = k_m n_b x_e (1 - x_e - 2x_{H_2}) - k_{\text{des}} n_b x_{H_2}. \tag{4}$$

The symbols here have their usual meaning; further details and relevant processes are discussed in S08. We list here only the processes that have been added or updated. Most of these processes relate to the formation and destruction of H<sub>2</sub>. The net rate of formation of H<sub>2</sub> through the H<sup>-</sup> channel is given by:

$$k_m = \frac{k_9 k_{10} x_{HI} n_b}{k_{10} x_{HI} n_b + k_\gamma + (k_{13} + k_{21}) x_p n_b + k_{19} x_e n_b + k_{20} x_{HI} n_b} \ . \tag{5}$$

The notation of the reaction rates follows the appendix of Shang et al. (2010), except that  $k_{\gamma}$  is the rate of destruction of  $H^-$  by CMB photons, which, in our case, is important before the collapse regime (eq. 8 in S08). The net destruction rate of  $H_2$ ,  $k_{\rm des}$ , is:

$$k_{\text{des}} = k_{15}x_{HI} + k_{17}x_p + k_{18}x_e. \tag{6}$$

The dominant reaction rates for the range of ionization fractions, densities, and temperatures we obtain in the entire range of our models are:  $k_9$ ,  $k_{10}$ ,  $k_{20}$ ,  $k_{18}$ , and  $k_{15}$ <sup>1</sup>

The cooling processes that dominate  $L_{\rm cool}$  in primordial gas in the density and temperature range we consider are: (a) Compton cooling  $k_{iC}$  (eq. 15 in S08), (b) atomic H cooling (eq. 16 in S08), and (c) H<sub>2</sub> molecular cooling (Galli & Palla 1998). The heating rate  $L_{\rm heat}$  is given by the magnetic field decay owing to decaying turbulence  $(dE_{\rm B}/dt)_{\rm turb}$  and ambipolar diffusion  $(dE_{\rm B}/dt)_{\rm ambi}$ . In practice, we find that ambipolar diffusion always dominates in our case; the dissipation rate is given for this process by (Cowling 1956; Shu 1992; SS05):

$$\left(\frac{dE_B}{dt}\right)_{\text{ambi}} = \frac{7\rho_n f(t)}{48\pi^2 \gamma \rho_b^2 \rho_i} \int dk_1 \int dk_2 M(k_1) M(k_2) k_1^2 k_2^4.$$
 (7)

All quantities in eq. (7) are expressed at redshift z = 0. The time-dependence of the decay rate is given by  $f(t) = (1+z)^4$  during the pre-collapse stage, and  $f(t) \propto \rho^{-4/3}$  during the collapse phase. Here  $M(k) = Ak^n$  is the power spectrum of the tangled magnetic field, with a large-k cut-off at  $k = k_{\text{max}} \simeq 235(1\,\text{nG}/B_0)$  (comoving)Mpc<sup>-1</sup>;  $k_{\text{max}}$  is determined by the effects of damping by radiative viscosity during the pre-recombination era (Jedamzik, Katalinić, & Olinto 1998, Subramanian & Barrow 1998a; see SS05 for further details).  $B_0$ , referred to as the magnetic field strength, is defined as the r.m.s. value at  $k = 1\,\text{Mpc}^{-1}$ . Throughout this paper, we use n = -2.9 (for justification and further discussion see SS05, S08 and references therein). Unless specified otherwise, the time-evolution of the magnetic field is assumed to be given by flux-freezing, which implies a power-law dependence  $B \propto \rho^{\alpha}$  on the gas density with  $\alpha = 2/3$ . In practice, this scaling may

 $<sup>^1</sup>$  We note here that the rate  $k_{14}$ , assumed to be zero here, and  $k_{18}$  could become more important if we used the rates as given by Schleicher et al. (2009) and Capitelli et al. (2007). If these rates are used, then the critical value of  $B_0$  needed to destroy  $H_2$  in the collapsing halos decreases to  $\simeq 3\,\mathrm{nG}$  (cf. Figure 1 below).

be less steep; below we will explore how our results change for different values of  $\alpha$ .

Another important scale is the (comoving) magnetic Jeans scale,  $k_J \simeq 15(1\,\mathrm{nG}/B_0)\,\mathrm{Mpc^{-1}}$  (see e.g. Eq. 6 in SS05 and references therein). This scale, along with the thermal Jeans scale determine the condition that allow a halo to be gravitationally unstable. In our case, the magnetic Jeans scale is larger, and is therefore more restrictive, for  $B_0 \ge 1\,\mathrm{nG}$  (S08, Figure 4). Primordial magnetic fields can also induce the formation of first structures in the universe (Wasserman 1978, Kim et al. 1996, Gopal and Sethi 2003, Subramanian and Barrow 1998a, SS05). The total (dark matter + gas) mass of the first structures, determined by the magnetic Jeans length, is  $M \simeq 5 \times 10^8 (B_0/1\,\mathrm{nG})^3\,\mathrm{M}_\odot$  (e.g. Figure 7 in SS05).

### 3. RESULTS AND DISCUSSION

We show in Figure 1, 2, and 3 the evolution of the temperature, the  $\rm H_2$  fraction (defined as the ratio of the  $\rm H_2$  number density to the total hydrogen number density,  $n_{\rm H2}/n_{\rm H}$ ), and the ionized fraction for a single halo from  $z \simeq 800$  (corresponding to the initial number density  $n \simeq 100\,{\rm cm}^{-3}$  on the left of Figures 1, 2, and 3), down to a maximum density of  $n \simeq 10^6\,{\rm cm}^{-3}$  in the collapsed halo. Note that the evolution on these figures is monotonically to the right: the x-axis shows the density decreasing to the right (until the turnaround redshift), and then increasing again as the halo collapses.

The figures show the interplay between several physical effects. First, the magnetic field decay directly increases the temperature. This increases the collisional destruction rate of H2, but it also increases the electron fraction (owing to more rapid collisional ionization). The larger electron fraction then tends to increase the molecular hydrogen fraction, competing with the effect of the increased collisional H2–dissociation. The molecular hydrogen cooling rate depends on the temperature directly, and also on the molecular hydrogen fraction. As the temperature reaches  $\gtrsim 8,000 {\rm K}$ , atomic cooling dominates, which, again, is governed by the ionized fraction.

Figures 1, 2, and 3 should be viewed together to appreciate the net outcome of these effects on the thermal evolution, for different specific values of the magnetic field. A higher magnetic field strength generally results in more rapid heating, and therefore a higher temperature, at least until halo collapse begins. This, in turn results in higher ionized fractions. However, the thermal evolution is more complicated in the collapsing stage, once molecular hydrogen becomes the dominant coolant.

Prior to turnaround, the gas temperature increases roughly monotonically with the strength of the magnetic field, up to  $10^4$ K. However, since a higher temperature also means a higher ionized fraction (Fig. 2), molecular hydrogen forms at a faster rate. Once the molecular hydrogen becomes the dominant coolant, at  $n \simeq 1 \, \mathrm{cm}^{-3}$ , the halo with a higher magnetic field can cool below the less magnetized halo.

The most interesting case corresponds to  $B_0 = 4\,\mathrm{nG}$  (shown by the thick solid black curves). In this case, the magnetic field dissipation rate is high enough to prevent the formation of molecular hydrogen in the collapsing halo. As seen in Figure 2, the molecular hydrogen starts getting destroyed in the collapsing halo in this case. The direct impact of this predicament on the thermal state of the gas is that the gas fails to cool via  $H_2$  – the cooling remains dominated by the line excitation of the atomic hydrogen.

Our results are in reasonable agreement with the results of Schleicher et al. (2010) for  $B_0 \le 1$  nG, the range of magnetic

field strengths they considered. We note that the molecular hydrogen fractions, past the turn–around epoch, are lower by more than an order of magnitude compared to the results of S08. This is in line with the observation of Schleicher et al. (2009) that S08 had underestimated the destruction rate of  $H_2$ . The thermal evolution of the gas in the zero magnetic field case ( $B_0 \le 10^{-3} \, \mathrm{nG}$  in the figures) also agrees with the results of the one-zone models studied by Omukai (2001).

The most important new result of our analysis is the thermal state of the gas owing to the destruction of the H<sub>2</sub> in the collapsing halo for  $B \ge 4$  nG. Omukai (2001) analyzed the destruction of H<sub>2</sub> in the collapsing halo in the presence of background UV flux. That analysis suggested that the H<sub>2</sub> formation can be prevented if the halo could be kept at a temperature  $\simeq 10^4$  up to a critical density  $n \simeq 2000$ . At higher densities, collisions with hydrogen atoms is more effective in destroying H<sub>2</sub> from higher vibration levels, because the relative occupation probability of vibration states of the H<sub>2</sub> molecular approach thermal equilibrium at these densities (the rate  $k_{15}$ in the discussion in section 2, Martin et al. 1996). In the analysis of Omukai (2001), the reaction rates are also affected by the presence of a background UV field. Our analysis shows that the same result (i.e. lack of any H<sub>2</sub> cooling) can also be obtained by the dissipation of tangled magnetic fields.

In Figures 4 and 5, we show the heating and cooling rates during the collapse regime, for two values of the magnetic field, 1 and 4 nG, respectively. Apart from a brief initial period, when atomic cooling roughly balances adiabatic heating, the dominant heating and cooling processes in the  $B_0 = 1 \,\mathrm{nG}$ case, in the collapse stage, are magnetic heating and H<sub>2</sub> cooling, respectively. H<sub>2</sub> cooling quickly becomes more important than magnetic heating, resulting in a rapid temperature drop at densities near  $n \approx 0.1 - 0.2$  cm<sup>-3</sup> (see Fig. 1). As the halo collapses further, the gas begins to recombine and the ionized fraction decreases (see Fig. 3), the magnetic field dissipation rate due to ambipolar diffusion increases as  $\propto \rho_b^{4/3}/\rho_i$ , while the H<sub>2</sub> cooling rate grows as  $x_{\text{H}_2}\rho_b^2$ . As a result, the magnetic heating catches up with H<sub>2</sub> cooling, resulting in a nearly constant temperature (see Fig. 1) - however, this occurs only after the collapse has proceeded beyond the critical density  $n \approx 10^3$  cm<sup>-3</sup>. Atomic cooling or adiabatic heating do not play an important role in the thermal evolution for this strength of the magnetic field.

In contrast, for  $B_0 \simeq 4 \, \text{nG}$ , as shown in Figure 5, the magnetic heating roughly balances atomic HI cooling during the collapse stage, resulting in a nearly constant temperature  $T \approx$ 10<sup>4</sup>K throughout the entire evolution of the contracting gas. The magnetic heating gives rise to a higher ionization fraction (Fig. 3), and therefore aids the formation of  $H_2$ . However, the high temperature of the gas causes the H2 to get destroyed (Fig. 2; this effect is also seen for  $B_0 \simeq 1 \, \text{nG}$  just before the onset of the halo collapse). The net result for this high value of the magnetic field is that H<sub>2</sub> cannot form fast enough to ever become an important coolant. The halo remains at a temperature  $\simeq 10^4$  K up to the critical density; as a result, the H<sub>2</sub> fraction is strongly diminished for the subsequent evolution of the halo. By experimenting with several intermediate values of the magnetic field, we have found that this clear-cut bifurcation in the thermal evolution occurs at a critical magnetic field strength of  $B_{\text{crit}} = 3.6 \,\text{nG}$ .

As noted in § 2 above, we adopted the model of Dekel and Birnboim (2006) to track the density evolution of the collapsing halo. However, we have checked the robustness of our results against a wide range of collapse histories. Specifically, after the turn–around stage, we artificially multiplied the rate of increase in the density, relative to the Dekel & Birnboim model, by a factor of 0.1 or 1. We have found that the weaker/stronger adiabatic heating delayed/advanced the onset of the catastrophic H<sub>2</sub> cooling (e.g. as seen at  $n \approx 10^{-0.8} {\rm cm}^{-3}$  in Fig.1) to higher/lower densities, but the other qualitative features of our results were essentially unchanged. In particular, a bifurcation of behaviors was still found, with a critical density of  $B_{\rm crit} = 3.6 {\rm nG}$ .

Another uncertainty concerns our assumption of flux-freezing. Schleicher et al. (2009) note the possibility of the breakdown of this approximation in a collapsing halo. If the field is not sufficiently tangled, collapse can occur with little dissipation in the direction of the field lines; the magnetic field might grow less rapidly than our adopted  $\rho^{2/3}$ . Our computations in the range  $\alpha \simeq 0.55$ –0.6 show that the critical magnetic field required to prevent the halo from cooling increases to  $B_0 \simeq 5$ –7 nG. This also leads to the interesting possibility that the average  $B_0 \simeq$  a few nG, required to form SMBHs, might be detectable by the future CMB experiments (e.g. Yamazaki et al. 2010) and the 4–5 $\sigma$  fluctuations of the field might leave their trace in the formation of SMBH. We hope to explore this possibility in the future.

At present, the best upper limits on the PMF are in the range 2–3 nG from CMB temperature and polarization anisotropies and from early structure formation (Subramanian & Barrow 1998b, 2002, Durrer, Ferreira & Kahniashvili 2000, Seshadri & Subramanian 2001, Mack, Kahniashvili & Kosowsky 2002, Lewis 2004, Gopal & Sethi 2005, Kahniashvili & Ratra 2005, Giovannini & Kunze 2008, Yamazaki et al. 2008, Finelli, Paci & Paoletti 2008). Recently, Yamazaki et al. (2010) obtained bounds on the strength and spectral index of the magnetic field power spectrum:  $B_0 \le 2 \,\text{nG}$  and  $n \le -1.4$ . Our results cannot be compared directly to their analysis as we use only a single value of spectral index (n = -2.9) here. The upper limits from CMB on  $B_0$  for this value of n are considerably weaker (Lewis 2004). We note that the effect we discuss here might be pronounced for a larger n for a given  $B_0$ . More detailed analysis would be required to directly compare our results with Yamazaki et al. (2010). Our analysis suggests that for  $B_0 \ge 4 \,\mathrm{nG}$ , the fragmentation of collapsing halos could be prevented, and therefore this could be considered an independent upper bound on the value of  $B_0$ .

# 4. THE MASS OF THE CENTRAL OBJECT

The mass of the central object that forms in a collapsing proto-galaxy can be approximated as follows: there exists a radius at which the mass accretion time-scale  $t_{acc}$  equals the Kelvin-Helmholtz time scale  $t_{KH}$  for a proto-star, with the proto-stellar mass equal to the gas mass enclosed within this radius. For metal-free gas,  $t_{KH}$  is approximately 10<sup>3</sup> years, with only a mild dependence on the proto-stellar mass (Schaerer 2002). The expected mass of the central object then scales approximately as  $M \propto t_{\rm acc}^{-1} \propto c_s^3 \propto T^{3/2}$  (see, e.g., Shang et al. 2010 for the last scalings with the sound speed and gas temperature). This implies that a stellar mass of  $\sim$  $200 \mathrm{M}_{\odot}$ , expected for  $T = 300 \mathrm{K}$ , can increase to  $\approx 4 \times 10^4 \mathrm{M}_{\odot}$ when H<sub>2</sub>-cooling is inefficient and  $T \approx 10^4 \text{K}$  (in their threedimensional simulations, Shang et al. find a somewhat still steeper scaling). Our proposal here is that a small fraction of halos at z = 10 - 15, which contain pristine, metal-free gas when they collapse, and which reside in regions of an unusually high initial seed magnetic field, may produce a SMBH

with a mass of up to  $\sim 10^{4-5}~M_{\odot}$ . The time available between z=6 and z=10-15 is  $\approx (4-6)\times 10^8$  yrs, allowing for a further growth in mass by a factor of  $\approx (2\times 10^4)-(3\times 10^6)$  at the e–folding time of  $4\times 10^7$  yr, (corresponding to Eddington–limited growth at the radiative efficiency 10%). Hence, the  $10^{4-5}~M_{\odot}$  BHs, produced through the primordial magnetic field, can indeed grow into the  $\gtrsim 10^9~M_{\odot}$  SMBHs by z=6.

The smallest total (dark matter+gas) mass that can collapse for  $B_0 \simeq 4\,\mathrm{nG}$  is  $M \simeq 3 \times 10^{10} M_\odot$  (as mentioned in section 3 above). These halos could form either as a result of gravitational instability in the standard  $\Lambda\mathrm{CDM}$  model, or via PMF-induced density perturbations (for details on the latter scenario, see e.g. SB08). The abundance of halos in the PMF-induced structure formation case drops very sharply for masses above the Jeans mass (e.g. SS05), and for simplicity, we conservatively drop this contribution in our analysis. In the usual  $\Lambda\mathrm{CDM}$  model, using the fitting formula for the halo mass function from Jenkins et al. (2001), and the current best-fit cosmological parameters from Komatsu et al. (2009), we find that the abundance of all  $M > 3 \times 10^{10} \,\mathrm{M}_\odot$  halos at z = 10 is  $\approx 5 \times 10^{-5}$  (comoving) Mpc<sup>-3</sup>. At the somewhat higher redshift of z = 15, the abundance of halos above the same mass drops sharply to  $\approx 3 \times 10^{-8} \,\mathrm{cMpc}^{-3}$ .

The space density of  $\gtrsim 10^9~M_{\odot}$  SMBHs, inferred from the observed abundance of bright  $z \approx 6$  quasars, is  $\sim \epsilon_0^{-1}$ (comoving)  $Gpc^{-3}$ . Here  $\epsilon_{O}$  denotes the duty cycle, defined as the fraction of the Hubble time that z = 6 supermassive black holes are observable as luminous quasars. Assuming a quasar lifetime of  $\sim 50$  Myr (e.g. Martini 2004), we have  $\epsilon_{\rm Q} \sim 0.05$ , and the space density of z = 6 SMBHs is  $\sim 20$ Gpc<sup>-3</sup>. Therefore, at redshift z = 10, a fraction as low as  $f \sim (20 \,\mathrm{Gpc^{-3}})/(5 \times 10^{-5} \,\mathrm{Mpc^{-3}}) = 3 \times 10^{-3} \,\mathrm{of}$  the whole population of  $M \gtrsim 3 \times 10^{10} \text{ M}_{\odot}$  halos is sufficient to account for the presence of these rare  $z \approx 6$  SMBHs. Such a small fraction could would correspond to  $\sim 2.8\sigma$  upward fluctuations of a Gaussian random PMF. Because of the strong reduction of the relatively high–mass halos at higher redshift, essentially every  $M\gtrsim 3\times 10^{10}~{\rm M}_\odot$  halo would have to host SMBHs at  $z \approx 15$ , to match the comoving abundance of z = 6 quasar BHs.  $z \approx 15$  is therefore the earliest epoch for forming the heavy SMBH seeds as envisioned here. As long as the PMF amplitude is  $B \gtrsim 1.2 \,\text{nG}$ , the critical flux we find,  $B \approx 3.6 \,\text{nG}$ , would be reached by the  $\sim 3\sigma$  upward fluctuations.

As mentioned above, our results are analogous to earlier work, proposing that a UV flux keeps the gas hot, and results in SMBH formation. However, it is worth emphasizing two important differences in these two scenarios. First, as Figure 1 shows, even though there is a clear critical B-field value, dividing the thermal evolution into two different regimes, even for B-field strengths below this value, the minimum temperature reached by the gas is significantly elevated. Hence, subcritical magnetic fields can still significantly increase the mass of the central object. Second, the gas in the halos must remain essentially free of any metals and dust, in order to avoid fragmentation. This may well be impossible to reconcile with the large required flux, which has to arise from a close neighbor galaxy, in the UV-irradiation scenario. On the other hand, in the magnetic-heating case, there is a-priori reason why a region where the PMF has an upward fluctuation would be more likely to be metal enriched. In fact, quite the contrary: the large magnetic Jeans mass will suppress the collapse of gas into lower-mass halos at high redshift, naturally excluding any prior metal-pollution farther up in the merger tree of the halo in which the putative SMBH forms.

#### 5. CONCLUSIONS

We found a plausible novel mechanism to form high-redshift SMBHs by direct gas collapse in early dark matter halos, aided by heating from the dissipation of a primordial magnetic field. The model avoids many of the assumptions required in earlier models (such as an extremely high UV flux and the absence of  $H_2$  and of other molecules and metals), but it does require a large primordial magnetic field, and relies on metal–free primordial gas. We expect that, in general, *any other* heating mechanism, which can compete with atomic HI cooling in the collapsing halo, down to a density of  $n \sim 10^3 \ {\rm cm}^{-3}$ , would produce the same effect as the *B*–field utilized here.

Interestingly, our model requires a magnetic field strength that is close to the existing observational upper limits. We therefore expect that the values  $B_0 \simeq$  a few  $\times$  10<sup>-9</sup> G, required to form SMBHs, could be detectable by the future CMB experiments. The upward fluctuations of such a strong primordial magnetic field might also leave their trace on cosmic structure formation: because of the high magnetic Jeans mass in these regions, the formation of dwarf–galaxy sized halos, with masses below  $M \simeq$  a few  $\times$  10<sup>10</sup> $M_{\odot}$ , will be prevented. We expect this can lead to further constraints on our SMBH–formation scenario, analogous to constraints on warm dark matter models (which produce a similar suppression of small-scale structures; Barkana, Haiman & Ostriker 2001).

#### ACKNOWLEDGMENTS

ZH thanks the Raman Institute for their hospitality, where this work was initiated, and the American Physical Society for travel support. We also thank Biman Nath for many fruitful discussions.

### REFERENCES

Abel, T., Bryan, G. L., Norman, M. L. 2002, Science, 295, 93 Barkana, R., Haiman, Z., & Ostriker, J. P. 2001, ApJ, 558, 482 Begelman, M., Rossi, E. M., & Armitage, P. J. 2008, MNRAS, 387, 1649 Begelman, M., Volonteri, M., & Rees, M. J. 2006, MNRAS, 370, 289 Bromm, V., Coppi, P. S., Larson, R. B. 2002, ApJ, 564, 23 Bromm, V., & Loeb, A. 2003, ApJ, 596, 34 Capitelli, M., Coppola, C. M., Diomede, P. & Longo, S. 2007, A&A, 470, Cowling, T. G. 1956, MNRAS, 116, 114 Dekel, A. & Birnboim, Y. 2006, MNRAS, 368, 2 Dijkstra, M., Haiman, Z., Mesinger, A., & Wyithe, S. 2008, MNRAS, 391, Durrer, R., Ferreira P. G. & Kahniashvili, T. 2000, Phys. Rev. D., 61, 043001 Fan. X. 2006 New A Rev., 50, 665 Finelli, F., Paci, F. & Paoletti, D. 2008, Phys.Rev.D, 78,023510 Galli, D., & Palla, F. 1998, A&A, 335, 403 Giovannini, M. & Kunze, K. E. 2008, Phys. Rev. D., 77, 063003 Gopal & Sethi 2005, 2005, Phys. Rev. D, 72,3003 Gopal, R. & Sethi, S. K., 2003, Journal of Astrophysics and Astronomy, 24, 51 Heger, A., et al. 2003, ApJ, 591, 288 Jenkins, A. et al. 2001, MNRAS, 321, 372 Kahniashvili, T. & Ratra, B. 2005, Phys. Rev. D, 71, 103006 Kim, E., Olinto, A. V., & Rosner, R. 1996, ApJ, 468, 28 Komatsu et al. 2009, ApJS, 180, 330 Koushiappas, S. M., Bullock, J. S., & Dekel, A. 2004, MNRAS, 354, 292 Lewis, A. 2004, Phys. Rev. D. 70, 43011 Li, Y., et al. 2007, ApJ, 665, 187 Lodato, G., & Natarajan, P. 2006, MNRAS, 371, 1813 Mack, A., Kahniashvili, T. & A. Kosowsky 2002, Phys. Rev. D 65, 123004

Martin, P. G., Schwarz, D. H., & Mandy, M. E. 1996, ApJ, 461, 265 Martini, P. 2004 in "Co-evolution of Black Holes and Galaxies", Carnegie

Cambridge University Press), p. 169

Observatories Astrophysics Series, Vol. 1, Ed. L. C. Ho. (Cambridge, U.K.:

Oh, S. P., & Haiman, Z. 2002, ApJ, 569, 558 O'Shea, B.W., Norman, M. L., 2007, ApJ 654, 66 Omukai, K. 2001, ApJ, 546, 635 (OM01) Omukai, K., Schneider, R., & Haiman, Z. 2008, ApJ, 686, 801 Regan, J. A., & Haehnelt, M. G. 2009, MNRAS, 396, 343 Schaerer, D. 2002, A&A, 382, 28 Seshadri, T. R. & Subramanian, K. 2001, PRL, 87, 101301 Sethi, S. K., Nath, B. B., & Subramanian, K. 2008, MNRAS, 387, 1589 [S08] Sethi, S. K., & Subramanian, K. 2005, MNRAS, 356, 778 [SS05] Schleicher, D. R. G. et al. 2009, ApJ, 703, 1096 Shang, C., Bryan, G. L., & Haiman, Z. 2010, MNRAS, 402, 1249 Shu, F. H. 1992, Gas Dynamics, University Science Books Spaans, M., & Silk, J. 2006, ApJ, 652, 902 Subramanian, K. & Barrow, J. D. 1998a, Phys. Rev. D, 58, 83502 Subramanian, K. & Barrow, J. D. 1998b, PRL, 81, 3575 Subramanian, K. & Barrow, J. D. 2002, MNRAS, 335, L57 Tanaka, T., & Haiman, Z. 2009, ApJ, 696, 1798 Turk, M. J., Abel, T., & O'Shea, B., 2009, Science, 325, 601 Volonteri, M., & Rees, M. J. 2005, ApJ, 633, 624 Volonteri, M., & Rees, M. J. 2006, ApJ, 650, 669 Volonteri, M., Lodato, G. & Natarajan, P. 2008, MNRAS, 383, 1079 Wasserman, I. 1978, ApJ, 224, 337 Widrow, L. M. 2002, Reviews of Modern Physics, vol. 74, Issue 3, pp. 775-823, 74, 775 Wise, J.H., Abel, T. 2008, ApJ, 682, 745 Yamazaki, D. G., Ichiki, K., Kajino, T., & Mathews, G. J. 2006, ApJ, 646, Yamazaki, D. G., Ichiki, K., Kajino, T. & Mathews, G. J. 2008, Phys. Rev. D., 77, 043005 Yamazaki, D. G., Ichiki, K., Kajino, T., & Mathews, G. J. 2010, Phys. Rev.

Yoshida, N., Omukai, K., & Hernquist, L. 2008, Science, 321, 669

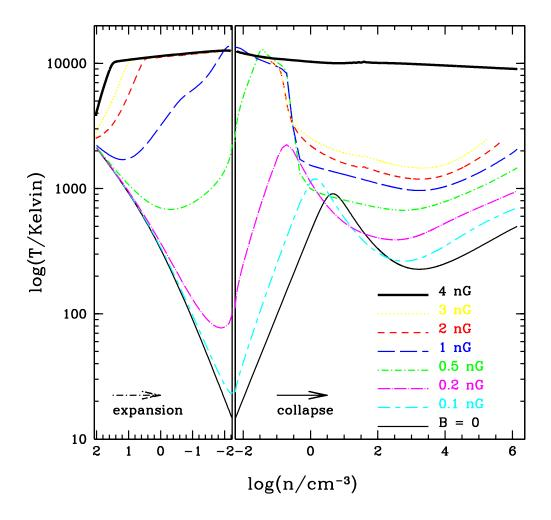


FIG. 1.— The temperature evolution of a patch of the intergalactic medium is shown as it initially expands and then turns around and collapses to high density. The different curves correspond to different values of the assumed primordial magnetic field, as labeled. The gas evolves from the left to the right on this figure. The left panel shows the expanding phase, starting from an initial density of  $\approx 100 \, \mathrm{cm}^{-3}$  (corresponding to the mean density at redshift  $z \simeq 800$ ) and ending at the turnaround just below  $n = 10^{-2} \, \mathrm{cm}^{-3}$ . The right panel follows the subsequent temperature evolution in the collapsing phase.

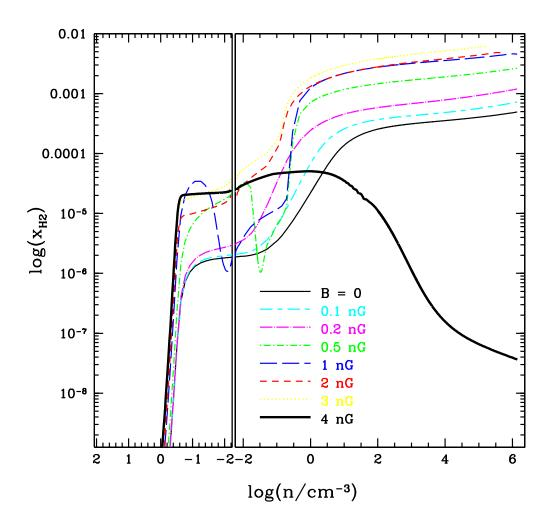


Fig. 2.— The evolution of the  $H_2$  fraction in the same gas clouds shown in Figure 1.

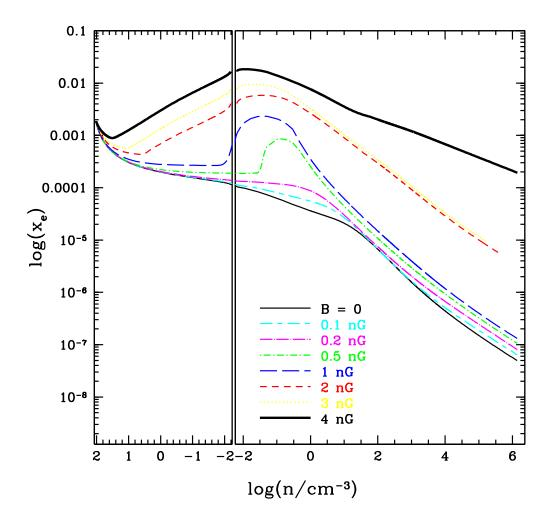


Fig. 3.— The evolution of the ionized fraction in the same gas clouds shown in Figure 1.

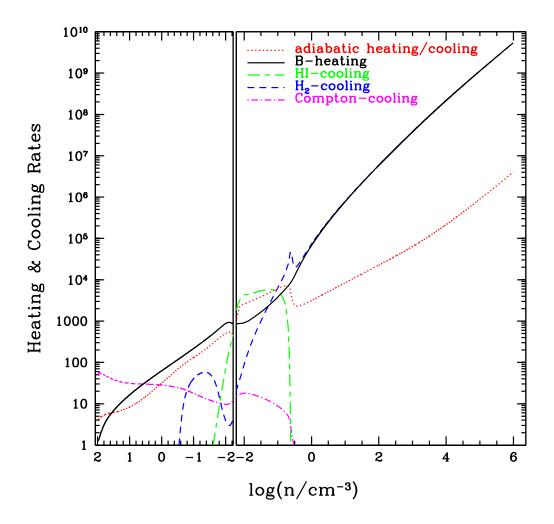


FIG. 4.— The heating and cooling rates are shown for various processes as labeled, for B=1 nG. The rates are in the units  $dt/dz = H_0^{-1}\Omega_m^{-1/2}(1+z)^{-5/2}$ .

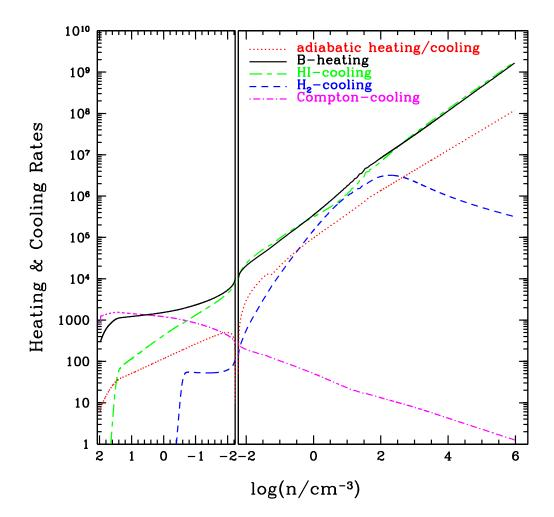


FIG. 5.— Same as Figure 4, but for B = 4 nG.