Shaping Pulses to Control Bistable Biological Systems.

Aivar Sootla, Diego Oyarzún, David Angeli and Guy-Bart Stan

Abstract—In this paper we study how to shape temporal pulses to switch a bistable system between its stable steady states. Our motivation for pulse-based control comes from applications in synthetic biology, where it is generally difficult to implement real-time feedback control systems due to technical limitations in sensors and actuators. We show that for monotone bistable systems, the estimation of the set of all pulses that switch the system reduces to the computation of one non-increasing curve. We provide an efficient algorithm to compute this curve and illustrate the results with a genetic bistable system commonly used in synthetic biology. We also extend these results to models with parametric uncertainty and provide a number of examples and counterexamples that demonstrate the power and limitations of the current theory. In order to show the full potential of the framework, we consider the problem of inducing oscillations in a monotone biochemical system using a combination of temporal pulses and event-based control. Our results provide an insight into the dynamics of bistable systems under external inputs and open up numerous directions for future investigation.

I. INTRODUCTION

In this paper we investigate how to switch a bistable system between its two stable steady states using external input signals. Our main motivation for this problem comes from synthetic biology, which aims to engineer and control biological functions in living cells [3]. Most of current research in synthetic biology focusses on building biomolecular circuits inside cells through genetic engineering. Such circuits can control cellular functions and implement new ones, including cellular logic gates, cell-to-cell communication and lightresponsive behaviours. These systems have enormous potential in diverse applications such as metabolic engineering, bioremediation, and even the energy sector [4].

Several recent works [5], [6], [7] have showcased how cells can be controlled externally via computer-based feedback and actuators such as chemical inducers or light stimuli [8], [9]. An important challenge in these approaches is the need for real-time measurements, which tend to be costly and difficult to implement with current technologies. In addition, because of technical limitations and the inherent nonlinearity of biochemical interactions, actuators are severely constrained in the type of input signals they can produce. As a consequence, the input signals generated by traditional feedback controllers (e.g. PID or model predictive control) may be hard to implement without a significant decrease in control performance.

In this paper we show how to switch a bistable system without the need for output measurements. We propose an open-loop control strategy based on a temporal pulse of suitable magnitude μ and duration τ :

$$u(t) = \mu h(t,\tau), \qquad h(t,\tau) = \begin{cases} 1 & 0 \le t \le \tau, \\ 0 & t > \tau. \end{cases}$$
(1)

Our goal is to characterise the set of all pairs (μ, τ) that can switch the system between the stable steady states and the set of all pairs (μ, τ) that cannot. We call these sets *the switching sets* and a boundary between these sets the *switching separatrix*. The pairs (μ, τ) close to the switching separatix are especially important in synthetic biology applications, as a large μ or a large τ can trigger toxic effects that slow down cell growth or cause cell death.

In a previous paper [1], we showed that for monotone systems the switching separatrix is a monotone curve. This result was therein extended to a class of non-monotone systems whose vector fields can be bounded by vector fields of monotone systems. This idea ultimately leads to robustness guarantees under parametric uncertainty. These results are in the spirit of [10], [11], [12], where the authors considered the problem of computing reachability sets of a monotone system. Some parallels can be also drawn with [13], [14], where feedback controllers for monotone systems were proposed.

Contributions. In the present paper we provide the first complete proof of our preliminary results in [1] and extend them in several directions. We formulate necessary and sufficient conditions for the existence of the monotone switching separatrix for non-monotone systems. Although it is generally hard to use this result to establish monotonicity of the switching separatrix, we use it to prove the converse. For example, we show that for a bistable Lorenz system the switching separatrix is not monotone. We then generalise the main result of [1] by providing conditions for the switching separatrix to be a graph of a function. We also discuss the relation between bifurcations and the mechanism of pulse-based switching, which provides additional insights into the switching problem. We use this intuition to show and then explain the failure of pulse-based control on an HIV viral load control problem [15]. We proceed

Dr Sootla is with Institut Montefiore, University of Liège, B-4000, Belgium asootla@ulg.ac.be. Dr Oyarzún, Dr Angeli, Dr Stan (d.oyarzun, d.angeli, g.stan)@imperial.ac.uk are with Departments of Mathematics, Electrical and Electronic Engineering, and Bioengineering, respectively, Imperial College London, SW72AZ, London, UK. Dr Angeli is also with the Department of Information Engineering, University of Florence, Italy.

Part of this work was performed, while Dr Sootla was a post-doctoral research associate at ICL. Dr Sootla and Dr Stan acknowledge support by the EPSRC grants EP/J014214/1, EP/G036004/1. Dr Stan is additionally supported by the EPRSC grant EP/M002187/1. Dr Sootla is now supported by an F.R.S.–FNRS Fellowship. Dr Oyarzún is supported by a Junior Research Fellowship from ICL. The authors would like to thank Dr Alexandre Mauroy for valuable suggestions and discussions. This technical report contains the material from publications [1] and [2].

by providing a numerical algorithm to compute the switching separatrices for monotone systems. The algorithm can be efficiently distributed among several computational units and does not explicitly use the vector field of the model. We evaluate the theory and computational tools on the bistable LacI-TetR system, which is commonly referred to as a *genetic toggle switch* [16]. Genetic toggle switches are widely used in synthetic biology to trigger cellular functions in response to extracellular signals [3], [17].

We complement our theoretical findings with several observations that illustrate limitations of the current theory and highlight the need for deeper investigations of bistable systems. For example, we show that for a toxin-antitoxin system [18], the switching separatrix appears to be monotone, even though the system does not appear to be monotone. Finally, in order to demonstrate the full potential of pulse-based control, we consider the problem of inducing an oscillatory behaviour in a generalised repressilator system [19].

Organisation. The rest of the paper is organised as follows. In Section II we cover the basics of monotone systems theory, formulate the problem in Subsection II-A, and provide an intuition into the mechanism of pulse-based switching for monotone systems in Subsection II-B. We also provide some motivational examples for the development of our theoretical results. In Section III we formulate the theoretical results and in Section IV we present the computational algorithm, which we evaluate in Section V on the LacI-TetR system. In Section VI, we provide counterexamples and an application of inducing oscillations in a generalised repressilator system. All the proofs are found in the Appendix.

Notation. Let $\|\cdot\|_2$ stand for the Euclidean norm in \mathbb{R}^n , Y^* stand for a topological dual to Y, $X \setminus Y$ stand for the relative complement of X in Y, int(Y) stand for the interior of the set Y, and cl(Y) for its closure.

II. PRELIMINARIES

Consider a single input control system

$$\dot{x} = f(x, u), \quad x(0) = x_0,$$
(2)

where $f : \mathcal{D} \times \mathcal{U} \to \mathbb{R}^n$, $u : \mathbb{R}_{\geq 0} \to \mathcal{U}$, $\mathcal{D} \subset \mathbb{R}^n$, $\mathcal{U} \subset \mathbb{R}$ and $u(\cdot)$ belongs to the space \mathcal{U}_{∞} of Lebesgue measurable functions with values from \mathcal{U} . We say that the system is *unforced*, if u = 0. We define *the flow* map $\phi_f : \mathbb{R} \times \mathcal{D} \times \mathcal{U}_{\infty} \to \mathbb{R}^n$, where $\phi_f(t, x_0, u)$ is a solution to the system (2) with an initial condition x_0 and a control signal u. We consider the control signals in the shape of a*pulse*, that is signals defined in (1) with the set of admissible μ and τ denoted as $S = \{\mu, \tau \in \mathbb{R}_{\geq 0}\}$.

In order to avoid confusion, we reserve the notation f(x, u)for the vector field of non-monotone systems, while systems

$$\dot{x} = g(x, u),$$
 $x(0) = x_0,$ (3)

$$\dot{x} = r(x, u),$$
 $x(0) = x_0,$ (4)

denote so-called *monotone systems* throughout the paper. In short, monotone systems are those which preserve a partial order relation in initial conditions and input signals. A relation \sim is called a *partial order* if it is reflexive $(x \sim x)$, transitive

 $(x \sim y, y \sim z \text{ implies } x \sim z)$, and antisymmetric $(x \sim y, y \sim x \text{ implies } x = y)$. We define a partial order \succeq_x through a cone $K \in \mathbb{R}^n$ as follows: $x \succeq_x y$ if and only if $x - y \in K$. We write $x \not\succeq_x y$, if the relation $x \succeq_x y$ does not hold. We will also write $x \succ_x y$ if $x \succeq_x y$ and $x \neq y$, and $x \gg_x y$ if $x - y \in \operatorname{int}(K)$. Similarly we can define a partial order on the space of signals $u \in \mathcal{U}_\infty$: $u \succeq_u v$ if $u(t) - v(t) \in K$ for all $t \ge 0$. We write $u \succ_u v$, if $u \succeq_u v$ and $u(t) \neq v(t)$ for all $t \ge 0$. Partial orders also induce some geometric properties on sets. A set M is called *p*-convex if for every x, y in M such that $x \succeq_x y$, and every $\lambda \in (0, 1)$ we have that $\lambda x + (1 - \lambda)y \in M$.

Definition 1: The system (3) is called monotone on $\mathcal{D}_M \times \mathcal{U}_\infty$ with respect to the partial orders \succeq_x, \succeq_u , if for all $x, y \in \mathcal{D}_M$ and $u, v \in \mathcal{U}_\infty$ such that $x \succeq_x y$ and $u \succeq_u v$, we have $\phi_g(t, x, u) \succeq_x \phi_g(t, y, v)$ for all $t \ge 0$. If additionally, $x \succ_x y$, or $u \succ_x v$ implies that $\phi_g(t, x, u) \gg_x \phi_g(t, y, v)$ for all t > 0, then the system is called *strongly monotone*.

In general, it is hard to establish monotonicity of a system with respect to an order other than an order induced by an orthant (e.g., positive orthant $\mathbb{R}^n_{\geq 0}$). Hence throughout the paper, by a monotone system we actually mean *a monotone* system with respect to a partial order induced by an orthant. A certificate for monotonicity with respect to an orthant is referred to as Kamke-Müller conditions [20].

Proposition 1 ([20]): Consider the system (3), where g is differentiable in x and u and let the sets \mathcal{D}_M , \mathcal{U} be p-convex. Let the partial orders \succeq_x , \succeq_u be induced by $P_x \mathbb{R}^n_{\geq 0}$, $P_u \mathbb{R}^m_{\geq 0}$, respectively, where $P_x = \text{diag}((-1)^{\varepsilon_1}, \ldots, (-1)^{\varepsilon_n})$, $P_u = \text{diag}((-1)^{\delta_1}, \ldots, (-1)^{\delta_m})$ for some ε_i , δ_i in $\{0, 1\}$. Then

$$(-1)^{\varepsilon_i + \varepsilon_j} \frac{\partial g_i}{\partial x_j} \ge 0, \quad \forall \ i \neq j, \quad (x, u) \in \operatorname{cl}(\mathcal{D}_M) \times \mathcal{U}$$
$$(-1)^{\varepsilon_i + \delta_j} \frac{\partial g_i}{\partial u_j} \ge 0, \quad \forall \ i, j, \quad (x, u) \in \mathcal{D}_M \times \mathcal{U}$$

if and only if the system (3) is monotone on $\mathcal{D}_M \times \mathcal{U}_\infty$ with respect to \succeq_x, \succeq_u

If we consider the orthants $\mathbb{R}^n_{\geq 0}$, $\mathbb{R}^m_{\geq 0}$, then the conditions above are equivalent to checking if for all $x \preceq_x y$ such that $x_i = y_i$ for some *i*, and all $u \preceq_u v$ we have $g_i(x, u) \leq g_i(y, v)$.

A. Problem Formulation

We confine the class of considered control systems by making the following **assumptions:**

- A1. Let f(x, u) in (2) be continuous in (x, u) on $\mathcal{D}_f \times \mathcal{U}$. Moreover, for each compact sets $C_1 \subset \mathcal{D}_f$ and $C_2 \subset \mathcal{U}$, let there exist a constant k such that $||f(\xi, u) - f(\zeta, u)||_2 \le k ||\xi - \zeta||_2$ for all $\xi, \zeta \in C_1$ and $u \in C_2$.
- A2. Let the unforced system (2) have two stable steady states in \mathcal{D}_f , denoted as s_f^0 and s_f^1 ,
- A3. Let $\mathcal{D}_f = \operatorname{cl}(\mathcal{A}(s_f^0) \cup \mathcal{A}(s_f^1))$, where $\mathcal{A}(s_f^i)$ stands for the domain of attraction of the steady state s_f^i for i = 0, 1 of the unforced system (2),
- A4. For any $u = \mu h(\cdot, \tau)$ with finite μ and τ let $\phi_f(t, s_f^0, u)$

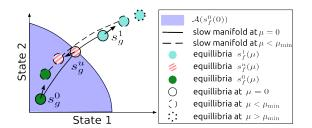


Fig. 1. A schematic depiction of the evolution of the stable nodes $s_g^0(\mu)$, $s_g^1(\mu)$ and the saddle $s_g^u(\mu)$ with respect to μ in the genetic toggle switch system. By slow manifold we mean a manifold connecting stable equillibria and a saddle. The arrows show the direction of the equillibria movements with increasing μ . At μ_{\min} the equilibria $s_g^0(\mu)$ and $s_g^u(\mu)$ collide resulting in a saddle-node bifurcation preserving only $s_a^1(\mu)$.

belong to $int(\mathcal{D}_f)$. Moreover, let the sets

$$\begin{split} \mathcal{S}_f^+ &= \{\mu, \tau > 0 \Big| \lim_{t \to \infty} \phi_f(t; s_f^0, \mu h(\cdot, \tau)) = s_f^1 \} \\ \mathcal{S}_f^- &= \{\mu, \tau > 0 \Big| \lim_{t \to \infty} \phi_f(t; s_f^0, \mu h(\cdot, \tau)) = s_f^0 \} \end{split}$$

be non-empty.

Assumption A1 guarantees existence, uniqueness and continuity of solutions to (2), while Assumptions A2–A3 define a bistable system on a set \mathcal{D}_f controlled by pulses. In Assumption A4 we define the *switching sets*: the set \mathcal{S}_f^+ , which contains all (μ, τ) pairs that switch the system, and the set \mathcal{S}_f^- , which contains all pairs that do not. The boundary between these sets is called the *switching separatrix*. In the rest of the paper, we focus on the **control problem** of estimating the switching sets.

B. Mechanism of Pulse-Based Switching

The general problem of switching a bistable system with external inputs is amenable to an optimal control formulation. However, in applications such as synthetic biology, optimal control solutions can be very hard to implement due to technical limitations in actuators and output measurements. Additionally, the solution of this optimal control problem may be technically challenging. Hence applying open-loop pulses can be a reasonable solution, if we can guarantee some form of robustness. As we shall see later, our results show that for monotone systems, pulse-based switching is computationally tractable and robust towards parameter variations.

Before presenting our main results, we first provide an intuitive link between monotonicity and the ability to switch a system with temporal pulses. If we consider constant inputs $u = \mu$ and regard μ as a bifurcation parameter, we have the following result.

Proposition 2: Let the system (3) satisfy Assumptions A1– A4 and be monotone on $\mathcal{D}_g \times \mathcal{U}_\infty$ with respect to $\mathbb{R}^n_{\geq 0}$, $\mathbb{R}_{\geq 0}$. Let μ_{\min} be such that all pairs $(\mu, \tau) \in \mathcal{S}_g^-$ for $0 < \mu < \mu_{\min}$, and any finite positive τ . Let also $\xi(\mu) = \lim_{t \to \infty} \phi_g(t, s_g^0, \mu)$ and $\eta(\mu) = \lim_{t \to \infty} \phi_g(t, s_g^1, \mu)$. Then

1) If
$$\mu \leq \lambda < \mu_{\min}$$
 then $\xi(\mu) \preceq_x \xi(\lambda), \ \eta(\mu) \preceq_x \eta(\lambda)$

2) If
$$0 < \mu < \mu_{\min}$$
 then $\xi(\mu) \in \mathcal{A}(s_q^0)$ and $\xi(\mu) \prec_x \eta(\mu)$

3) The function $\xi(\mu)$ is discontinuous at μ_{\min} .

3

The proof of the proposition is in the Appendix. In many applications, the functions $\xi(\mu)$, $\eta(\mu)$ are simply evolutions of the steady states s_g^0 , s_g^1 with respect to the parameter μ , respectively. Hence, statement (1) of Proposition 2 shows how the steady states move with respect to changes in μ . Statement (2) ensures that there are at least two distinct asymptotically stable equilibria for $\mu < \mu_{\min}$. Finally, statement (3) indicates that the system undergoes a bifurcation for $\mu = \mu_{\min}$. The particular type of the bifurcation will depend on a specific model. Next we investigate further aspects of this result with some examples of monotone and non-monotone bistable systems.

Example 1: LacI-TetR Switch. The genetic toggle switch is composed of two mutually repressive genes *LacI* and *TetR* and was a pioneering genetic system for synthetic biology [16]. We consider its control-affine model, which is consistent with a toggle switch actuated by light induction [9]:

$$\dot{x}_{1} = \frac{p_{1}}{1 + (x_{2}/p_{2})^{p_{3}}} + p_{4} - p_{5}x_{1} + u,$$

$$\dot{x}_{2} = \frac{p_{6}}{1 + (x_{1}/p_{7})^{p_{8}}} + p_{9} - p_{10}x_{2},$$
(5)

where the parameters have the following values

$$p_1 = 40, \quad p_2 = 1, \quad p_3 = 4, \quad p_4 = 0.05, \quad p_5 = 1, p_6 = 30, \quad p_7 = 1, \quad p_8 = 4, \quad p_9 = 0.1, \quad p_{10} = 1.$$
(6)

In the model (5), x_i represents the concentration of each protein, whose mutual repression is modelled via a rational function. The parameters p_2 and p_7 represent the repression thresholds, whereas p_4 and p_9 model the basal synthesis rate of each protein. The parameters p_5 and p_{10} are the degradation rate constants, p_3 , p_8 are called Hill (or cooperativity) parameters, and p_1 , p_6 describe the strength of mutual repression. By means of Proposition 1 we can readily check that the model is monotone on $\mathbb{R}^2_{\geq 0} \times \mathbb{R}_{\geq 0}$ for all nonnegative parameter values. It can be verified by direct computation that the system satisfies Assumptions A1–A4 with $\mathcal{D}_f = \mathbb{R}^2_{\geq 0}$. It can be also shown that the unforced system is strongly monotone in $\operatorname{int}(\mathbb{R}^2_{\geq 0})$ using the results in [21].

With the chosen parameter values, we numerically found a bifurcation to occur at $\mu_{\min} \approx 1.4077$. For $\mu < \mu_{\min}$ the system has two stable nodes and a saddle. We observe that $\xi(\mu) = \eta(\mu)$ for all $\mu > \mu_{\min}$, and therefore we conclude that the system undergoes a saddle-node bifurcation, as illustrated in Figure 1.

Example 2: Lorenz system. Consider a system

$$\dot{x}_1 = \sigma(x_2 - x_1) + u$$

 $\dot{x}_2 = x_1(\rho - x_3) - x_2 + u$
 $\dot{x}_3 = x_1x_2 - \beta x_3$

with parameters $\sigma = 10$, $\rho = 21$, $\beta = 8/3$, which is non-monotone and bistable with two stable foci. Numerical computation of the sets S^- and S^+ in Figure 2 suggests that the switching separatrix is not monotone. We will revisit this conclusion in the next section using our theoretical results.

Example 3: HIV viral load control problem. In [15] the authors considered the problem of switching from a "non-healthy" (s^0) to a "healthy" (s^1) steady state by means of two

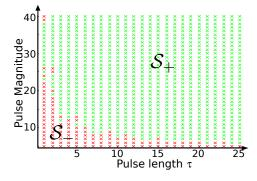


Fig. 2. Switching sets for the Lorenz system. We simulated the Lorenz system for (μ, τ) pairs taken from a mesh grid. The green and red crosses correspond to the pairs that switched or not switched the system, respectively.

control inputs $(u_1 \text{ and } u_2)$ that model different drug therapies. Due to space limitations we refer the reader to [15] for a description of the model. It can be shown that both steady states are stable foci and that the model is non-monotone. Although the system can be switched with non-pulse control signals [15], using extensive simulations we were unable to find a combination of pulses in u_1 and u_2 switching the system.

As in the case of monotone bistable system, we found a bifurcation with respect to constant control signals $u_1 = \mu_1$ and $u_2 = \mu_2$. More specifically, we fixed $\mu_2 = 0.4$, and numerically found a bifurcation at $\mu_1 \approx 0.7059$. The major difference between this case and the monotone system case (Example 1) is that the steady state $s^1(0.7059, 0.4)$ lies the domain of attraction of $s^0(0, 0)$. Hence if we stop applying the constant control signal we regress back to the initial point $s^0(0, 0)$. Furthermore, with increasing μ_1 the steady state $s^1(\mu_1, 0.4)$ is moving towards the origin, which also lies in the domain of attraction of $s^0(0, 0)$. This makes pulse-based switching very difficult, if not impossible.

III. THEORETICAL RESULTS

In [1] we showed that the switching separatrix of a monotone bistable system $\dot{x} = g(x, u)$ is non-increasing. Here we present a generalisation of this result by formulating necessary and sufficient conditions for the switching separatrix to be monotone, the proof of which is found in the Appendix.

Theorem 1: Let the system (2) satisfy Assumptions A1–A4. Then the following properties are equivalent:

- 1) If $\phi_f(t, s_f^0, \overline{\mu}h(\cdot, \overline{\tau}))$ belongs to $\mathcal{A}(s_f^0)$ for all $t \ge 0$, then $\phi_f(t, s_f^0, \mu h(\cdot, \tau))$ belongs to $\mathcal{A}(s_f^0)$ for all $t \ge 0$, and for all μ, τ such that $0 < \mu \le \overline{\mu}, 0 < \tau \le \overline{\tau}$.
- 2) The set S_f^- is simply connected. There exists a curve $\mu_f(\tau)$, which is a set of maximal elements of S_f^- in the standard partial order. Moreover, the curve $\mu_f(\tau)$ is such that for any $\mu_1 \in \mu_f(\tau_1)$ and $\mu_2 \in \mu_f(\tau_2)$, $\mu_1 \ge \mu_2$ for $\tau_1 < \tau_2$.

Theorem 1 shows that the computation of the set S_f^- is reduced to the computation of a curve $\mu_f(\tau)$. This result also provides a connection between the geometry of domains of attraction of the unforced system and the switching separatrix. As shown next, Theorem 1 can also be used to establish nonmonotonicity of the switching separatrix.

Remark 1 (Lorenz system revisited): Consider the Lorenz system from the previous section and three different pulses $u_i(t) = \mu_i h(t, \tau)$ with $\mu_1 = 24$, $\mu_2 = 25$, $\mu_3 = 26$, and $\tau = 1$. Numerical solutions with increased accuracy show that the flows $\phi(t, s^0, u_1)$ and $\phi(t, s^0, u_3)$ converge to s^0 , whereas $\phi(t, s^0, u_2)$ converges to s^1 . Application of Theorem 1 proves that the switching separatrix is not monotone.

The major bottleneck in the direct application of Theorem 1 is the verification of condition (1), which is generally computationally intractable. For example, condition (1) is satisfied if the partial order is preserved for control signals. That is for any $u \leq_u v$, it should follow that $\phi_g(t, s_g^0, u) \leq_x \phi_g(t, s_g^0, v)$ for all t > 0. Although this property is weaker than monotonicity, it is not clear how to verify it. Monotonicity, on the other hand, is easy to check and implies condition (1) in Theorem 1. This is used in the following result.

Theorem 2: Let the system (3) satisfy Assumptions A1–A4 and be monotone on $\mathcal{D}_g \times \mathcal{U}_\infty$.

- The set S⁻_g is simply connected. There exists a curve μ_g(τ), which is a set of maximal elements of S⁻_g in the standard partial order. Moreover, the curve μ_g(τ) is such that for any μ₁ ∈ μ_g(τ₁) and μ₂ ∈ μ_g(τ₂), μ₁ ≥ μ₂ for τ₁ < τ₂.
- 2) The set S_g^+ is simply connected. There exists a curve $\nu_g(\tau)$, which is a set of minimal elements of S_g^+ in the standard partial order. Moreover, the curve $\nu_g(\tau)$ is such that for any $\nu_1 \in \nu_g(\tau_1)$ and $\nu_2 \in \nu_g(\tau_2)$, $\nu_1 \ge \nu_2$ for $\tau_1 < \tau_2$.
- 3) Let the system (3) be strongly monotone and ∂A be the separatrix between the domains of attractions A(s⁰_f) and A(s¹_f) of the unforced system (3). Let additionally ∂A be an unordered manifold, that is, there are no x, y in ∂A such that x ≻_x y. Then ν_g(τ) = μ_g(τ) for all τ > 0 and the curve μ_g(·) = ν_g(·) is a graph of a monotonically decreasing function.

We state implicitly in Theorem 2, that if $\mu_g(\cdot) \neq \nu_g(\cdot)$, then the flow $\phi_g(t, s_g^0, \mu h(\cdot, \tau))$ does not converge to s_g^0 or s_g^1 , since it may end up on the separatrix ∂A . We note that our computational procedure presented in Section IV does not require that $\mu_g(\tau) = \nu_g(\tau)$ or that $\mu_g(\cdot), \nu_g(\cdot)$ are graphs of functions. Hence we treat point (3) in Theorem 2 as a strictly theoretical result, but remark that sufficient conditions for the separatrix ∂A to be unordered are provided in Theorem 2.1 in [22]. The most relevant condition to our case is that the flow of the unforced system is strongly monotone, which we also assume in Theorem 2.

Besides $\mu_g(\cdot) \neq \nu_g(\cdot)$, there are other pathological cases. For example, applying constant input control signals $u = \mu$ typically results in a system (2) with a different set of steady states than s_f^0 or s_f^1 . Moreover, the number of equilibria may be different. Hence, with $\tau \to \infty$ the set S_f^+ typically does not contain the limiting control signal $u = \mu$. If the set of pairs (μ, τ) resulting in these pathological cases is not measure zero, then the sets $cl(S_f^+)$ and $cl(\mathbb{R}_{\geq 0}^2 \setminus S_f^-)$ are not equal, which can complicate the computation of the switching sets.

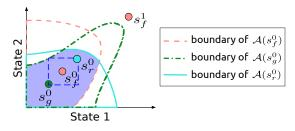


Fig. 3. A schematic depiction of the conditions (8) and (9). The condition (8) ensures that all the steady states lie in the intersection of the corresponding domains of attractions (violet area). The steady state s_f^1 cannot lie in the dashed blue box due to condition (9).

However, in many practical applications, the sets $\operatorname{cl}(\mathcal{S}_f^+)$ and $\operatorname{cl}(\mathbb{R}_{\geq 0}^2 \setminus \mathcal{S}_f^-)$ appear to be equal. Therefore in order to simplify the presentation we study only the properties of the set \mathcal{S}_f^- .

If the system $\dot{x} = f(x, u)$ to be controlled is not monotone, then the curve $\mu_f(\tau)$ may not be monotone, which is essential for our computational procedure. Instead, we estimate inner and outer bounds on the switching set provided that the vector field of the system can be bounded from above and below by vector fields of monotone systems. This is formally stated in the next result, while the proof is in the Appendix.

Theorem 3: Let systems (2), (3), (4) satisfy Assumptions A1–A4. Let $\mathcal{D}_M = \mathcal{D}_g \cup \mathcal{D}_f \cup \mathcal{D}_r$, the systems (3) and (4) be monotone on $\mathcal{D}_M \times \mathcal{U}_\infty$ and

$$g(x,u) \preceq_x f(x,u) \preceq_x r(x,u) \text{ on } \mathcal{D}_M \times \mathcal{U}.$$
 (7)

Additionally assume that the stable steady states s_g^0 , s_f^0 , s_r^0 , s_f^1 , satisfy

$$s_g^0, s_f^0, s_r^0 \in \operatorname{int}\left(\mathcal{A}(s_g^0) \cap \mathcal{A}(s_f^0) \cap \mathcal{A}(s_r^0)\right), \tag{8}$$

$$s_f^1 \notin \left\{ z | s_g^0 \preceq_x z \preceq_x s_r^0 \right\}.$$
(9)

Then the following relations hold:

$$\mathcal{S}_g^- \supseteq \mathcal{S}_f^- \supseteq \mathcal{S}_r^-. \tag{10}$$

The technical conditions in (8), (9) are crucial to the proof and are generally easy to satisfy. An illustration of these conditions is provided in Figure 3. Checking the condition (9) reduces to the computation of the stable steady states, as does checking the condition (8). Indeed, to verify that s_f^0 belongs to the intersection of $\mathcal{A}(s_g^0)$, $\mathcal{A}(s_f^0)$, $\mathcal{A}(s_r^0)$, we check if the trajectories of the systems (3), (4) initialised at s_f^0 with u = 0 converge to s_g^0 and s_r^0 , respectively, which is done by numerical integration. The computation of stable steady states can be done using the methods from [23].

In some applications, we need to find a subset of the pairs (μ, τ) that switch the system (2) from s_f^0 to s_f^1 . Due to the inclusion $S_g^- \supseteq S_f^-$, existence of the system (3) allows to do that. In this case, we are only interested in finding the system (3), hence the condition (9) is not required and the condition (8) is transformed to $s_g^0, s_f^0 \in \text{int} \left(\mathcal{A}(s_g^0) \cap \mathcal{A}(s_f^0)\right)$.

Remark 2: The proofs of Theorems 2 and 3 are adapted in a straightforward manner to the case when systems are monotone with respect to an order \succeq_x induced by an arbitrary cone K_x , and the order \succeq_u induced by $\mathbb{R}_{\geq 0}$. In examples, however, we always assume that K_x is an orthant, since it is hard to check monotonicity of the system with respect to an arbitrary cone.

Theorem 3 also provides a way of estimating the switching set under parametric uncertainty, which is stated in the next corollary.

Corollary 1: Consider a family of systems $\dot{x} = f(x, u, p)$ with a vector of parameters p taking values from a compact set \mathcal{P} . Let the systems $\dot{x} = f(x, u, p)$ satisfy Assumptions A1–A4 for every p in \mathcal{P} . Assume there exist parameter values a, b in \mathcal{P} such that the systems $\dot{x} = f(x, u, a)$ and $\dot{x} = f(x, u, b)$ are monotone on $\mathcal{D}_M \times \mathcal{U}_\infty$, where $\mathcal{D}_M = \bigcup_{a \in \mathcal{P}} \mathcal{D}_{f(\cdot, \cdot, q)}$ and

$$f(x, u, a) \preceq_x f(x, u, p) \preceq_x f(x, u, b), \tag{11}$$

for all $(x, u, p) \in \mathcal{D}_M \times \mathcal{U} \times \mathcal{P}$. Let also

$$s_{f(\cdot,\cdot,p)}^{0} \in \operatorname{int}\left(\bigcap_{q \in \mathcal{P}} \mathcal{A}(s_{f(\cdot,\cdot,q)}^{0})\right), \qquad (12)$$

$$\beta_{f(\cdot,\cdot,p)}^{1} \notin \left\{ z | s_{f(\cdot,\cdot,a)}^{0} \preceq_{x} z \preceq_{x} s_{f(\cdot,\cdot,b)}^{0} \right\},$$
(13)

for all p in \mathcal{P} . Then the following relation holds:

$$\mathcal{S}^{-}_{f(\cdot,\cdot,a)} \supseteq \mathcal{S}^{-}_{f(\cdot,\cdot,p)} \supseteq \mathcal{S}^{-}_{f(\cdot,\cdot,b)} \quad \forall p \in \mathcal{P}.$$
(14)

The proof follows by setting g(x, u) = f(x, u, a) and r(x, u) = f(x, u, b) and noting that the conditions in (12), (13) imply the conditions in (8), (9) in the premise of Theorem 3.

Theorem 3 states that if the bounding systems (3), (4) can be found, the switching sets S_g^- , S_r^- can be estimated, thereby providing approximations on the switching set S_f^- . In what follows we provide a procedure to find monotone bounding systems if the system (2) is near-monotone, meaning that by removing some interactions between the states the system becomes monotone (see [24] for the discussion on near-monotone systems).

Let there exist a single interaction which is not compatible with monotonicity with respect to an order induced by $\mathbb{R}^n_{>0}$, and let this interaction be between the states x_i and x_j . This happens if, for example, the (i, j)-th entry in the Jacobian $\left\{\frac{\partial f_i}{\partial x_j}\right\}_{i=1}^{j}$ is smaller or equal to zero. A monotone system can be obtained by replacing the variable x_i with a constant in the function $f_i(x, u)$, which removes the interaction between the states x_i and x_j . If the set \mathcal{D} is bounded then clearly we can find \overline{x}_j and \underline{x}_j such that $\overline{x}_j \ge x_j \ge \underline{x}_j$ for all $x \in \mathcal{D}$. If the set \mathcal{D} is not bounded, then we need to estimate the bounds on the intersection of $\mathcal{A}(s_f^0)$ and the reachability set starting at s_f^0 for all admissible pulses. Let $g_k = r_k = f_k$ for all $k \neq i$, $g_i(x, u) = f_i(x, u) \big|_{x_j = \underline{x}_j}$, and $r_i(x, u) = f_i(x, u) \big|_{x_j = \overline{x}_j}$. It is straightforward to show that $\dot{x} = g(x, u)$, and $\dot{x} = r(x, u)$ are monotone systems and their vector fields are bounding the vector field f from below and above, respectively. Note that in order to apply Theorem 3 we still need to check if these bounding systems satisfy Assumptions A1-A4.

In the case of Corollary 1, the procedure is quite similar. If the system $\dot{x} = f(x, u, p)$ is monotone for all parameter values p, then we can find a, b if there exists a partial order in the parameter space. That is a relation \leq_p such that for parameter values p_1 and p_2 satisfying $p_1 \leq_p p_2$ we have that

$$f(x, u, p_1) \preceq_x f(x, u, p_2) \ \forall x \in \mathcal{D}, u \in \mathcal{U}.$$

Algorithm 1 Bisection Algorithm for Computation of the Switching Separatrix

- 1: Inputs: The system $\dot{x} = f(x, u)$ with initial state s_f^0 , final state s_f^1 , tolerance ε , simulation time t_e , a grid $\mathcal{T} = \{\tau_i\}_{i=1}^N$, an upper bound on the magnitude μ^{up} , the number of used processors N_{par} .
- 2: Outputs: finite sets \mathcal{M}^{\min} and \mathcal{M}^{\max}

3: for $i = 1, \ldots, [N/N_{\mathrm{par}}]$ do Set $\mu_{i}^{l} = 0, \ \mu_{i}^{u} = \mu^{up},$ 4: for $\mu_j = 0$, $\mu_j = \mu^{-1}$, for $j = 1, \dots, N_{\text{par}}$ do while $\mu_j^u - \mu_j^l > \varepsilon$ do $\mu_j^c = (\mu_j^u + \mu_j^l)/2$ Set $u^c = \mu_j^c h(\cdot, \tau_{i(N_{\text{par}}-1)+j})$ if $\phi_f(t_e; s_f^0, u^c) \preceq_x s_f^1$ then $\mu_j^c = \mu_j^l$ 5: 6: 7: 8: 9: 10: 11:
$$\label{eq:multiplicative} \begin{split} \mu_j^c = \mu_j^u \\ \text{end if} \end{split}$$
12: 13: end while 14: end for 15: $\begin{aligned} \mathcal{M}^{\min} &= [\mathcal{M}^{\min}, \mu_1^l, \dots \mu_{N_{\text{par}}}^l] \\ \mathcal{M}^{\max} &= [\mathcal{M}^{\max}, \mu_1^u, \dots \mu_{N_{\text{par}}}^u] \end{aligned}$ 16: 17: 18: end for

Algorithm 2 Computation of Switching Separatrix Based on Random Sampling

- 1: **Inputs:** The system $\dot{x} = f(x, u)$ with initial state s_f^0 , final state s_{f}^{1} , total number of samples N, simulation time t_{e} , lower and upper bounds on τ , τ_{\min} and τ_{\max} respectively, the numbers $N_{\rm gr}$, N_{ε} , probability distribution δ
- 2: Outputs: sets \mathcal{M}^{\min} and \mathcal{M}^{\max}
- 3: Compute μ_{\min} and μ_{\max} using bisection for values au_{\min} and $\tau_{\rm max}$
- 4: Set $N_{\text{par}} = 2(N_{\text{gr}} + N_{\varepsilon})$ 5: Set $\mathcal{M}^{\text{max}} = \mathcal{M}^{\text{min}} = \{(\mu_{\text{max}}, \tau_{\text{min}}), (\mu_{\text{min}}, \tau_{\text{max}})\}$
- 6: for $i = 1, ..., [N/N_{par}]$ do
- Compute the values $\mu_{\rm err},\, au_{\rm err},$ and the corresponding 7: boxes $\mathcal{B}_{\mu}, \mathcal{B}_{\tau}$.
- Generate $N_{\rm gr}$ samples (μ, τ) in each of the boxes \mathcal{B}_{μ} 8: and \mathcal{B}_{τ} using a probability distribution δ
- Generate randomly $2N_{\varepsilon}$ samples 9:
- for $j = 1, ..., N_{par}$ do 10:
- Check if the samples (μ, τ) switch the system 11:
- end for 12:
- Update and prune the sets \mathcal{M}^{\min} , \mathcal{M}^{\max} 13:
- 14: end for

approximation as

$$E_{\rm rel} = (\mu_{\rm err}/(\mu_{\rm max} - \mu_{\rm min}) + \tau_{\rm err}/(\tau_{\rm max} - \tau_{\rm min}))/2$$

Note that, even if the green and red circles lie very close to each other the relative error can be substantial. In numerical simulations we use a logarithmic grid for τ , which yields a significantly lower relative error in comparison with an equidistant grid. This can be explained by an observation that in many numerical examples $\mu(\tau)$ appears to be an exponentially decreasing curve.

There are a few drawbacks in Algorithm 1. Firstly, it requires a large number of samples. Secondly, the choice of the grid is not automatic, which implies that for switching separatrices with different geometry the relative error on the same grid may be drastically different. Finally, the algorithm

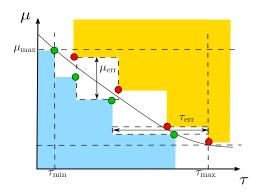


Fig. 4. Illustration of the error of computation of the switching separatrix between the values τ_{\min} , τ_{\max} . The black curve is the switching separatrix to be computed, the red and green circles are the upper and lower bounding points, respectively. The switching separatrix should lie between the coloured regions due to its monotonicity. The values μ_{err} and τ_{err} are the largest height and width of boxes inscribed between the coloured regions, respectively.

If a partial order is found, the values a and b are computed as minimal and maximal elements of \mathcal{P} in the partial order \leq_p . This idea is equivalent to treating parameters p as inputs and showing that the system $\dot{x} = f(x, u, p)$ is monotone with respect to inputs u and p.

IV. COMPUTATION OF THE SWITCHING SEPARATRIX

The theoretical results in Section III guarantee the existence of the switching separatrix for monotone systems, but in order to compute $\mu(\tau)$ we resort to numerical algorithms.

Given a pair (μ, τ) we can check if this pair is switching the system using simulations (that is, numerically integrating the corresponding differential equation). If the curve $\mu(\tau)$ is a monotone function, then for every τ there exists a unique pulse magnitude $\mu = \mu(\tau)$. Let $\mathcal{T} = \{\tau_i\}_{i=1}^N$ be such that $\tau_{\min} =$ $\tau_1 \leq \tau_i \leq \tau_{i+1} \leq \tau_N = \tau_{\max}$ for all *i*. Clearly, for every τ_i we can compute the corresponding μ_i using bisection. We start the algorithm by computing the value μ_1 corresponding to τ_1 . Due to monotonicity of the switching separatrix, the minimal switching magnitude μ_2 for the pulse length τ_2 is smaller or equal to μ_1 . Therefore, we can save some computational effort by setting the upper bound on the computation of μ_2 equal to μ_1 . The computation of the pairs (μ, τ) can be parallelised by setting the same upper bound on $\mu_i, \dots, \mu_{i+N_{\text{par}}}$, where N_{par} is the number of independent computations. The procedure is summarised in Algorithm 1, where \mathcal{M}_{\min} and \mathcal{M}_{\max} are the sets of pairs (μ, τ) approximating the switching separatrix from below and above, respectively.

In order to evaluate the error of computing the switching separatrix consider Figure 4. According to the definitions in the caption of Figure 4 we define the relative error of the

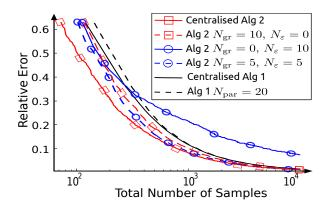


Fig. 5. Average error against total number of generated samples. The curves corresponding to Algorithm 1 are computed by a single run of the algorithm. The curves corresponding to $N_{\varepsilon} = 0$ are averages over ten runs of Algorithm 2, while the curves for $N_{\varepsilon} > 0$ are the averages over twenty runs of Algorithm 2. Recall that $N_{\rm par} = 2(N_{\rm gr} + N_{\varepsilon})$ for Algorithm 2.

relies on the assumption that $\mu(\tau)$ is a graph of a monotone function, which may not be true. In order to overcome these difficulties, we have derived Algorithm 2 based on random sampling, which converges faster than Algorithm 1, has higher sample efficiency, does not require a predefined grid and the graph assumption. Some of the steps in Algorithm 2 require additional explanation:

Step 7. Find two boxes: the box \mathcal{B}_{μ} with the maximal height (denoted as μ_{err}) and the box \mathcal{B}_{τ} with the maximal width (denoted as τ_{err}) that can be inscribed between the coloured regions as depicted in Figure 4.

Step 9. Generate N_{ε} samples of τ using a probability distribution δ between τ_{\min} and τ_{\max} . For every τ generate a value μ using a distribution δ such that μ lies in the area between the coloured regions. Repeat this step by first generating μ between μ_{\min} and μ_{\max} using a distribution δ , and then generating τ for every generated μ in the area between the coloured regions.

Step 13. First, we update the sets \mathcal{M}^{\min} , \mathcal{M}^{\max} by adding the samples that do not switch and switch the system, respectively. Then if there exist two pairs (μ_1, τ_1) and (μ_2, τ_2) in the set \mathcal{M}^{\min} (resp., \mathcal{M}^{\max}) such that $\mu_1 \leq \mu_2$ and $\tau_1 \leq \tau_2$, then delete the pair (μ_1, τ_1) from the set \mathcal{M}^{\min} (resp., the pair (μ_2, τ_2) from the set \mathcal{M}^{\max}).

Note that Step 11 is the most computationally expensive part of the algorithm and its computation is distributed into N_{par} independent tasks. In our implementation, we chose δ as a Beta distribution with parameters 1 and 3 and adjusted the support to a specific interval. Note that the set between the coloured regions is getting smaller with every generated sample, hence the relative error of Algorithm 2 is a nonincreasing function of the total number of samples. In fact, numerical experiments show that this function is on average exponentially decreasing. After the sets \mathcal{M}^{\min} and \mathcal{M}^{\max} are generated one can employ machine learning algorithms to build a closed form approximation of a switching separatrix (e.g., Sparse Bayesian Learning [25]; see also [26], [27] for efficient algorithms).

TABLE I

SAMPLE EFFICIENCY $N_{\rm eff}$ in percent. In the notation $x\pm y$, x stands for the emperical mean, and y for the emperical standard deviation. Recall that $N_{\rm par}=2(N_{\rm gr}+N_{\varepsilon})$ for Algorithm 2.

Algorithm	N_{eff}
Alg. 1 with $N_{\text{par}} = 1$	14%
Alg. 1 with $N_{\rm par} = 20$	13.3%
Alg. 2 with $N_{\rm gr} = 1, N_{\varepsilon} = 0$	$28.21 \pm 0.72\%$
Alg. 2 with $N_{\rm gr} = 10, N_{\varepsilon} = 0$	$19.90 \pm 0.45\%$
Alg. 2 with $N_{\rm gr} = 5, N_{\varepsilon} = 5$	$39.68 \pm 0.76\%$
Alg. 2 with $N_{\rm gr} = 0$, $N_{\varepsilon} = 10$	$49.36 \pm 0.55\%$

V. ILLUSTRATION OF THEORETICAL RESULTS ON THE LACI-TETR SWITCH

A. Evaluation of the Computational Algorithm

Here we will compare Algorithm 1 and 2 with different parameter values, as well as their distributed implementations on the LacI-TetR switch introduced in Subsection II-B. Note that Algorithm 2 does not depend explicitly on the dynamics of the underlying system, but depends only on the generated pairs (μ, τ) . Therefore, the convergence and sample efficiency results presented here will be valid for a broad class of systems. In Figure 5, we compare the error against the total number of generated samples. Since checking if a sample switches the system is the most expensive part of both algorithms, the total number of samples reflects the computational complexity. In the case of Algorithm 2 with $N_{\varepsilon} = 0$ the randomisation level is not high, hence an average over ten runs is sufficient to demonstrate the average behaviour of this algorithm. Note that both curves corresponding to Algorithm 2 with $N_{\varepsilon} = 0$ outperform the curves corresponding to Algorithm 1 in terms of accuracy.

Some computational effort in Algorithm 2 goes into computing the error. However, this effort appears to be negligible in comparison with numerically solving a differential equation for a given pair (μ, τ) even for such a small system as the toggle switch. We run the simulations on a computer equipped with Intel Core i7-4500U processor and 8GB of RAM. Using the centralised version of Algorithm 2 we achieved on average a relative error equal to 0.0448 in 87.65 seconds, while it took 89.17 seconds to obtain a relative error equal to 0.0842 with Algorithm 1. Note that for systems with a larger number of states the difference may be larger.

In Table I, we compare the sample efficiency of Algorithms 1 and 2 with different input parameters, which we define as

$$N_{\rm eff} = |\mathcal{M}^{\rm min} \cup \mathcal{M}^{\rm max}|/N$$

where N is the total number of generated samples, and $|\mathcal{M}^{\min} \cup \mathcal{M}^{\max}|$ is the number of samples in the set $\mathcal{M}^{\min} \cup \mathcal{M}^{\max}$. Results in Table I indicate that Algorithm 2 has higher sample efficiency than Algorithm 1.

Our results also indicate that Algorithm 2 with $N_{\rm gr} = 5$, $N_{\varepsilon} = 5$ has on average a higher empirical convergence rate and a higher sample efficiency than Algorithm 2 with $N_{\rm gr} = 10$, $N_{\varepsilon} = 0$. This indicates that combination of non-zero $N_{\rm gr}$, N_{ε} improves convergence and sample efficiency, which can be explained as follows. When the total number of generated

TABLE II PARAMETER VALUES FOR SYSTEMS IN SUBSECTION V-B. THE UNSPECIFIED PARAMETER VALUES ARE THE SAME AS IN (6).

	${\cal F}^i_{ m upper}$	$\mathcal{F}^i_{ ext{lower}}$
i = 1	$p_1 = 40, p_4 = 0.05$	$p_1 = 20, p_4 = 0.01,$
	$p_6 = 30, p_9 = 0.1$	$p_6 = 45, p_9 = 0.3,$
	$p_1 = 40, p_4 = 0.05$	$p_1 = 20, p_4 = 0.01,$
i = 2	$p_6 = 30, p_9 = 0.1$	$p_6 = 45, p_9 = 0.3,$
	$p_2 = 4, p_7 = 1$	$p_2 = 1, p_7 = 4,$
	$p_1 = 40, p_4 = 0.05$	$p_1 = 20, p_4 = 0.01,$
i = 3	$p_6 = 30, p_9 = 0.1$	$p_6 = 45, p_9 = 0.3,$
	$p_5 = 1, p_{10} = 2$	$p_5 = 3, p_{10} = 1,$

samples is low, we do not have sufficient information on the behaviour of the switching separatrix. Therefore we need to explore this behaviour by randomly generating samples, before we start minimising the relative error. This idea is similar to the so-called exploration/exploitation trade-off in reinforcement learning [28].

B. Switching in the LacI-TetR System

Robust Switching in the LacI-TetR System. In Table II, we specify different versions of the LacI-TetR system by varying some of the parameters in (6). After that we compute the switching separatrices and plot them in Figure 6. Note that the separatrices for \mathcal{F}_{lower}^2 , \mathcal{F}_{lower}^3 intersect, which happens since the vector fields f_2 and f_3 of systems \mathcal{F}_{lower}^2 and \mathcal{F}_{lower}^3 , correspondingly, are not comparable. This means that there exists a set $\mathcal{X} = \{(x, u) \in \mathcal{D} \times \mathcal{U}\}$ on which $f_2(x, u) \not\preceq_x f_3(x, u)$ and $f_3(x, u) \not\preceq_x f_2(x, u)$.

The separatrices for \mathcal{F}_{upper}^1 , \mathcal{F}_{lower}^1 lie very close to each other despite the number of parameters varied and the level of variations. This is not true for the separatrices \mathcal{F}_{upper}^2 , \mathcal{F}_{lower}^2 and \mathcal{F}_{upper}^3 , \mathcal{F}_{lower}^3 . This indicates that the switching separatrix is sensitive to variations of some parameters more than to variations of other. In our case, this happens because the variations in parameters p_5 , p_{10} , p_2 , and p_7 affect significantly the positions of the stable steady states. Therefore, pulses with significantly smaller magnitudes are required to switch the systems \mathcal{F}_{lower}^2 and \mathcal{F}_{lower}^3 in comparison with \mathcal{F}_{upper}^2 and \mathcal{F}_{upper}^3 , respectively.

Switching in LacI-TetR Systems with Perturbed Dynamics. Consider the following three-state system

$$\mathcal{F} = \begin{cases} \dot{x}_1 &= \frac{1000}{1+x_3^2} - 0.4x_1, \\ \dot{x}_2 &= \frac{1000}{1+x_1^4} - 4x_2 + u, \\ \dot{x}_3 &= p_1 + p_2 x_1 + p_3 \frac{x_1}{x_1+1} + 5x_2 - 0.3x_3. \end{cases}$$
(15)

Consider two nominal systems \mathcal{F}^1 and \mathcal{F}^2 specified in Table III by changing parameter values for p_1 , p_2 , p_3 . In Table III, the notations \mathcal{G}^i_{upper} and \mathcal{G}^i_{lower} stand for the upper and lower bounding system of \mathcal{F}^i (for i = 1, 2).

Consider first the system \mathcal{F}^1 and compute the bounding systems \mathcal{G}^1_{upper} and \mathcal{G}^1_{lower} . We will follow the procedure described in Section III. Using Proposition 1, it is easy to check that with a positive value for p_2 this system is not monotone with respect to any orthant. Hence, we need to

Switching separatrices

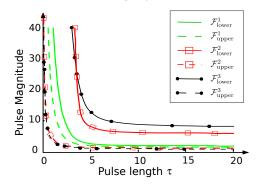


Fig. 6. Switching separatrices for the LacI-TetR system (5). The system parameters are defined in Table II.

bound the term $p_2 x_1$ by constants in order to obtain monotone bounding systems. By simulating the system we observe that x_1 lies in a bounded interval between 0 and $z_0^1(1)$, where $z_0^1(1)$ is the first component of the initial point z_0^1 . Hence, we can build an upper \mathcal{G}_{upper}^1 and a lower \mathcal{G}_{lower}^1 bounding system for the nominal one \mathcal{F}^1 . We take the system \mathcal{G}_{upper}^1 with the same parameter values as the nominal one except for p_2 , which is equal to zero, and p_1 equal to $0.1z_0^1(1)$. Similarly, we choose the system \mathcal{G}_{lower}^1 with $p_2 = 0$, and $p_1 = 0$. The results can be seen in the upper panel of Figure 7. We have computed the approximation of the switching separatrix for \mathcal{F}^1 by simulating the system on a mesh grid in μ and τ . This requires a considerable computational effort, but provides a decent approximation. Note that the switching separatix for \mathcal{F}^1 appears to be a monotone curve, even though it cannot be guaranteed. However, this can be guaranteed for the separatrices of the bounding systems, which are monotone.

Now let us compute the bounds on the switching separatrix of the nominal system \mathcal{F}^2 , where the Michaelis-Menten term $(x_1/(x_1+1))$ prevents the system from being monotone. In a similar fashion as for the case of \mathcal{F}^1 , we can build an upper \mathcal{G}^2_{upper} and a lower \mathcal{G}^2_{lower} bounding systems for \mathcal{F}^2 . This results in the switching separatrices depicted in the lower panel of Figure 7. The bounds on the switching separatrix for \mathcal{F}^2 are tighter in comparison with the bounds of the switching separatrix for \mathcal{F}^1 . Note that in the case of the system \mathcal{F}^1 , we use the following bound $0 \le x_1 \le z_0^1(1)$, while in the case of the system \mathcal{F}^2 , we use the bound $0 \le \frac{x_1}{x_1+1} \le \frac{z_0^2(1)}{z_0^2(1)+1}$, where $z_0^2(1)$ is the first component of the initial point of the system \mathcal{F}^2 . At the same time the numbers $z_0^1(1)$, $z_0^2(1)$ are

TABLE III PARAMETER VALUES FOR SYSTEMS WITH DIFFERENT PARAMETER VARIATIONS, WHERE $z_0^i(1)$ IS THE FIRST COMPONENT OF THE INITIAL POINT z_0^i OF THE SYSTEM \mathcal{F}^i FOR i EQUAL TO 1 and 2.

\mathcal{F}^1	$\mathcal{G}_{ ext{lower}}^1$	$\mathcal{G}^{1}_{\mathrm{upper}}$
$p_2 = 0.1$	$p_1 = 0$	$p_1 = 0.1 z_0^1(1)$
$p_1 = p_3 = 0$	$p_2 = p_3 = 0$	$p_2 = p_3 = 0$
\mathcal{F}^2	$\mathcal{G}^2_{ ext{lower}}$	$\mathcal{G}^2_{\mathrm{upper}}$
$p_3 = 0.1$	$p_1 = 0$	$p_1 = 0.1 \frac{z_0^2(1)}{z_0^2(1) + 1}$
$p_1 = p_2 = 0$	$p_2 = p_3 = 0$	$p_2 = p_3 = 0$

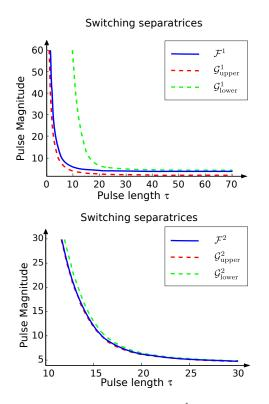


Fig. 7. The switching separatrices for systems \mathcal{F}^1 (the upper panel) and \mathcal{F}^2 (the lower panel) with lower and upper bounds.

of order $O(10^3)$, hence clearly $\frac{z_0^2(1)}{z_0^2(1)+1} \ll z_0^1(1)$. This means that the bounds on the vector field of \mathcal{F}^2 are tighter than the bounds on the vector field of \mathcal{F}^1 . This in turn indicates that tighter bounds on the vector field entail tighter bounds on the separatrix.

VI. FURTHER COUNTEREXAMPLES AND APPLICATIONS

Toxin-Antitoxin System. Consider a model of a toxinantitoxin system studied in [18]

$$\begin{split} \dot{T} &= \frac{\sigma_T}{(1 + \frac{[A_f][T_f]}{K_0})(1 + \beta_M[T_f])} - \frac{1}{(1 + \beta_C[T_f])}T\\ \dot{A} &= \frac{\sigma_A}{(1 + \frac{[A_f][T_f]}{K_0})(1 + \beta_M[T_f])} - \Gamma_A A + u\\ \varepsilon[\dot{A}_f] &= A - \left([A_f] + \frac{[A_f][T_f]}{K_T} + \frac{[A_f][T_f]^2}{K_T K_T T}\right)\\ \varepsilon[\dot{T}_f] &= T - \left([T_f] + \frac{[A_f][T_f]}{K_T} + 2\frac{[A_f][T_f]^2}{K_T K_T T}\right), \end{split}$$

where A and T is the total number of toxin and antitoxin proteins, respectively, while $[A_f]$, $[T_f]$ is the number of free toxin and antitoxin proteins. In [18], the authors considered the model with $\varepsilon = 0$. In order to simplify our analysis we set $\varepsilon = 10^{-6}$. If the parameters are chosen as follows:

$$\sigma_T = 166.28, \quad K_0 = 1, \quad \beta_M = \beta_c = 0.16, \quad \sigma_A = 10^2$$

 $\Gamma_A = 0.2, \quad K_T = K_{TT} = 0.3;$

the system is bistable with two stable nodes. But the system is not monotone and we were not able to find bounding

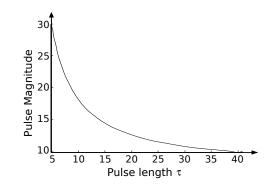


Fig. 8. Approximation of the switching separatrix for the toxin-antitoxin system.

systems satisfying Assumptions A1-A4. Nevertheless, we approximated the switching sets and the switching separatrix on a mesh grid in $\mu \in [10, 30]$ and $\tau \in [5, 40]$. We had 200 points in the grid for τ and 80 points in the grid for μ . In Figure 8 we plot a curve which separates the pairs (μ, τ) which toggle the system from those which do not. As the reader may notice the curve appears to be monotone. We can provide some intuition behind this phenomenon. With ε tending to zero, we can apply singular perturbation theory (cf. [29]) to eliminate the states $[A_f]$, $[T_f]$. Numerical computations indicate that the reduced order system is not monotone in $\mathbb{R}^2_{\geq 0}$, however, it is monotone around the stable equilibria, which may explain monotonicity of the switching separatrix of the full order system.

Switching in a Mass Action Kinetics System. The following system was considered in [30]

$$\dot{x}_1 = f_1(x_1, x_2) = 2k_1x_2 - k_2x_1^2 - k_3x_1x_2 - k_4x_1 + \beta u,$$

$$\dot{x}_2 = f_2(x_1, x_2) = k_2x_1^2 - k_1x_2.$$

We can assume without loss of generality that $k_2 = 1$, since we can remove one of the parameters using a simple change of variables. In [30] it is shown that the unforced system has three equilibria:

$$s^{0} = \begin{pmatrix} 0\\0 \end{pmatrix} s^{u} = \begin{pmatrix} \frac{k_{1} - \sqrt{k_{1}L}}{2k_{3}}\\ \left(\frac{\sqrt{k_{1}} - \sqrt{L}}{2k_{3}}\right)^{2} \end{pmatrix} s^{1} = \begin{pmatrix} \frac{k_{1} + \sqrt{k_{1}L}}{2k_{3}}\\ \left(\frac{\sqrt{k_{1}} + \sqrt{L}}{2k_{3}}\right)^{2} \end{pmatrix}$$

where $L = k_1 - 4k_3k_4$, s^0 , s^1 are stable nodes, and s^u is a saddle. Naturally the system is bistable if L > 0, globally asymptotically stable if L < 0 and a saddle-node bifurcation occurs if L = 0. The system is not monotone in the positive orthant, since the derivative of $f_1(x_1, x_2)$ with respect to x_2 is equal to $2k_1 - k_3x_1$ and it is negative for $x_1 > 2k_1/k_3$. However, we are interested in pairs (μ, τ) , which are close to the separatrix and affect the system in the domain of attraction of s^0 . It can be verified that all equilibria s^0 , s^u and s^1 lie inside the box $\mathcal{D} = \{x_1, x_2 | 0 \le x_1 \le 2k_1/k_3\}$, hence the system is monotone inside \mathcal{D} and non-monotonicity outside of this set does affect our problem.

The derivatives of f_1 , f_2 with respect to k_1 and k_2 do not have the same sign hence the system is not monotone with respect to parameters k_1 and k_2 . These terms appear due to socalled mass action kinetics, which are common in biological applications and hence this problem is met often. We have already removed the parameter k_2 from the consideration, which simplifies the problem. A straightforward solution is to treat every instance of k_1 as an independent parameter. Hence we have a vector of parameters $[k_{11}, k_3, k_4, k_{12}]$, where k_{11} is the instance of k_1 entering the first equation, and k_{12} is the instance of k_1 entering the second equation. Let $k_1 \in [7.7, 8.3], k_3 \in [1, 1.2], k_4 \in [1, 1.2]$ and consider the lower bounding parameter vector $p_l = [7.7, 1.2, 1.2, 8.3]$, and the upper bounding parameter vector $p_u = [8.3, 1, 1, 7.7]$. We apply Corollary 1 only to relatively small perturbations in parameters, since with larger variations the system becomes mono- or unstable. There is no indication that this problem is unique to this system, and does not appear in other mass-action systems.

We conclude this example by performing a sweep for the parameter $k_1 \in [6, 10]$, while $k_2 = k_3 = 1$ (see Figure 9). Numerical simulations suggest that for any $k_1 \in (6, 10)$ the switching separatrix appears to lie between the blue and the red curves, which are switching separatrices for $k_1 = 6$ and $k_1 = 10$, respectively. Again we can only provide some intuition behind this observation. It is straightforward to verify that the gradient of s^u with respect to k_1 is a negative vector, and the gradient of s^1 with respect to k_1 is a positive vector. Hence the equilibria depend on k_1 in the way which is consistent with a behaviour of a monotone system. This example indicates that the behaviour of the equilibria may be one of the necessary conditions allowing the switching separatrix to be a monotone curve and change monotonically with respect to parameter variations.

Shaping Pulses to Induce Oscillations in an Eight Species Generalised Repressilator. An eight species generalised repressilator is an academic example, where each of the species represses another species in a ring topology. The corresponding dynamic equations for a symmetric generalised repressilator are as follows:

$$\dot{x}_{1} = \frac{p_{1}}{1 + (x_{8}/p_{2})^{p_{3}}} + p_{4} - p_{5}x_{1} + u_{1},$$

$$\dot{x}_{2} = \frac{p_{1}}{1 + (x_{1}/p_{2})^{p_{3}}} + p_{4} - p_{5}x_{2} + u_{2},$$

$$\dot{x}_{i} = \frac{p_{1}}{1 + (x_{i-1}/p_{2})^{p_{3}}} + p_{4} - p_{5}x_{i}, \quad \forall i = 3, \dots 8,$$
(16)

where $p_1 = 40$, $p_2 = 1$, $p_3 = 3$, $p_4 = 0.5$, and $p_5 = 1$. This system has two stable equilibria s^1 and s^2 and is monotone with the respect to $P_x \mathbb{R}^8 \times P_u \mathbb{R}^2$, where $P_x = \text{diag}([1, -1, 1, -1, 1, -1])$, $P_u = \text{diag}([1, -1])$. It can actually be shown that the system is strongly monotone in the interior of $\mathbb{R}^8_{\geq 0}$ for all positive parameter values. The control signal u_1 can switch the system from the state s^1 to the state s^2 , while the control signal u_2 can switch the system from the state s^2 to the state s^1 . The switching separatrix for the control signal u_1 is depicted in the left panel of Figure 10. Note that the separatrix is identical for the control signal u_2 , since the repressilator is symmetric.

Numerical simulations suggest that the trajectories exhibit an oscillatory behaviour, while switching between the stable steady states using a pulse. This is in agreement with previous studies that showed the existence of unstable periodic orbits [19] in a generalised repressilator. Switching trajectories

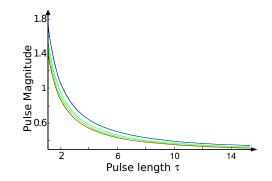


Fig. 9. Switching separatrices for a mass action kinetics system with different values for k_1 . The blue curve is the switching separatrix for $k_1 = 6$, the red curve is the switching separatrix for $k_1 = 10$. The green curves are the switching separatrices for $k_1 = 6.1$, 7.5, 8.5, 9.9.

of species x_1 for various pairs (μ, τ) are depicted in the right panel of Figure 10. The observations made in the caption of Figure 10 indicate that the closer the pair (μ, τ) is to the switching separatrix the longer oscillations will persist.

We can set up another control problem: to induce oscillations in the generalised repressilator. One can address the problem by forcing the trajectories to be close to the unstable periodic orbit of the system, which, however, is very hard to compute. In [31], it was proposed to track other periodic trajectories instead. However, the solution was very computationally expensive and offering little insight into the problem. Here we will use pulses to induce oscillations as was proposed in [19]. In contrast to [19], we provide a way to shape all possible pulses inducing oscillations.

Let the initial point be s^1 . We can shape the control signal u_1 to switch to the state s^2 . Once we have reached an ε -ball around the state s^2 , we can shape the control signal u_2 to switch back to the state s^1 and so on. During switching we will observe oscillations depending on the position of the pair (μ, τ) with respect to the switching separatrix. Now we need to define an automatic way of switching between the steady states. Let \mathcal{M} be equal to $\{z | s^1 \leq_x z \leq_x s^2\}$. It can be verified that the unstable equilibrium lies in \mathcal{M} , which typically holds for monotone systems. Moreover, the trajectories observed in Figure 10 lie in \mathcal{M} due to monotonicity. Let $\varepsilon > 0$ and $\mathcal{M}_{\varepsilon} = \{z | s^1 + \varepsilon P_x \mathbf{1} \preceq_x z \preceq_x s^2 - \varepsilon P_x \mathbf{1}\},$ where 1 is the vector of ones. Clearly $\mathcal{M}_{\varepsilon} \subset \mathcal{M}$ and if ε is small enough then oscillating trajectories lie in $\mathcal{M}_{\varepsilon}$. Since the repressilator is symmetric we can assume that the shape of pulses for both u_1 and u_2 is the same. In this case we can formalise our control strategy as follows. If the event $x(t_e) \preceq_x s^1 + \varepsilon P_x \mathbf{1}$ occurs at time t_e , then

$$u_1(\cdot) = \mu h(\cdot, t_e + \tau) \qquad \qquad u_2(\cdot) = 0$$

If the event $x(t_e) \succeq_x s^2 - \varepsilon P_x \mathbf{1}$ occurs at time t_e , then

$$u_1(\cdot) = 0 \qquad \qquad u_2(\cdot) = \mu h(\cdot, t_e + \tau)$$

Note that we change the entire control signals when the event occurs, which we assume happens at some time t_e . Due to this fact, the pulse $\mu h(\cdot, t_e + \tau)$ is of length τ . The resulting trajectories for the species x_1 and x_2 , as well as control signals are depicted in Figure 11. Our control algorithm falls into the

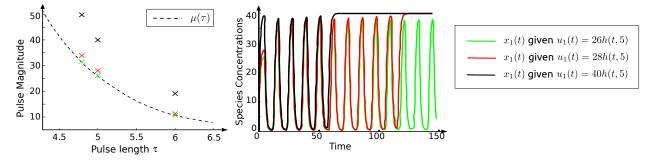


Fig. 10. Switching between steady states in a generalised repressilator system. All trajectories generated by the pairs (μ, τ) corresponding to the black crosses in the left panel will converge to a steady state with the same rate as the black curve in the right panel. Similar correspondence is valid for the red and green crosses in the left panel and the red and green curves in the right panel. This observation indicates that the closer the pair (μ, τ) is to the switching separatrix the longer oscillations will persist.

class of event-based control, with the events occurring if $x(t_e)$ leaves $\mathcal{M}_{\varepsilon}$. For any small enough ε , our control strategy will induce oscillations.

VII. CONCLUSION AND DISCUSSION

In this paper we have presented a framework for shaping pulses to control bistable systems. Our main motivation comes from control problems arising in Synthetic Biology, but the results hold in other classes of bistable systems. We considered the problem of switching between stable steady states using temporal pulses. We showed that the problem is feasible, if the flow of the controlled system can be bounded from above and below by flows of monotone systems. We presented a detailed analysis of the conditions needed for switching, together with an algorithm to compute the pulse's length and duration. We illustrated the theory with a number of case studies and counterexamples that shed light on the limitations of the approach and highlight the need for further theoretical tools to control bistable non-monotone systems.

Throughout this work we did not take into account stochasticity in the model dynamics, which can be particularly important in biochemical systems [32]. Noisy bistable dynamics can be controlled, for example, using reinforcement learning algorithms as the ones described in [31], [33]. These approaches, however, require large amounts of measurement data that are typically impractical to acquire. A promising extension to our results is the switching problem in stochastic bimodal

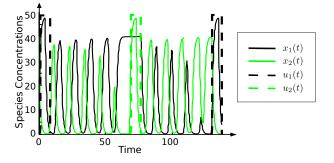


Fig. 11. Inducing oscillatory behaviour in the generalised repressilator system with eight species. The pulses for both u_1 and u_2 are equal, and are generated using a pair $(\mu, \tau) = (48, 4.8)$. The pair (48, 4.8) lies relatively far from the switching separatrix, hence the time between switches is not large.

systems. This requires the use of the so-called stochastically monotone Markov decision processes, for which a whole new set of theoretical tools needs to be developed. Work in this direction started in [34] and the references within, addressing the extension of the concept of monotonicity to stochastic systems.

REFERENCES

- A. Sootla, D. Oyarzún, D. Angeli, and G.-B. Stan, "Shaping pulses to control bistable biological systems," in *Proc Amer Control Conf*, 2015, pp. 3138 – 3143.
- [2] —, "Shaping pulses to control bistable systems analysis, computation and counterexamples," *To appear in Automatica*, 2015.
- [3] J. Brophy and C. Voigt, "Principles of genetic circuit design," Nat methods, vol. 11, no. 5, pp. 508–520, 2014.
- [4] P. Purnick and R. Weiss, "The second wave of synthetic biology: from modules to systems," *Nat. Rev. Mol. Cell Biol.*, vol. 10, no. 6, pp. 410– 422, jun 2009.
- [5] A. Milias-Argeitis, S. Summers, J. Stewart-Ornstein, I. Zuleta, D. Pincus, H. El-Samad, M. Khammash, and J. Lygeros, "In silico feedback for in vivo regulation of a gene expression circuit," *Nat biotechnol*, vol. 29, no. 12, pp. 1114–1116, 2011.
- [6] F. Menolascina, M. Di Bernardo, and D. Di Bernardo, "Analysis, design and implementation of a novel scheme for in-vivo control of synthetic gene regulatory networks," *Automatica, Special Issue on Systems Biol*ogy, vol. 47, no. 6, pp. 1265–1270, Apr. 2011.
- [7] J. Uhlendorf, A. Miermont, T. Delaveau, G. Charvin, F. Fages, S. Bottani, G. Batt, and P. Hersen, "Long-term model predictive control of gene expression at the population and single-cell levels," *Proc. Nat. Academy Sciences*, vol. 109, no. 35, pp. 14271–14276, 2012.
- [8] J. T. Mettetal, D. Muzzey, C. Gomez-Uribe, and A. van Oudenaarden, "The Frequency Dependence of Osmo-Adaptation in Saccharomyces cerevisiae," *Science*, vol. 319, no. 5862, pp. 482–484, 2008.
- [9] A. Levskaya, O. D. Weiner, W. A. Lim, and C. A. Voigt, "Spatiotemporal control of cell signalling using a light-switchable protein interaction," *Nature*, vol. 461, pp. 997–1001, 2009.
- [10] M. Gennat and B. Tibken, "Computing guaranteed bounds for uncertain cooperative and monotone nonlinear systems," in *Preprints. IFAC World Congress*, 2008, pp. 4846–4851.
- [11] N. Ramdani, N. Meslem, and Y. Candau, "Computing reachable sets for uncertain nonlinear monotone systems," *Nonlinear Analysis: Hybrid Systems*, vol. 4, no. 2, pp. 263–278, 2010.
- [12] —, "A hybrid bounding method for computing an over-approximation for the reachable set of uncertain nonlinear systems," *IEEE Trans Autom Control*, vol. 54, no. 10, pp. 2352–2364, 2009.
- [13] P.-J. Meyer, A. Girard, and E. Witrant, "Controllability and invariance of monotone systems for robust ventilation automation in buildings," in *Proc. Conf. Decision Control.* IEEE, 2013, pp. 1289–1294.
- [14] L. Chisci and P. Falugi, "Asymptotic tracking for constrained monotone systems," *IEEE Trans Autom Control*, vol. 51, no. 5, pp. 873–879, 2006.
- [15] B. Adams, H. Banks, H.-D. Kwon, and H. T. Tran, "Dynamic multidrug therapies for HIV: Optimal and STI control approaches," *Math Biosci Eng*, vol. 1, no. 2, pp. 223–241, 2004.

- [16] T. Gardner, C. R. Cantor, and J. J. Collins, "Construction of a genetic toggle switch in escherichia coli," *Nature*, vol. 403, pp. 339–342, 2000.
- [17] A. Khalil and J. Collins, "Synthetic biology: applications come of age," *Nat Rev Genet*, vol. 11, no. 5, pp. 367–379, 2010.
- [18] I. Cataudella, K. Sneppen, K. Gerdes, and N. Mitarai, "Conditional cooperativity of toxin-antitoxin regulation can mediate bistability between growth and dormancy," *PLoS Comput Biol*, vol. 9, no. 8, p. e1003174, 2013.
- [19] N. Strelkowa and M. Barahona, "Switchable genetic oscillator operating in quasi-stable mode," J R Soc Interface, vol. 7, no. 48, pp. 1071–1082, 2010.
- [20] D. Angeli and E. Sontag, "Monotone control systems," *IEEE Trans Autom Control*, vol. 48, no. 10, pp. 1684–1698, 2003.
- [21] H. Smith, Monotone dynamical systems: an introduction to the theory of competitive and cooperative systems. Am Math Soc., 2008, vol. 41.
- [22] J. Jiang, X. Liang, and X.-Q. Zhao, "Saddle-point behavior for monotone semiflows and reaction–diffusion models," *J Differ Equations*, vol. 203, no. 2, pp. 313–330, 2004.
- [23] J. Zwolak, J. Tyson, and L. Watson, "Finding all steady state solutions of chemical kinetic models," *Nonlinear analysis: real world applications*, vol. 5, no. 5, pp. 801–814, 2004.
- [24] E. D. Sontag, "Monotone and near-monotone biochemical networks," Syst Synthetic Biol, vol. 1, no. 2, pp. 59–87, 2007.
- [25] M. E. Tipping, "Sparse bayesian learning and the relevance vector machine," J. Mach Learn Res, vol. 1, pp. 211–244, 2001.
- [26] D. Wipf, S. Nagarajan, J. Platt, D. Koller, Y. Singer, and S. Roweis, "A new view of automatic relevance determination," *Advances in Neural Information Processing Systems*, vol. 20, pp. 1625–1632, 2008.
- [27] W. Pan, A. Sootla, and G.-B. Stan, "Distributed reconstruction of nonlinear networks: An ADMM approach," in *Preprints IFAC World Congress*, Aug 2014, pp. 3208–3213.
- [28] L. Buşoniu, R. Babuška, B. De Schutter, and D. Ernst, *Reinforcement Learning and Dynamic Programming Using Function Approximators*. CRC Pr I Llc, 2010.
- [29] H. Khalil, Nonlinear systems. Prentice Hall, 2002.
- [30] T. Wilhelm, "The smallest chemical reaction system with bistability," BMC Syst Biol, vol. 3, no. 1, p. 90, 2009.
- [31] A. Sootla, N. Strelkowa, D. Ernst, M. Barahona, and G.-B. Stan, "On reference tracking using reinforcement learning with application to gene regulatory networks," in *Proc Conf. Decision Control*, Florence, Italy, Dec. 10-13 2013, pp. 4086–4091.
- [32] M. Elowitz, A. Levine, E. Siggia, and P. Swain, "Stochastic gene expression in a single cell," *Science Signalling*, vol. 297, no. 5584, p. 1183, 2002.
- [33] A. Sootla, N. Strelkowa, D. Ernst, M. Barahona, and G.-B. Stan, "Toggling the genetic switch using reinforcement learning," in *Proc 9th French Meeting on Planning, Decision Making and Learning*, Liège, Belgium, May 2014.
- [34] A. Sootla, "On monotonicity and propagation of order properties," in Proc Am Control Conf, Chicago, II, June 2015, pp. 3144–3149.

APPENDIX A PROOFS

Proof of Proposition 2. (1) Here we simply need to notice that by monotonicity with $t \to \infty$ we have

$$\xi(\mu) \leftarrow \phi_g(t, s_g^0, \mu) \preceq_x \phi_g(t, s_g^0, \lambda) \to \xi(\lambda).$$

Similarly we can show that $\eta(\mu) \preceq_x \eta(\lambda)$.

(2) First, we need to show that $\xi(\mu) \in \mathcal{A}(s_g^0)$ for all $0 < \mu < \mu_{\min}$. This is straightforward, since due the definition of μ_{\min} the flow $\phi_g(t, s_g^0, \mu h(\cdot, \tau))$ converges to s_g^0 for all the pairs $(\mu, \tau) \in S^-$ for $0 < \mu < \mu_{\min}$. Hence the limit $\lim_{t \to \infty} \phi_g(t, s_g^0, \mu)$ belongs to $\mathcal{A}(s_g^0)$.

Now, we show that $s_g^0 \prec_x s_g^1$. Consider u = 0 and $v = \lambda h(\cdot, \tau)$ such that $(\lambda, \tau) \in S^+$. Therefore we have

$$s_g^0 = \phi_g(t, s_g^0, u) \preceq_x \phi_g(t, s_g^0, v) \to s_g^1,$$

with $t \to \infty$. Since s_g^0 is not equal to s_g^1 , we have $s_g^0 \prec_x s_g^1$. Now the claim $\xi(\mu) \prec_x \eta(\mu)$ for all $0 < \mu < \mu_{\min}$ follows by monotonicity.

(3) Consider $\mu = \mu_{\min} + \varepsilon$ and τ large enough that the pair $(\mu, \tau) \in S^+$. Hence the flow $\phi_g(t, s_g^0, \mu h(\cdot, \tau))$ converges to s_g^1 . By monotonicity we have that $\phi_g(t, s_g^0, \mu) \succeq_x \phi_g(t, s_g^0, \mu h(\cdot, \tau))$, which implies that $\xi(\mu) \succeq_x s_g^1$ for arbitrarily small $\varepsilon > 0$. Since $\xi(\mu_{\min} - \varepsilon)$ lies in $\mathcal{A}(s_g^0)$ we have that $\|\xi(\mu_{\min} - \varepsilon) - \xi(\mu)\|_2 > 0$, which proves the claim.

Proof of Theorem $1 \cdot 1 \Rightarrow 2$ A. It is straightforward to verify that the premise of Theorem 1 implies that any point lying in the set S_f^- is path-wise connected to a point in the neighbourhood of the origin. In order to show that the set is simply connected, it is left to prove that there are no holes in the set S_f^- . Let $\eta(\mu, \tau)$ be a closed curve which lies in S_f^- . Consider the set

$$\mathcal{S}^{\eta} = \left\{ (\mu, \tau) \middle| 0 < \mu \le \mu^{\eta}, 0 < \tau \le \tau^{\eta}, (\mu^{\eta}, \tau^{\eta}) \in \eta(\mu, \tau) \right\}$$

Since the set S_f^- is in $\mathbb{R}^2_{>0}$, the set S^η contains the set enclosed by the curve $\eta(\mu, \tau)$. It is straightforward to show that S^{η} is a subset of S_f^- by the premise of the theorem. Hence there are no holes in the area enclosed by the arbitrary curve $\eta \in \mathcal{S}_{f}^{-}$. Since the curve η is in \mathbb{R}^2 we can shrink this curve continuously to a point, which belongs to the set S_f^- . Since the curve is an arbitrary closed curve in S_f^- , the set S_f^- is simply connected. B. Let us show here that there exists a set of maximal elements in \mathcal{S}_{f}^{-} . Let a pair (μ^{u}, τ^{u}) not belong to \mathcal{S}_{f}^{-} . If there exists a pair $(\mu, \tau) \in S_f^-$ such that $\mu \ge \mu^u$, $\tau \ge \tau^u$, then by the arguments above the pair (μ^u, τ^u) must also belong to \mathcal{S}_f^- . Hence, all pairs (μ, τ) such that $\mu \ge \mu^u, \tau \ge \tau^u$ do not belong to S_f^- . This implies that there exists a set of maximal elements of \mathcal{S}_{f}^{-} in the standard partial order, which is a segment of the boundary of \mathcal{S}_f^- excluding the points with μ and τ equal to zero.

C. It is left to establish that the set of maximal elements is unordered. Let the mapping $\mu_f(\tau)$ denote the set of maximal elements of S_f^- and let $\tau_1 < \tau_2$. Since the mapping $\mu_f(\tau)$ are the maximal elements in S_f^- , we cannot have $\mu_f(\tau_1) < \mu_f(\tau_2)$. Hence, $\mu_f(\tau_1) \ge \mu_f(\tau_2)$, for all $\tau_1 < \tau_2$.

2) \Rightarrow **1**) The claim follows directly from the fact that there exists a set of maximal elements $\mu_f(\tau)$ in the simply connected set S_f^- .

Proof of Theorem 2. 1) Due to Assumption A4, there exists at least one point (μ^l, τ^l) in S_g^- . Let us show that if a pair (μ^l, τ^l) belongs to S_g^- , then all pairs (μ, τ) such that $0 < \mu \le \mu^l$, $0 < \tau \le \tau^l$ also belong to S_g^- . By the definition of the order in u, for every $0 < \mu \le \mu^l$, $0 < \tau \le \tau^l$ we have $0 \le_u \mu h(t, \tau) \le_u \mu^l h(t, \tau^l)$. The following relation is then true

$$s_g^0 \preceq_x \phi_g(t; s_g^0, \mu h(\cdot, \tau)) \preceq_x \phi_g(t; s_g^0, \mu^l h(\cdot, \tau^l)).$$

By assumption, there exists a T such that for all t > T the flow $\phi_g(t; s_g^0, \mu^l h(\cdot, \tau^l))$ belongs to $\mathcal{A}(s_g^0)$ and converges to s_g^0 . Therefore $\phi_g(t; s_g^0, \mu h(\cdot, \tau))$ converges to s_g^0 with $t \to +\infty$, and consequently the pair (μ, τ) does not toggle the system and thus belongs to \mathcal{S}_g^- . Therefore, by Theorem 1 $\mu_g(\tau_1) \ge \mu_g(\tau_2)$, for all $\tau_1 < \tau_2$.

2) Due to Assumption A4, there exists at least one point (μ^l, τ^l) in S_a^+ . Similarly to point 1) above, we can show that,

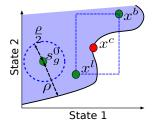


Fig. 12. An illustration to the proof of Lemma 1 for a two-state system. We assume that x^b , x^l lie in $\mathcal{A}(s_g^0)$ (violet area) and $x^b \succeq_x x^c \succeq_x x^l$ with x^c lying on the boundary of $\partial \mathcal{A}(s_g^0)$. We show that, if the trajectory $\phi_g(t, x^c, 0)$ is on the boundary of $\mathcal{A}(s_g^0)$, it has to converge to s_g^0 , which cannot be true due to monotonicity of the system.

if a pair (μ^l, τ^l) belongs to \mathcal{S}_q^+ , then by continuity of solutions to (3) there exist $\overline{\varepsilon} > 0$, $\delta > 0$ such that the pairs $(\mu + \varepsilon, \tau + \delta)$ also belong to S_g^+ for all $0 < \varepsilon < \overline{\varepsilon}$, $0 < \delta < \overline{\delta}$. Hence the set \mathcal{S}_q^+ has a non-empty interior. The rest of the proof is the same as the proof of the implication $1) \Rightarrow 2$ in Theorem 1. 3) We prove the result by contradiction. Let there exist a τ and an interval $I = (\mu_1, \mu_2)$ such that for all $\mu \in I$ the flow $\phi_g(t,s_g^0,\mu h(\cdot,\tau))$ does not converge to s_g^0 or $s_g^1,$ but belongs to the interior of \mathcal{D}_g . This means that the flow $\phi_g(t, s_g^0, \mu h(\cdot, \tau))$ evolves on the separatrix ∂A between domains of attraction $\mathcal{A}(s_q^0)$ and $\mathcal{A}(s_q^1)$ for all $t > \tau$. Let μ_1, μ_2 belong to I and $\mu_1 < \mu_2$, which implies that $\phi_g(t, s_g^0, \mu_1 h(\cdot, \tau)) \ll_x$ $\phi(t, s_a^0, \mu_2 h(\cdot, \tau))$ and both flows belong to $\partial \mathcal{A}$. This in turn implies that the set ∂A contains comparable points, that is, the set ∂A is not unordered. We arrive at a contradiction, and hence the interval I is empty and for any τ there exists a unique $\mu_q(\tau)$. This is equivalent to $\mu_q(\cdot)$ being a graph of a function. Using similar arguments, we can show that the inverse mapping $\mu_g^{-1}(\tau)$ is also a graph of a function, which indicates that $\mu_q(\cdot)$ is a decreasing function.

Similarly, we can show that for any μ the minimum value of $\tau_2 - \tau_1$, such that the pairs $(\mu, \tau_1 - \varepsilon) \in S_g^-$, $(\mu, \tau_2 + \varepsilon) \in S_g^+$ $\forall \varepsilon > 0$, is equal zero. This readily implies that $\mu_g(\tau) = \nu_g(\tau)$ and completes the proof.

Before we proceed with the proof of Theorem 3 we will need two additional results: one is the so-called comparison principle for control systems and the other is concerned with geometric properties of the regions of attractions of monotone systems.

Lemma 1: Let the system $\dot{x} = g(x, 0)$ satisfy Assumption A1 and be monotone on $\mathcal{A}(s_g^0)$, where s_g^0 is a stable steady state and $\mathcal{A}(s_g^0)$ is its domain of attraction. Let x^b and x^l belong to $\mathcal{A}(s_g^0)$. Then all points z such that $x^l \preceq_x z \preceq_x x^b$ belong to $\mathcal{A}(s_g^0)$.

Proof. We will show the result by contradiction. Let x^l , x^b belong to $\mathcal{A}(s_g^0)$, let x^c be such that $x^l \preceq_x x^c \preceq_x x^b$ and not belong to $\mathcal{A}(s_g^0)$. Without loss of generality assume that x^c belongs to the boundary of $\mathcal{A}(s_g^0)$ (see Figure 12). Therefore the flow $\phi_g(t, x^c, 0)$ is on the boundary of $\mathcal{A}(s_g^0)$. Let the distance between s_g^0 and this boundary be equal to ρ . Clearly there exists a time T_1 such that for all $t > T_1$ the following

inequalities hold

$$\begin{split} \|s_g^0 - \phi_g(t, x^b, 0)\|_2 &< \rho/2, \\ \|s_g^0 - \phi_g(t, x^l, 0)\|_2 &< \rho/2. \end{split}$$

Moreover, there exists a time $T_2 > T_1$ such that for all $t > T_2$ and all z such that $\phi_g(t, x^l, 0) \preceq_x z \preceq_x \phi_g(t, x^b, 0)$ we have $\|s_g^0 - z\|_2 < \rho/2$. Now build a sequence $\{x^n\}_{n=1}^{\infty}$ converging to x^c such that all x^n lie in $\mathcal{A}(s_g^0)$ and $x^l \preceq_x x^n \preceq_x x^b$. Due to monotonicity on $\mathcal{A}(s_g^0)$, we have

$$\phi_g(t, x^l, 0) \preceq_x \phi_g(t, x^n, 0) \preceq_x \phi_g(t, x^b, 0)$$

for all n and t. Hence, for all $t > T_2$, we also have that $||s_g^0 - \phi_g(t, x^n, 0)||_2 < \rho/2$. Since the sequence $\{x^n\}_{n=1}^{\infty}$ converges to x^c , by continuity of solutions to (3), for all $t > T_2$ we have $||s_g^0 - \phi_g(t, x^c, 0)||_2 \le \rho/2$, which is a contradiction since $||s_g^0 - \phi_g(t, x^c, 0)||_2 \ge \rho$ for all t.

Lemma 2: Consider the dynamical systems $\dot{x} = f(x, u)$ and $\dot{x} = g(x, u)$ satisfying Assumption A1. Let one of the systems be monotone on $\mathcal{D}_M \times \mathcal{U}_\infty$. If $g(x, u) \succeq_x f(x, u)$ for all $(x, u) \in \mathcal{D}_M \times \mathcal{U}$ then for all t, and for all $x_2 \succeq_x x_1$, $u_2 \succeq_u u_1$ we have $\phi_g(t; x_2, u_2) \succeq_x \phi_f(t; x_1, u_1)$.

Proof. Without loss of generality let $\dot{x} = g(x, u)$ be monotone with respect to $\mathbb{R}^n_{\geq 0}$. Let 1 be a vector of ones, $x_2^m = x_2 + 1/m \cdot \mathbf{1}$, and $\dot{x} = g(x, u) + \mathbf{1}/m$. Denote the flow of this system $\phi_m(t; x_2^m, u_2)$. Clearly for a sufficiently small t the condition $\phi_m(t; x_2^m, u_2) \gg_x \phi_f(t; x_1, u_1)$ holds. Assume there exists a time s, for which this condition is violated. That means that for some i we have $\phi_m^i(t; x_2^m, u_2) > \phi_f^i(t; x_1, u_1)$ for all $0 \leq t < s$, where the superscript i denotes an i-th element of the vector. While at time s we have $\phi_m^i(s; x_2^m, u_2) = \phi_f^i(s; x_1, u_1)$. Hence we conclude that

$$\frac{d}{dt}(\phi_m^i(t; x_2^m, u_2) - \phi_f^i(t; x_1, u_1))\Big|_{t=s} \le 0.$$
(17)

However,

$$\frac{d\phi_f^i(t;x_1,u_1)}{dt}\Big|_{t=s} = f_i(\phi_f(s;x_1,u_1),u_1) < (18)$$

$$g_i(\phi_f(s;x_1,u_1),u_1) + 1/m \le$$
(19)

$$g_i(\phi_m(s; x_2^m, u_2), u_2) + 1/m = \frac{d\phi_m^i(t; x_2^m, u_2)}{dt}\Big|_{t=s}.$$

The inequality in (18) holds due to the bound $g(x, u) + 1/m \succ_x f(x, u)$. Since the system $\dot{x} = g(x, u) + 1/m$ is monotone, the inequality in (19) holds as well according to the remark after Proposition 1. This chain of inequalities contradicts (17), hence for all t we have that $\phi_m(t; x_2^m, u_2) \gg_x \phi_f(t; x_1, u_1)$. With $m \to +\infty$, by continuity of solutions we obtain $\phi_g(t, x_2, u_2) \succeq_x \phi_f(t; x_1, u_1)$, which completes the proof.

Proof of Theorem 3. **A.** First we note that the assumption in (8) implies that $s_g^0 \leq_x s_f^0 \leq_x s_r^0$. Indeed, take x_0 from the interior of the intersection of the sets $\mathcal{A}(s_g^0)$, $\mathcal{A}(s_f^0)$, $\mathcal{A}(s_r^0)$. By Lemma 2 for all t, we have $\phi_g(t, x_0, 0) \leq_x \phi_f(t, x_0, 0) \leq_x \phi_r(t, x_0, 0)$, and thus taking the limit $t \to \infty$ we get $s_g^0 \leq_x s_f^0 \leq_x s_r^0$.

B. Next we show that $g(x, u) \preceq_x f(x, u)$ for all $(x, u) \in \mathcal{D}_M \times \mathcal{U}$ implies that $\mathcal{S}_q^- \supseteq \mathcal{S}_f^-$. Let the set \mathcal{V} be such that

 $u = \mu h(\cdot, \tau) \in \mathcal{V} \text{ if } (\mu, \tau) \in \mathcal{S}_f^-.$

Due to $s_g^0 \preceq_x s_f^0$ and $g \preceq_x f$ on $\mathcal{D}_M \times \mathcal{U}_\infty$, by Lemma 2, we have that $s_g^0 \preceq_x \phi_g(t; s_g^0, u) \preceq_x \phi_f(t; s_f^0, u)$, for all $u \in \mathcal{V}$. Note that the first inequality is due to monotonicity of the system $\dot{x} = g(x, u)$. The flow $\phi_f(t; s_f^0, u)$ converges to s_f^0 with $t \to +\infty$. Therefore, there exists a time T such that for all t > T we have $s_g^0 \preceq_x \phi_g(t; s_g^0, u) \ll_x s_f^0 + \varepsilon 1$ for some positive ε . Moreover, we can pick an ε such that $s_f^0 + \varepsilon 1$ lies in $\mathcal{A}(s_g^0)$ (due to (8)). Since the system $\dot{x} = g(x, u)$ is monotone, according to Lemma 1, the flow $\phi_g(t; s_g^0, u)$ lies in $\mathcal{A}(s_g^0)$. Hence, no u in \mathcal{V} toggles the system $\dot{x} = g(x, u)$ either and we conclude that $\mathcal{S}_g^- \supseteq \mathcal{S}_f^-$. The proof that $\mathcal{S}_g^- \supseteq \mathcal{S}_r^$ follows using the same arguments as above.

C. Finally, we show that $S_f^- \supseteq S_r^-$. Let the set \mathcal{W} be such that $u = \mu h(\cdot, \tau) \in \mathcal{W}$ if $(\mu, \tau) \in S_r^-$.

Due to $s_g^0 \preceq_x s_f^0 \preceq_x s_r^0$ and $g \preceq_x f \preceq_x r$ on $\mathcal{D}_M \times \mathcal{U}_\infty$, by Lemma 2, we have that

$$\phi_g(t; s_g^0, u) \preceq_x \phi_f(t; s_f^0, u) \preceq_x \phi_r(t; s_f^0, u),$$

for all $u \in \mathcal{W}$. Now, monotonicity of $\dot{x} = g(x, u)$ implies that $s_g^0 \preceq_x \phi_g(t; s_g^0, u)$. Furthermore, there exists a T such that $s_g^0 \preceq_x \phi_f(t; s_f^0, u) \preceq_x s_r^0 + \varepsilon \mathbf{1}$ for all t > T, for all $u \in \mathcal{W}$ and some small positive ε . This is due to the fact that $\phi_r(t; s_f^0, u) \to s_r^0$ with $t \to +\infty$. We can also choose an ε such that $s_r^0 + \varepsilon \mathbf{1}$ lies in \mathcal{D}_M due to (8). Hence, the flow of $\dot{x} = f(x, u)$ for all $u \in \mathcal{W}$ belongs to the set $\{z | s_g^0 \preceq_x z \preceq_x s_r^0 + \varepsilon \mathbf{1}\}$ for all t > T.

Now, assume there exists $u^c \in \mathcal{W}$ that toggles the system $\dot{x} = f(x, u)$. This implies that the flow $\phi_f(t; s_f^0, u^c)$ converges to s_f^1 with $t \to \infty$. Therefore we have that s_f^1 belongs to the set $\{z|s_g^0 \leq_x z \leq_x s_r^0 + \varepsilon \mathbf{1}\}$ for an arbitrarily small ε , and consequently $s_f^1 \leq_x s_r^0$. This contradicts the condition (9) in the premise of Theorem 3. Hence, no u in \mathcal{W} toggles the system $\dot{x} = f(x, u)$ and $\mathcal{S}_f^- \supseteq \mathcal{S}_r^-$.