Unintegrated gluon distributions in $D^{*\pm}$ and dijet associated photoproduction at HERA

A.V. Lipatov, N.P. Zotov

November 13, 2018

D.V. Skobeltsyn Institute of Nuclear Physics, M.V. Lomonosov Moscow State University, 119992 Moscow, Russia

Abstract

We consider the photoproduction of $D^{*\pm}$ mesons associated with two hadron jets at HERA collider in the framework of the k_T -factorization approach. The unintegrated gluon densities in a proton are obtained from the full CCFM, from unified BFKL-DGLAP evolution equations as well as from the Kimber-Martin-Ryskin prescription. Resolved photon contributions are reproduced by the initial-state gluon radiation. We investigate different production rates and make comparison with the recent experimental data taken by the ZEUS collaboration. Special attention is put on the specific dijet correlations which can provide unique information about non-collinear gluon evolution dynamics.

1 Introduction

The production of heavy flavour (charm and bottom) in electron-proton collisions at HERA is a subject of intensive studies from both theoretical and experimental points of view [1–5]. From the theoretical side, heavy quarks in ep interactions can be produced via direct (photon-gluon fusion) and resolved production mechanisms. In resolved events, the photon emitted by the electron fluctuate into a hadronic state and a gluon and/or a quark of this hadronic fluctuation takes part in the hard interactions. It is expected that resolved photon processes contribute significantly in the photoproduction region, in which the photon is quasi-real ($Q^2 \sim 0$), and to be suppressed towards higher Q^2 . Therefore charm and bottom photoproduction cross sections are sensitive to the parton (quark and gluon) content of the proton as well as of the photon.

Usually quark and gluon densities are described by the Dokshitzer-Gribov-Lipatov-Altarelli-Parizi (DGLAP) evolution equation [6] where large logarithmic terms proportional to $\ln \mu^2$ are taken into account only. The cross sections can be rewritten in terms of processdependent hard matrix elements convoluted with quark or gluon density functions. In this way the dominant contributions come from diagrams where parton emissions in initial state are strongly ordered in virtuality. This is called collinear factorization, as the strong ordering means that the virtuality of the parton entering the hard scattering matrix elements can be neglected compared to the large scale μ . However, at the high energies this hard scale is large compared to the $\Lambda_{\rm QCD}$ parameter but on the other hand μ is much smaller than the total energy \sqrt{s} (around 300 GeV for the HERA collider). Therefore in such case it was expected that the DGLAP evolution, which is only valid at large μ^2 , should break down. The situation is classified as "semihard" [7–10]. It is believed that at asymptotically large energies (or small $x \sim \mu^2/s$) the theoretically correct description is given by the Balitsky-Fadin-Kuraev-Lipatov (BFKL) evolution equation [11] because here large terms proportional to $\ln 1/x$ are taken into account. Just as for DGLAP, in this way it is possible to factorize an observable into a convolution of process-dependent hard matrix elements with universal gluon distributions. But as the virtualities (and transverse momenta) of the propagating gluons are no longer ordered, the matrix elements have to be taken off-shell and the convolution made also over transverse momentum \mathbf{k}_T with the unintegrated (i.e. k_T -dependent) gluon distribution. This generalized factorization is called k_T -factorization [7-10].

The unintegrated gluon distribution is a subject of intensive studies at present [12, 13]. Various approaches to investigate this quantity have been proposed. So, there are unified BFKL-DGLAP equation [14] which incorporate both the resummed leading $\ln 1/x$ and the resummed leading $\ln \mu^2$ contributions. Another approach, valid for both small and large x also, have been developed by Ciafaloni, Catani, Fiorani and Marchesini, and is known as the CCFM model [15]. It introduces angular ordering of emissions to correctly treat gluon coherence effects. In the limit of asymptotic energies, it is almost equivalent to BFKL [16–18], but also similar to the DGLAP evolution for large x and high μ^2 . The resulting unintegrated gluon distribution depends on two scales, the additional scale \bar{q} is a variable related to the maximum angle allowed in the emission and plays the role of the evolution scale μ in the collinear parton densities. Also it is possible to obtain the two-scale involved unintegrated gluon distributions from the conventional ones using the Kimber-Martin-Ryskin (KMR) prescription [19]. In this way the μ dependence in the unintegrated gluon distribution enters only in last step of the evolution, and single-scale evolution equations can be used up to this step. The unintegrated gluon densities have the advantage that, in particular, they take into account true kinematics of the process under consideration even at leading order and are more suitable for less inclusive processes.

Recently the ZEUS collaboration has presented new experimental data [2, 3] on the charm production in electron-proton collisions at HERA, namely the results of measurements of $D^{*\pm}$ meson production rates both inclusive and associated with one or two hadronic jets. Concerning the theoretical treatment of charm photoproduction in the framework of standard (collinear) QCD, two types of NLO calculations are available for comparison with the experimental data. The massive charm approach [20] assumes that light quarks are the only active flavours in the structure functions of the proton and photon, so that charm (and beauty) are produced only in the hard process. In the massless scheme [21, 22] charm and

beauty are treated as an additional active flavours (massless partons). These two approach are applicable in different regions: for $p_T^2 \simeq m_c^2$ and $p_T^2 \ge m_c^2$ accordingly. The massless charm calculations take into account charm excitation processes and thus predict a larger resolved component in comparison with the massive calculations. The photoproduction of a D^* meson in association with a hadron jet was described recently in the next-to-leading order of QCD using nonperturbative fragmentation functions [23]. It was shown that the transverse momentum and rapidity distributions measured at HERA [3] well agree with theoretical predictions. These comparisons also illustrate the significance of the charm component in the resolved photon. Unfortunately the dijet angular distributions [2] and correlations [3] in charm photoproduction, which give more clear test for the manifestation of the relative role of the direct and resoved photon contributions, were not described in this approach. The NLO QCD predictions in massive scheme [20] are in general agreement with data although differences have been isolated in regions where contributions from higher orgers are expected to be significant [3].

In the present paper we will consider the associated D^* and dijet photoproduction using the k_T -factorization approach. There are several motivations for such a study. First of all, in the framework of k_T -factorization approach it was demonstrated [24, 25] that resolved photon-like contributions are effectively simulated by gluon evolution in the initial state and are described by unintegrated gluon distribution in the proton. The fraction $x_{\gamma}^{\rm obs}$ of the photon momentum which participates in the dijet production has been measured in Refs. [1– 3]. This quantity is sensitive to the relative contributions of resolved and direct processes in collinear fixed-order QCD calculations [1]. In leading-order (LO), direct photon events at the parton level have $x_{\gamma}^{\text{obs}} = 1$, while resolved photon events populate low values of x_{γ}^{obs} . The same situation is observed in a next-to-leading (NLO) calculations, because in the three parton final state any of these partons are allowed to take any kinematically accessible value. In the k_T -factorization formalism the hardest transverse momentum parton emission can be anywhere in the evolution chain, and does not need to be closest to the photon as required by the strong μ^2 ordering in DGLAP. Thus, if the two hardest jets are produced by the $c\bar{c}$ pair, then x_{γ}^{obs} is close to unity, but if a gluon from the initial cascade and one of the final charmed quarks form the two hardest transverse momentum jets, then $x_{\gamma}^{\text{obs}} < 1$.

Another interesting quantity is the measured distribution of the outgoing jets with a D^* in the final state on the angle θ^* between the jet-jet axis and the proton beam direction in the dijet rest frame. This quantity is sensitive to the spin of the propagator in the hard subprocess [2]. In direct photon processes $\gamma g \to c\bar{c}$ the propagator in the LO QCD diagrams is a quark, and the differential cross section rises slowly towards high $|\cos \theta^*|$ values. In resolved processes, the gluon propagator is allowed at LO and dominates over the quark propagator due to the stronger gluon-gluon coupling compared to the quark-gluon coupling. If most of the resolved photon charm dijet events are produced as a result of charm from the photon, a gluon-exchange contribution in $cg \to cg$ subprocess should dominate. This results in a steep rise of the cross section towards high $|\cos \theta^*|$ values. If one of the jets is explicitly tagged as a charm jet, the sign of $\cos \theta^*$ can be defined [2]. In the k_T -factorization approach the $\cos \theta^*$ distribution is determined only by the photon-gluon fusion off-shell matrix element which cover both scattering process. It is because there is no restriction on the transverse momenta along the evolution cascade, as it was already mentioned above.

Third, previously unmeasured correlations between the two jets, namely the difference

in azimuthal angle $\Delta \phi$, and the transverse momentum of the dijet system p_T , has been presented recently [3]. These quantities are particularly sensitive to high-order correction effects. So, in the collinear LO approximation, the two jets are produced back-to-back with $\Delta \phi = \pi$ and $p_T = 0$. Large deviations from these values may come from higher-order QCD effects. Taking into account the non-vanishing initial parton transverse momenta leads to the violation of this back-to-back kinematics in the k_T -factorization approach even at leading order. It was shown [26] that theoretical and experimental studying of the $\Delta \phi$ distributions is a direct probe of the non-collinear parton evolution.

In the previous studies [24, 25] the k_T -factorization approach was already applied to the calculation of the x_{γ}^{obs} and $|\cos \theta^*|$ distributions of the charm and dijet photoproduction at HERA. It was observed the steep rise in the cross section with increasing $|\cos \theta^*|$ for resolved photon-like events compared to the direct photon-like events through the initial state gluon cascade [25]. It was claimed that this effect in the k_T -factorization approach can be interpreted as "charm excitation" processes. However, the comparisons with the experimental data on $|\cos \theta^*|$ distributions were done [27] only in the framework of Monte-Carlo generator CASCADE [28]. The azimuthal correlations between the transverse momenta of the produced jets and the p_T distributions have not been investigated up to this time.

In this paper we study the associated D^* and dijet photoproduction at HERA in more detail. We calculate a number of different production rates and compare our theoretical results with the recent ZEUS data [1–3]. Special attention will be drawn to the specific dijet correlations which is sensitive to the transverse momentum of the partons incoming to the hard scattering process and therefore sensitive to the details of the unintegrated gluon density, as it was mentioned above. We will test the unintegrated gluon distributions which are obtained from the full CCFM, unified BFKL-DGLAP evolution equations and from the conventional (DGLAP-based) gluon densities. In last case we use the KMR prescription.

The outline of our paper is following. In Section 2 we recall the basic formulas of the k_T -factorization formalism with a brief review of calculation steps. In Section 3 we present the numerical results of our calculations and a discussion. Finally, in Section 4, we give some conclusions.

2 Basic formulas

Let p_e and p_p be the four-momenta of the initial electron and proton, and p_c and $p_{\bar{c}}$ the four-momenta of the produced charmed quarks. The charm photoproduction cross section in the k_T -factorization approach can be written as

$$d\sigma(\gamma p \to c\bar{c} + X) = \int \frac{dx}{x} \mathcal{A}(x, \mathbf{k}_T^2, \mu^2) d\mathbf{k}_T^2 \frac{d\phi}{2\pi} d\hat{\sigma}(\gamma g^* \to c\bar{c}), \qquad (1)$$

where $\mathcal{A}(x, \mathbf{k}_T^2, \mu^2)$ is the unintegrated gluon distribution, $\hat{\sigma}(\gamma g^* \to c\bar{c})$ is the charm production cross section via an off-shell gluon having fraction x of a initial proton longitudinal momentum, non-zero transverse momentum \mathbf{k}_T ($\mathbf{k}_T^2 = -k_T^2 \neq 0$) and an azimuthal angle ϕ . The expression (1) can be easily rewritten as

$$\frac{d\sigma(\gamma p \to c\bar{c} + X)}{dy_c \, d\mathbf{p}_{cT}^2} = \int \frac{1}{16\pi (xs)^2 (1-\alpha)} \mathcal{A}(x, \mathbf{k}_T^2, \mu^2) |\bar{\mathcal{M}}|^2 (\gamma g^* \to c\bar{c}) d\mathbf{k}_T^2 \frac{d\phi}{2\pi} \frac{d\phi}{2\pi} \frac{d\phi_c}{2\pi}, \quad (2)$$

where $|\bar{\mathcal{M}}|^2(\gamma g^* \to c\bar{c})$ is squared the off-shell matrix element, $s = (p_e + p_p)^2$ is the total center-of-mass frame energy, y_c and ϕ_c are the rapidity and the azimuthal angle of the produced charmed quark having mass m_c , $\alpha = m_{cT} \exp(y_c)/\sqrt{s}$ and $m_{cT}^2 = m_c^2 + \mathbf{p}_{cT}^2$. The analytic expression for the $|\bar{\mathcal{M}}|^2(\gamma g^* \to c\bar{c})$ was obtained in our previous paper [29]. We would like to note that if we average (2) over \mathbf{k}_T and take the limit $\mathbf{k}_T^2 \to 0$, then we obtain usual formula for the charm production in LO perturbative QCD.

The available experimental data [1–3] taken by the ZEUS collaboration refer to the charm photoproduction in ep collisions, where electron is scattered at small angle and the mediating photon is almost real ($Q^2 \sim 0$). Therefore γp cross section (2) needs to be weighted with the photon flux in the electron:

$$d\sigma(ep \to c\bar{c} + X) = \int f_{\gamma/e}(y) dy \, d\sigma(\gamma p \to c\bar{c} + X), \tag{3}$$

where y is a fraction of the initial electron energy taken by the photon in the laboratory frame, and we use the Weizacker-Williams approximation for the bremsstrahlung photon distribution from an electron:

$$f_{\gamma/e}(y) = \frac{\alpha_{em}}{2\pi} \left(\frac{1 + (1 - y)^2}{y} \ln \frac{Q_{\max}^2}{Q_{\min}^2} + 2m_e^2 y \left(\frac{1}{Q_{\max}^2} - \frac{1}{Q_{\min}^2} \right) \right).$$
(4)

Here α_{em} is Sommerfeld's fine structure constant, m_e is the electron mass, $Q_{\min}^2 = m_e^2 y^2/(1-y)^2$ and $Q_{\max}^2 = 1 \text{ GeV}^2$, which is a typical value for the recent photoproduction measurements at the HERA collider.

The basic photon-gluon fusion subprocess under consideration $(\gamma g^* \to c\bar{c})$ gives rise to two high-energy charmed quarks, which can further evolve into hadron jets. In our calculations the produced quarks (with their known kinematical parameters) were taken to play the role of the final jets. These two quarks are accompanied by a number of gluons radiated in the course of the gluon evolution. As it has been noted in [24], on the average the gluon transverse momentum decreases from the hard interaction block towards the proton. As an approximation, we assume that the gluon emitted in the last evolution step and having the four-momenta k' compensates the whole transverse momentum of the gluon participating in the hard subprocess, i.e. $\mathbf{k'}_T \simeq -\mathbf{k}_T$. All the other emitted gluons are collected together in the proton remnant, which is assumed to carry only a negligible transverse momentum compared to $\mathbf{k'}_T$. This gluon gives rise to a final hadron jet with $E_T^{\text{jet}} = |\mathbf{k'}_T|$ in addition to the jet produced in the hard subprocess. From these three hadron jets we choose the two ones carrying the largest transverse energies, and then compute the charm and associated dijet production rates.

As it was noted already, the variable x_{γ}^{obs} is often used in the analysis of the recent experimental data. This variable, which is the fraction of the photon momentum contributing to the production of two jets with highest transverse energies E_T^{jet} , experimentally is defined as

$$x_{\gamma}^{\text{obs}} = \frac{E_T^{\text{jet}_1} e^{-\eta^{\text{jet}_1}} + E_T^{\text{jet}_2} e^{-\eta^{\text{jet}_2}}}{2yE_e},\tag{5}$$

where yE_e is the initial photon energy and η^{jet_i} are the pseudo-rapidities of these hardest jets. The pseudo-rapidities η^{jet_i} are defined as $\eta^{\text{jet}_i} = -\ln \tan(\theta^{\text{jet}_i}/2)$, where θ^{jet_i} are the

polar angles of the jets with respect to the proton beam. The selection of $x_{\gamma}^{\text{obs}} > 0.75$ and $x_{\gamma}^{\text{obs}} < 0.75$ yields samples enriched in direct and resolved photon processes, respectively. The complementary variable is

$$x_p^{\text{obs}} = \frac{E_T^{\text{jet}_1} e^{\eta^{\text{jet}_1}} + E_T^{\text{jet}_2} e^{\eta^{\text{jet}_2}}}{2E_p},\tag{6}$$

which is the fraction of the proton's momentum contributing to the production of the two jets. Other dijet variables such as their scattering angle θ^* and invariant mass M are defined as

$$\cos\theta^* = \tanh\left(\frac{\eta^{\text{jet}_1} - \eta^{\text{jet}_2}}{2}\right),\tag{7}$$

$$M = \sqrt{2E_T^{\text{jet}_1} E_T^{\text{jet}_2} \left[\cosh(\eta^{\text{jet}_1} - \eta^{\text{jet}_2}) - \cos(\phi^{\text{jet}_1} - \phi^{\text{jet}_2}) \right]},\tag{8}$$

where ϕ^{jet_i} are the azimuthal angles of the corresponding jets.

The multidimensional integration in (2) and (3) has been performed by means of the Monte Carlo technique, using the routine VEGAS [30]. The full C++ code is available from the authors on request¹.

3 Numerical results

We now are in a position to present our numerical results. First we describe our theoretical input and the kinematical conditions. There are several parameters which determined the normalization factor of the cross section under consideration: the charmed quark mass m_c , factorization and normalisation scales μ_F and μ_R , charm fragmentation function and unintegrated gluon distribution in a proton $\mathcal{A}(x, \mathbf{k}_T^2, \mu^2)$. In our calculations we convert the charmed quark into a D^* meson using the Peterson fragmentation function [31] with $\epsilon_c = 0.035$ [32]. The branching $c \to D^*$ was set to the value measured [33] by the OPAL collaboration: $f(c \to D^*) = 0.235$.

In the further numerical analysis we have tried three different sets of the unintegrated gluon densities in a proton, namely J2003 (set 1) [34], KMS [14] and KMR [19], which are frequently discussed in the literature now². The J2003 density has been obtained from the numerical solution of the full CCFM equation. The input parameters were fitted [34] to describe the proton structure function $F_2(x, Q^2)$. The J2003 (set 1) gluon distribution contains only singular terms in the CCFM splitting function $P_{gg}(z)^3$. This gluon density has been applied, in particular, in the analysis of the forward jet production at HERA, charm and bottom production at Tevatron [32], and charm and J/ψ production at LEP2 energies [27]. Another set (KMS) is obtained [14] from a unified BFKL-DGLAP description of $F_2(x, Q^2)$ data and includes the so-called consistency constraint [35]. The consistency constraint introduces a large correction to the LO BFKL equation. It was argued [36] that about 70% of the full next-to-leading (NLO) corrections to the BFKL exponent Δ are effectively included in this constraint. The last unintegrated gluon distribution used

¹lipatov@theory.sinp.msu.ru

²The most relevant properties of different unintegrated gluon distributions are discussed in [12, 13].

³See Ref. [34] for more details.

here (the so-called KMR distribution) is the one which was originally proposed in [19]. The KMR approach is the formalism to construct unintegrated gluon distribution from the known conventional parton densities $xa(x, \mu^2)$, where a = g or a = q. It accounts for the angular-ordering (which comes from the coherence effects in gluon emission) as well as the main part of the collinear higher-order QCD corrections. The KMR-constructed parton densities were used, in particular, to describe the heavy quark and J/ψ meson production in $\gamma\gamma$ collisions at LEP2 [29, 37] and prompt photon in photo- and hadroproduction at HERA and Tevatron [38, 39].

The most significant theoretical uncertainties come also from the choice of the factorization and renormalization scales. First of them is related to the evolution of the gluon distributions $\mathcal{A}(x, \mathbf{k}_T^2, \mu_F^2)$, the other is responsible for the strong coupling constant $\alpha_s(\mu_R^2)$. As it often done [20] for charm production, we choose the renormalization and factorization scales to be equal: $\mu_R = \mu_F = \mu = \sqrt{m_c^2 + \langle \mathbf{p}_T^2 \rangle}$, where $\langle \mathbf{p}_T^2 \rangle$ was set to the average \mathbf{p}_T^2 of the charm quark and antiquark⁴. In the present paper we concentrate mostly on the non-collinear gluon evolution in the proton and do not study the scale dependence of our results. To completeness, the charm mass was set to $m_c = 1.4$ GeV and we use LO formula for the coupling constant $\alpha_s(\mu^2)$ with $n_f = 4$ active quark flavours and $\Lambda_{\rm QCD} = 200$ MeV, such that $\alpha_s(M_Z^2) = 0.1232$.

The recent experimental data [1–3] for the associated D^* and dijet photoproduction at HERA come from ZEUS collaboration. The data [1] refer to the kinematical region⁵ defined by 130 < W < 280 GeV, $Q^2 < 1$ GeV² and given for jets with $|\eta^{\text{jet}}| < 2.4$, $E_T^{\text{jet}_1} > 7$ GeV, $E_T^{\text{jet}_2} > 6$ GeV and at least one D^* in the range $p_T^{D^*} > 3$ GeV, $-1.5 < \eta^{D^*} < 1.5$. Results are also presented for the region $E_T^{\text{jet}_1} > 6$ GeV, $E_T^{\text{jet}_2} > 5$ GeV. The data [2] have been obtained in the kinematic range 130 < W < 280 GeV, $Q^2 < 1$ GeV², $p_T^{D^*} > 3$ GeV, $-1.5 < \eta^{D^*} < 1.5$, $E_T^{\text{jet}} > 5$ GeV and $|\eta^{\text{jet}}| < 2.4$. The cuts on the dijet invariant mass M > 18 GeV and on the average jet pseudorapidity $|\bar{\eta}^{\text{jet}}| < 0.7$ were applied, where $\bar{\eta}^{\text{jet}}$ is defined as $\bar{\eta}^{\text{jet}} = (\eta^{\text{jet}_1} + \eta^{\text{jet}_2})/2$. The more recent data [3] refer to the kinematical region defined by $E_T^{\text{jet}_1} > 7$ GeV, $E_T^{\text{jet}_2} > 6$ GeV and $-1.5 < \eta^{\text{jet}} < 2.4$. The Q^2 , W, $p_T^{D^*}$ and η^{D^*} requirements are the same as in the previous measurements.

3.1 The distributions on x_{γ}^{obs} and x_{p}^{obs}

In Figs. 1 — 5 we confront the x_{γ}^{obs} and x_{p}^{obs} distributions calculated in different kinematical regions with the ZEUS data. The solid, dashed and dash-dotted histograms correspond to the results obtained with the J2003 (set 1), KMR and KMS unintegrated gluon densities, respectively. In agreement with the expectation for direct photon processes, the peak in x_{γ}^{obs} distributions at high values of the x_{γ}^{obs} is observed both in data and in theoretical calculations. However, there is also a substantial tail to small values of x_{γ}^{obs} . As it was mentioned above, the existence of this plateau in the collinear approximation of QCD usually is attributted [1–3] to the charm excitation from a resolved photon and is interpreted as a likely signature of the photon structure. In the k_T -factorization approach this plateau indicates

⁴We use special choice $\mu^2 = \mathbf{k}_T^2$ in the case of KMS gluon, as it was originally proposed in [14].

⁵Here and in the following all kinematic quantities are given in the laboratory frame where positive OZ axis direction is given by the proton beam.

the fact that gluon radiated from the evolution cascade appears to be harder than charmed quarks (produced in hard parton interaction) in a significant fraction of events. Since in our calculations we have not included the resolved photon contribution explicitly and have operated in terms of the proton structure only, we can conclude that the k_T -factorization approach effectively imitates the charm component of the photon [24, 25]. However, the predicted tail at small x_{γ}^{obs} values is strongly depends on the unintegrated gluon distributions. Our results corresponding to different gluon densities do not agree well with the ZEUS data in Figs. 1, 2 and 4. The calculated cross sections at low $x_{\gamma}^{\rm obs}$ are defined by the average value of the gluon transverse momenta $\langle k_T \rangle$ which is generated in the course of the non-colliner evolution. It is because the events when the gluon jet has the largest and next-to-largest p_T among the three hadron jets contribute only in this kinematical region [24]. Therefore we can conclude that average gluon $\langle k_T \rangle$ which generated by the all three versions of the unintegrated gluon distributions under consideration is too small to describe the ZEUS data. However, Fig. 3 shows that the theoretical results obtained with the J2003 and KMR unintegrated gluon distributions well describe the experimental data with the cut on the dijet invariant mass M > 18 GeV. It demonstrates that this cut is essential for applicability of the description of resolved photon contributions by noncollinear evolution only.

Note that collinear NLO massive calculations [20] give the similar description of the ZEUS data for $d\sigma/x_{\gamma}^{\text{obs}}$: the cross sections predicted by the NLO calculations reproduce the data in direct photon-like region but they are below the data in resolved photon-like one [1–3]. This fact is clearly demonstrates again that k_T -factorization approach effectively simulates charm quark excitation processes which give a main contribution to the NLO cross section at low x_{γ}^{obs} . Note also that in according to the analysis [2, 3] which was done by the ZEUS collaboration, in order to obtain a realistic comparison of their data and theory the corrections for hadronisation should be taken into account in the predictions⁶. The correction factors are typically 0.9 – 1.1 depending on a bin. These factors are not accounted for in our analysis.

The similar description of the data [1] was obtained in [25] where the JS unintegrated gluon density [40] and Monte-Carlo generator CASCADE [28] have been applied. However, our predictions lie significantly below results presented in [24]. The reason of this discrepancy are connected with the parameter settings accepted in [24]. In particular, in [24] the unintegrated gluon distribution proposed by Blümlein [41] has been used.

The differential cross section as a function of x_p^{obs} is shown in Fig. 5. The shape of x_p^{obs} distribution is well reproduced by all unintegrated gluon densities under interest. However, the KMS gluon distribution (which is successful in description of the bottom production at Tevatron [26, 42] and deep inelastic J/ψ production at HERA [43]) significantly overestimates the data at low values of x_p^{obs} , namely $x_p^{\text{obs}} < 0.02$. This fact is connected with the special choice of the renormalization scale $\mu^2 = \mathbf{k}_T^2$ in the running coupling constant. The J2003 (set 1) and KMR gluon densities are in good agreement with data. Note that the measured cross section $d\sigma/dx_p^{\text{obs}}$ are also well described by the massive NLO QCD predictions. However the data tend to agree better with the upper bound of these calculations.

⁶See Refs. [2, 3] for more details.

3.2 Angular distributions

Figs. 6 and 7 show the differential cross section as a function of $|\cos \theta^*|$ separately for the direct-enriched $(x_{\gamma}^{\text{obs}} > 0.75)$ and resolved-enriched $(x_{\gamma}^{\text{obs}} < 0.75)$ samples. As it was mentioned above, studying of these distributions give us the possibility to learn about the size of the contribution from different production mechanisms. It is because the angular dependence of the subprocess involving a gluon propagator in the *t* channel is approximately proportional to $(1 - |\cos \theta^*|)^{-2}$, whereas it is proportional to $(1 - |\cos \theta^*|)^{-1}$ in the case of quark propagator. So, from Fig. 6 one can see that the direct photon-like events give a slow increase in cross section with increasing $|\cos \theta^*|$ (in proton direction) both in the data and in the theoretical calculations. The resolved photon-like events exhibids a more rapid rise towards high values of $|\cos \theta^*|$ (Fig. 7). Such a behaviour is suggested from the large gluon-exchange contribution of charm-excitation process. In our theoretical calculations, the shape of the data is reproduced very well but overall normalisation is rather low compared to the data. Note that the collinear NLO predictions [20] are also significant below the data at low x_{γ}^{obs} [2].

In the further analysis [2] which was done by the ZEUS collaboration, the two jets were distinguished by associating the D^* meson to the closest jet in $\eta - \phi$ plane. The associated jet is defined as the jet with the smallest $R_i^2 = (\eta^{\text{jet}_i} - \eta^{D^*})^2 + (\phi^{\text{jet}_i} - \phi^{D^*})^2$ where ϕ^{jet_i} and ϕ^{D^*} are the azimuthal angles of the jets and the D^* meson in the laboratory frame. Calling this "associated jet" jet 1 in (7), the rise of $d\sigma/d\cos\theta^*$ can be studied [2]. Figs. 8 and 9 show the differential cross section as a function of $\cos \theta^*$ for the direct-enriched and resolved-enriched samples. The resolved photon-like events exhibit a mild rise in the proton hemisphere towards $\cos \theta^* = 1$, consistent with expectations from quark exchange. In contrast, they have a strong rise towards $\cos \theta^* = -1$, i.e. in photon direction, consistent with a dominant contribution from gluon exchange. In our theoretical calculations, the peak at $\cos \theta^* = -1$ at low x_{γ}^{obs} clearly illustrates again that the k_T -factorization approach effectively reproduces the charm excitation processes using only the photon-gluon fusion offmass shell matrix elements. It is necessary to note that these matrix elements correspond to the $2 \rightarrow 2$ partonic subprocess with the charm-anticharm pair in final state and therefore is fully symmetric in $\cos \theta^*$. This fact leads to the symmetric $\cos \theta^*$ distribution at high x_{γ}^{obs} (Fig. 8). However, the angular distribution $d\sigma/d\cos\theta^*$ exhibits a slight asymmetry in the data as well in the NLO predictions which is explained [2] by the feedthrough from the resolved photon processes near $\cos \theta^* = -1$. So we can conclude that all three unintegrated gluon densities studied here overestimate the data at high values of $\cos \theta^*$ and x_{γ}^{obs} .

3.3 The invariant mass distributions and azimuthal correlations

Very recently the ZEUS collaboration has been measured [3] the cross sections of the D^* meson and associated dijet production as function of dijet invariant mass M, and the correlations between final hadronic jets, namely the difference in azimuthal angle $\Delta \phi = |\phi^{\text{jet}_1} - \phi^{\text{jet}_2}|$, and the transverse momentum p_T distributions of the dijet system ($\mathbf{p}_T = \mathbf{p}_T^{\text{jet}_1} + \mathbf{p}_T^{\text{jet}_2}$). As it was mentioned above, the $\Delta \phi$ and p_T distributions are particularly sensitive to high-order corrections and to unintegrated gluon densities in the proton. In Figs. 10 — 18 the differential dijet cross sections as a function of these variables are shown

in different x_{γ}^{obs} regions. We see again that the agreement between the theoretical calculations and the data is better for the direct-enriched events in comparison with resolved-enriched ones. In spite of the fact all histograms in Figs. 13 – 15 lie above the data at $\Delta \phi \sim 0$, the shape of $\Delta \phi$ distribution at $x_{\gamma}^{\rm obs} > 0.75$ strongly depends on the unintegrated gluon densities used. The J2003 density gives a significantly harder distribution compared to the data whereas the KMS one gives more softer distribution. In contrast, in the low $x_{\gamma}^{\rm obs}$ region the shapes of $\Delta \phi$ spectrum predicted by the different gluon distributions are very similar to each other. Therefore by analogy with the bottom production at Tevatron [26] we can conclude that the properties of different unintegrated gluon densities manifest themselves in the dijet azimuthal correlations at high values of x_{γ}^{obs} . Concerning the p_T -spectra, we see in Figs. 16 -18 that our predictions have a significantly softer p_T distribution at large p_T compared to the data for both direct and resolved photon events. In fact, a reasonable agreement with ZEUS data in the restricted p_T region ($p_T < 10 \text{ GeV}$) can be obtained using the J2003 (set 1) gluon only. The shape of this distribution is also very different for different unintegrated gluon densities. The KMS gluon distribution gives the very soft p_T spectrum in comparison with the J2003 and KMR densities and significantly (by a factor about 3) overestimate the data at low p_T (except small x_{γ}^{obs} region). The collinear NLO predictions [20] at high x_{γ}^{obs} also show a large deviation from the measured cross sections $d\sigma/d\Delta\phi$ and $d\sigma/dp_T$ at low $\Delta\phi$ and high p_T [3]. This discrepancy is essentially enhanced to the resolved-enriched events. Since the small x_{γ}^{obs} region is expected to be particularly sensitive to high-order corrections, the further theoretical attempts to reduce observed discrepancy are necessary.

Finally, we can conclude that results presented here clearly demonstrate that agreement between the theoretical calculations and recent ZEUS data for charm production at HERA is far from ideal and for many observables coincide with the NLO results. We have obtained a rather well description of the HERA data with the J2003 (set 1) and KMR unintegrated gluon distributions in direct photon-like region, but faulty description for many observables in resolved photon-like photon region. In the framework of the k_T -factorization, the different unintegrated gluon densities exhibit to significantly different effects at HERA energies. This facts indicates the need for better experimental constraints as well as further theoretical studies for a more detailed understanding of parton evolution at high energies and, in particular, for the precise description of charm with associated jets photoproduction at HERA.

4 Conclusions

We presented the calculations of the charm and dijet associated photoproduction at HERA energies in the k_T -factorization approach. We used the unintegrated gluon densities in a proton which are obtained from the full CCFM, from unified BFKL-DGLAP evolution equations as well as from the Kimber-Martin-Ryskin prescription. The ability of these k_T -dependent gluon densities to reproduce the recent experimental data taken by the ZEUS collaboration has been investigated. The calculations of the number of dijet correlations in the framework of the k_T -factorization were performed for the first time.

Our investigations were based on the leading-order off-mass shell matrix elements for the photon-gluon fusion suprocess. We have shown that these matrix elements combined with the non-collinear evolution of gluon densities in a proton effectively simulate the charmed quark excitation processes and indeed the hardest p_T emission comes frequently from a gluon in the initial-state gluon cascade⁷. We demostrated that wide plateau seen in x_{γ}^{obs} distributions (usually attributed to the charm excitation from a resolved photon) is connected with the average value of the gluon transverse momenta $\langle k_T \rangle$ which generates in the course of the non-colliner evolution. Special attention has been drawn to the specific angular correlations between the hadronic jets in final state. We find that the properties of different unintegrated gluon densities manifest themselves in the dijet azimuthal correlations at high x_{γ}^{obs} .

The absolute cross sections predicted by the k_T -factorization calculation supplemented with the J2003 (set 1) and KMR unintegrated gluon distributions reproduce the numerous HERA data for the sample enriched in direct photons but are below for the sample enriched in resolved photons. Therefore further theoretical studies for more detailed understanding of parton evolution in a proton in the small-x region are necessary in order to describe the charm with associated dijet photoproduction at HERA.

5 Acknowledgements

The authors are very grateful to S.P. Baranov for encouraging interest and helpful discussions, H. Jung for reading of the manuscript and very useful remarks, P.F. Ermolov for support and DESY Directorate for hospitality and support. This research was supported in part by the FASI of Russian Federation (grant NS-1685.2003.2).

References

- [1] J. Breitweg et al. (ZEUS Collaboration), Eur. Phys. J. C 6, 67 (1999).
- [2] S. Chekanov et al. (ZEUS Collaboration), Phys. Lett. B 565, 87 (2003).
- [3] S. Chekanov et al. (ZEUS Collaboration), Nucl. Phys. B **729**, 492 (2005).
- [4] A. Aktas et al. (H1 Collaboration), Eur. Phys. J. C 41, 453 (2005).
- [5] A. Aktas et al. (H1 Collaboration), Phys. Lett. B 621, 56 (2005).
- [6] V.N. Gribov and L.N. Lipatov, Yad. Fiz. 15, 781 (1972);
 L.N. Lipatov, Sov. J. Nucl. Phys. 20, 94 (1975);
 G. Altarelly and G. Parizi, Nucl. Phys. B 126, 298 (1977);
 Y.L. Dokshitzer, Sov. Phys. JETP 46, 641 (1977).
- [7] L.V. Gribov, E.M. Levin, and M.G. Ryskin, Phys. Rep. **100**, 1 (1983).
- [8] E.M. Levin, M.G. Ryskin, Yu.M. Shabelsky and A.G. Shuvaev, Sov. J. Nucl. Phys. 53, 657 (1991).
- [9] S. Catani, M. Ciafoloni and F. Hautmann, Nucl. Phys. B 366, 135 (1991).

⁷In this part our conclusions coincide with the ones from [24, 25].

- [10] J.C. Collins and R.K. Ellis, Nucl. Phys. B **360**, 3 (1991).
- [11] E.A. Kuraev, L.N. Lipatov, and V.S. Fadin, Sov. Phys. JETP 44, 443 (1976);
 E.A. Kuraev, L.N. Lipatov, and V.S. Fadin, Sov. Phys. JETP 45, 199 (1977);
 I.I. Balitsky and L.N. Lipatov, Sov. J. Nucl. Phys. 28, 822 (1978).
- [12] B. Andersson *et al.* (Small-*x* Collaboration), Eur. Phys. J. C 25, 77 (2002).
- [13] J. Andersen et al. (Small-x Collaboration), Eur. Phys. J. C 35, 77 (2004).
- [14] J. Kwiecinski, A.D. Martin and A.M. Stasto, Phys. Rev. D 56, 3991 (1997).
- [15] M. Ciafaloni, Nucl. Phys. B 296, 49 (1988);
 S. Catani, F. Fiorani, and G. Marchesini, Phys. Lett. B 234, 339 (1990);
 S. Catani, F. Fiorani, and G. Marchesini, Nucl. Phys. B 336, 18 (1990);
 G. Marchesini, Nucl. Phys. B 445, 49 (1995).
- [16] J.R. Forshaw and A. Sabio Vera, Phys. Lett. B 440, 141 (1998).
- [17] B.R. Webber, Phys. Lett. B 444, 81 (1998).
- [18] G.P. Salam, JHEP **03**, 009 (1999).
- M.A. Kimber, A.D. Martin and M.G. Ryskin, Phys. Rev. D 63, 114027 (2001);
 G. Watt, A.D. Martin and M.G. Ryskin, Eur. Phys. J. C 31, 73 (2003).
- [20] S. Frixione *et al.*, Phys. Lett. B **348**, 633 (1995);
 S. Frixione *et al.*, Nucl. Phys. B **454**, 3 (1995).
- [21] J. Binnewies, B.A. Kniehl and G. Kramer, Z. Phys. C 76, 677 (1997);
 M. Cacciari and M. Greco, Phys. Rev. D 55, 7134 (1997);
 B.A. Kniehl, G. Kramer and M. Spira, Z. Phys. C 76, 689 (1997).
- [22] J. Binnewies, B.A. Kniehl and G. Kramer, Phys. Rev. D 58, 014014 (1998).
- [23] G. Heinrich and B.A. Kniehl, Phys. Rev. D 70, 094035 (2004).
- [24] S.P. Baranov and N.P. Zotov, Phys. Lett. B **491**, 111 (2000).
- [25] S.P. Baranov, H. Jung, L. Jönsson, S. Padhi, and N.P. Zotov, Eur. Phys. J. C 24, 425 (2002).
- [26] S.P. Baranov, N.P. Zotov and A.V. Lipatov, Phys. Atom. Nucl. 67, 834 (2004).
- [27] S.P. Baranov, H. Jung, L. Jönsson *et al.*, in Proceedings of the XXXII Inter. Symposium on Multiparticle Dynamics, World Scientific, Singapore, p. 195; hep-ph/03011017.
- [28] H. Jung, Comput. Phys. Comm. **143**, 100 (2002).
- [29] A.V. Lipatov and N.P. Zotov, Eur. Phys. J. C 41, 163 (2005).
- [30] G.P. Lepage, J. Comput. Phys. 27, 192 (1978).

- [31] C. Peterson, D. Schlatter, I. Schmitt, and P. Zerwas, Phys. Rev. D 27, 105 (1983).
- [32] P. Nason and C. Oleari, Nucl. Phys. B 565, 245 (2000).
- [33] K. Ackerstaff et al. (OPAL Collaboration), Eur. Phys. J. C 1, 439 (1998).
- [34] H. Jung, Mod. Phys. Lett. A **19**, 1 (2004).
- [35] J. Kwiecinski, A.D. Martin and A. Sutton, Phys. Rev. D 52, 1445 (1995).
- [36] J. Kwiecinski, A.D. Martin and J. Outhwaite, Eur. Phys. J. C 9, 611 (2001).
- [37] A.V. Lipatov, to be published in Yad. Fiz. (2006).
- [38] A.V. Lipatov and N.P. Zotov, Phys. Rev. D 72, 054002 (2005).
- [39] A.V. Lipatov and N.P. Zotov, DESY 05-157.
- [40] H. Jung and G. Salam, Eur. Phys. J. C **19**, 351 (2001).
- [41] J. Blümlein, DESY 95-121.
- [42] Ph. Hägler, R. Kirschner, A. Schäfer, L. Szymanowski and O.V. Teryaev, Phys. Rev. D 62, 071502 (2000).
- [43] A.V. Lipatov and N.P. Zotov, Eur. Phys. J. C 27, 87 (2003).

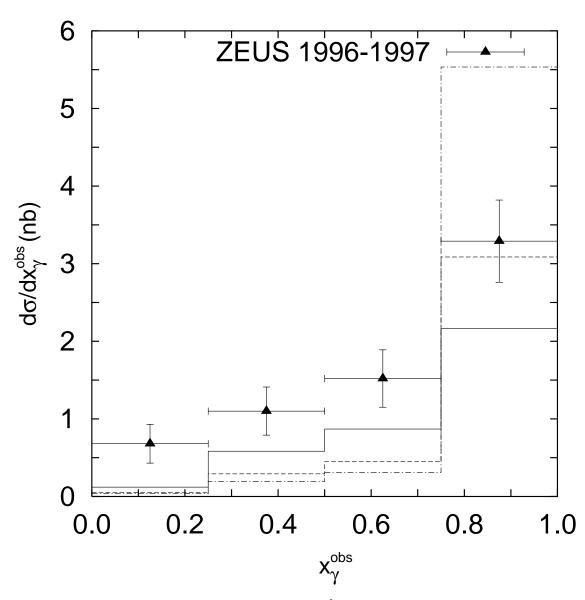


Figure 1: The differential cross section $d\sigma/dx_{\gamma}^{\text{obs}}$ for dijets with an associated D^* meson with $p_T^{D^*} > 3 \text{ GeV}$, $-1.5 < \eta^{D^*} < 1.5$ in the kinematic range 130 < W < 280 GeV, $Q^2 < 1 \text{ GeV}^2$, $|\eta^{\text{jet}}| < 2.4$, $E_T^{\text{jet}_1} > 7 \text{ GeV}$ and $E_T^{\text{jet}_2} > 6 \text{ GeV}$. The solid, dashed and dash-dotted histograms correspond to the J2003 (set 1), KMR and KMS unintegrated gluon distributions, respectively. The experimental data are from ZEUS [1].

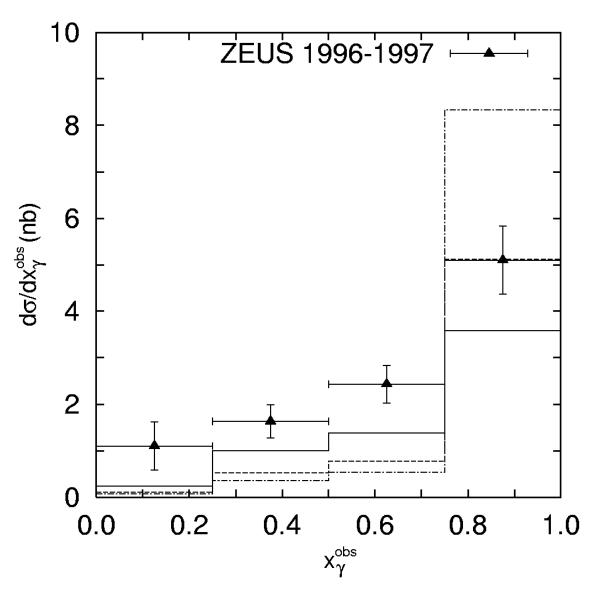


Figure 2: The differential cross section $d\sigma/dx_{\gamma}^{\text{obs}}$ for dijets with an associated D^* meson with $p_T^{D^*} > 3 \text{ GeV}, -1.5 < \eta^{D^*} < 1.5$ in the kinematic range $130 < W < 280 \text{ GeV}, Q^2 < 1 \text{ GeV}^2,$ $|\eta^{\text{jet}}| < 2.4, E_T^{\text{jet}_1} > 6 \text{ GeV}$ and $E_T^{\text{jet}_2} > 5 \text{ GeV}$. The histograms are the same as in Fig. 1. The experimental data are from ZEUS [1].

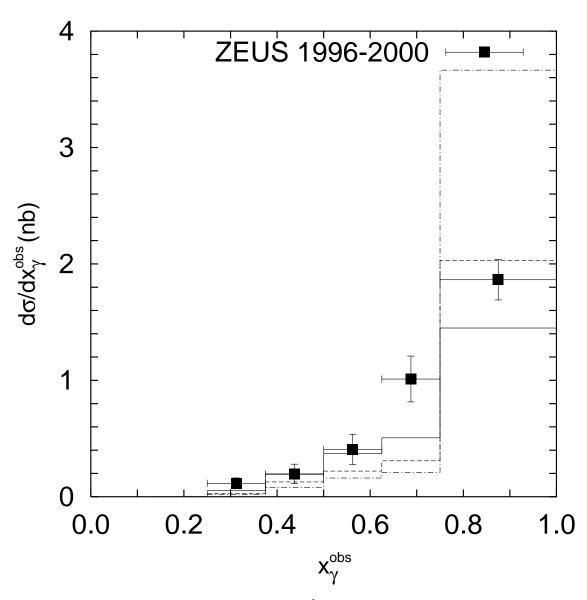


Figure 3: The differential cross section $d\sigma/dx_{\gamma}^{\text{obs}}$ for dijets with an associated D^* meson with $p_T^{D^*} > 3 \text{ GeV}, -1.5 < \eta^{D^*} < 1.5$ in the kinematic range $130 < W < 280 \text{ GeV}, Q^2 < 1 \text{ GeV}^2$, $|\eta^{\text{jet}}| < 2.4, E_T^{\text{jet}} > 5 \text{ GeV}, M > 18 \text{ GeV}$ and $|\bar{\eta}^{\text{jet}}| < 0.7$. The histograms are the same as in Fig. 1. The experimental data are from ZEUS [2].

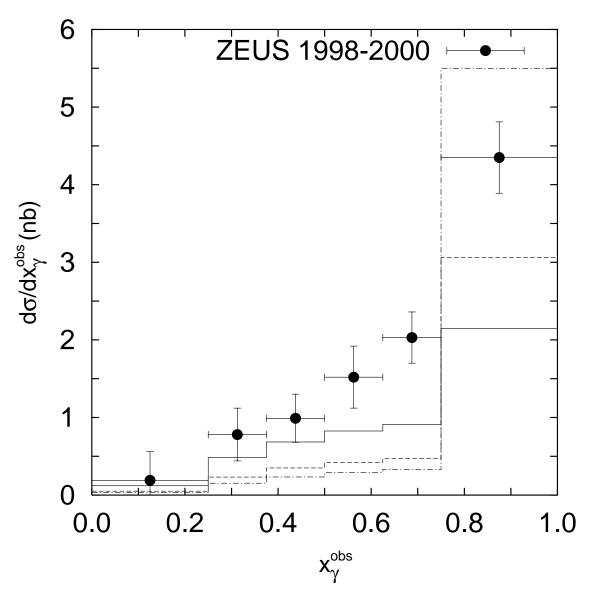


Figure 4: The differential cross section $d\sigma/dx_{\gamma}^{\text{obs}}$ for dijets with an associated D^* meson with $p_T^{D^*} > 3 \text{ GeV}, -1.5 < \eta^{D^*} < 1.5$ in the kinematic range $130 < W < 280 \text{ GeV}, Q^2 < 1 \text{ GeV}^2, -1.5 < \eta^{\text{jet}} < 2.4, E_T^{\text{jet}_1} > 7 \text{ GeV}$ and $E_T^{\text{jet}_2} > 6 \text{ GeV}$. The histograms are the same as in Fig. 1. The experimental data are from ZEUS [3].

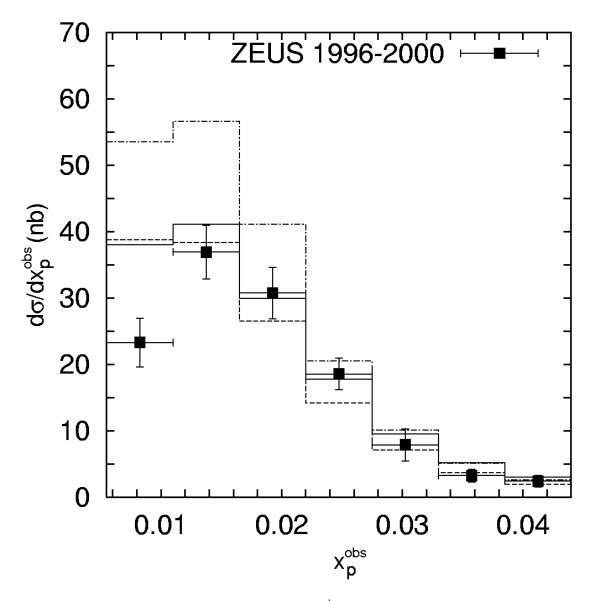


Figure 5: The differential cross section $d\sigma/dx_p^{\text{obs}}$ for dijets with an associated D^* meson with $p_T^{D^*} > 3 \text{ GeV}, -1.5 < \eta^{D^*} < 1.5$ in the kinematic range $130 < W < 280 \text{ GeV}, Q^2 < 1 \text{ GeV}^2, |\eta^{\text{jet}}| < 2.4, E_T^{\text{jet}} > 5 \text{ GeV}, M > 18 \text{ GeV}$ and $|\bar{\eta}^{\text{jet}}| < 0.7$. The histograms are the same as in Fig. 1. The experimental data are from ZEUS [2].

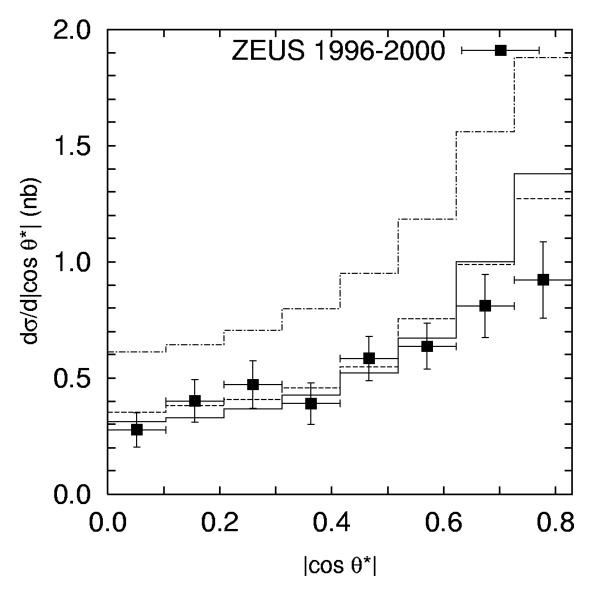


Figure 6: The differential cross section $d\sigma/d|\cos\theta^*|$ for dijets with an associated D^* meson with $p_T^{D^*} > 3$ GeV, $-1.5 < \eta^{D^*} < 1.5$ in the kinematic range 130 < W < 280 GeV, $Q^2 < 1$ GeV², $|\eta^{\text{jet}}| < 2.4$, $E_T^{\text{jet}} > 5$ GeV, M > 18 GeV, $|\bar{\eta}^{\text{jet}}| < 0.7$ and $x_{\gamma}^{\text{obs}} > 0.75$. The hostograms are the same as in Fig. 1. The experimental data are from ZEUS [2].

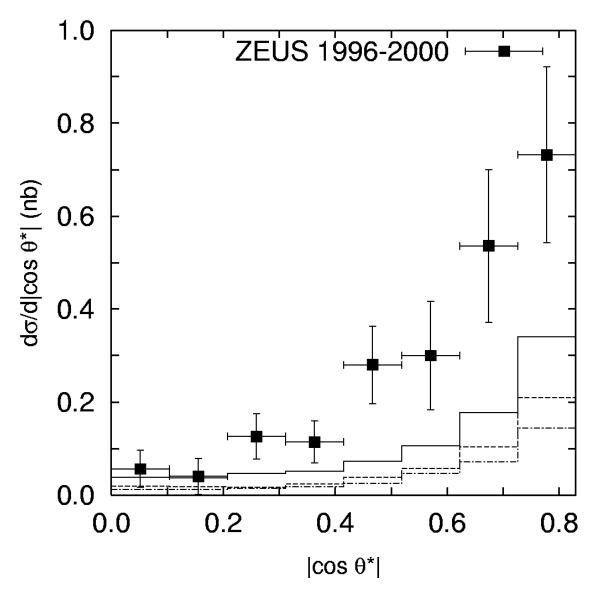


Figure 7: The differential cross section $d\sigma/d|\cos\theta^*|$ for dijets with an associated D^* meson with $p_T^{D^*} > 3$ GeV, $-1.5 < \eta^{D^*} < 1.5$ in the kinematic range 130 < W < 280 GeV, $Q^2 < 1$ GeV², $|\eta^{\text{jet}}| < 2.4$, $E_T^{\text{jet}} > 5$ GeV, M > 18 GeV, $|\bar{\eta}^{\text{jet}}| < 0.7$ and $x_{\gamma}^{\text{obs}} < 0.75$. The histograms are the same as in Fig. 1. The experimental data are from ZEUS [2].

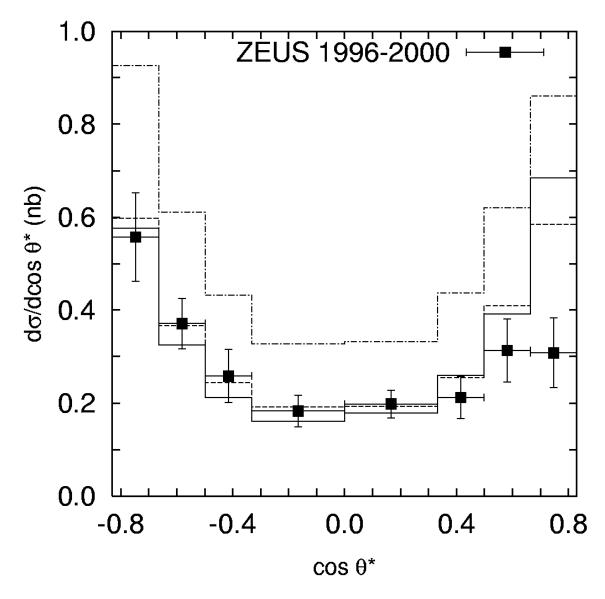


Figure 8: The differential cross section $d\sigma/d\cos\theta^*$ for dijets with an associated D^* meson with $p_T^{D^*} > 3$ GeV, $-1.5 < \eta^{D^*} < 1.5$ in the kinematic range 130 < W < 280 GeV, $Q^2 < 1$ GeV², $|\eta^{\text{jet}}| < 2.4$, $E_T^{\text{jet}} > 5$ GeV, M > 18 GeV, $|\bar{\eta}^{\text{jet}}| < 0.7$ and $x_{\gamma}^{\text{obs}} > 0.75$. The histograms are the same as in Fig. 1. The experimental data are from ZEUS [2].

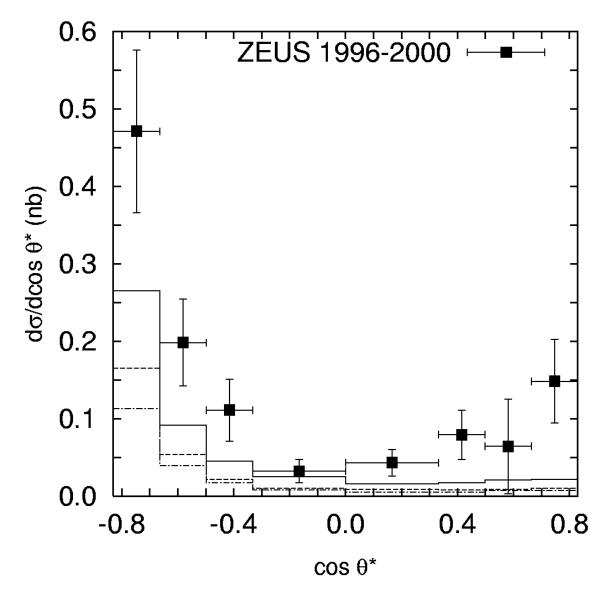


Figure 9: The differential cross section $d\sigma/d\cos\theta^*$ for dijets with an associated D^* meson with $p_T^{D^*} > 3$ GeV, $-1.5 < \eta^{D^*} < 1.5$ in the kinematic range 130 < W < 280 GeV, $Q^2 < 1$ GeV², $|\eta^{\text{jet}}| < 2.4$, $E_T^{\text{jet}} > 5$ GeV, M > 18 GeV, $|\bar{\eta}^{\text{jet}}| < 0.7$ and $x_{\gamma}^{\text{obs}} < 0.75$. The histograms are the same as in Fig. 1. The experimental data are from ZEUS [2].

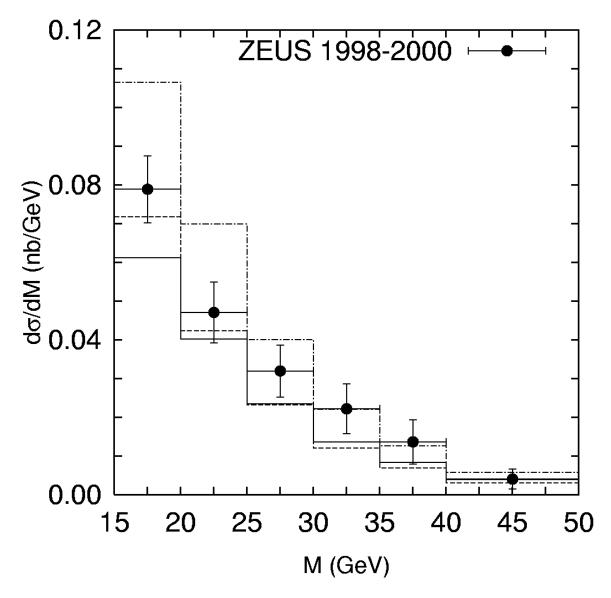


Figure 10: The differential cross section $d\sigma/dM$ for dijets with an associated D^* meson with $p_T^{D^*} > 3 \text{ GeV}, -1.5 < \eta^{D^*} < 1.5$ in the kinematic range $130 < W < 280 \text{ GeV}, Q^2 < 1 \text{ GeV}^2, -1.5 < \eta^{\text{jet}} < 2.4, E_T^{\text{jet}_1} > 7 \text{ GeV}, E_T^{\text{jet}_2} > 6 \text{ GeV}$ and $x_{\gamma}^{\text{obs}} > 0.75$. The histograms are the same as in Fig. 1. The experimental data are from ZEUS [3].

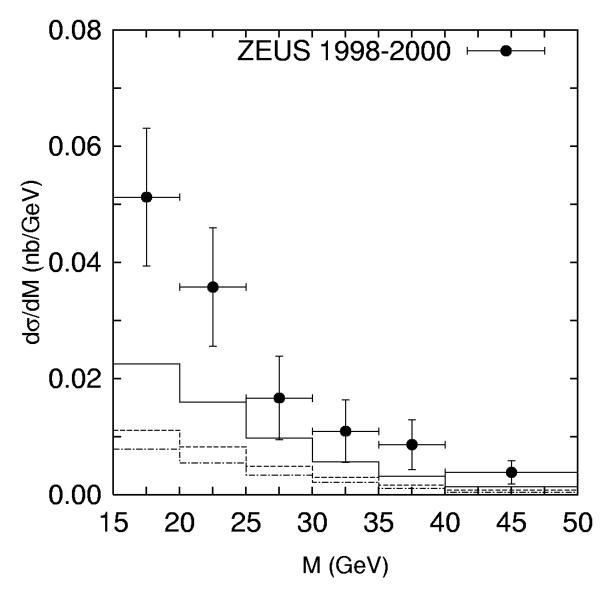


Figure 11: The differential cross section $d\sigma/dM$ for dijets with an associated D^* meson with $p_T^{D^*} > 3 \text{ GeV}, -1.5 < \eta^{D^*} < 1.5$ in the kinematic range $130 < W < 280 \text{ GeV}, Q^2 < 1 \text{ GeV}^2, -1.5 < \eta^{\text{jet}} < 2.4, E_T^{\text{jet}_1} > 7 \text{ GeV}, E_T^{\text{jet}_2} > 6 \text{ GeV}$ and $x_{\gamma}^{\text{obs}} < 0.75$. The histograms are the same as in Fig. 1. The experimental data are from ZEUS [3].

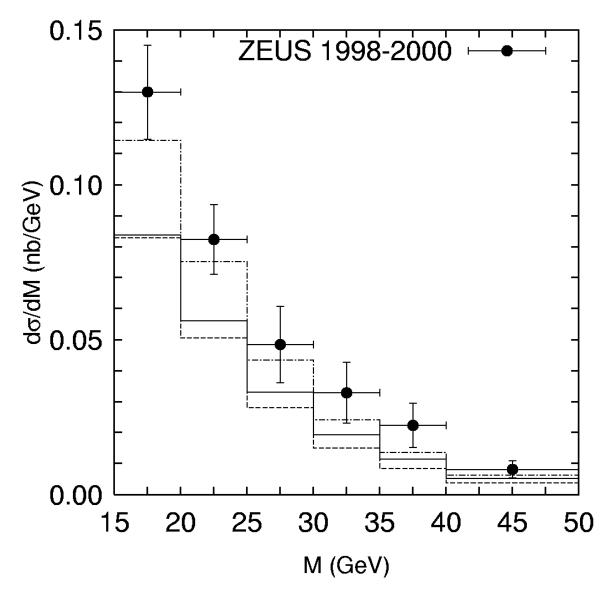


Figure 12: The differential cross section $d\sigma/dM$ for dijets with an associated D^* meson with $p_T^{D^*} > 3 \text{ GeV}, -1.5 < \eta^{D^*} < 1.5$ in the kinematic range $130 < W < 280 \text{ GeV}, Q^2 < 1 \text{ GeV}^2, -1.5 < \eta^{\text{jet}} < 2.4, E_T^{\text{jet}_1} > 7 \text{ GeV}$ and $E_T^{\text{jet}_2} > 6 \text{ GeV}$. The histograms are the same as in Fig. 1. The experimental data are from ZEUS [3].

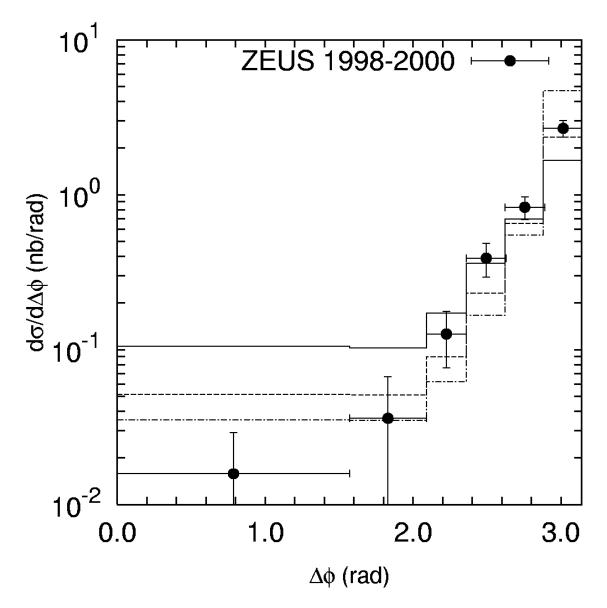


Figure 13: The differential cross section $d\sigma/d\Delta\phi$ for dijets with an associated D^* meson with $p_T^{D^*} > 3 \text{ GeV}, -1.5 < \eta^{D^*} < 1.5$ in the kinematic range $130 < W < 280 \text{ GeV}, Q^2 < 1 \text{ GeV}^2, -1.5 < \eta^{\text{jet}} < 2.4, E_T^{\text{jet}_1} > 7 \text{ GeV}, E_T^{\text{jet}_2} > 6 \text{ GeV}$ and $x_{\gamma}^{\text{obs}} > 0.75$. The histograms are the same as in Fig. 1. The experimental data are from ZEUS [3].

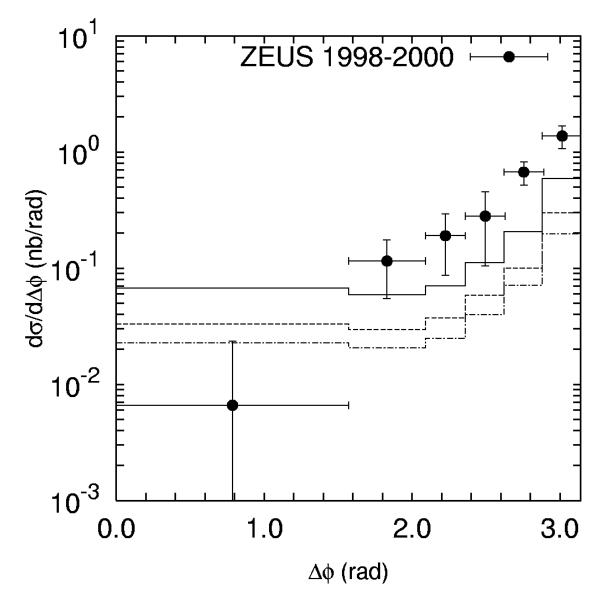


Figure 14: The differential cross section $d\sigma/d\Delta\phi$ for dijets with an associated D^* meson with $p_T^{D^*} > 3 \text{ GeV}, -1.5 < \eta^{D^*} < 1.5$ in the kinematic range $130 < W < 280 \text{ GeV}, Q^2 < 1 \text{ GeV}^2, -1.5 < \eta^{\text{jet}} < 2.4, E_T^{\text{jet}_1} > 7 \text{ GeV}, E_T^{\text{jet}_2} > 6 \text{ GeV}$ and $x_{\gamma}^{\text{obs}} < 0.75$. The histograms are the same as in Fig. 1. The experimental data are from ZEUS [3].

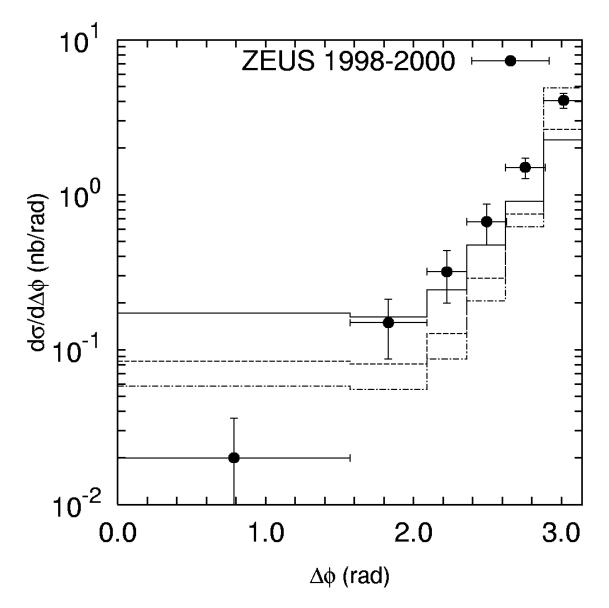


Figure 15: The differential cross section $d\sigma/d\Delta\phi$ for dijets with an associated D^* meson with $p_T^{D^*} > 3 \text{ GeV}, -1.5 < \eta^{D^*} < 1.5$ in the kinematic range $130 < W < 280 \text{ GeV}, Q^2 < 1 \text{ GeV}^2, -1.5 < \eta^{\text{jet}} < 2.4, E_T^{\text{jet}_1} > 7 \text{ GeV}$ and $E_T^{\text{jet}_2} > 6 \text{ GeV}$. The histograms are the same as in Fig. 1. The experimental data are from ZEUS [3].

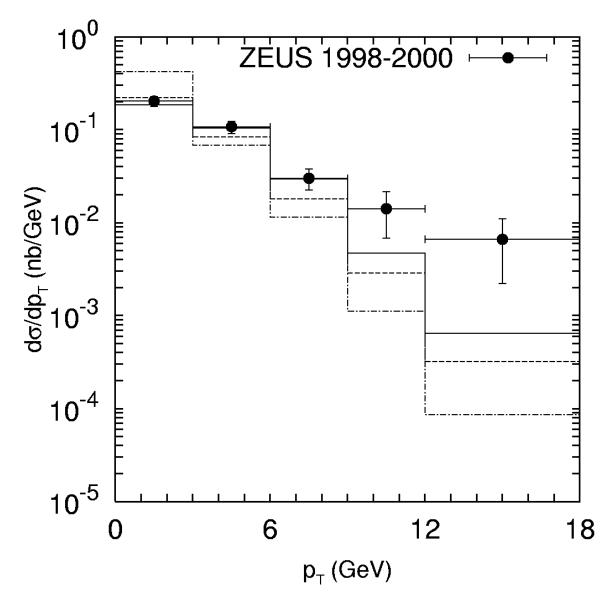


Figure 16: The differential cross section $d\sigma/dp_T$ for dijets with an associated D^* meson with $p_T^{D^*} > 3 \text{ GeV}, -1.5 < \eta^{D^*} < 1.5$ in the kinematic range $130 < W < 280 \text{ GeV}, Q^2 < 1 \text{ GeV}^2, -1.5 < \eta^{\text{jet}} < 2.4, E_T^{\text{jet}_1} > 7 \text{ GeV}, E_T^{\text{jet}_2} > 6 \text{ GeV}$ and $x_{\gamma}^{\text{obs}} > 0.75$. The histograms are the same as in Fig. 1. The experimental data are from ZEUS [3].

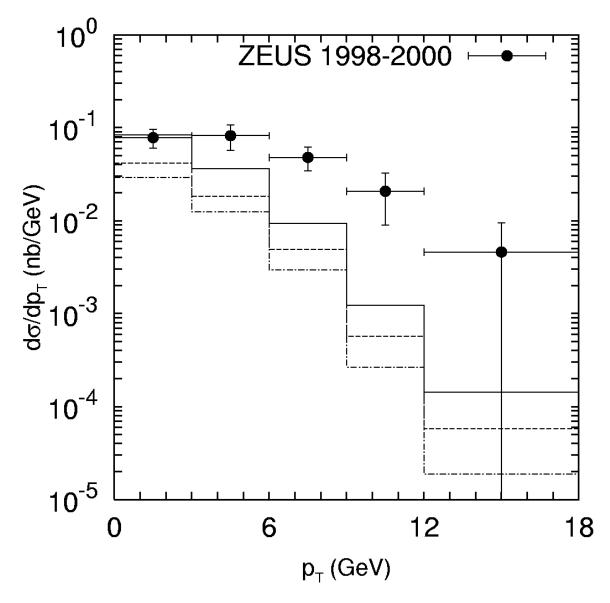


Figure 17: The differential cross section $d\sigma/dp_T$ for dijets with an associated D^* meson with $p_T^{D^*} > 3 \text{ GeV}, -1.5 < \eta^{D^*} < 1.5$ in the kinematic range $130 < W < 280 \text{ GeV}, Q^2 < 1 \text{ GeV}^2, -1.5 < \eta^{\text{jet}} < 2.4, E_T^{\text{jet}_1} > 7 \text{ GeV}, E_T^{\text{jet}_2} > 6 \text{ GeV}$ and $x_{\gamma}^{\text{obs}} < 0.75$. The histograms are the same as in Fig. 1. The experimental data are from ZEUS [3].

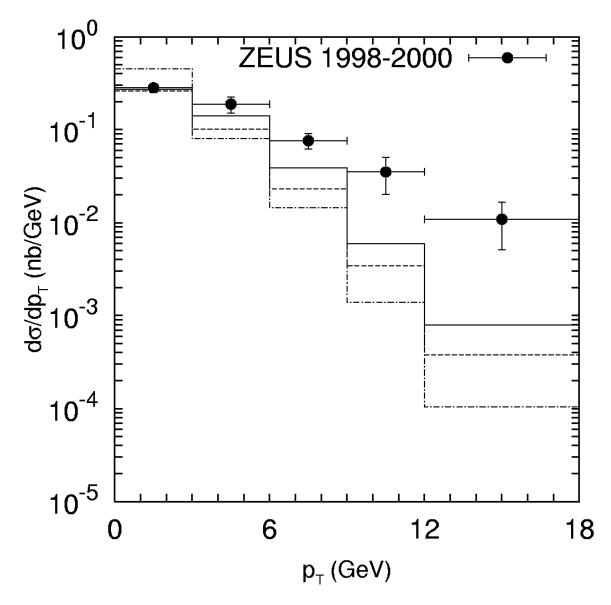


Figure 18: The differential cross section $d\sigma/dp_T$ for dijets with an associated D^* meson with $p_T^{D^*} > 3 \text{ GeV}, -1.5 < \eta^{D^*} < 1.5$ in the kinematic range $130 < W < 280 \text{ GeV}, Q^2 < 1 \text{ GeV}^2, -1.5 < \eta^{\text{jet}} < 2.4, E_T^{\text{jet}_1} > 7 \text{ GeV}$ and $E_T^{\text{jet}_2} > 6 \text{ GeV}$. The histograms are the same as in Fig. 1. The experimental data are from ZEUS [3].