⁸Be Nuclear Data Evaluation

Philip R. Page and Gerald M. Hale¹

Theoretical Division, MS B283, Los Alamos National Laboratory, Los Alamos, NM 87545, USA

Abstract.

An R-matrix analysis of experimental nuclear data on the reactions ${}^4He(\alpha,\alpha), {}^4He(\alpha,p), {}^4He(\alpha,d), {}^7Li(p,\alpha), {}^7Li(p,p), {}^7Li(p,n), {}^7Be(n,p), {}^6Li(d,\alpha), {}^6Li(d,p), {}^6Li(d,n)$ and ${}^6Li(d,d),$ leading to the 8Be intermediate state, has been completed in the last two years. About 4700 data points from 69 experimental references are included. The excitation energy above the 8Be ground state is 25-26 MeV for all reactions except ${}^4He(\alpha,\alpha)$ and ${}^7Be(n,p)$. The data for the reactions ${}^4He(\alpha,\alpha)$ and ${}^6Li(d,d)$ do not fit well, but the other reactions fit with a χ^2 /(point) of less than the overall value of 7.9. Most of the 19 resonances found in the R-matrix analysis correspond to resonances formerly known from experiment. Evaluated integrated ${}^4He(\alpha,p), {}^4He(\alpha,d), {}^7Li(p,\alpha), {}^7Li(p,n), {}^7Be(n,p), {}^6Li(d,\alpha), {}^6Li(d,p)$ and ${}^6Li(d,n)$ reaction cross-sections are presented. Evaluated cross-section and angular dependence files in ENDF format were prepared for the twelve reactions $p^7Li, n^7Be, d^6Li \to \alpha^4He, p^7Li, n^7Be, d^6Li$. Maxwellian averaged temperature-dependent cross-sections in NDI format were prepared for the six reactions ${}^7Li(p,\alpha), {}^7Li(p,n), {}^7Be(n,p), {}^6Li(d,\alpha), {}^6Li(d,p)$ and ${}^6Li(d,n)$.

This analysis of two-body strong reactions leading to the 8Be intermediate state was motivated by large discrepancies between various evaluations.

There are 16 different reactions for which cross-sections have been obtained via this analysis. These are $\alpha^4 He$, $p^7 Li$, $n^7 Be$, $d^6 Li \rightarrow \alpha^4 He$, $p^7 Li$, $n^7 Be$, $d^6 Li$. In addition to unitarity, constraints between reactions are also provided by time-reversal symmetry (i.e. when the initial and final particles are interchanged), and isospin symmetry. For example, no data were entered for ${}^4 He(\alpha,n)$, ${}^7 Li(p,d)$, ${}^7 Be(n,\alpha)$, ${}^7 Be(n,n)$ and ${}^7 Be(n,d)$; and only very low energy data for ${}^7 Be(n,p)$. However, three of these reactions are strongly constrained via their time-reverse reactions $[{}^7 Li(p,d), {}^7 Be(n,d)$ and ${}^7 Be(n,p)]$. Moreover, the other three reactions are constrained by isospin symmetry $[{}^4 He(\alpha,n)$ is constrained by ${}^4 He(\alpha,p)$, ${}^7 Be(n,\alpha)$ by ${}^7 Li(p,n)$].

Integrated, differential and polarization cross-section data were entered for the eleven reactions listed in the abstract. Substantial data were entered for the ${}^4He(\alpha,\alpha)$ and ${}^7Li(p,p)$ reactions, and the least data were entered for the ${}^4He(\alpha,p)$, ${}^4He(\alpha,d)$ and ${}^6Li(d,d)$ reactions. All reactions where data were entered, except ${}^4He(\alpha,\alpha)$ and ${}^7Be(n,p)$, include data up to an excitation energy of 25 – 26 MeV. In the ${}^4He(\alpha,\alpha)$ reaction, data above the maximum α laboratory energy for which data were entered (38.4 MeV) and below the limit of this analy-

sis (52 MeV laboratory energy), are only available as phase shifts [2], and have not been incorporated. For the ${}^{7}Be(n,p)$ reaction no data above the near-threshold data entered were found below the maximum excitation energy of this analysis (26 MeV).

Cross-sections for the seven reactions mentioned in the abstract in the energy range corresponding to the excitation energy of this analysis are shown in Figs. 1-3. The cross-sections are in barns or millibarns, as indicated; the energies are the laboratory energies of the projectile. Only the integrated cross-section data that were entered are indicated. The cross-sections for ${}^{7}Li(p,\alpha)$ and ${}^{6}Li(d,\alpha)$ in the Figs. 2-3 should be divided by 2 to obtain reaction cross-sections, since there are identical final particles. The shape of the ${}^4He(\alpha, p)$ (Fig. 1) reaction is driven by the time-inverse $^{7}Li(p,\alpha)$ (Fig. 2) reaction, which has much more data. Similarly, the shape of the ${}^{4}He(\alpha,d)$ (Fig. 1) reaction is driven by the timeinverse ${}^{6}Li(d,\alpha)$ (Fig. 3) reaction. Also, the shape of the ${}^{6}Li(d,n)$ (Fig. 3) reaction is driven by the ${}^{6}Li(d,p)$ (Fig. 3) reaction: the isospin 0 components of these reactions are related by isospin symmetry. The magnitude and shape of the ${}^{7}Li(p,n)$ cross-section from 3-7 MeV have changed considerably at various stages of the analysis, so that further investigation of this reaction is needed.

REFERENCES

- P.R. Page, "8Be Nuclear Data Evaluation", LA-UR-04-7172, pp. 1-35.
- 2. A.D. Bacher et al., Phys. Rev. Lett. 29, 1331 (1972).

¹ E-mail: prp@lanl.gov, ghale@lanl.gov

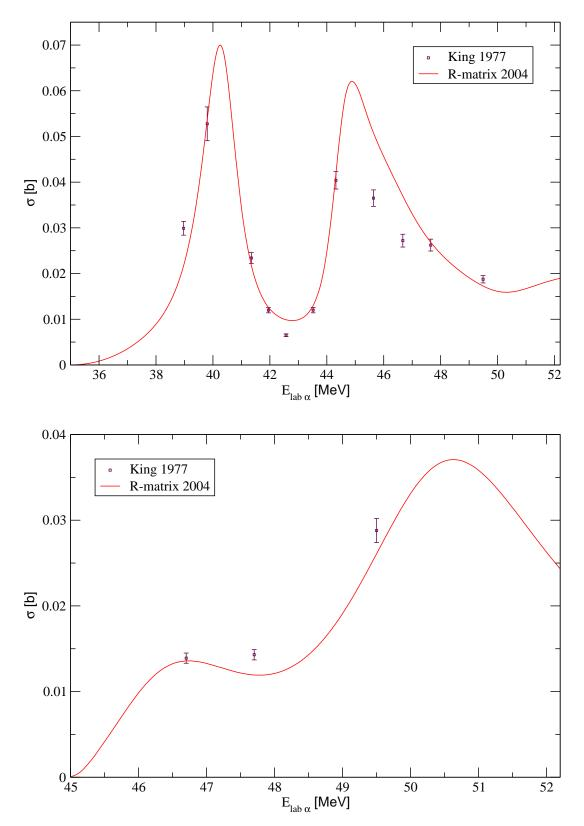


FIGURE 1. From top to bottom: Evaluated 2004 R-matrix cross-sections and experimental data for (a) ${}^4He(\alpha,p)$ and (b) ${}^4He(\alpha,d)$.

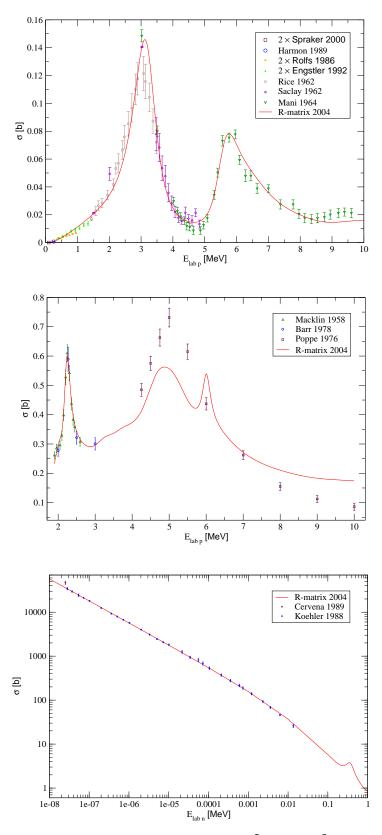


FIGURE 2. From top to bottom: Evaluated cross-sections for (a) $^7Li(p,\alpha)$, (b) $^7Li(p,n)$ and (c) $^7Be(n,p)$.

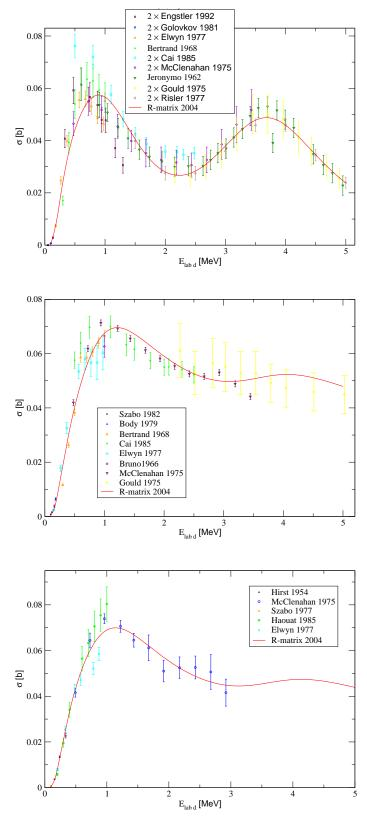


FIGURE 3. From top to bottom: Evaluated cross-sections for (a) $^6Li(d,\alpha)$, (b) $^6Li(d,p)$ and (c) $^6Li(d,n)$.