International Journal of Modern Physics E © World Scientific Publishing Company

Forward- and Mid-Rapidity Jet-like correlations

Fuqiang Wang (for the STAR Collaboration)

Department of Physics, Purdue University
525 Northwestern Avenue, West Lafayette, Indiana 47907, USA
fqwang@purdue.edu

Received (received date) Revised (revised date)

Mid-rapidity azimuthal correlations probe di-jets originating mainly from gluon-gluon hard-scattering. Measurements of such correlations have revealed significant (gluon-)jet modification in central Au+Au collisions. Azimuthal correlations of hadrons at forward rapidity with a mid-rapidity high- p_{\perp} hadron, on the other hand, probe asymmetric partonic scatterings involving large-x quarks and small-x gluons. We present preliminary results from STAR on correlations of charged hadrons at forward rapidity in the forward TPCs (2.7 < $|\eta|$ < 3.9, p_{\perp} < 2 GeV/c) with high- p_{\perp} charged hadrons at mid-rapidity from the main TPC ($|\eta|$ < 1, p_{\perp} > 3 GeV/c) in pp, d+Au, and Au+Au collisions at $\sqrt{s_{NN}} = 200$ GeV. The implications of the results for small-x gluon distributions (Color Glass Condensate formation) and the energy loss of quark jets at forward rapidity in nuclear medium are discussed.

1. Introduction

Jet-like azimuthal correlations have shown significant modifications in central Au+Au collisions at RHIC due to the presence of the hot and dense medium created in these collisions ¹. This constitutes a strong evidence of jet quenching where high energy partons lose energy through interactions with the medium. The inferred medium energy density is sufficiently high that formation of the Quark-Gluon Plasma is plausible ¹.

Most jet-like correlation measurements performed so far are at mid-rapidity where gluon-jets dominate at RHIC energies 1 . Measurements of mid-rapidity jet-like correlation with forward high- p_{\perp} hadrons have been performed for pp and d+Au collisions 2,3 . STAR also has the capability to carry out correlation measurements at forward rapidities using the Forward Time Projection Chambers (FTPCs), which cover the pseudo-rapidity range of $2.7 < |\eta| < 3.9$, with mid-rapidity trigger particles from the main TPC. These correlations should be dominated by quark jets, as discussed below. This paper presents such measurements. They potentially address two problems as follow.

1.1. Jet Quenching at Forward Rapidity

Mid-rapidity jet-correlation measurements have revealed a number of novel phenomena: (i) The away-side jet-like correlation is significantly broadened in central Au+Au collisions. For some kinematic regions, the away-side correlation may even peak away from π (opposite direction to the trigger particle in azimuth) ^{4,5}. (ii) Recent 3-particle azimuthal correlation results from STAR reveal structures consistent with conical emission ⁶. (iii) The near-side jet-like correlation at mid-rapidity is observed to have a long range $\Delta \eta$ correlation, rather flat within the measured range of $|\Delta \eta| \lesssim 1.5$ (the so-called ridge) ⁷. Will these phenomena also be present at forward rapidities? How far does the ridge extend in pseudo-rapidity? These questions may be addressed by jet-like correlation measurements at forward rapidities.

Gluon energy loss in nuclear medium is predicted by Quantum Chromodynamics (QCD) to be stronger than quark's by a factor of 9/4 8. To test the QCD energy loss picture, it is valuable to also have measurements where quark jets dominate, which can be obtained from measurements at forward rapidities. If quarks indeed lose less energy than gluons, one would expect that jet-like correlations at forward rapidities are less modified than at mid-rapidity, where gluon fragmentation dominates. However, the pathlengths through the medium may also be different for jets at forward and mid-rapidity. Detailed calculations incorporating realistic medium denisties and expansion dynamics are likely needed to disentangle these effects.

1.2. The Color Glass Condensate

The mid-rapidity di-jet correlations measured at RHIC stem primarily from hard scatterings of partons of small Bjorken x^{-1} . They are dominated by gluons because at small x gluons far outnumber quarks 9 . On the other hand, a di-jet with one at mid-rapidity and the other at forward rapidity comes from parton scattering of quite different kinematics. While the mid-rapidity jet is still dominated by small-x gluons, the forward jet has to come from a large-x parton in order to be at forward rapidity with balancing p_{\perp} . At large x, valence quarks dominate 9 . Thus, a mid-and forward-rapidity di-jet primarily comes from hard-scattering between a small-x gluon and a large-x quark. For mid-rapidity trigger particle $p_{\perp} > 3$ GeV/c reported here, the initial gluon energy is of the order of 5 GeV, or $x_g \sim 0.05$; that for the quark is of the order $x_q \sim x_q \sinh(\eta) \sim 0.7$, based on leading order estimate.

The asymmetric parton scattering kinematics, coupled with the asymmetric d+Au collisions, provide an opportunity to probe the Color Glass Condensate (CGC) 10 . If the relative number of small-x gluons to large-x quarks in Aunucleus equals to that in deuteron, there will be equal numbers of g(d)+q(Au) and g(Au)+q(d) scatterings. Normalized by the total number of trigger particles (gluon-jets), the jet-like correlation strengths at the d-side and the Au-side will be the same and add up to the correlation strength of per-quark "fragmentation". If, on the other hand, the number of gluons is reduced relative to that of quarks in Au-nucleus, then there will be fewer g(Au)+q(d) than g(d)+q(Au) scatterings.

As a result, the d-side correlation strength will be reduced relative to that at the Au-side. Such a reduction would be a signature of CGC.

2. Analysis and Systematic Uncertainties

The two main detectors used in this analysis are the STAR's main TPC ¹¹ and the FTPCs ¹². The analysis selects high- p_{\perp} trigger particles, $3 < p_{\perp}^{\text{trig}} < 10 \text{ GeV}/c$, from the main TPC within $|\eta^{\text{trig}}| < 1$, and correlates them with charged particles measured in the FTPCs within 2.7 $< |\eta| < 3.9$. The p_{\perp} cut for the associated particles is $0.2 < p_{\perp} < 2 \text{ GeV}/c$, where the upper cut is dictated by the relatively poor momentum resolution of the FTPCs. This also prevents us from selecting high- p_{\perp} trigger particles from the FTPCs.

The combinatorial background is obtained from event-mixing. The elliptic flow modulation for Au+Au collisions, $2v_2^{\rm trig}(p_\perp^{\rm trig})v_2(p_\perp)\cos(2\Delta\phi)$, is added in pairwise during event-mixing. The trigger particle elliptic flow $v_2^{\rm trig}$ is taken to be the average from the modified reaction plane and the 4-particle cumulant methods, and the range of the two is used as an estimate of the systematic uncertainty, as in ⁴. The associated particle v_2 is measured for 20-70% Au+Au collisions in the FTPCs by several methods 13 . In this analysis the two-particle cumulant $v_2\{2\}$ is used and parameterized as $v_2(\eta, p_\perp) = 0.0716 (1 - \exp[-(p_\perp/0.50)^{1.81}]) \times 2.29 \exp[-(\eta/2.51)^2/2]$. The centrality dependence of the FTPC v_2 is parameterized using preliminary STAR results. The FTPC v_2 results obtained from different methods are in good agreement ¹³. However, as a conservative estimate the same relative systematic uncertainty as at mid-rapidity is applied on the FTPC v_2 .

The results reported here have been corrected for tracking efficiency and acceptance of associated particles, and normalized per trigger particle. Besides v_2 , the other major source of systematic uncertainty comes from background normalization which is described in section 3. An additional overall systematic uncertainty of 10% is estimated due to efficiency and acceptance corrections.

3. Results and Discussions

We first present and compare the forward-rapidity jet-like correlation results from pp and d+Au collisions at $\sqrt{s_{_{NN}}}=200$ GeV. The d+Au results potentially probe the CGC. We then compare these results to Au+Au collisions at $\sqrt{s_{NN}} = 200$ GeV. The question to address by this comparison is whether or not the energy loss and the jet quenching picture differ between mid- and forward rapidities. The results have been presented previously by STAR ¹⁴.

3.1. Results from pp and d+Au

Figure 1 shows the azimuthal correlations in minimum bias pp and d+Au collisions. The positive (d-side) and negative (Au-side) pseudo-rapidity results are presented separately for d+Au collisions; the two η regions are averaged for pp. The combinatorial background is normalized to the signal in the near-side region of $|\Delta \phi| < 1$

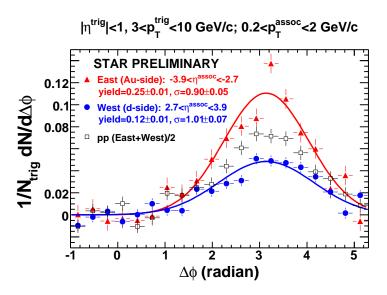


Fig. 1. (color online) Azimuthal correlations in d+Au collisions at $\sqrt{s_{NN}}=200$ GeV, separately for the d-side (blue circles) and the Au-side (red triangles), and that averaged over positive and negative pseudo-rapidities in pp collisions (open squares). The subtracted backgrounds are obtained from event mixing and normalized to the signal in the entire near-side region of $|\Delta \phi| < 1$. The curves are Gaussian fits to the d+Au data.

where no correlation signals are expected. (The near-side correlation is contained in the vicinity of the trigger particle which is restricted at mid-rapidity in the main TPC.) While the correlation shapes are the same, the correlation strength at the d-side is about a factor of 2 smaller than that at the Au-side. The pp data is approximately equal to the average of the d- and Au-side correlation strengths. This is expected as the sum of the correlation strengths, to first order, should be equal to that from a single quark fragmentation as discussed above. Our measured reduction in the d-side correlation strength is in qualitative agreement with the observed high- p_{\perp} suppression in particle production at forward rapidity by BRAHMS ¹⁵.

It is well known that parton distributions in bound nucleons are different from the ones in free nucleons, so some reduction in the correlation strength at the d-side may be expected if the small-x gluons in Au are suppressed due to shadowing. However, gluons at $x \sim 0.05$ are in the anti-shadowing region according to EKS98 ¹⁶ – they are more abundant in heavy nuclei than in free nucleons by about 15%, rather scale-independent. Moreover, the quark distribution at large x is suppressed in nuclei, the so-called EMC effect ¹⁷; the suppression is maximal (about 20%) at $x \sim 0.7$. Both the gluon anti-shadowing and the EMC effect should make the relative number of small-x gluons to large-x quarks larger in heavy nuclei than in free nucleons, the opposite of the observed reduction of the d-side correlation strength. CGC calculcations, on the other hand, predict a suppression of the gluon

density in nuclei at small- x^{10} . The observed reduction of the d-side correlation strength is in qualitative agreement with such a suppression, and is also in line with the mid-rapidity correlation measurement with a forward π^0 by STAR ². However, we note that the forward quark from the deuteron may suffer energy degradation (nucleon rapidity shift) traversing the Au-nucleus thickness before striking a gluon from the Au-nucleus. This could also reduce the d-side jet-like correlation strength, whose magnitude, however, needs theoretical investigation.

3.2. Results from Au+Au

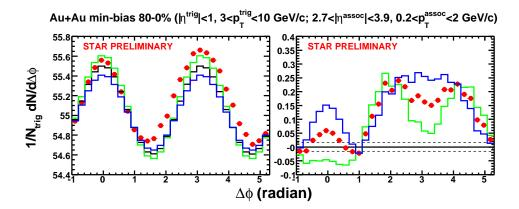


Fig. 2. (color online) Raw (left panel) and background-subtracted (right panel) azimuthal correlations in minimum bias Au+Au collisions at $\sqrt{s_{NN}} = 200$ GeV. The histograms in the left panel are flow-modulated combinatorial background normalized to the signal within $0.8 < |\Delta\phi| < 1.2$ (black) and the corresponding systematic uncertainties (blue and green) due to elliptic flow. The histograms in the right panel are the systematic uncertainties on the correlation result due to elliptic flow, and the dashed lines indicate those due to background normalization.

Figure 2 shows the azimuthal correlation results in minimum bias Au+Au collisions (about 80% of the total geometrical cross-section). The raw correlation is shown in the left panel together with the combinatorial background. The background-subtracted result is shown in the right panel. The background is normalized to the signal within the normalization range of $0.8 < |\Delta \phi| < 1.2$ by the Zero Yield At 1 (ZYA1) method ^{4,18}, where the minimum correlation signal is found. The systematic uncertainty on the background normalization is estimated by varying the size of the normalization range around $\Delta \phi = 1$. We do not normalize the background to the entire near-side region as for pp and d+Au because the near-side correlation in Au+Au may not be zero a priori; the $\Delta \eta$ ridge observed at mid-rapidity 7 could extend to forward rapidities. As seen from the right panel of Fig. 2, the near-side correlation for $0.2 < p_{\perp} < 2 \text{ GeV}/c$ in minimum bias data is

consistent with zero within the systematic uncertainties.

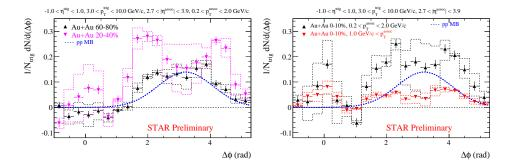


Fig. 3. (color online) Left panel: correlation functions in 60-80% and 20-40% Au+Au collisions at 200 GeV/c. Right panel: correlation functions for two associated momentum ranges in 0-10% Au+Au collisions at 200 GeV/c. The dashed smooth curve represents a fit to the correlation function in pp collisions at $\sqrt{s_{NN}}=200$ GeV/c.

Figure 3 shows the azimuthal correlations for 60-80% and 20-40% (left panel) and for 0-10% (right panel) Au+Au collisions. Results for two associated p_{\perp} ranges are shown for the 0-10% Au+Au data. The near-side correlations for $0.2 < p_{\perp} < 2~{\rm GeV}/c$ are consistent with zero within the systematic uncertainties. However, the central data at high associated p_{\perp} , with the reduced systematic uncertainty, are suggestive of non-zero correlation on the near-side. This result indicates that long range $\Delta \eta$ correlations, first observed in $|\Delta \eta| \lesssim 1.5^{-7}$, may extend out to $\Delta \eta \sim 4$ in the FTPCs.

The away-side correlation shapes in Au+Au collisions are significantly broadened relative to pp and d+Au collisions as shown in Fig. 3. The broadening is present for each centrality and is similar to mid-rapidity measurements. Given the present systematic uncertainties, the away-side correlation is consistent with either a flat or a double-peaked distribution. However, the observed broadness of the away-side correlation is robust and suggests that the medium modification to jet-like correlations is as strong at forward rapidity as at mid-rapidity.

Figure 4 compares the shapes of the azimuthal correlations at mid- and forward rapidities. The near-side correlations are different because the near-side correlation centers around the trigger particle which is at mid-rapidity in the main TPC and should be naively absent from forward rapidities (except for possibly the ridge). The away-side correlations are remarkably similar between mid- and forward rapidities. One should note that the individual correlation functions have large systematic uncertainties, but these uncertainties (mainly due to flow) are strongly correlated. Therefore, while the particular shape is subject to a large uncertainty, the comparison between the shapes is rather robust. The broadening and flattening of the away-side shape indicates that partons at forward rapidity suffer strong interactions with the medium. The similarity of the away-side shapes at mid- and forward




Fig. 4. (color online) Azimuthal correlations at forward rapidities (red) compared to those at mid-rapidity (blue) in d+Au (left panel), 80-60% peripheral Au+Au (middle panel), and top 10% central Au+Au collisions (right panel). The trigger particles are within $3 < p_{\perp}^{\rm trig} < 4~{\rm GeV}/c$ and $|\eta^{\rm trig}| < 1$, and the associated particles are within $0.2 < p_{\perp} < 2~{\rm GeV}/c$ for forward rapidities $2.7 < |\eta| < 3.9$ and $0.2 < p_{\perp} < 3~{\rm GeV}/c$ for mid-rapidity $|\eta| < 1$. The mid-rapidity results are scaled to facilitate comparison of the correlation shapes. Dashed lines represent systematic uncertainties of the Au+Au data.

rapidity is rather striking, given the different multiplicity (medium density) and geometry (path length). This could imply a number of scenarios: (1) the energy loss is so large that the partons lose almost all their energy and the different energy loss rates for gluons and quarks are insignificant; (2) the forward-rapidity partons (mostly quarks) traverse more matter (longitudinally) than the mid-rapidity partons (mostly gluons), almost perfectly cancelling the difference in their energy loss rates; and (3) the physics may just be the same between gluon- and quark-jets and between mid- and forward rapidities. Futher studies are needed in order to discriminate these different scenarios. Experimentally, for instance, Cu+Cu collisions and more peripheral Au+Au data may shed more light on (1) and moving to other forward rapidities may give insight into (2). Theoretically, calculations of parton energy loss and the resulting angular correlations at both mid- and forward-rapididity will be essential to disentangle the underlying physics processes.

4. Conclusions

We have presented jet-like azimuthal correlations of charged hadrons at forward rapidities (2.7 < $|\eta|$ < 3.9, p_{\perp} < 2 GeV/c) measured by the STAR FTPCs with high- p_{\perp} charged trigger particles at mid-rapidity ($|\eta|$ < 1, p_{\perp} > 3 GeV/c) measured by the main TPC. Preliminary results are reported for pp, d+Au, and Au+Au collisions at $\sqrt{s_{_{NN}}} = 200$ GeV.

Near-side correlations are absent from pp and d+Au collisions. Near-side correlations in Au+Au collisions are consistent with zero within the systematic uncertainties for $0.2 < p_{\perp} < 2~{\rm GeV}/c$. However, the high associated p_{\perp} data $(p_{\perp} > 1~{\rm GeV}/c)$ in central Au+Au collisions suggest a finite near-side correlation, which may indicate the presence of long range $\Delta \eta$ correlations at forward rapidities.

Away-side jet-like correlation signals are observed at forward rapidities. While

the correlation shapes are similar, the correlation strength at the d-side is a factor of 2 smaller than that at the Au-side in d+Au collisions, and the pp result is approximately equal to the average of the two. The gluon anti-shadowing and the EMC effect would yield an enhanced d-side correlation. The data are in qualitative agreement with small-x gluon suppression in the Au-nucleus by the Color Glass Condensate. Quantitative calculations of the Color Glass Condensate and possibly other physics mechanisms, such as energy degrading of the incoming deuteron from multiple scatterings in the Au-nucleus, are needed in order to further our understanding.

The away-side correlation in Au+Au collisions at forward rapidities broadens with centrality. The correlation shapes are similar to those at mid-rapidity. The similarity suggests a similar energy loss picture at mid- and forward rapidities. The underlying physics mechanisms require further investigations.

References

- J. Adams et al. (STAR Collaboration), Nucl. Phys. A757 (2005) 102; K. Adcox et al. (PHENIX Collaboration), Nucl. Phys. A757 (2005) 184.
- 2. J. Adams et al. (STAR Collaboration), nucl-ex/0602011.
- 3. S.S. Adler et al. (PHENIX Collaboration), Phys. Rev. Lett. 96 (2006) 222301.
- 4. J. Adams et al. (STAR Collaboration), Phys. Rev. Lett. 95 (2005) 152301.
- F. Wang (STAR Collaboration), J. Phys. Conf. Ser. 27 (2005) 32 [nucl-ex/0508021];
 J.G. Ulery (STAR Collaboration), Nucl. Phys. A774 (2006) 581 [nucl-ex/0510055];
 S.S Adler et al. (PHENIX Collaboration), Phys. Rev. Lett. 97 (2006) 052301;
 M.J. Horner (STAR Collaboration), arXiv:nucl-ex/0701069.
- J.G. Ulery, Nucl. Phys. A783 (2007) 511, arXiv:nucl-ex/0609047. J.G. Ulery (STAR Collaboration), Quark Matter 2006 poster proceedings.
- 7. J. Putschke (STAR Collaboration), arXiv:nucl-ex/0701074.
- 8. R. Baier, D. Schiff, B.G. Zakharov, Annu. Rev. Nucl. Part. Sci. 50 (2000) 37.
- 9. H.L. Lai et al., Eur. Phys. J. C 12 (2000) 375.
- L.V. Gribov, E.M. Levin and M.G. Ryskin, Phys. Rep. 100 (1983) 1; D. Kharzeev, E. Levin and L. McLerran, Nucl. Phys. A748 (2005) 627.
- 11. M. Anderson et al., Nucl. Instrum. Meth. A499 (2003) 659.
- 12. K.H. Ackermann et al., Nucl. Instrum. Meth. A499 (2003), 713.
- J. Adams et al. (STAR Collaboration), Phys. Rev. C 72 (2005) 014904.
- F. Wang (STAR Collaboration), Nucl. Phys. A783 (2007) 157, arXiv:nucl-ex/0610011. L. Molnar (STAR Collaboration), arXiv:nucl-ex/0701061.
- 15. I. Arsene et al. (BRAHMS Collaboration), Phys. Rev. Lett. 93 (2004) 242303.
- 16. K.J. Eskola, V.J. Kolhinen and P.V. Russkanen, Nucl. Phys. B 535 (1998) 351.
- J.J. Aubert et al., Phys. Lett. B 123 (1983) 275; J. Gomez et al., Phys. Rev. D 49 (1994) 4348.
- 18. J.G. Ulery and F. Wang, arXiv:nucl-ex/0609016.