Nonperturbative Effects and the Large–Order Behavior of Matrix Models and Topological Strings

Marcos Mariño¹, Ricardo Schiappa¹ and Marlene Weiss^{1,2}

¹ Theory Division, Department of Physics, CERN, CH-1211 Genève 23, Switzerland

²ITP, ETH Zürich, CH-8093 Zürich, Switzerland

marcos@mail.cern.ch, ricardos@mail.cern.ch, marlene.weiss@cern.ch

ABSTRACT: This work addresses nonperturbative effects in both matrix models and topological strings, and their relation with the large–order behavior of perturbation theory. We study instanton configurations in generic one–cut matrix models, obtaining explicit results for the one–instanton amplitude at both one and two loops. The holographic description of topological strings in terms of matrix models implies that our nonperturbative results also apply to topological strings on toric Calabi–Yau manifolds. This yields very precise predictions for the large–order behavior of the perturbative genus expansion, both in conventional matrix models and in topological string theory. We test these predictions in detail in various examples, including the quartic matrix model, topological strings on the local curve, and Hurwitz theory. In all these cases we provide extensive numerical checks which heavily support our nonperturbative analytical results. Moreover, since all these models have a critical point describing two–dimensional gravity, we also obtain in this way the large–order asymptotics of the relevant solution to the Painlevé I equation, including corrections in inverse genus. From a mathematical point of view, our results predict the large–genus asymptotics of simple Hurwitz numbers and of local Gromov–Witten invariants.

KEYWORDS: Instantons, Large–Order Behavior, Matrix Models, Topological Strings.

Contents

1.	Introduction	2
2.	Instantons and Large–Order Behavior	4
	2.1 Field Theory Models	4
	2.2 The $1/N$ Expansion and String Theory	7
	2.3 Numerical Methods and Richardson Transforms	8
3.	Instanton Calculus in Matrix Models	9
	3.1 Preliminary Results on Matrix Models	9
	3.2 The One–Instanton Sector of the Matrix Model	13
4.	Application I: Quartic Matrix Model and 2d Gravity	19
	4.1 The Quartic Matrix Model	20
	4.2 Instanton Effects and Large–Order Behavior	22
	4.3 2d Gravity and the Painlevé I Equation	23
5.	Application II: Topological Strings on Local Curves	27
	5.1 Topological Strings and Matrix Models	27
	5.2 Topological Strings on Local Curves	28
	5.3 Instanton Effects and Large–Order Behavior	30
	5.4 Spacetime Interpretation of the Instanton Effects	32
6.	Application III: Hurwitz Theory	34
	6.1 Hurwitz Theory	35
	6.2 Instanton Effects and Large–Order Behavior	37
7.	Conclusions and Outlook	39
A.	Explicit Higher–Genus Formulae	43
	A.1 Quartic Matrix Model	43
	A.2 Hurwitz Theory	45

1. Introduction

A well-known result in field theory states that the 1/N expansion of gauge theories has nonperturbative corrections which behave as e^{-N} [1, 2]. Physically, these corrections are due to instantons in the collective field theory which describes the large N limit. In cases where the gauge theory has a string theory dual, they typically correspond to D-brane instanton effects. Based on rather general field theoretic arguments, one should expect that these e^{-N} effects are further related to the large-order behavior of the 1/N expansion, as is familiar in standard perturbation theory [3].

Perhaps the simplest class of large N gauge theories with string theory duals are matrix models. In spite of their apparent simplicity, matrix models hide a great deal of nontrivial information, as there are two different classes of string theories which can be described with these models. The first class of examples are the so-called noncritical or minimal string theories, defined as two-dimensional gravity coupled to conformal matter with central charge c < 1. To be precise, these theories are described by matrix models in the double-scaling limit, *i.e.*, near critical points (see [4] for an excellent review). The second class of examples which are described by matrix models are topological strings: as it was shown in [5], the genus expansion of the topological B-model, on certain noncompact Calabi-Yau (CY) backgrounds, is described by the 1/N expansion of a certain type of matrix models. Furthermore, it has been recently shown that the mirrors of toric manifolds can also be holographically described via matrix model technology [6, 7]. In this set of examples there is no need to go near a critical point in order to have a string dual; a generic CY background is here described by a matrix model off-criticality, whose couplings precisely correspond to the moduli of the CY in question. If one further tunes the matrix model couplings to a critical point, the matrix model will describe a particular CY background at, say, a given fixed value of the Kähler parameter.

One of the main goals in our present work is to understand nonperturbative phenomena. as described by instantons, in both matrix models and topological strings (where, in the latter, we always have in mind their dual gauge theoretic description via matrix models). For the case of matrix models, the instanton configurations in the 1/N expansion have been identified long ago in terms of eigenvalue tunneling [2, 8, 9], and they have been studied in great detail in the double-scaling limit. In [8, 9], David considered the action of an instanton configuration, which is obtained by analyzing the tunneling of a single matrix eigenvalue across the unstable effective potential—in this context this corresponds to a one-instanton effect; tunneling of several eigenvalues would correspond to multi-instanton effects. David explicitly showed that, near the critical point, this one-instanton action precisely agrees with the large-genus behavior of the free energy, which is in turn obtained from the matrix model in the double-scaling limit, via a solution to the so-called string equation. In the dual string theory, these effects were later identified as D-instanton effects [10, 11] due to the so-called ZZ branes [12], and it was shown in [10, 13] that a direct D-brane calculation reproduces the instanton action obtained from the double-scaled matrix model. This line of research thus made precise the connection between D-instantons in string theory and eigenvalue tunneling in the matrix model dual.

Quantum fluctuations around this one-instanton configuration, again restricted to the doublescaling limit, were further analyzed in [14], and more recently in [15, 16], but the connection to the large-order behavior of perturbation theory was never explicitly addressed in any of those papers. In fact, it is surprising that to this date there has been no detailed study of instanton configurations in the matrix model *per se*, *i.e.*, off-criticality, nor of their connection to the largeorder behavior of the 1/N expansion. In [15, 16] a general setting for this study was presented but, unfortunately, the results of these papers, albeit written in terms of general matrix model data, are incorrect once we move away from the critical point.

In this paper, we study in detail the perturbative expansion around a one-instanton configuration in a generic, one-cut matrix model. In particular, we shall give explicit formulae for both the one and two-loop contributions, and we shall write them in terms of geometric data which only depend on the spectral curve associated to the matrix model. This is a critical aspect of our analysis as it makes it possible to apply our results, not only in the realm of conventional one-cut matrix models, but also to more general theories which are defined by geometric constructions based on a spectral curve, as in [17]. In particular, and of special interest to us, this is the case of topological strings on certain toric backgrounds [6], and our general formulae make it possible to compute instanton effects in these models as well.

Indeed, an important motivation for this paper is to use the dual matrix model description of topological strings on local CY manifolds as a *nonperturbative definition*, which then makes it possible to compute instanton effects in these theories for the first time. This is very similar to the nonperturbative holographic definition of noncritical string theories by double–scaled matrix models. By using this description, we deduce that the nonperturbative completion of the topological string theories considered in this paper includes an infinite number of nontrivial topological sectors, corresponding to the different instanton sectors of the matrix model. Geometrically, we interpret these nonperturbative effects as due to domain walls interpolating between D–brane configurations, as it had already been anticipated in [5].

A rather important aspect of all our nonperturbative computations is that they are *testable* via their connection to the large–order behavior of perturbation theory. Since we compute instanton effects up to (and including) two loops, we can determine the large–order behavior of the genus g free energy up to (and including) the 1/g correction. There are various examples where one can compute the 1/N expansion to high order, and by making use of standard numerical techniques which extract the asymptotic behavior of a perturbative series, we find an impressive agreement between the large–order numerical data and our theoretical instanton predictions. We will analyze in detail two types of examples. The first example concerns the standard hermitian quartic matrix model, studied for example in [18]. The second class of examples deals with topological string theory on local curves, which was extensively studied in [19, 6]. We shall confirm and improve the predictions of [6] about the large–order behavior of these models, and we will also consider a special limit of topological strings on local curves which describes simple Hurwitz numbers (studied in [20]). All of these models have a critical point, describing pure 2d gravity, which is controlled by the Painlevé I equation, and we shall further derive improved results for the large–order behavior of its free energies, refining in this way the results of [21, 22].

Mathematically, our results are highly nontrivial predictions for the asymptotics of the 1/N expansion of a one-cut matrix model, and they provide some clues concerning the analytic structure of the total free energy of topological string theory, as a function of the string coupling constant. In the case of topological strings, our tests of large-order behavior provide a further check of the conjecture in [6], as well as new conjectures about asymptotic properties of enumerative invariants that have not been explored so far.

This paper is organized as follows. We begin in section 2 by presenting a short review of instanton effects and their connection to the large–order behavior of perturbation theory. We review a simple quantum mechanical example and further provide an extension of the main ideas to the 1/N expansion and string theory. These ideas are then explicitly applied in the analysis of one–instanton effects in matrix models in section 3. Here, we shall follow the general strategy put forward in [15, 16], but we shall both simplify and considerably improve their results. In

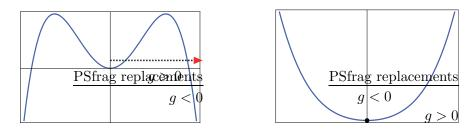


Figure 1: The potential for the quartic anharmonic oscillator. When g > 0 the theory has an unstable vacuum at the origin, which decays via instanton tunneling. This vacuum gets stabilized when g < 0.

particular, we shall present complete formulae for both the one-loop and the two-loop corrections around the one-instanton configuration, in generic one-cut matrix models. Applications of these results are then considered, starting in section 4 where we consider the quartic matrix model both off-criticality and in the double-scaling limit where it becomes pure 2d gravity. We further present numerical tests of the predictions given by the instanton calculation, by analyzing the large-order behavior of both the quartic matrix model and the Painlevé I equation. We then proceed to consider applications in topological string theory. In section 5 we shall consider topological string theories on local curves, verifying and extending the predictions of [6], and we shall discuss the spacetime interpretation of the instanton effects in terms of domain walls. Then, in section 6, we analyze in detail the large-order behavior of the generating functionals for simple Hurwitz numbers as a further example of our formalism. In all cases, we find impressive agreement between theoretical and numerical results. A concluding section presents a list of open problems raised by our work. Finally, we also collect some explicit formulae for the free energies of both the quartic matrix model and Hurwitz theory, at high genera, in an appendix.

2. Instantons and Large–Order Behavior

In this section we shall review the connection between instantons and the large–order behavior of perturbation theory. Good references on this subject include [3, 23, 24, 25].

2.1 Field Theory Models

Let us start by considering a quantum mechanical or field theoretic model which depends on a coupling constant, g, in such a way that for g > 0 the theory has an unstable vacuum and that this vacuum gets stabilized for g < 0. A simple example of such a situation is the familiar quartic anharmonic oscillator with potential

$$V = \frac{1}{2}x^2 - gx^4.$$
 (2.1)

Due to the instability, there will be instanton solutions (sometimes called *bounces* in this context) which mediate the decay of the false vacuum. This is illustrated in Fig. 1. As one analytically continues the coupling constant to the full complex plane, one finds that the partition function will have a branch cut along the real, positive g axis, with a discontinuity which is purely imaginary. In particular, one may write for the full partition function [26]

$$Z(g \pm i\epsilon) = Z^{(0)}(g) \pm \frac{1}{2} \operatorname{disc} Z(g), \qquad (2.2)$$

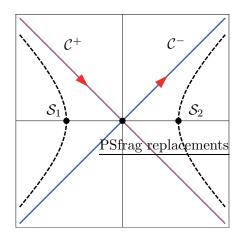


Figure 2: The complex plane for the functional integration. Here, C^+ and C^- are the rotated contours one needs to consider for g > 0. Their sum may be evaluated by the contribution of the saddle–point at the origin. Their difference is evaluated by the contribution of the sub–leading saddle–points, here denoted as S_1 and S_2 .

defining both $Z^{(0)}$ and the discontinuity across the branch cut disc $Z(q) = Z(q + i\epsilon) - Z(q - i\epsilon)$. A careful analysis of the physics of this problem, in the particular example of the anharmonic oscillator [26, 27, 23], shows that $Z^{(0)}$ is given by the path integral around the perturbative vacuum (or zero-instanton configuration), while the leading contribution to disc Z(q) turns out to be given by the path integral calculated around the one-instanton configuration, which we shall denote by $Z^{(1)}(q)$. Let us be slightly more precise on this point. If we want the partition function to remain meaningful, as one performs the analytical continuation in the coupling constant from the stable to the unstable case, it is required that the contour of integration is also rotated, in a compensating way [26] (e.g., in the quartic oscillator as one continues -g to $-g \exp(\pm i\pi)$ one must rotate x to $x \exp(\mp i\pi/4)$). The rotated integration contours are illustrated in Fig. 2. What the analysis in [26, 27, 23] shows is that $Z^{(0)}$ is computed as the integral over the sum of both contours, $\mathcal{C}^+ + \mathcal{C}^-$. In particular, if one is to compute the path integral in a saddle-point approximation, the contribution to $Z^{(0)}$ arises from the saddle-point at the origin. On the other hand, the discontinuity disc Z(q) is computed on the *difference* of the two rotated contours, $\mathcal{C}^+ - \mathcal{C}^-$. This immediately implies that the saddle-point at the origin cancels, between the two contours. One thus needs to consider the sub-leading saddle-points, which correspond to the one-instanton configuration. These sub-leading saddle-point contributions are also illustrated in Fig. 2. In particular, notice that

$$Z^{(1)}(g) \sim e^{-1/g}$$
 (2.3)

and it is exponentially suppressed for small g as compared to $Z^{(0)}$. This is exactly as one should expect from the discussion above. If we now consider the free energy, defined by $F = \log Z$, we similarly have

$$F(g \pm i\epsilon) = F^{(0)}(g) \pm \frac{1}{2} \text{disc} F(g),$$
 (2.4)

where $F^{(0)}(g) = \log Z^{(0)}(g)$ and

disc
$$F(g) \equiv F^{(1)}(g) = \log \frac{Z(g + i\epsilon)}{Z(g - i\epsilon)} = \frac{Z^{(1)}(g)}{Z^{(0)}(g)} + \cdots,$$
 (2.5)

at leading order in $e^{-1/g}$. The zero–instanton sector has a perturbative expansion around g = 0 given by

$$F^{(0)}(g) = \sum_{k=0}^{+\infty} a_k g^k, \qquad (2.6)$$

while the contribution from the one–instanton sector to the discontinuity disc F(g) turns out to have an expansion of the form

$$F^{(1)}(g) = ig^{-b-1}e^{-A/g}\sum_{n=0}^{+\infty} c_n g^n.$$
 (2.7)

In this equation, A is the action of the single instanton, b is a characteristic exponent, and c_n is the (n + 1)-loop contribution around the instanton configuration.

If one now assumes analyticity of F(g) in the *g*-plane, except for the branch cut along the positive real axis which we alluded to before, as well as some suitable conditions on the $g \to \infty$ behavior, one can deduce the following relation between the coefficients of the perturbative expansion around the zero-instanton sector and the discontinuity across the cut

$$a_k = \frac{1}{2\pi i} \int_0^\infty dz \, \frac{F^{(1)}(z)}{z^k}.$$
(2.8)

Plugging the expansion for $F^{(1)}(2.7)$ in the above formula (2.8) we find an asymptotic expansion for large k,

$$a_k \sim \frac{1}{2\pi} \sum_{n=0}^{+\infty} c_n A^{-k-b+n} \Gamma(k+b-n).$$
 (2.9)

This can be equivalently written as

$$a_k \sim \frac{A^{-b-k}}{2\pi} \Gamma(k+b) \left[c_0 + \frac{c_1 A}{k+b-1} + \frac{c_2 A^2}{(k+b-2)(k+b-1)} + \cdots \right].$$
 (2.10)

What one learns from this analysis is that the computation of the one-instanton partition function, at one-loop, determines the leading order of the asymptotic expansion for the perturbative coefficients of the zero-instanton partition function, while higher-loop corrections yield the 1/kcorrections. This relation between a nonperturbative instanton computation and the large-order behavior of perturbation theory was first implemented by Bender and Wu in the case of the quartic anharmonic oscillator in quantum mechanics [28]. They used the WKB method in order to perform a two-loop computation around the bounce, and thus obtain precise numerical values for c_0 and c_1 . Furthermore, they performed accurate numerical tests of their prediction (2.8) for the large-order behavior of the a_k coefficients. Their results were later reproduced in path integral language [26].

In this quantum mechanical example the analyticity conditions for the free energy can be justified rigorously (see [29] for a review). In more general situations (such as in quantum field theory) one cannot justify these same assumptions; however the relation (2.8) can be tested in a number of examples with surprising numerical precision (see, *e.g.*, [23, 24] for a review of these tests).

2.2 The 1/N Expansion and String Theory

The existence of a connection between instantons and large-order behavior has also been addressed in the context of the 1/N expansion; for example in [30] where one considers vector models in low dimension. In the case of matrix models and their double-scaling limit, such a connection was used in [8, 9, 21] in order to infer on the large-order behavior of pure 2d gravity, by computing the instanton action directly in the matrix model (see [4] for a review). However, precise tests at one-loop or higher (the c_n coefficients in the expressions above) have not been performed to date, and we shall fill such a gap in the present work. In order to proceed to looplevel, one first needs a generalization of both the dispersion relation (2.8) and the expression for the perturbation theory asymptotics (2.9), to the present setting.

We shall proceed in a heuristic way. Let us first consider the perturbative series in the zero–instanton sector of a closed string theory or its matrix model dual,

$$F^{(0)}(g_s) = \sum_{g=0}^{+\infty} F_g(t) \, g_s^{2g-2}.$$
(2.11)

In this equation the sum is over all genera, g_s is the string coupling constant and t is the 't Hooft coupling $t = g_s N$ in the context of matrix models, or a geometric modulus in string theory. Observe that while in the previous case of the anharmonic oscillator one wanted to study the asymptotics of a standard numerical series, one now wants to address the asymptotics of a series of functions, naturally enlarging the complexity of the problem [30]. In order to have a perturbative series with standard structure, we shall consider instead

$$\mathcal{F}(g_s) = g_s^2 F(g_s). \tag{2.12}$$

In this case, the one-instanton path integral yields a series of the form

$$\mathcal{F}^{(1)}(z) = i z^{-b/2} e^{-\frac{A}{\sqrt{z}}} \sum_{n=0}^{+\infty} c_n z^{n/2}, \qquad (2.13)$$

where $z = g_s^2$. This is an important feature distinguishing matrix models and string theory from field theory: the action of an instanton goes like $1/\sqrt{z}$, and not as 1/z. Similarly, the perturbation series around the instanton sector is a series in powers of \sqrt{z} , and not a series in powers of z. As such, we may now write

$$\mathcal{F}^{(0)}(z) = \sum_{g=0}^{+\infty} F_g(t) \, z^g.$$
(2.14)

Our basic assumption is that a dispersion relation of the form (2.8) holds in here, as it did in field theory. In this case, one finds

$$F_g = \frac{1}{2\pi} \int_0^\infty \frac{\mathrm{d}z}{z^{g+1}} z^{-b/2} \mathrm{e}^{-\frac{A}{\sqrt{z}}} \sum_{n=0}^{+\infty} c_n z^{n/2} \sim \frac{1}{\pi} \sum_{n=0}^{+\infty} c_n A^{-2g-b+n} \Gamma(2g+b-n), \tag{2.15}$$

which may be explicitly written as

$$F_g \sim \frac{A^{-2g-b}}{\pi} \Gamma(2g+b) \,\mu_1 \left[1 + \frac{\mu_2 A}{2g+b-1} + \frac{\mu_3 A^2}{(2g+b-2)(2g+b-1)} + \cdots \right], \tag{2.16}$$

where we have introduced for later convenience

$$\mu_1 = c_0, \qquad \mu_{i+1} = \frac{c_i}{c_0}, \quad i \ge 1.$$
(2.17)

Justifying that the dispersion relation (2.8) holds in the present context is more delicate. The underlying reason is that g_s^2 or $1/N^2$ appear naturally as coupling constants only in a collective field treatment of the problem (or, equivalently, in a formulation in terms of a closed string field theory). In spite of this, one could still present a heuristic derivation of (2.15) by making use of the Lipatov approach to the large–order behavior, and applying it within the context of collective/string field theory. In this approach one does not use the analyticity properties of the free energy, but instead performs a saddle–point evaluation in both field space and coupling space [31]. Another heuristic derivation of (2.15) can be done by using Borel transforms [4]. Instead of trying to provide a more rigorous foundation for (2.15), we shall proceed to test it in various examples, also in the spirit of the many tests performed in field theory.

In writing (2.16) we have implicitly assumed that there is a single instanton solution that contributes to the asymptotic behavior. In general there might be various instanton configurations in the system, and in this case the leading contribution to $F^{(1)}$ precisely corresponds to the instantons which have the lowest action, in absolute value. For example, in the quartic matrix model, which we will analyze in section 4, due to the symmetry of the potential there are two instantons which contribute equally. It is also common to have complex instanton solutions which give complex conjugate contributions to $F^{(1)}$, and in this case the asymptotic behavior of F_g is again obtained by adding their contributions [32]. If we write

$$A = |A|e^{i\theta_A}, \qquad \mu_1 = |\mu_1|e^{i\theta_{\mu_1}}, \qquad (2.18)$$

the leading asymptotics will read in this case

$$F_g \sim \frac{|A|^{-2g-b}}{\pi} \Gamma(2g+b) |\mu_1| \cos((2g+b)\theta_A + \theta_{\mu_1}).$$
(2.19)

We shall also find examples of this situation in the models studied in this paper.

2.3 Numerical Methods and Richardson Transforms

The instanton computations we perform in this work yield predictions for the quantities A, b, μ_1 and μ_2 appearing in (2.16) above. In order to test these predictions, one has to extract these quantities from the asymptotics of the sequence $\{F_g\}_{g\geq 0}$. However, computation of the amplitudes F_g is, in most cases, rather involved and therefore they will typically only be available at low genus, of order g < 20. This will also be the case for our examples, apart from 2d gravity where the Painlevé I equation allows for a computation to arbitrarily high genus. We shall therefore use a standard numerical technique known as Richardson extrapolation (see, e.g., [33]), in order to be able to extract the asymptotic behavior more accurately from the very first terms of the series. This method removes the first terms of the subleading tail and thus accelerates convergence towards the leading asymptotics.

The basic idea of Richardson extrapolation is as follows. Given a sequence

$$S(g) = s_0 + \frac{s_1}{g} + \frac{s_2}{g^2} + \cdots, \qquad (2.20)$$

its Richardson transform is defined as

$$A_S(g,N) = \sum_{k \ge 0} \frac{S(g+k)(g+k)^N (-1)^{k+N}}{k!(N-k)!}.$$
(2.21)

This cancels the sub-leading terms in S(g) up to order g^{-N} . Indeed, one can show that if S(g) truncates at order g^{-N} , the Richardson transform gives exactly the leading term s_0 .

The first quantity that one may extract from the sequence $\{F_g\}_{g\geq 0}$, assuming it is of the form (2.16), is the instanton action. In order to apply the Richardson method, we need a sequence with large g asymptotics of the form (2.20). This is achieved by considering the sequence

$$Q_g = \frac{F_{g+1}}{4g^2 F_g} = \frac{1}{A^2} \left(1 + \frac{1+2b}{2g} + \mathcal{O}\left(\frac{1}{g^2}\right) \right).$$
(2.22)

Once A has been found, one can then simply extract the parameter b from the new sequence

$$2g\left(A^{2}\frac{F_{g+1}}{4g^{2}F_{g}}-1\right) = 1 + 2b + \mathcal{O}\left(\frac{1}{g}\right).$$
(2.23)

Finally, one obtains the coefficients μ_1 and μ_2 from the sequences

$$\frac{\pi A^{2g+b}F_g}{\Gamma(2g+b)} = \mu_1 \left(1 + \frac{\mu_2 A}{2g+b-1} + \mathcal{O}\left(\frac{1}{g^2}\right) \right)$$
(2.24)

and

$$\frac{2g+b-1}{A}\left(\frac{\pi A^{2g+b}F_g}{\mu_1\Gamma(2g+b)}-1\right) = \mu_2 + \mathcal{O}\left(\frac{1}{g}\right),$$
(2.25)

whose asymptotics are already of the form (2.20), with leading terms μ_1 and μ_2 , respectively. This is the basic picture behind most of our numerical work.

The situation is slightly more complicated when we have to deal with two complex conjugate instantons. In this case, the ansatz for F_g is given by (2.19). If the absolute value of the instanton action is known, its phase θ_A can be checked using the sequence

$$\frac{|A|^{2g+2}F_{g+1}}{(2g+b+1)(2g+b)F_g} - \frac{|A|^{2g-2}F_{g-1}(2g+b-2)(2g+b-1)}{F_g} = 2\cos(2\theta_A)\left(1 + \mathcal{O}\left(\frac{1}{g^2}\right)\right).$$
(2.26)

3. Instanton Calculus in Matrix Models

We shall now perform a more systematic implementation of the ideas discussed in the previous section, in the context of generic, one-cut matrix models.

3.1 Preliminary Results on Matrix Models

We will consider a hermitian matrix model for an $N \times N$ matrix M, with generic potential V(M). We shall use the normalizations of [34], so that the partition function will be defined by

$$Z_N = \frac{1}{\operatorname{vol}(U(N))} \int \mathrm{d}M \,\mathrm{e}^{-\frac{1}{g_s}\operatorname{Tr}V(M)},\tag{3.1}$$

where the factor $\operatorname{vol}(U(N))$ is the usual volume factor of the gauge group that arises after fixing the gauge. In terms of eigenvalues in the diagonal gauge, Z_N reads

$$Z_N = \frac{1}{N! (2\pi)^N} \int \prod_{i=1}^N \mathrm{d}\lambda_i \,\Delta^2(\lambda) \,\mathrm{e}^{-\frac{1}{g_s} \sum_{i=1}^N V(\lambda_i)},\tag{3.2}$$

where $\Delta(\lambda) = \prod_{i < j} (\lambda_i - \lambda_j)$ is the familiar Vandermonde determinant. The normalized free energy of the matrix model is then defined by

$$F = \log \frac{Z_N}{Z_N^G},\tag{3.3}$$

where Z_N^G is the partition function of the Gaussian matrix model, defined by the potential $V(M) = \frac{1}{2}M^2$. The free energy has a perturbative genus expansion

$$F = \sum_{g=0}^{+\infty} F_g(t) g_s^{2g-2}, \qquad (3.4)$$

where

$$t = g_s N \tag{3.5}$$

is the 't Hooft coupling. Another important set of quantities in a matrix model are the connected correlation functions

$$W_h(p_1,\ldots,p_h) = \left\langle \operatorname{Tr} \frac{1}{p_1 - M} \cdots \operatorname{Tr} \frac{1}{p_h - M} \right\rangle_{(c)}, \qquad (3.6)$$

where the subscript (c) means connected. These correlation functions are generating functions for multi-trace correlators of the form

$$W_h(p_1, \dots, p_h) = \sum_{n_i \ge 1} \frac{1}{p_1^{n_1+1} \cdots p_h^{n_h+1}} \left\langle \operatorname{Tr} M^{n_1} \cdots \operatorname{Tr} M^{n_h} \right\rangle_{(c)}, \qquad (3.7)$$

and they further have a g_s expansion of the form

$$W_h(p_1,\ldots,p_h) = \sum_{g=0}^{+\infty} g_s^{2g+h-2} W_{g,h}(p_1,\ldots,p_h;t).$$
(3.8)

In the literature one may find a great deal of work concerning the computation of the quantities $F_g(t)$ and $W_{g,h}(p_1, \ldots, p_h; t)$, starting with the seminal work of [35] and culminating in the recent formulation of [17]. In the following, we shall focus on the so-called one-cut matrix models and present some well known results which will be required at a later stage in our computation.

At large N the zero-instanton sector, or trivial saddle-point, of the matrix model is characterized by a density of eigenvalues $\rho(\lambda)$. In the one-cut case, this density has support on a single, connected interval $\mathcal{C} = [a, b]$ in the complex plane. This density is completely determined by the condition that the effective potential on an eigenvalue,

$$V_{\text{eff}}(\lambda) = V(\lambda) - 2t \int d\lambda' \,\rho(\lambda') \log|\lambda - \lambda'|, \qquad (3.9)$$

has to be *constant*—at fixed 't Hooft coupling—on the interval C:

$$V_{\text{eff}}(\lambda) = t\xi(t), \qquad \lambda \in \mathcal{C}.$$
 (3.10)

A quantity which is closely related to the density of eigenvalues is the resolvent, defined by

$$\omega_0(p) = \int d\lambda \frac{\rho(\lambda)}{p - \lambda}.$$
(3.11)

Once the resolvent is known, the eigenvalue density follows as

$$\rho(\lambda) = -\frac{1}{2\pi i} \left(\omega_0(\lambda + i\epsilon) - \omega_0(\lambda - i\epsilon) \right).$$
(3.12)

It turns out that the resolvent may be written as

$$\omega_0(p) = \frac{1}{2t} \big(V'(p) - y(p) \big), \tag{3.13}$$

where y(p) is a function which has a branch cut along C, called the *spectral curve* of the matrix model. It is explicitly given by

$$y(p) = M(p)\sqrt{(p-a)(p-b)},$$
 (3.14)

where M(p), known as the moment function, is given by

$$M(p) = \oint_{\infty} \frac{\mathrm{d}z}{2\pi \mathrm{i}} \frac{V'(z)}{z - p} \frac{1}{\sqrt{(z - a)(z - b)}},$$
(3.15)

with the contour of integration being around the point at ∞ . The endpoints of the cut follow from the equations

$$\oint_{\mathcal{C}} \frac{\mathrm{d}z}{2\pi \mathrm{i}} \frac{V'(z)}{\sqrt{(z-a)(z-b)}} = 0,$$

$$\oint_{\mathcal{C}} \frac{\mathrm{d}z}{2\pi \mathrm{i}} \frac{zV'(z)}{\sqrt{(z-a)(z-b)}} = 2t.$$
(3.16)

There is also a useful formula for the moments of the function M(p), which are defined as

$$M_{a,b}^{(k)} = \frac{1}{(k-1)!} \left. \frac{\mathrm{d}^{k-1}}{\mathrm{d}p^{k-1}} M(p) \right|_{p=a,b}, \qquad k \ge 1,$$
(3.17)

given in terms of contour integrals [36]:

$$M_a^{(k)} = \oint_{\mathcal{C}} \frac{\mathrm{d}z}{2\pi \mathrm{i}} \frac{V'(z)}{(z-a)^{k+\frac{1}{2}}(z-b)^{\frac{1}{2}}}, \qquad M_b^{(k)} = \oint_{\mathcal{C}} \frac{\mathrm{d}z}{2\pi \mathrm{i}} \frac{V'(z)}{(z-a)^{\frac{1}{2}}(z-b)^{k+\frac{1}{2}}}.$$
(3.18)

To make a long story short, it turns out that the quantities $F_g(t)$ and $W_{g,h}(p_1, \ldots, p_h; t)$ can be computed in terms of the spectral curve alone. More precisely, knowledge of the endpoints of the cut, a and b, and of the moments (3.17), is all one needs in order to compute them. This was first made clear in [36] and later culminated in the geometric formalism of [37, 38, 17]. For example, one has for the genus-one free energy [36]

$$F_1 = -\frac{1}{24} \log \left[M(a) M(b) (a-b)^2 \right].$$
(3.19)

The two and three–point correlators at genus zero are given by [39]

$$W_{0,2}(p,q) = \frac{1}{2(p-q)^2} \left(\frac{pq - \frac{1}{2}(p+q)(a+b) + ab}{\sqrt{(p-a)(p-b)(q-a)(q-b)}} - 1 \right),$$

$$W_{0,3}(p,q,r) = \frac{1}{8\sqrt{(p-a)(p-b)(q-a)(q-b)(r-a)(r-b)}} \cdot \left(\frac{a-b}{M(a)} \frac{1}{(p-a)(q-a)(r-a)} + \frac{b-a}{M(b)} \frac{1}{(p-b)(q-b)(r-b)} \right),$$
(3.20)

while the one-point function at genus one is given by [36]

$$W_{1,1}(p) = \frac{1}{16M(a)(p-a)\sqrt{(p-a)(p-b)}} \left(\frac{2p+b-3a}{(p-a)(b-a)} - \frac{M'(a)}{M(a)}\right) + \frac{1}{16M(b)(p-b)\sqrt{(p-a)(p-b)}} \left(\frac{2p+a-3b}{(p-b)(a-b)} - \frac{M'(b)}{M(b)}\right).$$

The only exceptions to this rule are the genus-zero free energy, $F_0(t)$, which is given by

$$F_0(t) = -\frac{t}{2} \int_{\mathcal{C}} \mathrm{d}\lambda \,\rho(\lambda)(\lambda) - \frac{1}{2} t^2 \xi(t), \qquad (3.21)$$

and the one-point function

$$W_{0,1}(p) = t\omega_0(p). \tag{3.22}$$

It is clear from the expressions above that, for these two quantities, the spectral curve is not enough and one also needs to know the explicit form of the potential. As we shall soon unfold, the perturbative expansion around the one–instanton solution is again completely determined by the geometry of the spectral curve.

In the one-instanton computation that we shall perform in the next section, we will also need some results about the derivatives with respect to t of various quantities that characterize the large N solution. A result we need is (see [4])

$$\frac{\partial(t\omega_0(p))}{\partial t} = \frac{1}{\sqrt{(z-a)(z-b)}}$$
(3.23)

together with the following derivatives, which follow from the defining relations (3.16) and (3.18),

$$\frac{\partial a}{\partial t} = \frac{4}{a-b} \frac{1}{M(a)}, \qquad \frac{\partial b}{\partial t} = \frac{4}{b-a} \frac{1}{M(b)}.$$
(3.24)

Using these formulae one finds,

$$\partial_t y(z) = -\frac{2}{\sqrt{(z-a)(z-b)}},$$

$$\partial_t M(z) = \frac{2}{(z-a)(z-b)} \left(\frac{(z-b)M(z)}{(a-b)M(a)} + \frac{(z-a)M(z)}{(b-a)M(b)} - 1 \right),$$
(3.25)

as well as

$$\partial_t M(a) = \frac{6}{a-b} \frac{M'(a)}{M(a)} + \frac{2}{(a-b)^2} \left(1 - \frac{M(a)}{M(b)}\right),$$

$$\partial_t M(b) = \frac{6}{b-a} \frac{M'(b)}{M(b)} + \frac{2}{(b-a)^2} \left(1 - \frac{M(b)}{M(a)}\right).$$
(3.26)

Finally, we will also need derivatives of the free energies. One finds¹ [16]

$$\partial_t F_0(t) = -t\xi(t) = -V_{\text{eff}}(b), \partial_t^2 F_0(t) = -\partial_t V_{\text{eff}}(b) = 2\log(b-a) - 2\log 4,$$
(3.27)

while higher derivatives with respect to t follow from (3.24).

¹Notice that $\partial_t V_{\text{eff}}(b)$ can be obtained by integrating $\partial_t y(z)$ from $-\infty$ to b, an integral which diverges logarithmically. Sensible results are obtained [16] by always considering its regulated version, where one simply drops the divergent log z term.

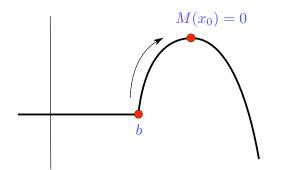


Figure 3: The effective potential for the matrix model eigenvalues.

3.2 The One–Instanton Sector of the Matrix Model

We shall now compute the "path" integral around the one–instanton configuration of the matrix model. In this process, we will adopt the framework put forward in [15], but we shall use saddle– point technology rather than the approach based on orthogonal polynomials. Such a strategy has been considered before, as the approach of [15] was first rephrased in terms of the saddle–point perspective in [16] (for a third point of view, based on collective field theory, see [40]). At this stage, it is important to point out that our calculation will improve on the calculations in [15, 16] in three different ways. First of all, we shall fully exploit the saddle–point technology in order to present a much more succinct derivation of the final results. Secondly, we shall compute explicit formulae for the quantum expansion around the one–instanton solution up to two loops. Thirdly, and more importantly, we shall correct both the approach and the one–loop result in [15, 16] which, as they stand, are incorrect once one moves away from criticality.

We thus consider a one-cut matrix model in which the effective potential has the form depicted in Fig. 3. It is constant along the cut $\mathcal{C} = [a, b]$, where there is a local, unstable minimum, and it has a local maximum at the point x_0 . The standard 1/N expansion is computed by considering the saddle-point configuration in which all of the N eigenvalues have support in the cut \mathcal{C} . As was first pointed out in [8, 9, 2], a k-instanton configuration corresponds to a distinct saddle-point, in which N - k of the eigenvalues remain with support in the interval \mathcal{C} , while k eigenvalues are placed at the local maximum x_0 (of course one still assumes that $k \ll N$).

The matrix integral for the one-instanton sector (this is the case where a single eigenvalue sits at x_0) is given by [15]

$$Z_N^{(1)} = \frac{N}{N!(2\pi)^N} \int_{x \in \mathcal{I}} \mathrm{d}x \int_{\lambda \in \mathcal{I}_0} \prod_{i=1}^{N-1} \mathrm{d}\lambda_i \,\Delta^2(x, \lambda_1, \dots, \lambda_{N-1}) \,\mathrm{e}^{-\frac{1}{g_s} \sum_{i=1}^N V(\lambda_i)},\tag{3.28}$$

where the first integral in x is over the nontrivial saddle-point contour, which we have denoted by $x \in \mathcal{I}$, while the rest of the N-1 eigenvalues are integrated around the standard saddle-point contour \mathcal{I}_0 . At this stage, it might be useful to have in mind Fig. 2 and the discussion concerning the quartic oscillator in section 2. The overall factor of N in front of the integral is a symmetry factor, counting the N possible distinct ways of choosing one eigenvalue out of a set of N. One can easily write similar integrals for the k-instanton contribution (see [15]) but we shall not consider them in here. Taking all normalization factors into careful account, one finds for (3.28) [15]

$$Z_{N}^{(1)} = \frac{N}{N!(2\pi)^{N}} (2\pi)^{N-1} (N-1)! Z_{N-1}^{(0)} \int_{x \in \mathcal{I}} \mathrm{d}x \left\langle \det(x\mathbf{1} - M')^{2} \right\rangle_{N-1}^{(0)} \mathrm{e}^{-\frac{1}{g_{s}}V(x)}$$

$$\equiv \frac{1}{2\pi} Z_{N-1}^{(0)} \int_{x \in \mathcal{I}} \mathrm{d}x f(x).$$
(3.29)

The notation in this equation is as follows. $Z_N^{(0)}$ is the partition function evaluated around the standard saddle–point, and within the standard 1/N expansion. M' is an $(N-1) \times (N-1)$ hermitian matrix, and all of its eigenvalues are still integrated around the standard saddle–point. $\langle \mathcal{O} \rangle_N^{(0)}$ is the normalized vacuum expectation value of the gauge–invariant operator \mathcal{O} , again computed around the standard saddle–point,

$$\langle \mathcal{O} \rangle_{N}^{(0)} = \frac{\int_{\lambda \in \mathcal{I}_{0}} \prod_{i=1}^{N} \mathrm{d}\lambda_{i} \,\Delta^{2}(\lambda) \,\mathcal{O}(\lambda) \,\mathrm{e}^{-\frac{1}{g_{s}} \sum_{i=1}^{N} V(\lambda_{i})}}{\int_{\lambda \in \mathcal{I}_{0}} \prod_{i=1}^{N} \mathrm{d}\lambda_{i} \,\Delta^{2}(\lambda) \,\mathrm{e}^{-\frac{1}{g_{s}} \sum_{i=1}^{N} V(\lambda_{i})}}.$$
(3.30)

Finally, we have also defined

$$f(x) = \left\langle \det(x\mathbf{1} - M')^2 \right\rangle_{N-1}^{(0)} e^{-\frac{1}{g_s}V(x)}.$$
(3.31)

As we have seen in (2.5), the one-instanton contribution to the free energy may be expressed in terms of the partition function, at leading order in $e^{-1/g}$, by

disc
$$F = F^{(1)} = \frac{Z_N^{(1)}}{Z_N^{(0)}} = \frac{1}{2\pi} \frac{Z_{N-1}^{(0)}}{Z_N^{(0)}} \int_{x \in \mathcal{I}} \mathrm{d}x f(x).$$
 (3.32)

In the rest of this section we shall present a careful computation of this quantity.

In order to calculate the instanton contribution (3.32), we shall first compute f(x), as defined above in (3.31). Making use of the familiar relation $det(x\mathbf{1}-M) = \exp(tr \ln(x\mathbf{1}-M))$ we obtain,

$$\left\langle \det(x\mathbf{1}-M)^2 \right\rangle = \exp\left[\sum_{s=1}^{+\infty} \frac{2^s}{s!} \left\langle \left(\operatorname{tr}\ln(x\mathbf{1}-M)\right)^s \right\rangle_{(c)} \right],$$
 (3.33)

which is written in terms of connected correlation functions (recall that the cumulant expansion precisely relates the generating functional of *standard* correlation functions to the generating functional of *connected* correlation functions as in this equality). The correlation functions appearing in (3.33) are nothing but integrated versions of the W_h correlators in (3.6), evaluated at coincident points. Let us define

$$A_{g,h}(x;t) = \int^{x_1} dp_1 \cdots \int^{x_h} dp_h W_{g,h}(p_1,\cdots,p_h) \Big|_{x_1=\cdots=x_h=x},$$

$$\mathcal{A}_n(x;t) = \sum_{k=0}^{\left\lfloor \frac{n}{2} \right\rfloor} \frac{2^{n-2k+1}}{(n-2k+1)!} A_{k,n-2k+1}(x;t), \quad n \ge 1.$$
(3.34)

In this notation, the general perturbative formula for the determinant follows as

$$\left\langle \det(x\mathbf{1} - M)^2 \right\rangle = \exp\left(\sum_{n=0}^{+\infty} g_s^{n-1} \mathcal{A}_n(x;t)\right),$$
(3.35)

where $\mathcal{A}_n(x;t)$ it the *n*-loop contribution. We have, for example,

$$\mathcal{A}_{0}(x;t) = 2A_{0,1}(x;t),$$

$$\mathcal{A}_{1}(x;t) = 2A_{0,2}(x;t),$$

$$\mathcal{A}_{2}(x;t) = \frac{4}{3}A_{0,3}(x;t) + 2A_{1,1}(x;t),$$

$$\mathcal{A}_{3}(x;t) = \frac{2}{3}A_{0,4}(x;t) + 2A_{1,2}(x;t).$$

(3.36)

One observes that in order to compute the determinant at *n*-loops, one would require analytic expressions for the $W_{g,h}$ with $(g,h) = (0, n+1), (1, n-1), (2, n-3), \ldots, (\frac{n}{2}, 1)$. Let us also point out that the integration constants involved in the integrations in (3.34) may be simply fixed by the large x expansion of the correlators. Indeed, we have the expansion

$$\langle (\operatorname{tr} \ln(x\mathbf{1} - M))^s \rangle_{(c)} = \sum_{n_i \ge 1} \frac{(-1)^s}{\prod_{i=1}^s n_i} \langle \operatorname{Tr} M^{n_1} \cdots \operatorname{Tr} M^{n_s} \rangle_{(c)} x^{-\sum_{i=1}^s n_i}.$$
 (3.37)

Next, we define the *holomorphic* effective potential, which combines the matrix model potential together with $\mathcal{A}_0(x;t)$, as

$$V_{\rm h,eff}(x;t) = V(x) - 2t \int^x dp \,\omega(p) = V(x) - 2t \int dp \,\rho(p) \log(x-p), \quad (3.38)$$

which satisfies

$$V_{\rm h,eff}'(x;t) = y(x) \tag{3.39}$$

as well as

$$\operatorname{Re} V_{\mathrm{h,eff}}(x;t) = V_{\mathrm{eff}}(x), \qquad (3.40)$$

where $V_{\text{eff}}(x)$ was earlier defined in (3.9). Altogether, one finally has for the integrand

$$f(x) = \exp\left(-\frac{1}{g_s}V_{\rm h,eff}(x;t') + \sum_{n=1}^{+\infty} g_s^{n-1}\mathcal{A}_n(x;t')\right),\tag{3.41}$$

where

$$t' = g_s(N-1) = t - g_s. ag{3.42}$$

This shift in the 't Hooft parameter is due to the fact that the correlation function involved in (3.31) is computed in a matrix model with N-1 eigenvalues (recall we removed one eigenvalue from the single–cut). Since we are computing the one–instanton contribution in the theory with N eigenvalues, we thus have to expand (3.41) around t. This gives further corrections in g_s , which we make explicit as

$$f(x) = \exp\left(-\sum_{k=0}^{+\infty} g_s^{k-1} \frac{(-1)^k}{k!} \partial_t^k V_{\mathrm{h,eff}}(x;t) + \sum_{n=1}^{+\infty} \sum_{k=0}^{+\infty} g_s^{n+k-1} \frac{(-1)^k}{k!} \partial_t^k \mathcal{A}_n(x;t)\right).$$
(3.43)

We shall write this expression as

$$f(x) = \exp\left(-\frac{1}{g_s}V_{\mathrm{h,eff}}(x) + \Phi(x)\right), \qquad (3.44)$$

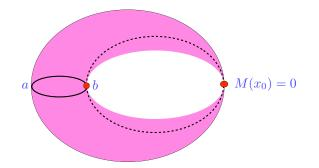


Figure 4: The spectral curve y(x) has a singular point at the nontrivial saddle x_0 .

where we define

$$\Phi(x) \equiv \sum_{n=1}^{+\infty} g_s^{n-1} \Phi_n(x) \equiv \sum_{n=1}^{+\infty} g_s^{n-1} \left[\frac{(-1)^{n-1}}{n!} \partial_t^n V_{\mathrm{h,eff}}(x) + \sum_{k=0}^{n-1} \frac{(-1)^k}{k!} \partial_t^k \mathcal{A}_{n-k}(x) \right].$$
(3.45)

One finds, for example,

$$\Phi_{1}(x) = \mathcal{A}_{1}(x) + \partial_{t} V_{h,eff}(x),$$

$$\Phi_{2}(x) = \mathcal{A}_{2}(x) - \partial_{t} \mathcal{A}_{1}(x) - \frac{1}{2!} \partial_{t}^{2} V_{h,eff}(x),$$

$$\Phi_{3}(x) = \mathcal{A}_{3}(x) - \partial_{t} \mathcal{A}_{2}(x) + \frac{1}{2!} \partial_{t}^{2} \mathcal{A}_{1}(x) + \frac{1}{3!} \partial_{t}^{3} V_{h,eff}(x).$$
(3.46)

In expression (3.44) all quantities now depend on the standard 't Hooft parameter t for the model with N eigenvalues, and we have thus dropped the explicit dependence on t. The derivatives with respect to t can be performed by using the formulae we presented at the end of the last subsection.

One may now proceed with the integration of f(x),

$$\int_{x\in\mathcal{I}} \mathrm{d}x \,\exp\left(-\frac{1}{g_s} V_{\mathrm{h,eff}}(x) + \Phi(x)\right). \tag{3.47}$$

If we wish to evaluate this integral as a perturbative expansion around small string coupling, g_s , we can do it using a saddle–point evaluation [15, 16]. The integration contour is over the nontrivial saddle characterizing the one–instanton sector, which is defined by the usual saddle–point requirement

$$V_{\rm h,eff}'(x_0) = 0 \quad \Rightarrow \quad y(x_0) = 0, \tag{3.48}$$

with x_0 located *outside* of the cut. If we use the explicit form of the spectral curve (3.14) we find the equivalent condition

$$M(x_0) = 0. (3.49)$$

The saddle-point x_0 is typically a local maximum of the effective potential, as depicted in Fig. 3. Geometrically, the spectral curve is a curve of genus zero pinched at x_0 , as shown in Fig. 4. This was observed in [41] in the context of spectral curves for double-scaled matrix models, and their relation with minimal strings. Of course, it can happen that there is more than one solution to (3.49). In this case, there will be various instantons and we will have to add up their contributions (the leading contribution arising from the instanton with the highest action, in absolute value).

The calculation of (3.47) is now completely standard, and it reduces to Gaussian integrations. The result is

$$\int_{x \in \mathcal{I}} \mathrm{d}x \, f(x) = \sqrt{\frac{2\pi g_s}{V_{\mathrm{h,eff}}''(x_0)}} \, \exp\left(-\frac{1}{g_s} V_{\mathrm{h,eff}}(x_0) + \Phi_1(x_0)\right) \left(1 + \sum_{n=2}^{+\infty} g_s^n \, f_n\right),\tag{3.50}$$

where the f_n can be systematically computed in terms of the functions $\Phi_n(x)$ and their derivatives, evaluated at the saddle-point x_0 , by making use of the Gaussian integral and the Gaussian moments. This is a long and tedious process, where one should be very careful with factors of g_s . In particular, one splits the integrand into the standard Gaussian integrand plus the rest, where the rest should be power-series expanded in order to produce Gaussian moments. This process is source to some extra factors of g_s that must be properly considered. In any case, there are no conceptual difficulties in taking this calculation to arbitrary order. In order to find an explicit expression for the two-loop contribution to the one-instanton path integral, we shall later need

$$f_{2} = \Phi_{2}(x_{0}) + \frac{1}{2V_{\text{eff}}''(x_{0})} \left\{ \partial_{x}^{2} \Phi_{1}(x_{0}) + (\partial_{x} \Phi_{1}(x_{0}))^{2} \right\} - \frac{1}{2\left(V_{\text{h,eff}}''(x_{0})\right)^{2}} \left\{ \frac{1}{4} \partial_{x}^{4} V_{\text{h,eff}}(x_{0}) + \partial_{x}^{3} V_{\text{h,eff}}(x_{0}) \partial_{x} \Phi_{1}(x_{0}) \right\} + \frac{5\left(\partial_{x}^{3} V_{\text{h,eff}}(x_{0})\right)^{2}}{24\left(V_{\text{h,eff}}''(x_{0})\right)^{3}}.$$
(3.51)

Observe that the required evaluation of derivatives at x_0 , in the expression above, is a rather straightforward exercise as we are dealing in this case with rational functions.

The last ingredient needed to compute the one-instanton contribution is the quotient of partition functions in the expression for disc F, (3.32). This quotient can be written in terms of the standard, perturbative free energies, since

$$\frac{Z_{N-1}^{(0)}}{Z_N^{(0)}} = \exp\left(F(t') - F(t)\right).$$
(3.52)

In the rest of this section both F(t) and $F_g(t)$ shall denote the unnormalized free energies, *i.e.*, $F = \log Z_N$. If one explicitly expands in g_s , by both writing the above expression in terms of the standard 't Hooft parameter t alone, and further expanding the free energy in its perturbative genus expansion (3.4), it follows

$$\frac{Z_{N-1}^{(0)}}{Z_N^{(0)}} = \exp\left(\sum_{n=0}^{+\infty} g_s^{n-1} \mathcal{G}_n\right), \qquad \mathcal{G}_n \equiv \sum_{k=0}^{\left\lfloor\frac{n}{2}\right\rfloor} \frac{(-1)^{n-2k+1}}{(n-2k+1)!} \,\partial_t^{n-2k+1} F_k(t). \tag{3.53}$$

One has, for example,

$$\mathcal{G}_0 = -\partial_t F_0(t),$$

$$\mathcal{G}_1 = \frac{1}{2} \partial_t^2 F_0(t),$$

$$\mathcal{G}_2 = -\frac{1}{3!} \partial_t^3 F_0(t) - \partial_t F_1(t).$$

(3.54)

Putting together (3.50) and (3.53) above, we finally find that $F^{(1)}$ has the structure

$$F^{(1)} = i g_s^{\frac{1}{2}} \mu_1 \exp\left(-\frac{A}{g_s}\right) \left\{ 1 + \sum_{n=1}^{+\infty} \mu_{n+1} g_s^n \right\}.$$
 (3.55)

Collecting results above we obtain the following contributions to $F^{(1)}$, up to two loops:

$$A = V_{\rm h,eff}(x_0) - \mathcal{G}_0(t),$$

$$\mu_1 = -i \sqrt{\frac{1}{2\pi V_{\rm h,eff}''(x_0)}} \exp\left(\Phi_1(x_0) + \mathcal{G}_1(t)\right),$$

$$\mu_2 = f_2 + \mathcal{G}_2(t).$$
(3.56)

Let us now give explicit expressions for these quantities in terms of data associated to the spectral curve (3.14). First of all, by using (3.54), (3.27) and (3.39) we find

$$A = V_{\rm h,eff}(x_0) - V_{\rm h,eff}(b) = \int_b^{x_0} \mathrm{d}z \, y(z), \qquad (3.57)$$

which is the instanton action (here, we use the fact that $V_{h,eff}(b) = V_{eff}(b)$). Notice that, as pointed out in [41], this expression also has a geometric interpretation as the contour integral of the one-form y(z) dz, from the endpoint of the cut C to the singular point x_0 (recall Fig. 4).

We next move to the one-loop contribution, and begin with the computation of $\Phi_1(x)$. One can find the result for $A_{0,2}(x;t)$ (which enters in the expression of \mathcal{A}_1) simply by integrating the first formula in (3.20) [16]

$$A_{0,2}(x;t) = \log\left(1 + \frac{x - (a+b)/2}{\sqrt{(x-a)(x-b)}}\right) - \log 2.$$
(3.58)

Using (3.23) one further finds,

$$\partial_t V_{\rm h,eff}(x) = -4\log\left[\sqrt{x-a} + \sqrt{x-b}\right] + 4\log 2, \qquad (3.59)$$

and both these results together is all one requires to obtain

$$\Phi_1(x) = -\log\Big[(x-a)(x-b)\Big].$$
(3.60)

Adding to $\Phi_1(x)$ the result for $\mathcal{G}_1(t)$, which follows from (3.27), it is simple to put all expressions together and obtain the contribution, μ_1 , of the one–loop fluctuations around the one–instanton configuration,

$$\mu_1 = -i \frac{b-a}{4} \sqrt{\frac{1}{2\pi M'(x_0) \left[(x_0 - a)(x_0 - b) \right]^{\frac{5}{2}}}}.$$
(3.61)

This formula is valid for any one-cut matrix model with an unstable potential. Notice that if x_0 is a local maximum of $V_{\text{eff}}(x)$, one will have that $M'(x_0) < 0$, and hence μ_1 will be real. It is also important to point out that our result (3.61) is *different* from the result obtained in [15, 16]. The reason is that, in these references, no distinction is made between correlation functions computed at t' and those computed at t. Correspondingly, the contribution of (3.59) is never taken into account. While this contribution vanishes at the critical point, it is non-zero for generic values of the parameters, making it crucial in order to obtain a generic result. In this paper we shall present substantial evidence that (3.61) is the correct result, by using the connection to the large-order behavior of perturbation theory explained in the last section.

The computation at two loops does not present any conceptual difficulty, but it is much more involved. One needs the explicit expressions

$$A_{0,3}(x;t) = \frac{\left(\sqrt{x-a} - \sqrt{x-b}\right)^3}{(a-b)^2} \left(\frac{1}{M(a)(x-a)^{\frac{3}{2}}} - \frac{1}{M(b)(x-b)^{\frac{3}{2}}}\right),$$

$$A_{1,1}(x;t) = -\frac{1}{12(a-b)^2} \left(\frac{1}{M(a)} + \frac{1}{M(b)}\right) + \frac{1}{24(a-b)^2} \left(\frac{(2(x-a) + (b-a))\sqrt{x-b}}{M(a)(x-a)^{\frac{3}{2}}} + \frac{(2(x-b) + (a-b))\sqrt{x-a}}{M(b)(x-b)^{\frac{3}{2}}}\right) - \frac{(3.62)}{M(b)(x-b)^{\frac{3}{2}}} - \frac{\sqrt{x-a} - \sqrt{x-b}}{8(a-b)^2} \left(\frac{2M(a) + (a-b)M'(a)}{M^2(a)\sqrt{x-a}} - \frac{2M(b) + (b-a)M'(b)}{M^2(b)\sqrt{x-b}}\right).$$

After very long but straightforward computations, one finally obtains the two-loop coefficient as

$$\mu_{2} = \frac{1}{4(a-b)\sqrt{(x_{0}-a)(x_{0}-b)}} \left(\frac{(x_{0}-b)M'(a)}{M^{2}(a)} - \frac{(x_{0}-a)M'(b)}{M^{2}(b)} \right) - \frac{\sqrt{(x_{0}-a)(x_{0}-b)}}{12(a-b)^{2}} \left(\frac{8(x_{0}-a)+17(a-b)}{(x_{0}-a)^{2}M(a)} + \frac{8(x_{0}-b)+17(b-a)}{(x_{0}-b)^{2}M(b)} \right) + \frac{5(M''(x_{0}))^{2} - 3M'(x_{0})M^{(3)}(x_{0})}{24(M'(x_{0}))^{3}\sqrt{(x_{0}-a)(x_{0}-b)}} + \frac{35(2x_{0}-(a+b))M''(x_{0})}{48(M'(x_{0}))^{2}((x_{0}-a)(x_{0}-b))^{\frac{3}{2}}} + \frac{140(2x_{0}-(a+b))^{2} + 33(a-b)^{2}}{96M'(x_{0})((x_{0}-a)(x_{0}-b))^{\frac{5}{2}}}.$$
(3.63)

As one immediately realizes from the explicit expressions above, both μ_1 and μ_2 depend uniquely on data specified by the spectral curve. More precisely, they depend on the endpoints of the cut, aand b, the position of the saddle-point, x_0 , and on the moments of the function M(p), evaluated at a, b or x_0 . It is not hard to convince oneself that the rest of the coefficients μ_n in (3.55) must also share this property. This has two important consequences. First of all, it displays the universality of the results, in the sense that two matrix models which lead to the same spectral curve will also share the same discontinuity, disc F. In particular, since taking the double-scaling limit commutes with the geometric computation of the amplitudes, different models that lead to the same critical theory will also lead to the same one-instanton contribution at criticality [15, 16]. Secondly, since the description of the B-model on mirrors of toric manifolds in [6, 7] only depends on the geometry of the spectral curve, we may also compute nonperturbative effects in these models by simple application of the formulae above for $F^{(1)}$: one just has to apply them to the spectral curves described in [6, 7]. Notice that in this paper we have restricted ourselves to the one-cut case and as such our formalism will only apply to the mirrors of local curves, worked out in [6].

4. Application I: Quartic Matrix Model and 2d Gravity

Before proceeding towards the realm of topological string theory, we shall test our results in the case of a rather familiar matrix model, the quartic matrix model both off and at criticality.

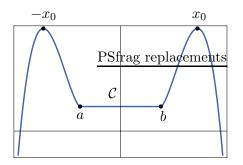


Figure 5: The effective potential $V_{\text{eff}}(x)$ for the quartic matrix model. There are two saddle–points located at x_0 and $-x_0$.

4.1 The Quartic Matrix Model

The quartic matrix model is defined by the potential

$$V(z) = \frac{1}{2}z^2 + \lambda z^4,$$
(4.1)

with λ the quartic coupling constant. The properties of this model at large N were addressed long ago in [35, 18]. The density of eigenvalues has support on the single cut $\mathcal{C} = [a, b] \equiv [-2\alpha, 2\alpha]$, where α is a function of λ and the 't Hooft parameter t, as

$$\alpha^2 = \frac{1}{24\lambda} \left(-1 + \sqrt{1 + 48\lambda t} \right). \tag{4.2}$$

The spectral curve follows as

$$y(z) = M(z)\sqrt{z^2 - 4\alpha^2},$$
 (4.3)

with

$$M(z) = 1 + 8\lambda\alpha^2 + 4\lambda z^2. \tag{4.4}$$

This function has two zeros which give two non-trivial saddle-points, namely $\pm x_0$ with

$$x_0^2 = -\frac{1}{4\lambda} \left(1 + 8\lambda \alpha^2 \right). \tag{4.5}$$

These two saddle-points are evident in Fig. 5, where we have displayed the effective potential for the quartic matrix model. If we wish to compare the large-order prediction of our formulae with the real behavior of the perturbation theory in this model, one is required to actually compute the free energies at high genera. The set-up for such a calculation was first described in [18], but the calculation was only carried out in that paper up to genus g = 2. We have extended this computation to genus g = 10 and we shall now review how to compute F_g in the quartic matrix model at large g.

The calculation of the 1/N expansion of the free energy in the quartic matrix model was set up in [18] using the method of orthogonal polynomials. A review of such method and subsequent calculation would lead us too far apart from the main line of this work, so that in the following we restrict ourselves to presenting an algorithmic prescription to compute F_g which summarizes the results of [18]. The interested reader should consult the original reference [18] for full details. Also, for simplicity, we set t = 1 in the following and will follow the exact same conventions as in [18]. There are several components that make up the calculation of F_g . It starts with the so-called pre-string equation

$$R_n\{1+4\lambda \left(R_n+R_{n-1}+R_{n+1}\right)\} = ng_s,\tag{4.6}$$

for the coefficients R_n which determine the partition function in the orthogonal polynomial formalism. One then considers a continuous version of these coefficients, corresponding to a family of polynomials, $r_{2s}(x; \lambda)$, which, in light of the pre–string equation (4.6), satisfy a simple algebraic, recursive relation. For s = 0

$$r_0(x;\lambda) = \frac{1}{24\lambda} \left(-1 + \sqrt{1 + 48\lambda x} \right), \qquad (4.7)$$

while for s > 0 the pre-string equation yields the recursive expression

$$r_{2s}(x;\lambda) + 4\lambda \sum_{m+n=s} r_{2m}(x;\lambda) \left(r_{2n}(x;\lambda) + 2\sum_{k+p=n} \frac{r_{2k}^{(2p)}(x;\lambda)}{(2p)!} \right) = 0.$$
(4.8)

In this way it is rather simple to compute the polynomials $r_{2s}(x;\lambda)$ to very high s. These polynomials are crucial in other to find F_g . Indeed, the general formula for the free energy is [18]

$$F(\lambda) = -\int_{0}^{1} \mathrm{d}x \ (1-x) \log \Xi(x;\lambda) + \mathcal{H}(\lambda) + \\ -\sum_{p=1}^{+\infty} g_{s}^{2p} \ \frac{B_{2p}}{(2p)!} \ \frac{\mathrm{d}^{2p-1}}{\mathrm{d}x^{2p-1}} \Big((1-x) \log \Xi(x;\lambda) \Big) \Big|_{x=0}^{x=1},$$
(4.9)

where the function $\Xi(x; \lambda)$ is precisely built using the $r_{2s}(x; \lambda)$ polynomials as

$$\Xi(x;\lambda) = \sum_{s=0}^{+\infty} g_s^{2s} \, \frac{r_{2s}(x;\lambda)}{x}.$$
(4.10)

In the expression above, B_{2p} are Bernoulli numbers and $\mathcal{H}(\lambda)$ is the function

$$\mathcal{H}(\lambda) = g_s \int_{-\infty}^{+\infty} \mathrm{d}\mu \,\mathrm{e}^{-\frac{1}{2}\mu^2} \sinh\left(g_s \lambda \mu^4\right). \tag{4.11}$$

An expansion of (4.9) in powers of g_s then yields explicit expressions for F_g . Moreover, this is an algorithmic prescription of calculation, which may be simply implemented with a symbolic computation program. This calculation was carried out analytically up to g = 2 in [18] and we have implemented it in a computer program, obtaining in this way explicit results up to g = 10. A partial list of our F_g can be found in the appendix. Here, let us just recall that [18] conjectured that, for genus $g \ge 2$, the general structure should be of the form

$$F_g(\alpha^2) = \frac{(1-\alpha^2)^{2g-1}}{(2-\alpha^2)^{5(g-1)}} \mathcal{P}_g(\alpha^2), \qquad (4.12)$$

with $\mathcal{P}_g(\alpha^2)$ a polynomial in α^2 such that

$$\mathcal{P}_g(\alpha^2 = 1) = \frac{1}{2 \cdot 6^{2g-1}} \frac{(4g-3)!}{g!(g-1)!}.$$
(4.13)

We have checked this conjecture up to genus g = 10 and further found that the polynomial $\mathcal{P}_g(\alpha^2)$ is of order 3g - 4 in α^2 .

4.2 Instanton Effects and Large–Order Behavior

Let us now present explicit formulae for the terms contributing to the one-instanton sector, in the quartic matrix model. As we did before, in the following we will set t = 1 for simplicity. The first thing to notice is that, since the potential is symmetric, there are *two* instanton solutions, corresponding to eigenvalue tunneling from C to the two saddles $\pm x_0$ (see Fig. 5). Both instantons have the same action, which is computed via direct integration of the spectral curve

$$A = \frac{\sqrt{3}\alpha^2}{4(1-\alpha^2)}\sqrt{4-\alpha^4} - 2\log\left[\sqrt{3}\sqrt{-2+\alpha^2} + \sqrt{-2-\alpha^2}\right] + \log 4(1-\alpha^2), \quad (4.14)$$

and therefore contribute equally to the large–order behavior. The one–loop contribution μ_1 can be easily obtained from the general formula we derived before, but it has an extra factor of 2 in order to account for the two instantons. It reads,

$$\mu_1 = -\frac{1}{3^{\frac{3}{4}}\sqrt{\pi}} \frac{1-\alpha^2}{\left(2-\alpha^2\right)^{\frac{5}{4}} \left(2+\alpha^2\right)^{\frac{1}{4}}}.$$
(4.15)

After some tedious but straightforward analysis, one likewise obtains for the two–loop contribution μ_2

$$\mu_2 = \frac{1}{4\sqrt{3}} \frac{1}{(2-\alpha^2)^{\frac{5}{2}} (2+\alpha^2)^{\frac{3}{2}}} \left(40 - 12\alpha^2 - 21\alpha^4 - 10\alpha^6\right). \tag{4.16}$$

Using these formulae, we see that b = -5/2 in (2.13), and the asymptotics of $F_g(\lambda)$ is then given by

$$F_g(\lambda) \sim \frac{\mu_1}{\pi} A^{-2g+5/2} \Gamma\left(2g - \frac{5}{2}\right) \left[1 + \frac{\mu_2 A}{2g} + \mathcal{O}\left(\frac{1}{g^2}\right)\right].$$
 (4.17)

The goal is now to compare this "theoretical" large-order prediction with the actual, "experimental" behavior of the 1/N expansion, using the results we have obtained for the free energies F_q up to g = 10, in the quartic matrix model. We first focus on the range of values of λ where the instanton action, as well as the F_g , are real. This is precisely the interval between $\lambda = 0$ and the critical point $\lambda = -\frac{1}{48}$ (we will come back to this critical point in the next subsection). In Fig. 6–Fig. 8 we have displayed the asymptotic values of the instanton action as well as the one and two-loop results for the quartic potential. This is done at specific values of the coupling. The graphs include results extracted from the original sequence F_q (the uppermost sequence of data, colored in red), and its Richardson transforms (colored in orange, blue and green), alongside with the prediction from instanton calculus. In Fig. 9 we have plotted the asymptotic values of μ_1 and μ_2 , obtained as a function of λ from the third Richardson transform, divided by the corresponding prediction from instanton calculus. It is rather clear that this quotient is very close to 1, with a small error of roughly 0.1% over most of moduli space. The larger error found at $\lambda \approx 0$ is due to numerical difficulties related to the divergence of the instanton action in this region. Indeed, at very small λ , the Richardson transformations converge too slowly to fall on a horizontal line at low genus—in this case, we would need higher–genus data to obtain better agreement with the predictions. In any case, the complete set of displayed numerical results strongly supports our analytical predictions.

Let us now consider the range of moduli space where $\lambda > 0$. In this region the amplitudes F_g are still real, as are the endpoints of the cut $\pm 2\alpha$. However, the saddle–points x_0 given in (4.5) now become purely imaginary and conjugate to each other. This implies that there are now four instanton solutions, corresponding to eigenvalues tunneling from both endpoints of the cut

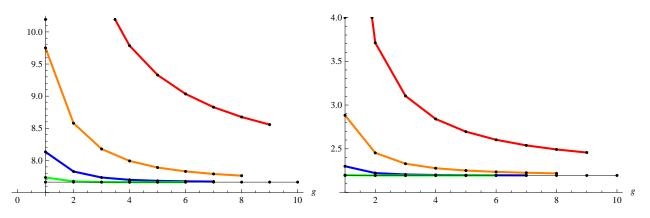


Figure 6: The sequence $\sqrt{1/Q_g}$ with Q_g as defined in (2.22) and the corresponding Richardson transforms for the quartic matrix model, at fixed values $\lambda = -0.005$ (left) and $\lambda = -0.01$ (right). The prediction for the leading asymptotics is given by the instanton action $A(\lambda)$, shown as a straight line. The error for g = 10 is 0.01% at $\lambda = -0.005$, respectively 0.0047% at $\lambda = -0.01$.

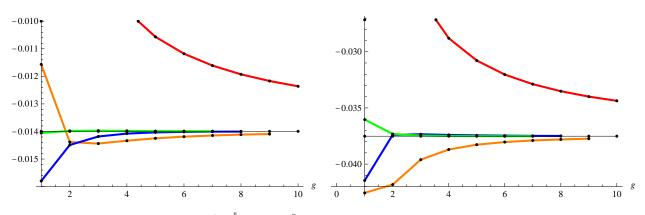


Figure 7: The sequence $\pi F_g A^{2g-\frac{5}{2}}/\Gamma(2g-\frac{5}{2})$ and its Richardson transforms for the quartic matrix model, at fixed values $\lambda = -0.005$ (left) and $\lambda = -0.01$ (right). The prediction for the asymptotic value is the one-loop result μ_1 (straight line). The error is 0.003% at $\lambda = -0.005$, respectively 0.002% at $\lambda = -0.01$.

to both of the saddle-points, as depicted in Fig. 10. The corresponding instanton actions are complex conjugate by a constant shift of $\pm i\pi$. We therefore expect the leading asymptotics to be of the form (2.19), implying that

$$\frac{\pi F_g |A|^{2g - \frac{5}{2}}}{|\mu_1| \Gamma(2g - \frac{5}{2})} = 2\cos\left((2g - \frac{5}{2})\theta_A + \theta_{\mu_1}\right)\left(1 + \mathcal{O}\left(\frac{1}{g}\right)\right),\tag{4.18}$$

where θ_A and θ_{μ_1} have been defined in (2.18). This is indeed the case, as one can see from Fig. 11 showing the quotient in the left hand side of (4.18) together with the prediction for $2\cos\left((2g-\frac{5}{2})\theta_A+\theta_{\mu_1}\right)$, at two positive values $\lambda=0.004$ and $\lambda=3$.

4.3 2d Gravity and the Painlevé I Equation

A rather well–known result (see [4] for an excellent review) is that the quartic matrix model has a critical point at

$$\lambda_c = -\frac{1}{48}.\tag{4.19}$$

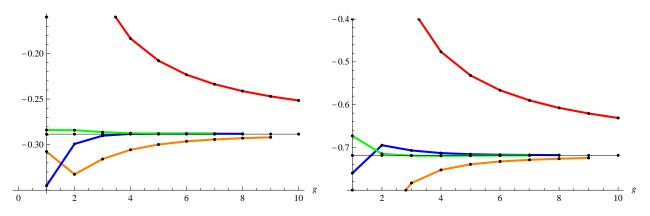


Figure 8: The sequence (2.25) and its Richardson transforms for the quartic matrix model, at $\lambda = -0.005$ (left) and $\lambda = -0.01$ (right). The prediction for the leading asymptotics is given by the two-loop result μ_2 . The error is 0.05% at $\lambda = -0.005$, respectively 0.016% at $\lambda = -0.01$.

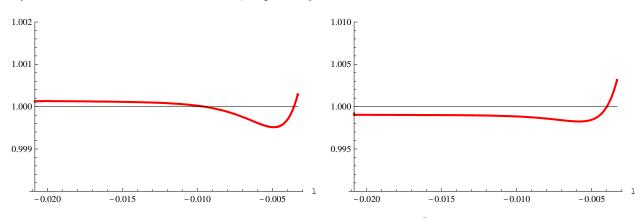


Figure 9: The left figure shows the asymptotic value of $\pi F_g A^{2g-\frac{5}{2}}/\Gamma(2g-\frac{5}{2})$ for the quartic matrix model, as extracted as a function of λ by the third Richardson transform, divided by the analytic prediction μ_1 . The figure on the right shows the analogous quotient for μ_2 . For $\lambda < -0.004$ the error is always less than 0.06%.

At this critical value of λ , the saddles $\pm x_0$ collide with the two endpoints of the cut $\pm 2\alpha$. One may further use the matrix model near this point in order to define two-dimensional gravity by means of a double-scaling limit. In this specific limit, one takes

$$\lambda \to \lambda_c, \qquad g_s \to 0,$$
 (4.20)

in such a way that the variable

$$z = -\frac{1}{\lambda_c} \left(\lambda - \lambda_c\right) g_s^{-4/5} \tag{4.21}$$

is kept fixed. In this limit it follows that the total, perturbative free energy of the matrix model becomes the free energy of pure 2d gravity

$$F(g_s, \lambda) \to F_{\rm ds}(z).$$
 (4.22)

Furthermore, in this limit, the pre–string equation of the quartic matrix model (4.6) precisely becomes the Painlevé I equation

$$u^2 - \frac{1}{3}u'' = z, (4.23)$$

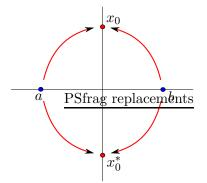


Figure 10: This figure shows the instanton effects for the quartic matrix model at *positive* coupling λ . The endpoints of the cut, *a* and *b*, are real while the two saddle–points of the effective potential are purely imaginary and complex conjugate to each other. There are two pairs of complex conjugate instantons, corresponding to eigenvalues tunneling from either end of the cut to the saddles x_0 and x_0^* .

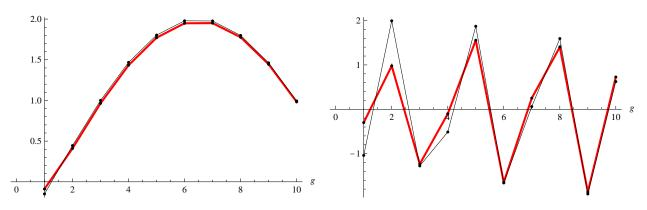


Figure 11: The sequence $\pi F_g |A|^{2g-\frac{5}{2}} / (|\mu_1|\Gamma(2g-\frac{5}{2}))$ for the quartic matrix model, together with the prediction for the leading asymptotics $2 \cos ((2g-\frac{5}{2})\theta_A(\lambda) + \theta_{\mu_1}(\lambda))$ (thin black line), at $\lambda = 0.004$ (left), respectively $\lambda = 3$ (right). At the highest depicted values of g the error is of the order of 2% ($\lambda = 0.004$), respectively 5% ($\lambda = 3$).

governing the specific heat of the model

$$u(z) = -F''_{\rm ds}(z). \tag{4.24}$$

These results may be used to obtain the perturbative expansion of $F_{ds}(z)$, at any given order. It turns out that the free energy obtained in this way is actually doubled, since it gets contributions from the two collisions at $\pm x_0$. This is of course due to the symmetry of the potential, which we have discussed before. In order to remove the doubling it is enough to change the normalization of the quantities appearing above, by

$$z \to 2^{\frac{2}{5}}z, \qquad u \to 2^{\frac{1}{5}}u, \qquad F_{\rm ds} \to 2F_{\rm ds}.$$
 (4.25)

Proceeding in this way one is led to the Painlevé I equation with the normalization

$$u^2 - \frac{1}{6}u'' = z, (4.26)$$

while the double–scaled free energy still satisfies (4.24). The perturbative expansion of the specific heat has the form

$$u(z) = z^{\frac{1}{2}} \sum_{g=0}^{+\infty} u_g^{-5g/2},$$
(4.27)

so that the Painlevé I equation becomes equivalent to the following difference equation for the coefficients u_k

$$u_{g+1} = \frac{25g^2 - 1}{48}u_g - \frac{1}{2}\sum_{l=1}^k u_l u_{g+1-l}, \qquad u_0 = 1.$$
(4.28)

The coefficients a_g , which appear in the perturbative expansion of the double–scaled free energy as

$$F_{\rm ds}(z) = -\frac{4}{15}z^{5/2} - \frac{1}{48}\log z + \sum_{g\geq 2} a_g \, z^{-5(g-1)/2},\tag{4.29}$$

can then be obtained from \boldsymbol{u}_g through the simple relation

$$a_g = -\frac{4}{(5g-5)(5g-3)}u_g.$$
(4.30)

As a result one finds, for example,

$$F_{\rm ds}(z) = -\frac{4}{15}z^{\frac{5}{2}} - \frac{1}{48}\log z + \frac{7}{5560}z^{-\frac{5}{2}} + \frac{245}{331776}z^{-5} + \cdots .$$
(4.31)

We are now in a position where we may obtain a prediction for the asymptotics of the coefficients of this series, a_g , by simply evaluating the expressions we obtained for the quartic matrix model near the critical point, and taking into account the change of normalization in (4.25). In this way we find

$$\frac{A}{g_s} = \frac{8\sqrt{3}}{5} z^{\frac{5}{4}}.$$
(4.32)

Moreover, for μ_1 we obtain

$$\sqrt{g_s}\,\mu_1 = \frac{1}{8\cdot 3^{\frac{3}{4}}\sqrt{\pi}}\,z^{-\frac{5}{8}},\tag{4.33}$$

while at two loops we get the result

$$g_s \,\mu_2 = -\frac{37}{64\sqrt{3}} \, z^{-\frac{5}{4}}.\tag{4.34}$$

Altogether, this means that the one–instanton contribution to the double–scaled free energy, up to two–loop order, is

$$F_{\rm ds}^{(1)} = \frac{1}{8 \cdot 3^{\frac{3}{4}} \sqrt{\pi}} z^{-\frac{5}{8}} \exp\left(-\frac{8\sqrt{3}}{5} z^{\frac{5}{4}}\right) \left\{1 - \frac{37}{64\sqrt{3}} z^{-\frac{5}{4}} + \cdots\right\}.$$
 (4.35)

The result for the one–loop coefficient, μ_1 , was first obtained by David in [14] and later re–derived in [15]. On the other hand, the result for the coefficient μ_2 at two loops is new.

We can now use (4.35), together with (2.16), in order to obtain a prediction concerning the large–order behavior of the perturbative coefficients of the double–scaled free energy, as

$$a_g \sim \frac{16\sqrt{30}}{125\,\pi^{\frac{3}{2}}} \left(\frac{25}{192}\right)^g \Gamma\left(2g - \frac{5}{2}\right) \left[1 - \frac{37}{80}g^{-1} + \cdots\right]. \tag{4.36}$$

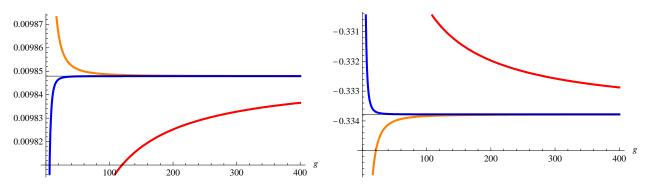


Figure 12: The left figure shows the sequence $a_g A^{(2g-5/2)}/\Gamma(2g-5/2)$ for 2d gravity alongside with its Richardson transforms, up to g = 400, clearly converging to the one–loop prediction $1/(8 \cdot 3^{3/4}\pi^{3/2}) = 0.009847$. The right figure shows the modified sequence (2.25) and its Richardson transforms for a_g , converging towards the two–loop result $-37/(64\sqrt{3}) = -0.33378$, again up to g = 400. The error at this genus is of order $10^{-9}\%$.

Since one can compute these coefficients up to very large order, by using the Painlevé I equation, we can now perform truly precise tests of some of our proposals. In Fig. 12 we show numerical checks for both the one and two-loop predictions, up to genus 400. Indeed both leading and subleading asymptotics of the coefficients a_g clearly agree, to a very high degree of precision, with our prediction (4.36). This also leads us to an important point. It is sometimes stated in the literature, e.g., [15, 16], that the one-instanton amplitude (4.35) cannot be deduced from the Painlevé I equation. This is not quite correct, in view of the connection between largeorder behavior and instanton effects. In fact, one could instead have derived the one-instanton amplitude from the asymptotics of the coefficients a_g , themselves derived from Painlevé I. It is easy to see that from the difference equation (4.28) one may obtain

$$a_g \sim \left(\frac{25}{192}\right)^g (2g)!,$$
 (4.37)

a result which at leading order precisely agrees with (4.36). A careful study of the difference equation (4.28) would thus, in principle, allow one to determine the subleading terms in the asymptotics of a_g , for large g, and therefore extract the one-instanton amplitude directly from large order.

5. Application II: Topological Strings on Local Curves

We shall now proceed into the realm of topological string theory, beginning with the case of topological strings on local curves.

5.1 Topological Strings and Matrix Models

Topological strings are defined as twisted $\mathcal{N} = 2$ sigma-models coupled to 2d gravity, and they provide a vast generalization of noncritical/minimal strings (where one considers conformal matter with $c \leq 1$ coupled to 2d gravity). As it is well known, topological strings come in two types, called the A-model and the B-model, which are related by mirror symmetry. The A-model provides a physical formulation of Gromov-Witten theory, while the B-model is deeply related to the theory of deformation of complex structures. In the last years it has become apparent that topological strings on CY threefolds share many of the remarkable properties of noncritical string theories, like integrability, but their geometrical structures are much richer.

It is natural to ask if topological strings on CY threefolds have a matrix model description, at least in some cases. In [5], Dijkgraaf and Vafa showed that the B–model, on certain CY geometries, is indeed equivalent to a matrix model (see [34] for a review of this development). This class of target geometries is of the form

$$uv = H(X, Y), (5.1)$$

where H(X, Y) is a polynomial in $X, Y \in \mathbb{C}$, and $u, v \in \mathbb{C}$. The nontrivial information about this geometry turns out to be encoded in the Riemann surface Σ described by H(X, Y) = 0. An important insight of the analysis of Dijkgraaf and Vafa is that the spectral curve of the matrix model is precisely the Riemann surface Σ , providing in this way a beautiful example in which the master field of the 1/N expansion generates the target geometry of a string theory.

More recently, the correspondence between matrix models and topological strings was extended to toric CY threefolds [6, 7]. This class of examples is very interesting since (in contrast to the geometries considered in [5]) they have mirror geometries. These geometries are CY threefolds described by an equation of the form (5.1), but where the variables X, Y now belong to \mathbb{C}^* . The proposal of [6, 7] is to regard these geometries as spectral curves of a matrix model. The open and closed string amplitudes of the B-model are then computed by the 1/N expansion associated to the spectral curve. Notice that one does not need to specify the matrix integral in order to compute these amplitudes; using the results of [36, 17] it is enough to specify the spectral curve in order to compute the 1/N expansion.

In the previous section we have computed one–instanton effects in one–cut matrix models in terms of data associated to the spectral curve. We can then use the correspondence of [6, 7] to apply our results to topological string theories described by this class of matrix models. The restriction to the one–cut case sill leaves a rather general class of CY backgrounds to explore, the so–called local curves. A special limit of the theory of local curves gives the theory of simple Hurwitz numbers studied for example in [20], which will be addressed in the next section.

5.2 Topological Strings on Local Curves

Local curves are toric CY manifolds of the form

$$X_p = \mathcal{O}(p-2) \oplus \mathcal{O}(-p) \to \mathbb{P}^1, \quad p \in \mathbb{Z}.$$
(5.2)

Topological string theory on X_p has received a lot of recent attention (see, *e.g.*, [42] and references therein). As explained in [43], the A-model on X_p has to be defined equivariantly, and the most natural choice (the equivariant CY case) corresponds to the antidiagonal action on the bundle (we refer the reader to [43] for further details). Of more interest to us in the present work is that the free energies at genus g on this geometry, $F_g^{X_p}(t)$, depend on a single complexified Kähler parameter t, associated to the complexified area of \mathbb{P}^1 . They can be computed in both the A and B-models.

In the A–model, the total partition function is given by

$$Z_{X_p} = \exp\left(F_{X_p}(g_s, t)\right), \qquad F_{X_p}(g_s, t) = \sum_{g=0}^{+\infty} g_s^{2g-2} F_g^{X_p}(t), \tag{5.3}$$

and near $t \to \infty, \, F_g^{X_p}(t)$ has the expansion

$$F_g^{X_p}(t) = \sum_{d=1}^{\infty} N_{g,d} e^{-dt},$$
(5.4)

where $N_{q,d}$ are the Gromov–Witten invariants of the CY manifold X_p at genus g and degree d.

The total partition function Z_{X_p} can be computed as a sum over partitions, by making use of the topological vertex formalism as described in [44]. In order to write the explicit resulting formula, we first have to introduce some notation. To begin with, define the q-number [n] as

$$[n] = q^{n/2} - q^{-n/2}, \qquad q = e^{g_s}.$$
(5.5)

A representation, R, of $U(\infty)$ is encoded by a Young tableau, labeled by the lengths of its rows $\{l_i\}$. The quantity

$$\ell(R) = \sum_{i} l_i \tag{5.6}$$

is the total number of boxes in the tableau. Another important quantity associated to a given tableau is

$$\kappa_R = \sum_i l_i (l_i - 2i + 1).$$
(5.7)

We finally introduce the quantity

$$W_R = q^{-\kappa_R/4} \prod_{\square \in R} \frac{1}{[\text{hook}(\square)]},$$
(5.8)

with hook(\square) the hook-length. With all this notation at hand, we may finally write the explicit expression for the topological string partition function on X_p , which is given by

$$Z_{X_p} = \sum_{R} W_R W_{R^t} q^{(p-1)\kappa_R/2} Q^{\ell(R)}, \quad Q = (-1)^p e^{-t},$$
(5.9)

where R^t denotes the transposed Young tableau (*i.e.*, the tableau where we have exchanged the rows with the columns).

Although (5.9) gives an all-genus expression, it is effectively an expansion in powers of Q. In order to obtain an expression for each $F_g^{X_p}(t)$ to all orders in Q, one usually appeals to mirror symmetry and the B-model. However, standard techniques of mirror symmetry do not work well when applied to local curves. The Riemann surface encoding the mirror geometry for local curves was proposed in [6] based on the direct analysis of the sum over partitions presented in [19], and later on some aspects of this mirror construction where confirmed from a more mathematical point of view [45]. The B-model geometry is encoded in the spectral curve

$$y(\lambda) = \frac{2}{\lambda} \left(\tanh^{-1} \left[\frac{\sqrt{(\lambda - a)(\lambda - b)}}{\lambda - \frac{a + b}{2}} \right] - p \tanh^{-1} \left[\frac{\sqrt{(\lambda - a)(\lambda - b)}}{\lambda + \sqrt{ab}} \right] \right), \tag{5.10}$$

which has genus zero. Although this curve is not algebraic, it is easy to see that when written in terms of the variables $X = \lambda, Y = e^y$ one obtains an algebraic equation for the \mathbb{C}^* variables X, Y, which leads to the mirror CY threefold (5.1). The advantage of writing the curve in the nonalgebraic form (5.10) is that, as explained in [6, 7], one can apply *verbatim* the standard matrix model technology that we use in this paper. The curve (5.10) may also be written in the form (3.14), with a moment function $M(\lambda)$ which has various nontrivial zeroes where the spectral curve is singular. The endpoints of the cut, a and b, are given by

$$a = (1 - \zeta)^{-p} (1 - \zeta^{\frac{1}{2}})^2, \quad b = (1 - \zeta)^{-p} (1 + \zeta^{\frac{1}{2}})^2, \tag{5.11}$$

where ζ is related to Q by the mirror map [19, 45]

$$Q = (1 - \zeta)^{-p(p-2)}\zeta.$$
 (5.12)

It was further conjectured in [6] that the free energies $F_g^{X_p}(t)$ can be obtained as the standard genus g free energies of a matrix model with spectral curve (5.10). And it was conjectured in [19] that, for $g \geq 2$, these free energies may be written as

$$F_g^{X_p}(t) = \frac{\mathcal{P}_g(\zeta, p)}{(\zeta - \zeta_c)^{5(g-1)}}, \quad \mathcal{P}_g(\zeta, p) = \sum_{i=1}^{5(g-1)} a_{g,i}(p) \,\zeta^i, \tag{5.13}$$

where

$$\zeta_c = \frac{1}{(p-1)^2} \tag{5.14}$$

is a critical point of the model. In fact, at this point, a zero x_0 of $M(\lambda)$ collides with the endpoint of the cut b, and we are left with a critical theory in the universality class of pure 2d gravity [19]. If one further takes the double–scaling limit,

$$\zeta \to \zeta_c, \quad g_s \to 0, \quad z \text{ fixed},$$
 (5.15)

where

$$z^{5/2} = g_s^{-2} \frac{(p-1)^8}{4(1-\zeta_c)^3} (\zeta_c - \zeta)^5,$$
(5.16)

then the total free energy (5.3) becomes the free energy of pure 2d gravity.

5.3 Instanton Effects and Large–Order Behavior

In [6] the matrix model description, based on the spectral curve (5.10), was used to study nonperturbative effects in this topological string theory. The spectral curve (5.10) has a nontrivial saddle x_0 , which is the solution to

$$M(x_0) = 0. (5.17)$$

For the cases p = 3 and p = 4 the relevant solutions have been determined in [6]; they are given by

$$x_0 = \frac{4ab}{(\sqrt{a} - \sqrt{b})^2}, \qquad p = 3,$$
(5.18)

and

$$x_0 = \frac{2\sqrt{ab}}{\sqrt{a} - \sqrt{b}}, \qquad p = 4.$$
 (5.19)

In [6] it was argued that this saddle controls the large–order behavior of $F_g^{X_p}(t)$, at any value of t. We shall now show that this is indeed the case, and that the one and two–loop results $\mu_{1,2}$ computed in terms of the spectral curve (5.10) control the subleading large g asymptotics. The

instanton action for an eigenvalue tunneling from b to x_0 has already been computed in [6]; it is given by the rather formidable expression

$$A(Q) = F(x_0) - F(a), (5.20)$$

where

$$F(x) = -\log(f_1(x)) \left(\log(f_1(x)) - 2\log\left(1 + \frac{2f_1(x)}{(\sqrt{a} - \sqrt{b})^2}\right) + \log\left(1 + \frac{2f_1(x)}{(\sqrt{a} + \sqrt{b})^2}\right) \right) - 2\operatorname{Li}_2\left(-\frac{2f_1(x)}{(\sqrt{a} - \sqrt{b})^2}\right) - 2\operatorname{Li}_2\left(-\frac{2f_1(x)}{(\sqrt{a} + \sqrt{b})^2}\right) - \log\frac{(a - b)^2}{4}\log x - p\log(f_2(x)) \left(\log(f_2(x)) + 2\log\left(1 - \frac{f_2(x)}{2\sqrt{ab}}\right) - \log\left(1 - \frac{2f_2(x)}{(\sqrt{a} + \sqrt{b})^2}\right) \right) - 2p\operatorname{Li}_2\left(-\frac{f_2(x)}{2\sqrt{ab}}\right) + 2p\operatorname{Li}_2\left(\frac{2f_2(x)}{(\sqrt{a} + \sqrt{b})^2}\right) + \frac{p}{2}(\log x)^2 + p\log(\sqrt{a} + \sqrt{b})^2\log x,$$
(5.21)

and

$$f_1(x) = \sqrt{(x-a)(x-b)} + x - \frac{a+b}{2},$$

$$f_2(x) = \sqrt{(x-a)(x-b)} + x + \sqrt{ab}.$$
(5.22)

In these expressions a and b are the endpoints of the cut as usual, given in (5.11).

The one and two-loop coefficients are again given by the general expressions (3.61) and (3.63), as in the previous section. We shall now compare the analytic results to the large-order behavior of the perturbation series for the case of the local curve X_3 (p = 3). According to (2.16), the leading and subleading asymptotic behavior of F_g should be given by

$$F_g = \frac{A^{-2g-\frac{5}{2}}}{\pi} \Gamma\left(2g - \frac{5}{2}\right) \mu_1 \left[1 + \frac{\mu_2 A}{2g + \frac{3}{2}} + \mathcal{O}\left(\frac{1}{g^2}\right)\right].$$
 (5.23)

As explained in section 2.3, we can independently test the predictions for the instanton action, as well as the one and the two-loop results, by applying Richardson transformations to the modified sequences (2.22)–(2.25). Notice that all these quantities depend on the B-model modulus ζ . For simplicity, we shall restrict our analysis to the range $0 < \zeta < \zeta_c = \frac{1}{4}$, where the endpoints of the cut, as well as the instanton action, are real. Fig. 13 shows the inverse square root of the sequence Q_g in (2.22) and its first three Richardson transforms, at two specific values of ζ . The straight line is the prediction for the instanton action, A. As is evident from the plot, and even though we only use data up to genus g = 8, the third Richardson transform already falls on the straight line. The mismatch between numerical extrapolation and the prediction is of order 0.02%. Analogously, we may check the one and two-loop results. In Fig. 14 and Fig. 15 we plot the modified sequences, (2.24) and (2.25), together with the corresponding Richardson transforms, again at two fixed values of the Kähler modulus. As explained in section 2.3, the predictions for their leading asymptotics are μ_1 , respectively μ_2 , which are shown in the figures as straight lines. Again, this is confirmed by the Richardson transforms, clearly converging to the prediction from instanton calculus. The error in here is of order 1%.

Similar graphs can be produced at any other point in moduli space. Fig. 16 shows the asymptotic value of the instanton action, as approximated by the third Richardson transform,

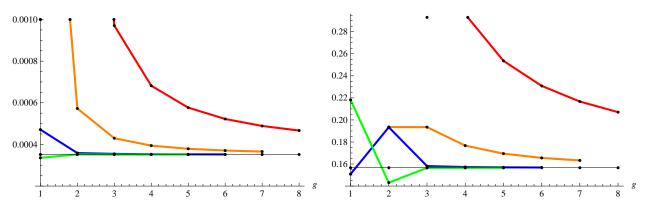


Figure 13: The sequence $\sqrt{1/Q_g}$ and the corresponding Richardson transforms for the local curve X_3 , at fixed values $\zeta = 0.24$ (left) and $\zeta = 0.15$ (right). The leading asymptotics are predicted to be given by the instanton action $A(\zeta)$, shown as a straight line. The error for the available degree g = 8 is 0.014% at $\zeta = 0.24$, respectively 0.025% at $\zeta = 0.15$.

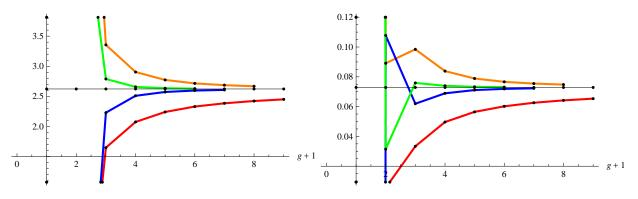


Figure 14: The sequence $\pi F_g A^{2g-\frac{5}{2}}/\Gamma(2g-\frac{5}{2})$ and its Richardson transforms for the local curve X_3 , at fixed values $\zeta = 0.24$ (left) and $\zeta = 0.15$ (right). The prediction for the asymptotic value is the one–loop result μ_1 , shown as a straight line. The error is 0.49% at $\zeta = 0.24$, respectively 0.58% at $\zeta = 0.15$.

divided by the corresponding analytical prediction, and plotted as a function of the modulus over $0 < \zeta < 1/4$. This quotient is indeed very close to one, as it should be from our discussion. Similarly, in Fig. 17 we plot the asymptotic results for μ_1 and μ_2 , divided by the corresponding analytic predictions, as functions of ζ . Notice that while the agreement is excellent over most of moduli space, as one approaches $\zeta \sim 0$ the deviation from the predicted value increases. This is again due to the divergence of the instanton action at this particular point of moduli space. Indeed in this region, the Richardson transforms converge too slowly to fall on one line, at low genus g < 10. In order to obtain full agreement one would need higher–genus data, which is out of our scope in this paper.

We have performed similar checks of our predictions for the local curve X_4 , also obtaining agreement to very high precision, and further strengthening our analytical results.

5.4 Spacetime Interpretation of the Instanton Effects

As we have seen in (3.57), the instanton action can be computed as a contour integral from the endpoint of the cut to the saddle x_0 . This contour integral measures the potential difference between the cut C and x_0 . When the spectral curve corresponds to a double-scaled matrix model, this instanton action should correspond to the disk amplitude for a D-instanton in noncritical

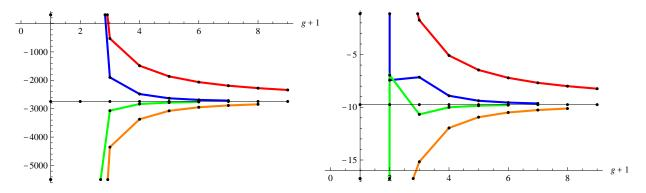


Figure 15: The sequence (2.25) for the local curve X_3 and its Richardson transforms, at $\zeta = 0.24$ (left) and $\zeta = 0.15$ (right), with leading asymptotics predicted to be given by the two-loop result μ_2 . The error is 1.38% at $\zeta = 0.24$, respectively 1.04% at $\zeta = 0.15$.

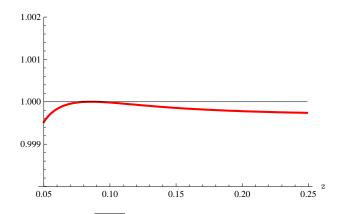


Figure 16: The asymptotic value of $\sqrt{1/Q_g}$ for the local curve X_3 as extracted from the third Richardson transform as a function of ζ , divided by the analytic prediction for the instanton action. For $\zeta > 0.05$, the error is always less than 0.03%.

string theory. These D-instanton configurations have been identified in terms of ZZ branes, and it has also been verified that indeed the matrix model computation agrees with the disk amplitude for a ZZ brane [13]. Equivalently, the ZZ disk amplitude can be calculated as the difference between the disk amplitudes for two FZZT branes located, respectively, at the branch cut of the curve and at the pinched point of the curve. It turns out that, for topological string theory on local curves, there is a similar interpretation of the instanton action in terms of D-branes, as well as a spacetime interpretation in terms of domain walls.

The natural branes for the A-model on a toric CY manifold are the Harvey–Lawson branes, first studied in this context in [46]. The mirrors of these branes are just points in the spectral curve of the B-model. Two branes located at points z_0 and z_1 define an interpolating domain wall in the underlying type II theory. The tension of this domain wall is given by the difference of D-brane superpotentials [46]

$$W(z_1) - W(z_0) = \int_{z_0}^{z_1} \mathrm{d}z \, y(z). \tag{5.24}$$

When z_0 and z_1 correspond, respectively, to the endpoint of the cut and the saddle x_0 , (5.24) is exactly the instanton action computed in (3.57). The connection between instanton actions in the matrix model and tensions of domain walls was already made in [5] for the backgrounds

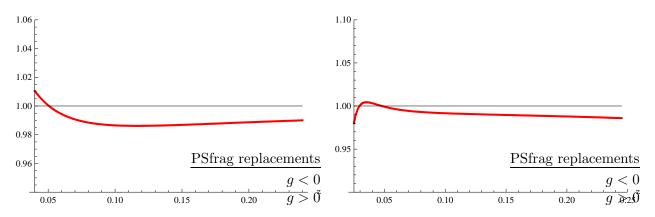


Figure 17: The left figure shows μ_1 as extracted from the perturbative series using the third Richardson transform of the sequence (2.24), divided by the corresponding analytical prediction, and plotted over the range $0 < \zeta < 1/4$. Similarly, the second figure shows the asymptotic result for μ_2 as obtained from the perturbative series using (2.25), again divided by the corresponding analytic prediction. The typical error is about 1.5%.

considered therein. At the same time, (5.24) can be regarded as the difference between two disk amplitudes for D-branes located at z_1 and z_0 . We then see that the role of FZZT branes in noncritical string theory is played by the Harvey–Lawson branes in topological string theory on local CY threefolds. Indeed, it can be easily seen [6] that, in the case of local curves, the toric branes become FZZT branes near the critical point describing 2d gravity. On the other hand, the saddle x_0 that we have been considering (and which leads to an extremum of the superpotential) gives a topological string analogue of the ZZ brane.

A more invariant way of writing (5.24), by taking into account the full six-dimensional geometry of the CY, is

$$A = \int_{\Gamma} \Omega, \qquad \Gamma = [C_1 - C_0], \qquad (5.25)$$

where Ω is the holomorphic (3,0) form on the CY, and Γ is a three–cycle interpolating between the two–cycles $C_{0,1}$ associated to $z_{0,1}$ in the full geometry. This is indeed the general form for disk amplitudes of B–branes presented in [47].

It is interesting to notice that usually the nonperturbative effects due to B-branes considered in the literature involve the hypermultiplet moduli, since a B-brane supported on a curve will couple to the Kähler form, and not to Ω [48, 49]. This type of D-instanton effects (which in some cases can be computed exactly [50]) cannot however be related to the large-order behavior of the topological string amplitudes, which depend on the vector multiplet moduli. On the other hand, domain walls interpolating between two B-branes *can* couple to Ω and therefore have the right structure to control the large-order behavior of topological string perturbation theory. In this paper we have checked this for a restricted class of toric geometries, but we expect this fact to be true in the more general case, for an appropriate choice of the domain wall.

6. Application III: Hurwitz Theory

We finally proceed to our last example, Hurwitz theory.

6.1 Hurwitz Theory

Hurwitz theory studies branched covers of Riemann surfaces. Here, we shall restrict ourselves to the coverings of a sphere \mathbb{P}^1 (the "target") by surfaces of genus g (the "worldsheets"). The covering maps will be restricted to have only simple branch points. The number of disconnected coverings of degree d with these topological characteristics is counted by the so-called simple Hurwitz number, which we denote by $H_{g,d}^{\mathbb{P}^1}(1^d)$. It can be computed, in classical Hurwitz theory, in terms of representation theory of the symmetric group:

$$H_{g,d}^{\mathbb{P}^1}(1^d) = \sum_{\ell(R)=d} \left(\frac{d_R}{\ell(R)!}\right)^2 (\kappa_R/2)^{2g-2+2d}.$$
 (6.1)

Here the sum is over Young tableaux R, with a fixed number of boxes $\ell(R)$ equal to the degree d, and d_R is the dimension of R regarded as a representation of the symmetric group S_d . The quantity κ_R was defined in (5.7).

We can now define the total partition function of Hurwitz theory as a generating functional for simple Hurwitz numbers,

$$Z^{\mathrm{H}}(t_{H}, g_{H}) = \sum_{g \ge 0} g_{H}^{2g-2} \sum_{d \ge 0} \frac{H_{g,d}^{\mathbb{P}^{1}}(1^{d})}{(2g-2+2d)!} Q^{d},$$
(6.2)

where $Q = e^{-t_H}$ and g_H can be regarded as formal parameters keeping track of the degree and the genus, respectively. This partition function can be written as

$$Z^{\rm H}(t_H, g_H) = \sum_R \left(\frac{d_R}{|\ell(R)|!}\right)^2 g_H^{-2\ell(R)} e^{g_H \kappa_R/2} Q^{\ell(R)}.$$
 (6.3)

The free energy log Z^{H} describes *connected*, simple Hurwitz numbers $H_{a,d}^{\mathbb{P}^1}(1^d)^{\bullet}$,

$$F^{\rm H} = \log Z^{\rm H} = \sum_{g \ge 0} g_H^{2g-2} \sum_{d \ge 0} \frac{H_{g,d}^{\mathbb{P}^1}(1^d)^{\bullet}}{(2g-2+2d)!} Q^d, \tag{6.4}$$

and it has the genus expansion

$$F^{\rm H}(g_H, t_H) = \sum_{g=0}^{\infty} g_H^{2g-2} F_g^{\rm H}(Q_H).$$
(6.5)

This theory is in fact a topological string theory in disguise. It can be realized as a special limit of the type–A theory on local curves X_p with Kähler parameter t that we studied in the previous section [19], namely the limit

 $p \to \infty, \qquad t \to \infty, \qquad g_s \to 0,$ (6.6)

while the new parameters g_H and t_H , which are defined by

$$g_H = pg_s, \qquad e^{-t_H} = (-1)^p p^2 e^{-t},$$
(6.7)

are kept fixed. As in the case of the theory on local curves, there is a B-model mirror to this theory. Its natural coordinate χ is related to the A-model coordinate $Q = e^{-t_H}$ by the mirror map

$$\chi e^{-\chi} = Q, \tag{6.8}$$

which can indeed be understood as an appropriate limit of (5.12) for $p \to \infty$ [19]. The inverse mirror map is provided by Lambert's W function [51],

$$\chi = -W(-Q) = \sum_{k=1}^{\infty} \frac{k^{k-1}}{k!} Q^k,$$
(6.9)

which has convergence radius $Q_c = e^{-1}$ or $\chi = 1$. The large-radius region corresponds to $Q \to 0$ (and also to $\chi \to 0$). The spectral curve characterizing the B-model is of the form

$$y(h) = 2 \tanh^{-1} \left[2 \frac{\sqrt{(a-h)(b-h)}}{2h - (a+b)} \right] - \sqrt{(a-h)(b-h)},$$
(6.10)

where the endpoints of the cut are given by

$$b = (1 + \chi^{\frac{1}{2}})^2, \quad a = (1 - \chi^{\frac{1}{2}})^2.$$
 (6.11)

The above spectral curve can also be read from the saddle–point description of the sum over partitions (6.3) given in [52, 20].

Hurwitz theory has been extensively studied in the mathematical literature, and these studies have unveiled interesting properties. As shown in [53], the higher–genus free energies $F_g^{\rm H}(Q)$, when expressed in terms of the mirror coordinate χ , have a very simple structure, namely

$$F_0^{\rm H}(\chi) = \frac{\chi^3}{6} - \frac{3\chi^2}{4} + \chi,$$

$$F_1^{\rm H}(\chi) = -\frac{1}{24} \Big(\log(1-\chi) + \chi \Big),$$

$$F_g^{\rm H}(\chi) = \frac{P_g(\chi)}{(1-\chi)^{5(g-1)}}, \quad P_g(\chi) = \sum_{i=2}^{3g-3} c_{g,i} \chi^i, \quad g \ge 2.$$
(6.12)

Moreover, the polynomials $P_g(\chi)$ have the property

$$P_g(1) = 4^{g-1}a_g, \quad g \ge 2, \tag{6.13}$$

where a_g is the genus g free energy of 2d gravity appearing in (4.29). Therefore, in the double-scaling limit

$$\chi \to 1, \qquad g_H \to 0, \qquad g_H^{-2} (1-\chi)^5 = 4\kappa^{\frac{5}{2}},$$
(6.14)

the total free energy of Hurwitz theory becomes (4.29)

$$F^{\rm H}(g_H, t_H) \to F_{\rm ds}(\kappa),$$
 (6.15)

and one recovers 2d gravity at the critical point. This was first pointed out at genus zero in [20] and then established at all genera in [19], using the results of [53].

Another interesting result concerning Hurwitz theory was obtained in [54], where the total free energy was shown to satisfy the Toda equation,

$$\exp\left(F^{\rm H}(g_H, t_H + g_H) + F^{\rm H}(g_H, t_H - g_H) - 2F^{\rm H}(g_H, t_H)\right) = g_H^2 e^t \partial_{t_H}^2 F^{\rm H}(g_H, t_H).$$
(6.16)

This equation is the analogue for this model of the pre-string equation (4.6) for the quartic matrix model. One can directly derive from (6.16) that the double-scaled specific heat satisfies the Painlevé I equation (4.26), providing in this way yet another derivation of the result in [19]. We have used the Toda equation to compute Hurwitz amplitudes up to genus 16, and some of these results are presented in appendix A.2.

6.2 Instanton Effects and Large–Order Behavior

Let us now turn to the computation of the one–instanton quantities. From the curve (6.10) we find the moment function,

$$M(h) = \frac{2}{\sqrt{(a-h)(b-h)}} \tanh^{-1} \left[2\frac{\sqrt{(a-h)(b-h)}}{2h - (a+b)} \right] - 1,$$
(6.17)

where the nontrivial saddle-point is defined by

$$M(h_0) = 0, (6.18)$$

or

$$\frac{2}{\sqrt{(a-h_0)(b-h_0)}} \tanh^{-1} \left[2\frac{\sqrt{(a-h_0)(b-h_0)}}{2h_0 - (a+b)} \right] = 1.$$
(6.19)

This equation can be written in a simpler way by defining w as

$$h_0 = 4\sqrt{\chi} \cosh^2\left(\frac{w}{2}\right) + (1 - \sqrt{\chi})^2.$$
 (6.20)

In terms of these variables, equation (6.19) simply reads

$$\frac{w}{\sinh(w)} = \sqrt{\chi}.$$
(6.21)

Even though we cannot solve analytically for $h_0(\chi)$, we can solve (6.19) to find $h_0(\chi)$ near $\chi = 0, 1$ as a power series. Near the critical point $\chi = 1$, it is easy to see that $h_0(\chi)$ has a Taylor series expansions in powers of $\xi = 1 - \chi$

$$h_0(\chi) = 4 + \xi + \frac{4}{5}\xi^2 + \cdots$$
 (6.22)

Near $\chi = 0$, the power series solution is more complicated. At leading order it is easy to find that

$$w \sim -\frac{1}{2}\log(\chi) + \log(-\log(\chi)),$$
 (6.23)

which yields

 $h_0(\chi) \sim -\log \chi + 2\log(-\log \chi), \qquad \chi \to 0.$ (6.24)

The corrections to the leading asymptotics (6.23) can be obtained following a method exposed, for example, in [55]. The full solution can be written as

$$w = \log(-\log(\frac{\sqrt{\chi}}{2})) - \frac{1}{2}\log(\chi) + v, \qquad (6.25)$$

where v is a power series

$$v = \sum_{j,k,m} c_{jkm} \mu^j \sigma^k \tau^m \tag{6.26}$$

in the variables

$$\sigma = \frac{1}{\log(\chi)}, \qquad \tau = \frac{\log(-\log(\chi))}{\log(\chi)}, \qquad \mu = \left(\frac{\chi}{\log(\chi)}\right)^2. \tag{6.27}$$

The coefficients c_{jkm} can be explicitly written as

$$c_{jkm} = -\oint \frac{\mathrm{d}z}{2\pi \mathrm{i}} \frac{\mathrm{e}^{(j-1)z} z^{k+1} (-1)^m}{(\mathrm{e}^{-z} - 1)^{j+k+m+1}} \frac{(j+k+m)!}{j!k!m!} + \oint \frac{\mathrm{d}z}{2\pi \mathrm{i}} \frac{\mathrm{e}^{jz} z^k (-1)^m}{(\mathrm{e}^{-z} - 1)^{j+k+m}} \frac{(j+k+m-1)!}{j!(k-1)!m!}.$$
(6.28)

The instanton action

$$A(\chi) = \int_{b}^{h_{0}(\chi)} \mathrm{d}h \, y(h)$$
(6.29)

can now be computed explicitly as a function of h_0 as

$$A(\chi) = (b-a)\left(\gamma \cosh^{-1}(\gamma) - \sqrt{\gamma^2 - 1}\right) - \frac{(a-b)^2}{8}\left(\cosh^{-1}(\gamma) + \gamma\sqrt{\gamma^2 - 1}\right), \quad (6.30)$$

where

$$\gamma = \frac{1}{b-a}(2h_0(\chi) - a - b).$$
(6.31)

Using the above results for the behavior of h_0 near $\chi = 0, 1$, we can also find the behavior of the instanton action near these points. At the critical point, one finds

$$\frac{1}{g_s}A(\chi) \to \frac{8\sqrt{3}}{5}\kappa^{5/4} + \cdots, \quad \chi \to 1,$$
 (6.32)

where κ is the double-scaled variable introduced in (6.14). Of course, this is the expected universal, double-scaled result of (4.32). Near $\chi = 0$, we find

$$A(\chi) \sim \frac{1}{2} (\log \chi)^2, \quad \chi \to 0.$$
 (6.33)

We may now compare our predictions with the numerical asymptotics of F_g . The moduli space of χ can be divided into the six segments shown in Fig. 18, and we have tested our predictions in each of them. They have the following characteristics:

- The simplest case to study is the real interval $0 < \chi < 1$. Here, there is one single instanton with real action, corresponding to an eigenvalue tunneling from b to the saddle x_0 on the right of the cut, and all F_q are also real.
- As χ moves to the right of [0, 1], beyond the critical point at $\chi = 1$, the only solutions to M(h) = 0 are located inside the cut and the instanton action becomes purely imaginary while $\mu_{1,2}$ remain real. The F_g oscillate in sign.
- It turns out that there is no systematic difference between the regions I–VI away from the real axis. The instanton action as well as $\mu_{1,2}$ and of course F_g are generically complex, in spite of which our predictions continue to hold.
- When χ lies on the negative real line, the endpoints of the cut move away from the real axis and become complex conjugate. There are now two saddle-point solutions, x_0 and x_0^* , complex conjugate to each other, and accordingly *two* instanton solutions with conjugate actions, one corresponding to an eigenvalue tunneling from b to x_0 and another from $a = b^*$ to x_0^* , as shown in Fig. 19. Therefore the F_g are real, with asymptotics of the form (2.19) involving a cosine. Notice that this is very similar to a mechanism for the local curve, first observed in [6].

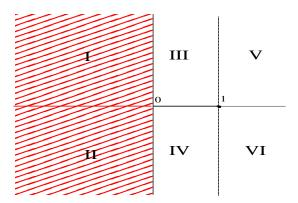


Figure 18: The moduli space of Hurwitz theory.

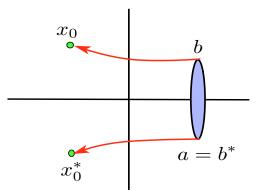


Figure 19: At negative parameter χ , the endpoints of the cut become complex conjugate to each other and a second instanton solution appears, going from $a = b^*$ to x_0^* .

As before, the one and two-loop coefficients are given by (3.61) and (3.63), evaluated for the moment function (6.17). The saddle-point solution has to be evaluated numerically. The instanton action, as well as μ_1 and μ_2 , are well-defined over the whole complex plane of the modulus χ . Fig. 20 and Fig. 21 show the inverse square root of the sequence Q_g in (2.22) and of the corresponding Richardson transforms, alongside with the prediction of instanton calculus for the instanton action, at values of the modulus $\chi = 0.5$, $\chi = 1.5 + i$, and $\chi = -1 - 0.5i$. In Fig. 22 we compare the sequence $\pi F_g |A|^{2g-5/2}/(\Gamma(2g-\frac{5}{2})|\mu_1|)$ for Hurwitz theory, together with the prediction $2 \cos \left((2g - \frac{5}{2}) \theta_A + \theta_{\mu_1} \right)$, at $\chi = -0.5$ and $\chi = -3$. Fig. 23 and Fig. 24 show the modified sequences, (2.24) and (2.25), with leading asymptotics given by the one and two-loop fluctuations around the one-instanton configuration, together with the analytic prediction. Indeed, the agreement is again quite spectacular.

7. Conclusions and Outlook

In this paper we have extended classical results on the connection between instanton effects and the large–order behavior of perturbation theory to the realm of general, one–cut matrix models and topological strings. After having performed a detailed one–instanton computation, up to two loops, we have tested this connection in both the standard quartic matrix model off–criticality and in its double–scaled limit, 2d gravity. Combining our results with the holographic matrix model descriptions of topological string theory on toric backgrounds [6, 7], we have further provided a

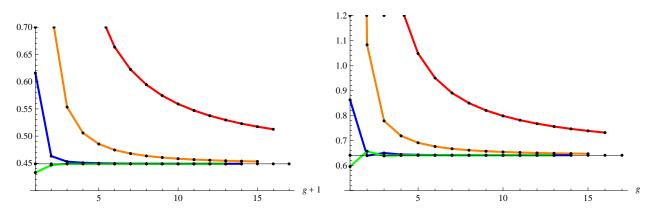


Figure 20: The left figure shows the sequence $(\operatorname{Re}(Q_g^{-1}))^{1/2}$ for Hurwitz theory, together with its Richardson transforms. The straight line shows the corresponding prediction $(\operatorname{Re}(A^2))^{1/2}$, at $\chi = 0.5$. On the right, the same for $\chi = 1.5 + i$. The available degree is g = 16, the error is 4×10^{-6} % at $\chi = 0.5$, and 7×10^{-6} % at $\chi = 1.5 + i$.

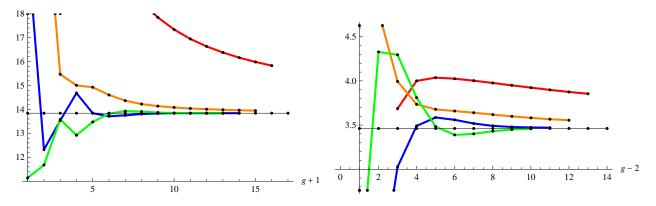


Figure 21: On the left, the sequences $(\operatorname{Re}(Q_g^{-1}))^{1/2}$ with its Richardson transforms and the prediction $(\operatorname{Re}(A^2))^{1/2}$, at $\chi = -1 - 0.5i$ (straight line). On the right, we show the same for the imaginary parts. The errors at g = 16 are 0.01% and 0.08%, respectively.

computation of nonperturbative effects in certain topological string models, and we have verified in detail that they precisely capture the large–order behavior of the perturbative amplitudes. It is important to point out that the precise agreement we find up to two loops strongly supports our claim that we have identified important nonperturbative effects in these models. This is also a strong check of the instanton/large–order correspondence proposed in this paper, as well as of the proposal of [6, 7] for describing topological string theories on toric backgrounds in terms of dual matrix models.

From the mathematical point of view, we have presented precise conjectures for the large– order behavior of the F_g amplitudes, which are well–defined objects in all the cases we have considered. The simplest case is of course the proposed asymptotics (4.36), for the free energy of pure gravity, but the asymptotics of Hurwitz theory (*i.e.*, the Hurwitz numbers) should also be of mathematical interest as they may provide new insight into this enumerative problem.

Our work raises various problems and, at the same time, suggests various venues for future research, to which we hope to return in the near future. Let us thus finish this paper by listing some of them.

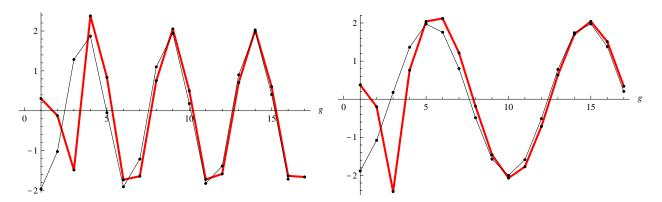


Figure 22: The sequence $\pi F_g |A|^{2g-5/2}/(\Gamma(2g-\frac{5}{2})|\mu_1|)$ for Hurwitz theory, together with the prediction $2\cos\left(\left(2g-\frac{5}{2}\right)\theta_A+\theta_{\mu_1}\right)$, at $\chi=-0.5$ (left) and $\chi=-3$ (right). The error at genus 16 is of order 3%.

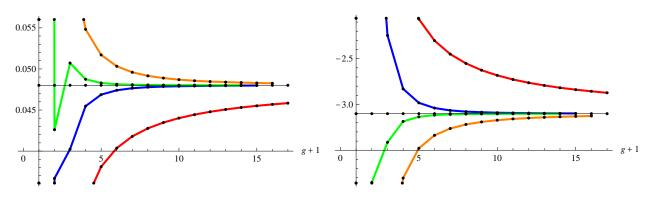


Figure 23: The left figure shows $\pi A^{2g-\frac{5}{2}}F_g/\Gamma(2g-\frac{5}{2})$ for Hurwitz theory, and its Richardson transforms, at $\chi = 0.5$. The leading asymptotics are predicted by μ_1 , shown as a straight line. On the right, we plot the analogous sequence (2.25), together with the expected leading asymptotic value μ_2 (straight line). The error at g = 16 is 0.009% for μ_1 , and 0.012% for μ_2 .

- One model we have not studied in here is topological string theory on the resolved conifold. It is known (see, for example, [34] and references therein) that this theory can be described by a Hermitian matrix model with a potential of the form $(\log x)^2$, which has a global minimum at x = 1 and no saddles. In principle, the way to address the large-order behavior in such cases is to deform the model, in order to obtain an unstable potential with a calculable one-instanton amplitude. The original potential is then recovered by analytic continuation [32, 24]. However, we have not found a suitable deformation which makes it possible to find the large-order behavior for this potential. In fact, we would face the exact same problems if we were to address the large-order behavior of the perturbation series for the ground-state energy of a $(\log x)^2$ potential in quantum mechanics. This is a situation which, to the best of our knowledge, has also not been addressed in the literature.
- Our work may be straightforwardly generalized to more complicated matrix models. For example, one could consider two-matrix models. Instanton effects in two-matrix models have been computed at leading order in [56], and near the critical point in [57], but it would be interesting to have exact results beyond leading order and off-criticality. Also, a more geometric formulation of the instanton contribution computed in this paper, along the lines of the approach in [17], would be desirable. Although our expressions only depend

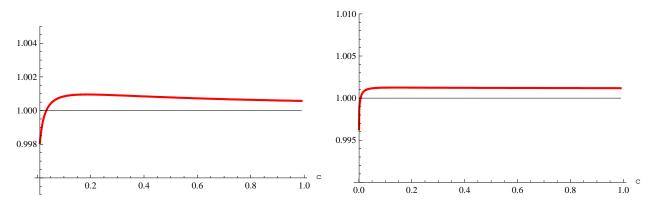


Figure 24: The left figure shows μ_1 as a function of χ for Hurwitz theory, as extracted from the perturbative series using the third Richardson transform of the sequence (2.24), divided by the corresponding analytical prediction. Similarly, the second figure shows the asymptotic result for μ_2 as obtained from the perturbative series using (2.25), again divided by the corresponding analytic prediction. For $\chi > 0.01$, the error is of order 0.1%.

on the form of the spectral curve, they are only suitable in principle for a genus–zero curve written in the form (3.14).

- In this work we have restricted ourselves to the analysis of the one-instanton sector, but the nonperturbative completion of the theory involves k-instanton sectors corresponding to the tunneling of k eigenvalues. One can easily extend the framework of [15], adopted in here, to compute these effects. Results for the two-instanton sector near the critical point have been obtained in [58]. It would be interesting to make a detailed analysis of the multi-instanton sectors off-criticality.
- A possibly interesting check of our one and two-loop results for 2d gravity involves rederiving them directly in the continuum Liouville theory, where instanton effects are described by D-brane instantons with ZZ boundary conditions [10, 11, 12, 13].
- It would also be interesting to rigorously verify some of the proposals for the asymptotic behaviors that we have put forward, beyond the numerical tests already performed in this paper. It seems very likely that the asymptotics of pure gravity can be established via a detailed analysis of the difference equation (4.28). One may also envisage that the two-loop instanton computation could be checked using the methods developed in [59, 60, 61].
- More generally, it would be rather interesting to provide a more rigorous foundation for the validity of the dispersion relation (2.8), in both cases of matrix models and string theory. We should add however that, to the best of our knowledge, this kind of relation has only been properly justified in quantum mechanical models. In most examples of field theory such a relation is simply assumed to be true, and later tested *a posteriori* by explicit computations [23]. In spite of this, there might be some hope to further develop this line of research in the specific case of matrix models.
- Nonperturbative effects of order e^{-N} can be also found in models defined by sums over partitions, such as the case of two-dimensional Yang-Mills [62, 63]. These effects have been used in holographic descriptions of topological string theory [64, 65]. It would thus

be interesting to see if there is any relation between this description and the one we have proposed (and carefully tested) in terms of matrix models.

- The topological string models we have studied in this paper are not very conventional, since they correspond to toric diagrams with intersecting lines, and this is reflected in the fact that their spectral curve is pinched. One could smooth out these models by resolving the singularity, obtaining in this way a spectral curve of genus-one with two cuts. In the context of noncritical string theory, this process is interpreted as adding ZZ branes to the background [41]. It would be very interesting to see if this leads to some geometric transition from the local curve backgrounds to other topological string backgrounds.
- For us, the most pressing problem is to extend the analysis in this paper to more complicated topological string models. The first case to address is that of matrix models with multiple cuts, since this would make it possible to compute nonperturbative effects on new and interesting toric backgrounds, such as the case of local P². This would also be an important step in further strengthening our understanding of nonperturbative effects in topological string theory, and might give precious hints for the future study of these effects in compact backgrounds.
- Although we have used the matrix model description of [6, 7] to compute nonperturbative effects in topological string theory, we have not provided a full nonperturbative definition of these models in this work. The reason is that the effects we have described in here only depend on the geometry of the spectral curve, and thus it was not necessary to write any topological string theory partition function explicitly as a matrix integral. In fact, it might happen that there is more than one way to do this, since two matrix models with different potentials and different finite N partition functions might nevertheless have the same spectral curve, and therefore the same 1/N expansion and one-instanton amplitudes. As such, it would be important to go beyond the calculation of instanton effects and provide a full nonperturbative, holographic definition of topological string theories on toric backgrounds, in terms of matrix integrals.

Acknowledgments

We would like to thank Vincent Bouchard, Frederik Denef, Nobuyuki Ishibashi, Albrecht Klemm, Steven Orszag, Sara Pasquetti, Daniel Robles–Llana, Stevo Stevic, Jörg Teschner, Alessandro Tomasiello and Cumrun Vafa for useful discussions and/or correspondence.

A. Explicit Higher–Genus Formulae

In this appendix we present some explicit expressions for free energies at high genera, in both the quartic matrix model and Hurwitz theory. This is just a partial list of our results, as most formulae quickly become too intricate to put in print. In spite of this, we hope these explicit expressions may be of future interest (and, as far as we know, have never been computed before).

A.1 Quartic Matrix Model

As we have reviewed in section 4, an algorithm for computing free energies in the quartic matrix model was put forward in [18], and we have applied it up to genus g = 10. Here, we present a

partial list of our final results. In [18], the quartic free energies were computed up to genus two, with the result (here t = 1)

$$F_0(\alpha^2) = -\frac{1}{2} \log(\alpha^2) - \frac{1}{24} (1 - \alpha^2) (9 - \alpha^2), \qquad (A.1)$$

$$F_1(\alpha^2) = \frac{1}{12} \log \left(2 - \alpha^2\right),$$
 (A.2)

$$F_2(\alpha^2) = \frac{1}{6!} \frac{(1-\alpha^2)^3}{(2-\alpha^2)^5} \left(82 + 21\alpha^2 - 3\alpha^4\right).$$
(A.3)

It was further conjectured that, for genus $g \ge 2$, the general structure of the free energies should be of the form

$$F_g(\alpha^2) = \frac{(1-\alpha^2)^{2g-1}}{(2-\alpha^2)^{5(g-1)}} \mathcal{P}_g(\alpha^2),$$
(A.4)

with $\mathcal{P}_g(\alpha^2)$ a polynomial in α^2 such that

$$\mathcal{P}_g(\alpha^2 = 1) = \frac{1}{2 \cdot 6^{2g-1}} \frac{(4g-3)!}{g!(g-1)!}.$$
(A.5)

Using the exact same procedure as in [18], we have extended the analysis up to genus ten, verifying both conjectures above. In particular, we have obtained at genus three

$$\mathcal{P}_{3}(\alpha^{2}) = -\frac{1}{9072} \left(17260 + \alpha^{2} \left(-32704 + 9\alpha^{2} \left(-325 + 95\alpha^{2} - 15\alpha^{4} + \alpha^{6} \right) \right) \right), \tag{A.6}$$

which can be explicitly compared to another genus three calculation performed in [66, 67], with both results in complete agreement. At genus four, we obtained

$$\mathcal{P}_{4}(\alpha^{2}) = -\frac{1}{38880} \left(-1421392 + \alpha^{2} \left(12438536 + \alpha^{2} \left(-13719796 + 27\alpha^{2} \left(-15694 + 5810\alpha^{2} - 1456\alpha^{4} + 238\alpha^{6} - 23\alpha^{8} + \alpha^{10} \right) \right) \right) \right),$$
(A.7)

and at genus five

$$\mathcal{P}_{5}(\alpha^{2}) = -\frac{1}{85536} \left(-383964880 + \alpha^{2} \left(-1573981616 + \alpha^{2} \left(7592114712 + \alpha^{2} \left(-6114807776 + 81\alpha^{2} \left(-781725 + 326811\alpha^{2} - 101961\alpha^{4} + 23535\alpha^{6} + -3915\alpha^{8} + 445\alpha^{10} - 31\alpha^{12} + \alpha^{14} \right) \right) \right) \right).$$
(A.8)

Finally, at genus six the free energy follows from the polynomial

$$\mathcal{P}_{6}(\alpha^{2}) = -\frac{1}{79606800} \left(139728961867968 + \alpha^{2} \left(-369974786833952 + \alpha^{2} \left(-955888270184512 + 3\alpha^{2} \left(1037832523698416 + \alpha^{2} \left(-662581722466844 + 55971\alpha^{2} \left(-39761282 + 17910398\alpha^{2} - 6371112\alpha^{4} + 1787698\alpha^{6} - 392007\alpha^{8} + 65901\alpha^{10} - 8214\alpha^{12} + 716\alpha^{14} - 39\alpha^{16} + \alpha^{18} \right) \right) \right) \right)$$
(A.9)

Although we have extended this calculation up to genus ten, the expressions quickly get too messy and little illuminating, and as such we shall not display any further polynomials. Our results further allow us to conclude that the polynomial $\mathcal{P}_g(\alpha^2)$ is of order 3g - 4 in α^2 . One final consistency check concerns the case of $\alpha^2 = 2$, corresponding to the critical point of the quartic model. In this situation it must be the case that

$$\mathcal{P}_g(\alpha^2 = 2) = (-1)^g \, 2^{5(g-1)} \, a_g, \tag{A.10}$$

where a_g are the coefficients appearing in the expansion of the double–scaled free energy (obtained from Painlevé I in the 1/3 normalization; see section 4 for details). Again, our results pass the test.

A.2 Hurwitz Theory

If we expand (6.16) in g_H , and use that [20, 19]

$$\frac{\partial^2 F_0^{\rm H}}{\partial t_H^2} = \chi = \sum_{k=1}^{\infty} \frac{k^{k-1}}{k!} e^{-t_H k}, \tag{A.11}$$

we obtain the recursion relation

$$F_{g}^{\mathrm{H}}(\mathrm{e}^{-t_{H}}) = \frac{\chi}{1-\chi} \exp\left(\sum_{l\geq 1}^{g-1} g_{H}^{2l} \partial_{t_{H}}^{2} F_{l}^{\mathrm{H}}(\mathrm{e}^{-t_{H}}) + 2\sum_{k\geq 2} \sum_{l\geq 0}^{g-1} \frac{1}{2k!} \partial_{t_{H}}^{2k} F_{l}^{\mathrm{H}}(\mathrm{e}^{-t_{H}}) g_{H}^{2k+2l-2}\right) \bigg|_{g_{H}^{2g}},$$
(A.12)

where we keep the coefficient of g_H^{2g} in the right hand side. If we combine this recursion with the general form of Hurwitz numbers (6.12), we can obtain explicit expressions for the polynomials appearing in (6.12) up to high genus. The first few are,

$$P_2(\chi) = \frac{\chi^3}{240} + \frac{\chi^2}{1440},\tag{A.13}$$

$$P_3(\chi) = \frac{\chi^6}{1008} + \frac{53\chi^5}{10080} + \frac{1741\chi^4}{362880} + \frac{137\chi^3}{181440} + \frac{\chi^2}{80640},$$
(A.14)

$$P_4(\chi) = \frac{\chi^9}{1440} + \frac{6079\chi^8}{604800} + \frac{42419\chi^7}{1209600} + \frac{87739\chi^6}{2177280} + \frac{280603\chi^5}{17418240} + \frac{109\chi^4}{53760} + \frac{1291\chi^3}{21772800} + \frac{\chi^2}{7257600},$$
(A.15)

$$P_{5}(\chi) = \frac{\chi^{12}}{1056} + \frac{17387\chi^{11}}{665280} + \frac{67289\chi^{10}}{345600} + \frac{44696593\chi^{9}}{79833600} + \frac{193701347\chi^{8}}{273715200} + \frac{37315313\chi^{7}}{91238400} + \frac{8679559\chi^{6}}{82114560} + \frac{2295119\chi^{5}}{205286400} + \frac{1525901\chi^{4}}{3832012800} + \frac{23\chi^{3}}{7603200} + \frac{\chi^{2}}{958003200}.$$
 (A.16)

References

- [1] E. Witten, Instantons, the Quark Model, and the 1/N Expansion, Nucl. Phys. B149 (1979) 285.
- [2] S.H. Shenker, *The Strength of Nonperturbative Effects in String Theory*, in O. Alvarez, E. Marinari and P. Windey (eds.), "Random Surfaces and Quantum Gravity", Plenum, New York 1992.
- [3] J.C. Le Guillou and J. Zinn-Justin (eds.), "Large Order Behavior of Perturbation Theory", North-Holland, Amsterdam 1990.
- [4] P. Di Francesco, P. Ginsparg and J. Zinn-Justin, 2D Gravity and Random Matrices, Phys. Rept. 254 (1995) 1, arXiv:hep-th/9306153.
- R. Dijkgraaf and C. Vafa, Matrix Models, Topological Strings, and Supersymmetric Gauge Theories, Nucl. Phys. B644 (2002) 3, arXiv:hep-th/0206255.
- [6] M. Mariño, Open String Amplitudes and Large Order Behavior in Topological String Theory, arXiv:hep-th/0612127.
- [7] V. Bouchard, A. Klemm, M. Mariño and S. Pasquetti, *Remodeling the B-Model*, arXiv:0709.1453 [hep-th].
- [8] F. David, Phases of the Large N Matrix Model and Nonperturbative Effects in 2D Gravity, Nucl. Phys. B348 (1991) 507.
- [9] F. David, Nonperturbative Effects in Two-Dimensional Quantum Gravity, in D.J. Gross, T. Piran and S. Weinberg (eds.), "Two-Dimensional Quantum Gravity and Random Surfaces", World Scientific, Singapore 1992.
- [10] E. Martinec, The Annular Report on Noncritical String Theory, arXiv:hep-th/0305148.
- [11] I.R. Klebanov, J.M. Maldacena and N. Seiberg, D-Brane Decay in Two-Dimensional String Theory, JHEP 0307 (2003) 045, arXiv:hep-th/0305159.
- [12] A.B. Zamolodchikov and A.B. Zamolodchikov, *Liouville Field Theory on a Pseudosphere*, arXiv:hep-th/0101152.
- [13] S.Y. Alexandrov, V.A. Kazakov and D. Kutasov, Nonperturbative Effects in Matrix Models and D-Branes, JHEP 0309 (2003) 057, arXiv:hep-th/0306177.
- F. David, Nonperturbative Effects in Matrix Models and Vacua of Two-Dimensional Gravity, Phys. Lett. B302 (1993) 403, arXiv:hep-th/9212106.
- [15] M. Hanada, M. Hayakawa, N. Ishibashi, H. Kawai, T. Kuroki, Y. Matsuo and T. Tada, Loops Versus Matrices: The Nonperturbative Aspects of Noncritical String, Prog. Theor. Phys. 112 (2004) 131, arXiv:hep-th/0405076.
- [16] N. Ishibashi and A. Yamaguchi, On the Chemical Potential of D-Instantons in c = 0 Noncritical String Theory, JHEP **0506** (2005) 082, arXiv:hep-th/0503199.
- B. Eynard and N. Orantin, Invariants of Algebraic Curves and Topological Expansion, arXiv:math-ph/0702045.
- [18] D. Bessis, C. Itzykson and J.B. Zuber, Quantum Field Theory Techniques in Graphical Enumeration, Adv. Appl. Math. 1 (1980) 109.
- [19] N. Caporaso, L. Griguolo, M. Mariño, S. Pasquetti and D. Seminara, *Phase Transitions*, *Double-Scaling Limit, and Topological Strings*, Phys. Rev. **D75** (2007) 046004, arXiv:hep-th/0606120.
- [20] I.K. Kostov, M. Staudacher and T. Wynter, Complex Matrix Models and Statistics of Branched Coverings of 2D Surfaces, Commun. Math. Phys. 191 (1998) 283, arXiv:hep-th/9703189.

- [21] P.H. Ginsparg and J. Zinn-Justin, Large Order Behavior of Nonperturbative Gravity, Phys. Lett. B255 (1991) 189.
- [22] B. Eynard and J. Zinn-Justin, Large Order Behavior of 2D Gravity Coupled to d < 1 Matter, Phys. Lett. B302 (1993) 396, arXiv:hep-th/9301004.
- [23] J. Zinn-Justin, Perturbation Series at Large Orders in Quantum Mechanics and Field Theories: Application to the Problem of Resummation, Phys. Rept. 70 (1981) 109.
- [24] J. Zinn–Justin, "Quantum Field Theory and Critical Phenomena", Oxford University Press, Oxford 2002.
- [25] G.V. Dunne, Perturbative-Nonperturbative Connection in Quantum Mechanics and Field Theory, in "Continuous Advances in QCD" (2002) 478, arXiv:hep-th/0207046.
- [26] J.C. Collins and D.E. Soper, Large Order Expansion in Perturbation Theory, Annals Phys. 112 (1978) 209.
- [27] C.G. Callan and S.R. Coleman, The Fate of the False Vacuum 2: First Quantum Corrections, Phys. Rev. D16 (1977) 1762.
- [28] C.M. Bender and T.T. Wu, Anharmonic Oscillator 2: A Study of Perturbation Theory in Large Order, Phys. Rev. D7 (1973) 1620.
- [29] B. Simon, Large Orders and Summability of Eigenvalue Perturbation Theory: A Mathematical Overview, Int. J. Quant. Chem. 21 (1982) 3.
- [30] S. Hikami and E. Brézin, Large Order Behavior of the 1/N Expansion in Zero-Dimensions and One-Dimensions, J. Phys. A12 (1979) 759.
- [31] L.N. Lipatov, Divergence of Perturbation Series and Pseudoparticles, JETP Lett. 25 (1977) 104 [Pisma Zh. Eksp. Teor. Fiz. 25 (1977) 116].
- [32] E. Brézin, J.C. Le Guillou and J. Zinn-Justin, Perturbation Theory at Large Order 2: Role of the Vacuum Instability, Phys. Rev. D15 (1977) 1558.
- [33] C.M. Bender and S. Orszag, "Advanced Mathematical Methods for Scientists and Engineers", Springer–Verlag, New York 1999.
- [34] M. Mariño, Les Houches Lectures on Matrix Models and Topological Strings, arXiv:hep-th/0410165.
- [35] E. Brézin, C. Itzykson, G. Parisi and J.B. Zuber, *Planar Diagrams*, Commun. Math. Phys. 59 (1978) 35.
- [36] J. Ambjorn, L. Chekhov, C.F. Kristjansen and Yu.M. Makeenko, Matrix Model Calculations Beyond the Spherical Limit, Nucl. Phys. B404 (1993) 127 [Erratum-ibid. B449 (1995) 681], arXiv:hep-th/9302014.
- [37] B. Eynard, Topological Expansion for the 1-Hermitian Matrix Model Correlation Functions, JHEP 0411 (2004) 031, arXiv:hep-th/0407261.
- [38] L. Chekhov and B. Eynard, Hermitean Matrix Model Free Energy: Feynman Graph Technique for All Genera, JHEP 0603 (2006) 014, arXiv:hep-th/0504116.
- [39] J. Ambjorn, J. Jurkiewicz and Yu.M. Makeenko, Multiloop Correlators for Two-Dimensional Quantum Gravity, Phys. Lett. B251 (1990) 517.
- [40] R. de Mello Koch, A. Jevicki and J.P. Rodrigues, *Instantons in c* = 0 *CSFT*, JHEP **0504** (2005) 011, arXiv:hep-th/0412319.
- [41] N. Seiberg and D. Shih, Branes, Rings and Matrix Models in Minimal (Super)String Theory, JHEP 0402 (2004) 021, arXiv:hep-th/0312170.

- [42] M. Aganagic, H. Ooguri, N. Saulina and C. Vafa, Black Holes, q-Deformed 2D Yang-Mills, and Nonperturbative Topological Strings, Nucl. Phys. B715 (2005) 304, arXiv:hep-th/0411280.
- [43] J. Bryan and R. Pandharipande, The Local Gromov-Witten Theory of Curves, arXiv:math/0411037 [math.AG].
- [44] M. Aganagic, A. Klemm, M. Mariño and C. Vafa, *The Topological Vertex*, Commun. Math. Phys. 254 (2005) 425, arXiv:hep-th/0305132.
- [45] B. Forbes and M. Jinzenji, Local Mirror Symmetry of Curves: Yukawa Couplings and Genus One, arXiv:math/0609016 [math.AG].
- [46] M. Aganagic and C. Vafa, Mirror Symmetry, D-Branes and Counting Holomorphic Discs, arXiv:hep-th/0012041.
- [47] D. R. Morrison and J. Walcher, *D-Branes and Normal Functions*, arXiv:0709.4028 [hep-th].
- [48] N. Nekrasov, H. Ooguri and C. Vafa, S-Duality and Topological Strings, JHEP 0410 (2004) 009, arXiv:hep-th/0403167.
- [49] N. Nekrasov, A la Recherche de la M-Theorie Perdue; Z Theory: Chasing M/F Theory, arXiv:hep-th/0412021.
- [50] D. Robles-Llana, M. Rocek, F. Saueressig, U. Theis and S. Vandoren, Nonperturbative Corrections to 4D String Theory Effective Actions from SL(2, Z) Duality and Supersymmetry, Phys. Rev. Lett. 98 (2007) 211602, arXiv:hep-th/0612027.
- [51] R.M. Corless, G.H. Gonnet, D.E.G. Hare, D.J. Jeffrey and D.E. Knuth, On the Lambert W Function, Adv. Comput. Math. 5 (1996) 329.
- [52] M.J. Crescimanno and W. Taylor, Large N Phases of Chiral QCD in Two-Dimensions, Nucl. Phys. B437 (1995) 3, arXiv:hep-th/9408115.
- [53] I.P. Goulden, D.M. Jackson and R. Vakil, The Gromov-Witten Potential of a Point, Hurwitz Numbers, and Hodge Integrals, Proc. Lond. Math. Soc. 83 (2001) 563, arXiv:math/9910004 [math.AG].
- [54] R. Pandharipande, The Toda Equation and the Gromov-Witten Theory of the Riemann Sphere, Lett. Math. Phys. 53 (2000) 59, arXiv:math/9912166 [math.AG].
- [55] N.G. De Bruijn, "Asymptotic Methods in Analysis", North-Holland, Amsterdam 1958.
- [56] V.A. Kazakov and I.K. Kostov, Instantons in Non-Critical Strings from the Two-Matrix Model, in M. Shifman et al. (eds.), "From Fields to Strings" (vol. 3) (2004) 1864, arXiv:hep-th/0403152.
- [57] N. Ishibashi, T. Kuroki and A. Yamaguchi, Universality of Nonperturbative Effects in c < 1 Noncritical String Theory, JHEP 0509 (2005) 043, arXiv:hep-th/0507263.
- [58] A. Sato and A. Tsuchiya, ZZ Brane Amplitudes from Matrix Models, JHEP 0502 (2005) 032, arXiv:hep-th/0412201.
- [59] A.S. Fokas, A.R. Its and A.V. Kitaev, Discrete Painlevé Equations and their Appearance in Quantum Gravity, Commun. Math. Phys. 142 (1991) 313.
- [60] A.S. Fokas, A.R. Its and A.V. Kitaev, The Isomonodromy Approach to Matrix Models in 2D Quantum Gravity, Commun. Math. Phys. 147 (1992) 395.
- [61] P.G. Silvestrov and A.S. Yelkhovsky, Two-Dimensional Gravity as Analytical Continuation of the Random Matrix Model, Phys. Lett. B251 (1990) 525.
- [62] S. Lelli, M. Maggiore and A. Rissone, Perturbative and Nonperturbative Aspects of the Two-Dimensional String / Yang-Mills Correspondence, Nucl. Phys. B656 (2003) 37, arXiv:hep-th/0211054.

- [63] R. de Mello Koch, A. Jevicki and S. Ramgoolam, On Exponential Corrections to the 1/N Expansion in Two-Dimensional Yang-Mills Theory, JHEP 0508 (2005) 077, arXiv:hep-th/0504115.
- [64] R. Dijkgraaf, R. Gopakumar, H. Ooguri and C. Vafa, Baby Universes in String Theory, Phys. Rev. D73 (2006) 066002, arXiv:hep-th/0504221.
- [65] M. Aganagic, H. Ooguri and T. Okuda, Quantum Entanglement of Baby Universes, Nucl. Phys. B778 (2007) 36, arXiv:hep-th/0612067.
- [66] H. Shirokura, Generating Functions in Two-Dimensional Quantum Gravity, Nucl. Phys. B462 (1996) 99, arXiv:hep-th/9506103.
- [67] H. Shirokura, Exact Solution of 1 Matrix Model, in "Frontiers in Quantum Field Theory" (1995) 136, arXiv:hep-th/9603038.