Neutrino Mass*

S. F. King †

Department of Physics and Astronomy, University of Southampton, Southampton, SO17 1BJ, U.K.

ABSTRACT: This is a review article about the most recent developments on the field of neutrino mass. The first part of the review introduces the idea of neutrino masses and mixing angles, summarizes the most recent experimental data then discusses the experimental prospects and challenges in this area. The second part of the review discusses the implications of these results for particle physics and cosmology, including the origin of neutrino mass, the see-saw mechanism and sequential dominance, and large extra dimensions and cosmology.

Keywords: Neutrino Physics.

^{*}Review article submitted for publication in Contemporary Physics

[†]e-mail address: sfk@hep.phys.soton.ac.uk

Contents

1.	Inti	roduction	1
2.	Net	ntrino Masses and Mixing Angles	5
	2.1	Two state atmospheric neutrino mixing	5
	2.2	Three family neutrino mixing	6
	2.3	Tri-bimaximal mixing	11
	2.4	The LSND signal	13
	2.5	Experimental Prospects and Challenges	14
3.	Imp	16	
	3.1	The origin of neutrino mass	16
	3.2	The see-saw mechanism	20
	3.3	Sequential dominance	21
		3.3.1 Two state atmospheric mixing	21
		3.3.2 Three family neutrino mixing	22
	3.4	Large extra dimensions	23
	3.5	Cosmology	24
4.	Cor	26	

1. Introduction

¹ In 1930, the Austrian physicist Wolfgang Pauli proposed the existence of particles called neutrinos, denoted as ν , as a "desperate remedy" to account for the missing energy in a type of radioactivity called beta decay. At the time physicists were puzzled because nuclear beta decay appeared to violate energy conservation. In beta decay, a neutron in an unstable nucleus transforms into a proton and emits an electron, where the radiated electron was found to have a continuous energy spectrum. This came as a great surprise to many physicists because other types of radioactivity involved gamma rays and alpha particles with discrete energies. Pauli deduced that some of the energy must have been taken away by a new particle emitted in the decay process, the neutrino, which carries energy and has spin 1/2, but which is massless, electically neutral and very weakly interacting. Because neutrinos interact so weakly with matter, Pauli bet a case of champagne that nobody would ever detect one, and they became known as "ghost particles". Indeed it was not until a

¹There are plenty of good reviews of neutrino physics, and here are just a few of them: [1, 2, 3, 4, 5, 6, 7, 8]. This Introduction is intended to be a rapid overview of the subject, and much of the material contained here will be explained in greater depth in the body of this review.

Elementary Particles

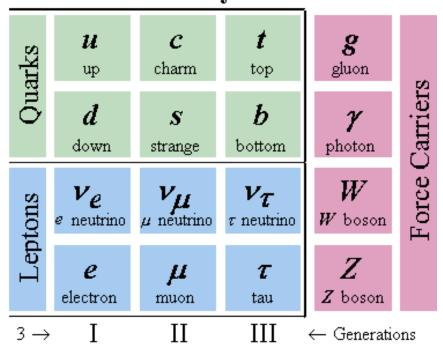


Figure 1: The particles of the Standard Model.

quarter of a century later, in 1956, that Pauli lost his bet and neutrinos were discovered when Clyde Cowan and Fred Reines detected antineutrinos emitted from a nuclear reactor at Savannah River in South Carolina, USA.

Since then, after decades of painstaking experimental and theoretical work, neutrinos have become enshrined as an essential part of the accepted quantum description of fundamental particles and forces, the Standard Model of Particle Physics, whose particle content is summarized in Fig.1. This is a highly successful theory in which elementary building blocks of matter are divided into three generations of two kinds of particle - quarks and leptons. It also includes three of the fundamental forces of Nature, the strong (g), electromagnetic (γ) and weak (W, Z) forces carried by spin 1 force carrying bosons (shown in parentheses) but does not include gravity. There are six flavours of quarks given in Fig.1. The leptons consist of three flavours of charged leptons, the electron e^- , muon μ^- and tau τ^- , together with three flavours of neutrinos - the electron neutrino ν_e , muon neutrino ν_μ and tau neutrino ν_τ which are our main concern here.

The first clues that neutrinos have mass came from an experiment deep underground, carried out by an American scientist Raymond Davis Jr., detecting solar neutrinos [8]. It revealed only about one-third of the number predicted by theories of how the Sun works pioneered by John Bahcall [8]. The result puzzled both solar and neutrino physicists. However, some Russian researchers, Mikheyev and Smirnov, developing ideas proposed previously by Wolfenstein in the U.S., suggested that the solar neutrinos might be changing into something else. Only electron neutrinos are emitted by the Sun and they could

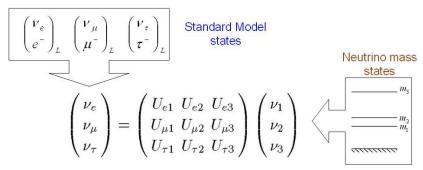


Figure 2: The lepton mixing matrix U relates Standard Model neutrino states ν_e , ν_μ , ν_τ to the neutrino mass states ν_1 , ν_2 , and ν_3 with mass m_1 , m_2 , and m_3 . The mass states are not necessarily ordered as $m_1 < m_2 < m_3$, as discussed later. The convention is chosen such that ν_1 contains mostly ν_e , while ν_3 contains mainly ν_μ and ν_τ , with very little ν_e . The state ν_2 contains roughly equal amounts of ν_e , ν_μ and ν_τ . The matrix U is unitary, which implies that the probability that each of the states ν_1 , ν_2 , and ν_3 contains each of ν_e , ν_μ , ν_τ must sum to unity.

be converting into muon and tau neutrinos which were not being detected by the experiments. This effect called "neutrino oscillations", as the types of neutrino interconvert over time from one kind to another, was first proposed some time earlier by Pontecorvo [9]. The precise mechanism for "solar neutrino oscillations" proposed by Mikheyev, Smirnov and Wolfenstein involved the resonant enhancement of neutrino oscillations due to matter effects. Just as light passing through matter slows down, which is equivalent to the photon gaining a small effective mass, so neutrinos passing through matter also result in the neutrinos slowing down and gaining a small effective mass. The effective neutrino mass is largest when the matter density is highest, which in the case of solar neutrinos is in the core of the Sun. In particular electron neutrinos generated in the core of the Sun will be subject to such matter effects. It turns out that neutrino oscillations, which would be present in the vacuum due to neutrino mass and mixing, will exhibit strong resonant effects in the presence of matter as the effective mass of the neutrinos varies along the path length of the neutrinos. This can result in a resonant enhancement of solar neutrino oscillations known as the MSW effect [10].

Neutrino oscillations are analagous to coupled pendulums, where oscillations in one pendulum induce oscillations in another pendulum. The coupling strength is defined in terms of something called the "lepton mixing matrix" U^2 which relates the basic Standard Model neutrino states, ν_e , ν_μ , ν_τ , associated with the electron, muon and tau, to the neutrino mass states ν_1 , ν_2 , and ν_3 with mass m_1 , m_2 , and m_3 , as shown in Fig.2. According to quantum mechanics it is not necessary that the Standard Model states ν_e , ν_μ , ν_τ be identified in a one-one way with the mass eigenstates ν_1 , ν_2 , and ν_3 , and the matrix elements of U give the quantum amplitude that a particular Standard Model state contains an admixture of a particular mass eigenstate. As with all quantum amplitudes, the matrix elements of U are expected to be complex numbers in general.

The idea of neutrino oscillations gained support from the Japanese experiment Super-

²The "lepton mixing matrix" U is also frequently referred to as the Maki-Nakagawa-Sakata (MNS) matrix U_{MNS} [11], and sometimes the name of Pontecorvo is added at the beginning to give U_{PMNS} .

Kamiokande [12] which in 1998 showed that there was a deficit of muon neutrinos reaching Earth when cosmic rays strike the upper atmosphere, the so called "atmospheric neutrinos". Since most neutrinos pass through the Earth unhindered, Super-Kamiokande was able to detect muon neutrinos coming from above and below, and found that while the correct number of muon neutrinos came from above, only about a half of the expected number came from below. The results were interpreted as half the muon neutrinos from below oscillating into tau neutrinos over an oscillation length L of the diameter of the Earth, with the muon neutrinos from above having a negligible oscillation length, and so not having time to oscillate, yielding the expected number of muon neutrinos from above. More recently, the Sudbury Neutrino Observatory (SNO) in Canada has spectacularly confirmed the "solar neutrino oscillations" [13]. The experiment measured both the flux of the electron neutrinos and the total flux of all three types of neutrinos. The SNO data revealed that physicists' theories of the Sun were correct after all, and the solar neutrinos ν_e were produced at the standard rate but were oscillating into ν_μ and ν_τ , with only about a third of the original ν_e flux arriving at the Earth. Since then, neutrino oscillations consistent with solar neutrino observations have been seen using man made neutrinos from nuclear reactors at KamLAND in Japan [14, 15], and neutrino oscillations consistent with atmospheric neutrino observations have been seen using neutrino beams fired over hundreds of kilometers as in the K2K experiment in Japan [16], the Fermilab-MINOS experiment in the US [17] or the CERN-OPERA experiment in Europe. Further long-baseline neutrino beam experiments are in the pipeline, and neutrino oscillation physics is poised to enter the precision era, with Superbeams and a Neutrino Factory on the horizon.

Following these results several research groups [18, 19] showed that the electron neutrino has a mixing matrix element of $|U_{e2}| \approx 1/\sqrt{3}$ which is the quantum amplitude for ν_e to contain an admixture of the mass eigenstate ν_2 corresponding to a massive neutrino of mass $m_2 \approx 0.007$ electron electron for greater (by comparison the electron has a mass of about half a megaelectronvolt (MeV)). The muon and tau neutrinos were observed to contain approximately equal amplitudes of a heavier neutrino ν_3 of mass $m_3 \approx 0.05$ eV or greater, $|U_{\mu 3}| \approx |U_{\tau 3}| \approx 1/\sqrt{2}$, where a normalized amplitude of $1/\sqrt{2}$ corresponds to a 1/2 fraction of ν_3 in each of ν_μ and ν_τ , leading to a maximal mixing and oscillation of $\nu_{\mu} \leftrightarrow \nu_{\tau}$. However, according to the results from the CHOOZ nuclear reactor experiment [20], the electron neutrino must only mix very weakly (if at all) with this state, $|U_{e3}| < 0.2$. Neutrino oscillations are only sensitive to mass differences, and the lightest neutrino mass m_1 is not measured, so these mass values are only lower bounds. However, as discussed later, there are cosmological reasons to believe that none of the neutrino masses can exceed about 0.3 eV. Clearly, then, neutrino masses are much smaller than the other charged fermion masses, and this represents something of a puzzle. However there is a more urgent question that must be faced since, unlike the case for quarks and charged leptons, the Standard Model actually predicts that neutrinos have no mass at all!

The most intuitive way to understand why neutrino mass is forbidden in the Standard Model, is to understand that the Standard Model predicts that neutrinos always have a "left-handed" spin - rather like rifle bullets which spin counter clockwise to the direction of travel. In fact this property was first experimentally measured in 1958, two years after the

neutrino was discovered, by Maurice Goldhaber, Lee Grodzins and Andrew Sunyar. More accurately, the "handedness" of a particle describes the direction of its spin vector along the direction of motion, and the neutrino being "left-handed" means that its spin vector always points in the opposite direction to its momentum vector. The fact that the neutrino is left-handed, written as ν_L , implies that it must be massless. If the neutrino has mass then, according to special relativity, it can never travel at the speed of light. In principle, a fast moving observer could therefore overtake the spinning massive neutrino and would see it moving in the opposite direction. To the observer, the massive neutrino would therefore appear right-handed. Since the Standard Model predicts that neutrinos must be strictly left-handed, it follows that neutrinos are massless in the Standard Model. It also follows that the discovery of neutrino mass implies new physics Beyond the Standard Model, with profound implications for particle physics and cosmology.

The rest of the review is organized as follows. In section 2 neutrino masses and mixing angles will be defined more precisely, assuming no prior knowledge, and starting with two neutrino mixing, building up to three neutrino mixing, eventually with complex CP violating phases. Also the the current experimental status and future prospects will be discussed in some more detail. In section 3 the implications of neutrino mass for particle physics and cosmology are described, including the origin of neutrino mass, the see-saw mechanism and sequential dominance, and large extra dimenensions and cosmology. Finally section 4 concludes the review.

2. Neutrino Masses and Mixing Angles

The history of neutrino oscillations dates back to the work of Pontecorvo who in 1957 [9] proposed $\nu \to \bar{\nu}$ oscillations in analogy with $K \to \bar{K}$ oscillations, described as the mixing of two Majorana neutrinos. Majorana neutrinos will be explained later in this review, but for now it is sufficient to define them as neutrinos which are equivalent to their own antiparticles. Pontecorvo was the first to realise that what we call the "electron neutrino", for example, may be a linear combination of mass eigenstate neutrinos, and that this feature could lead to neutrino oscillations of the kind $\nu_e \to \nu_\mu$. Later on MSW proposed that such neutrino oscillations could be resonantly enhanced in the Sun [10]. The present section introduces the basic formalism of neutrino masses and mixing angles, gives an up-to-date summary of the current experimental status of this fast moving field, and discusses future experimental prospects.

2.1 Two state atmospheric neutrino mixing

In 1998 the Super-Kamiokande experiment published a paper [12] which represents a watershed in the history of neutrino physics. The Super-Kamiokande experiment consists of thousands of tonnes of pure water in a tank deep underground, and was originally built to search for proton decay. However, its designers realized that the experiment might also be able to detect highly energetic neutrinos from the Sun that interact with electrons via scattering reactions. These electrons can travel faster than the local speed of light in the water, causing them to emit the optical equivalent of a sonic boom - a glow of blue light

called Cerenkov radiation that can be detected by ultra-sensitive photomultiplier tubes around the tank. Super-Kamiokande also measured the number of electron and muon neutrinos that arrive at the Earth's surface as a result of cosmic ray interactions in the upper atmosphere, which are referred to as "atmospheric neutrinos". While the number and and angular distribution of electron neutrinos is as expected, Super-Kamiokande showed that the number of muon neutrinos is significantly smaller than expected and that the flux of muon neutrinos exhibits a strong dependence on the zenith angle. These observations gave compelling evidence that muon neutrinos undergo flavour oscillations and this in turn implies that at least one neutrino flavour has a non-zero mass. The standard interpretation, well supported by current data, is that muon neutrinos are oscillating into tau neutrinos.

Current atmospheric neutrino oscillation data are well described by simple two-state mixing

$$\begin{pmatrix} \nu_{\mu} \\ \nu_{\tau} \end{pmatrix} = \begin{pmatrix} \cos \theta_{23} & \sin \theta_{23} \\ -\sin \theta_{23} & \cos \theta_{23} \end{pmatrix} \begin{pmatrix} \nu_{2} \\ \nu_{3} \end{pmatrix} , \qquad (2.1)$$

and the two-state probability oscillation formula

$$P(\nu_{\mu} \to \nu_{\tau}) = \sin^2 2\theta_{23} \sin^2 (1.27\Delta m_{32}^2 L/E)$$
 (2.2)

where

$$\Delta m_{ij}^2 \equiv m_i^2 - m_j^2 \tag{2.3}$$

and m_i are the physical neutrino mass eigenvalues associated with the mass eigenstates ν_i . Δm_{32}^2 is in units of eV², the baseline L is in km and the beam energy E is in GeV. The atmospheric data results support maximal mixing, with best-fit two-neutrino oscillation parameters of

$$\sin^2 2\theta_{23} = 1$$
, $\Delta m_{32}^2 = 2.6 \times 10^{-3} \text{eV}^2$. (2.4)

The 90% C.L. range for Δm_{32}^2 at $\sin^2 2\theta_{23} = 1$ is between 2.0 and 3.2 $\times 10^{-3} \,\mathrm{eV}^2$. The experimental results for such neutrino oscillations are usually plotted as confidence level contours in the Δm_{32}^2 - $\sin^2 2\theta_{23}$ plane as shown in Fig.3. The results are dominated by the latest SuperKamiokande results, but the recent results from the long baseline neutrino beam experiments K2K [16] and MINOS [17] are also shown on the same plot.

The approximately maximal mixing angle $\theta_{23} = 45^{\circ}$ means that we identify the heavy atmospheric neutrino of mass m_3 as being approximately

$$\nu_3 \approx \frac{\nu_\mu + \nu_\tau}{\sqrt{2}} \tag{2.5}$$

and in addition there is a lighter orthogonal combination of mass m_2 , where $m_3^2 - m_2^2 = 2.6 \times 10^{-3} \ eV^2$. If $m_3 \gg m_2$ then this implies $m_3 \approx 0.05 \ eV$.

2.2 Three family neutrino mixing

Super-Kamiokande is also sensitive to the electron neutrinos arriving from the Sun, the "solar neutrinos", and has independently confirmed the reported deficit of such solar neutrinos long reported by other experiments. For example Davis's Homestake Chlorine experiment

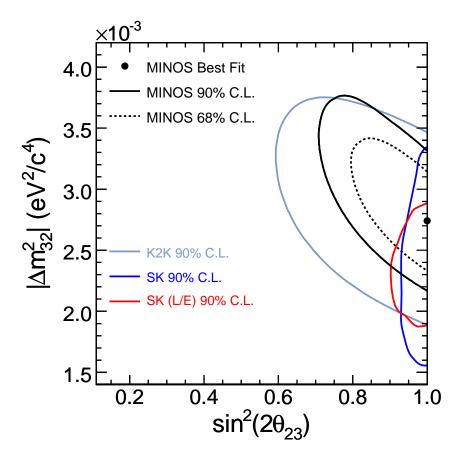


Figure 3: Confidence intervals from the MINOS experiment [17]. Results from K2K and Super-Kamiokande (SK) are also shown.

which began data taking in 1970 consists of 615 tons of tetrachloroethylene, and uses radiochemical techniques to determine the Ar³⁷ production rate [8]. More recently the SAGE and Gallex experiments contain large amounts of Ga⁷¹ which is converted to Ge71 by low energy electron neutrinos arising from the dominant pp reaction in the Sun [8]. The combined data from these and other experiments implies an energy dependent suppression of solar neutrinos which can be interpreted as due to flavour oscillations. Taken together with the atmospheric data, this requires that a second neutrino flavour has a non-zero mass.

SNO is a water Cerenkov detector like Super-Kamiokande, but instead of using normal water it uses heavy water, D_2O . The deuterons, D, in the heavy water are the most weakly bound of all nuclei, which gives SNO the chance to observe three different reactions induced by solar neutrinos. The first of these processes is the charged-current (CC) reaction $\nu_e + D \to p + p + e^-$, which is detected by observing Cerenkov photons from the energetic recoil electron, e^- . SNO also measures the neutral-current (NC) reaction $\nu_\alpha + D \to p + n + \nu_\alpha$. This is observed via the emitted neutrons, n, and is independent of the flavour of the incoming neutrino, ν_α . It therefore provides a way to normalize the total flux of neutrinos being emitted by the Sun. Finally SNO measures the elastic scattering

(ES) reaction also measured in Super-Kamiokande, $\nu_{\alpha} + e^{-} \rightarrow \nu_{\alpha} + e^{-}$, which has some sensitivity to all neutrino flavours. SNO measurements of CC reaction on deuterium is sensitive exclusively to ν_{e} 's, while the ES off electrons also has a small sensitivity to ν_{μ} 's and ν_{τ} 's. The CC ratio is significantly smaller than the ES ratio. This immediately disfavours oscillations of ν'_{e} 's to sterile neutrinos 3 which would lead to a diminished flux of electron neutrinos, but equal CC and ES ratios. On the other hand the different ratios are consistent with oscillations of ν_{e} 's to active neutrinos ν_{μ} 's and ν_{τ} 's since this would lead to a larger ES rate since this has a neutral current component. The SNO analysis is nicely consistent with both the hypothesis that electron neutrinos from the Sun oscillate into other active flavours, and with the Standard Solar Model prediction. The latest results from SNO including the data taken with salt inserted into the detector to boost the efficiency of detecting the neutral current events [13], strongly favour the large solar mixing angle (LMA) MSW solution, discussed more below. In other words there is no longer any solar neutrino problem: we have instead solar neutrino mass!

The minimal neutrino sector required to account for the atmospheric and solar neutrino oscillation data thus consists of three light physical neutrinos with left-handed flavour eigenstates, ν_e , ν_μ , and ν_τ , defined to be those states that share the same doublet as the charged lepton mass eigenstates e, μ, τ (see Fig.2). Within the framework of three–neutrino oscillations, the neutrino flavor eigenstates ν_e , ν_μ , and ν_τ are related to the neutrino mass eigenstates ν_1 , ν_2 , and ν_3 with mass m_1 , m_2 , and m_3 , respectively, by a 3 × 3 unitary matrix called the lepton mixing matrix U [11]

$$\begin{pmatrix} \nu_e \\ \nu_{\mu} \\ \nu_{\tau} \end{pmatrix} = \begin{pmatrix} U_{e1} & U_{e2} & U_{e3} \\ U_{\mu 1} & U_{\mu 2} & U_{\mu 3} \\ U_{\tau 1} & U_{\tau 2} & U_{\tau 3} \end{pmatrix} \begin{pmatrix} \nu_1 \\ \nu_2 \\ \nu_3 \end{pmatrix} . \tag{2.6}$$

If the light neutrinos are Majorana, U can be parameterized in terms of three mixing angles θ_{ij} and three complex phases. A unitary matrix has six phases but three of them are removed by the phase symmetry of the charged lepton Dirac masses. Since the neutrino masses are Majorana there is no additional phase symmetry associated with them, unlike the case of quark mixing where a further two phases may be removed.

If we begin by assuming that the phases are zero, then the lepton mixing matrix may be parametrised by a product of three Euler rotations, as depicted in Fig.4, and given by a product of three matrices:

$$U = R_{23}R_{13}R_{12} (2.7)$$

where

$$R_{23} = \begin{pmatrix} 1 & 0 & 0 \\ 0 & c_{23} & s_{23} \\ 0 & -s_{23} & c_{23} \end{pmatrix}, \quad R_{13} = \begin{pmatrix} c_{13} & 0 & s_{13} \\ 0 & 1 & 0 \\ -s_{13} & 0 & c_{13} \end{pmatrix}, \quad R_{12} = \begin{pmatrix} c_{12} & s_{12} & 0 \\ -s_{12} & c_{12} & 0 \\ 0 & 0 & 1 \end{pmatrix}$$
(2.8)

where $c_{ij} = \cos \theta_{ij}$ and $s_{ij} = \sin \theta_{ij}$. Note that the allowed range of the angles is $0 \le \theta_{ij} \le \pi/2$. Including phases, the lepton mixing matrix is summarized in Fig.5. The phases $\alpha_{1,2}$

³Sterile neutrinos are defined to be a light neutrino with no weak interactions.

are called Majorana phases since they are only present if the neutrino mass is Majorana (as defined earlier and discussed later). The phase δ is called the Dirac phase since it is always present even if neutrinos have Dirac mass. We have already seen that the first matrix in Fig.5 is associated with Atmospheric neutrino oscillations. We now discuss the physics associated with the other matrix factors.

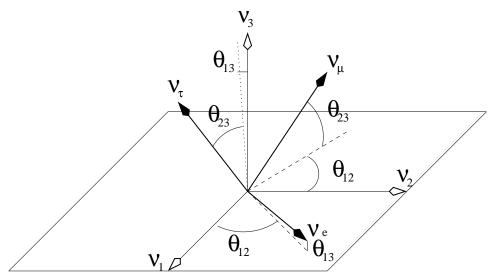


Figure 4: The relation between the neutrino weak eigenstates ν_e , ν_{μ} , and ν_{τ} and the neutrino mass eigenstates ν_1 , ν_2 , and ν_3 in terms of the three mixing angles θ_{12} , θ_{13} , θ_{23} . Ignoring phases, these are just the Euler angles respresenting the rotation of one orthogonal basis into another.

The physics of the second matrix in Fig.5 is associated with Reactor neutrino oscillations. Reactor experiments detect the anti-electron neutrinos which are produced copiously in the cores of nuclear reactors, and interpret any deficit in the expected number of such particles in terms of neutrino oscillations. The solar neutrino background is low because the Sun produces electron neutrinos, with negligible numbers of anti-electron neutrinos. The CHOOZ reactor experiment in France failed to see any signal of anti-neutrino oscillations over the Super-Kamiokande mass range. CHOOZ data from $\bar{\nu}_e \to \bar{\nu}_e$ disappearance not being observed provides a significant constraint on θ_{13} over the Super-Kamiokande (SK) prefered range of Δm_{32}^2 [20]:

$$\sin^2 \theta_{13} < 0.04 \tag{2.9}$$

The CHOOZ experiment therefore limits $\sin \theta_{13} \lesssim 0.2$ or $\theta_{13} \lesssim 12^{\circ}$ over the favoured atmospheric range at 90% C.L. The experiment is currently being upgraded to Double CHOOZ, to increase the sensitivity on the angle θ_{13} . The phase δ also appears in the third matrix, and physically represents CP violation (see section 3.1 for a discussion of CP violation). Since the angle θ_{13} that it is associated with has not yet been measured it might seem somewhat premature to discuss the phases associated with this angle. Nevertheless there is in fact a huge experimental effort under way to both measure the angle θ_{13} and the CP phase δ . However it should be emphasised that the CP-violation in the lepton sector is one of the most challenging frontiers in the future studies of neutrino mixing. Nevertheless the experimental searches for CP-violation in neutrino oscillations can help

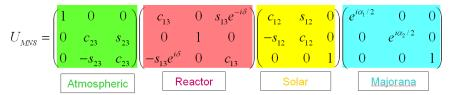


Figure 5: The lepton mixing matrix with phases factorizes into a matrix product of four matrices, associated with the physics of Atmospheric neutrino oscillations, Reactor neutrino oscillations, Solar neutrino oscillations and a Majorana phase matrix.

answer the fundamental question about the status of CP-symmetry in the lepton sector at low energy. The observation of leptonic *CP*-violation at low energies will have far reaching consequences, and can shed light, in particular, on the possible origin of the baryon asymmetry of Universe.

The physics of the third matrix in Fig.5 is associated with Solar neutrino oscillations, as discussed above, and recently confirmed by the Japanese reactor experiment KamLAND, that measures $\bar{\nu}_e$'s produced by several surrounding nuclear reactors [15]. KamLAND has already seen a signal of neutrino oscillations over the Solar neutrino LMA MSW mass range, and has recently confirmed the LMA MSW region "in the laboratory" [14]. KamLAND and SNO results when combined with other solar neutrino data especially that of Super-Kamiokande uniquely specify the large mixing angle (LMA) MSW [10] solar solution with three active light neutrino states, a large solar angle

$$\sin^2 \theta_{12} \approx 0.30, \quad \Delta m_{21}^2 \approx 7.9 \times 10^{-5} \text{eV}^2.$$
 (2.10)

according to the most recent global fits [19]. KamLAND has thus not only confirmed solar neutrino oscillations, but has also uniquely specified the large mixing angle (LMA) solar solution, heralding a new era of precision neutrino physics.

The physics of the fourth matrix in Fig.5 is associated with Majorana neutrino masses. These phases could in principle be measured in neutrinoless double beta decay, discussed later.

It is clear that neutrino oscillations, which only depend on $\Delta m_{ij}^2 \equiv m_i^2 - m_j^2$, give no information about the absolute value of the neutrino mass squared eigenvalues m_i^2 , and there are basically two patterns of neutrino mass squared orderings consistent with the atmospheric and solar data as shown in Fig.6. Three family oscillation probabilities depend upon the time-of-flight (and hence the baseline L), the Δm_{ij}^2 , and U (and hence $\theta_{12}, \theta_{23}, \theta_{13}$, and δ).

In summary, evidence for neutrino oscillations comes from a wide variety of sources, and the current status of all neutrino oscillation experiments is summarized in Fig.7. Though this figure is rather busy, the allowed atmospheric region can be identified by its high value of $\Delta m^2 \approx 3 \times 10^{-3} \ eV^2$, corresponding to the region labelled "SuperK 90/99%" in Fig.7. The allowed solar region can be located from its value of $\Delta m^2 \approx 8 \times 10^{-5} \ eV^2$, corresponding to the intersection of the upper SNO kidney shaped region with the thin upper KamLAND region in Fig.7. These allowed atmospheric and solar regions are plotted again in Fig.8, and correspond to the values summarized in Table 1 [19].

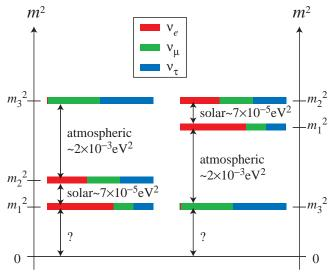


Figure 6: Alternative neutrino mass patterns that are consistent with neutrino oscillation explanations of the atmospheric and solar data. The pattern on the left (right) is called the normal (inverted) pattern. The coloured bands represent the probability of finding a particular weak eigenstate ν_e , ν_μ , and ν_τ in a particular mass eigenstate. The absolute scale of neutrino masses is not fixed by oscillation data and the lightest neutrino mass may vary from 0.0-0.3 eV.

parameter	best fit	2σ	3σ	4σ
$\Delta m_{21}^2 [10^{-5} \text{ eV}^2]$	7.9	7.3 – 8.5	7.1-8.9	6.8 – 9.3
$\Delta m_{31}^2 [10^{-3} \text{ eV}^2]$	2.6	2.2 – 3.0	2.0 – 3.2	1.8 – 3.5
$\sin^2 \theta_{12}$	0.30	0.26 – 0.36	0.24 – 0.40	0.22 – 0.44
$\sin^2 \theta_{23}$	0.50	0.38 – 0.63	0.34 – 0.68	0.31 – 0.71
$\sin^2 \theta_{13}$	0.000	≤ 0.025	≤ 0.040	≤ 0.058

Table 1: Best-fit values, 2σ , 3σ , and 4σ intervals (1 dof) for the three–flavour neutrino oscillation parameters from global data including solar, atmospheric, reactor (KamLAND and CHOOZ) and accelerator (K2K and MINOS) experiments, taken from [19].

2.3 Tri-bimaximal mixing

The current experimental situation for neutrino mixing can be summarized by: $\sin^2 \theta_{23} = 0.5 \pm 0.1$, $\sin^2 \theta_{12} = 0.30 \pm 0.03$, $\sin^2 \theta_{13} < 0.04$. Maximal mixing corresponds to $\sin^2 \theta_{23} = 1/2$, and to first order in the small reactor angle the lepton mixing matrix can then be written as:

$$U \approx \begin{pmatrix} c_{12} & s_{12} & \theta_{13} \\ -\frac{s_{12}}{\sqrt{2}} & \frac{c_{12}}{\sqrt{2}} & \frac{1}{\sqrt{2}} \\ \frac{s_{12}}{\sqrt{2}} & -\frac{c_{12}}{\sqrt{2}} & \frac{1}{\sqrt{2}} \end{pmatrix}.$$
 (2.11)

Tri-bimaximal lepton mixing [21]: corresponds to the choice: $\sin^2 \theta_{23} = 1/2$, $\sin^2 \theta_{12} = 1/3$,

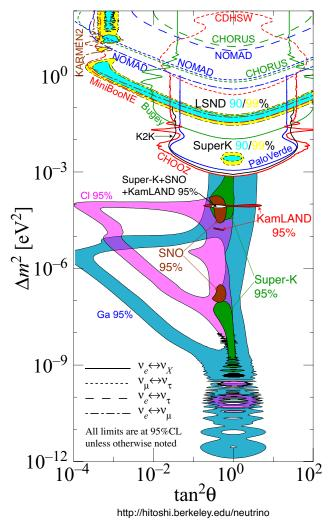


Figure 7: Summary of the currently allowed regions from a global analysis of atmospheric and solar neutrino experiments including first results from KamLAND (taken from H.Murayama's web site http://hitoshi.berkeley.edu/neutrino/.)

 $\sin^2\theta_{13}=0,$

$$U \approx \begin{pmatrix} \sqrt{\frac{2}{3}} & \frac{1}{\sqrt{3}} & 0\\ -\frac{1}{\sqrt{6}} & \frac{1}{\sqrt{3}} & \frac{1}{\sqrt{2}}\\ \frac{1}{\sqrt{6}} & -\frac{1}{\sqrt{3}} & \frac{1}{\sqrt{2}} \end{pmatrix}. \tag{2.12}$$

In terms of the coloured bands in Fig.6 tri-bimaximal mixing corresponds to the following: the state ν_3 with mass m_3 consists of a half and half mixture of ν_μ and ν_τ ; the state ν_2 with mass m_2 is made up of equal thirds of ν_e , ν_μ and ν_τ ; and the state ν_1 with mass m_1 comprises two thirds ν_e , a sixth ν_μ and a sixth ν_τ .

Assuming tri-bimaximal mixing there is a very simple interpretation of atmospheric and solar neutrino oscillations. The interpretation of atmospheric oscillations is that the muon neutrino ν_{μ} contains a large admixture $|U_{\mu3}|=1/\sqrt{2}$ of the third mass eigenstate $\nu_{3}=\frac{\nu_{\mu}+\nu_{\tau}}{\sqrt{2}}$, giving a maximal mixing of ν_{μ} with ν_{τ} , with an average probability of 1/2 of

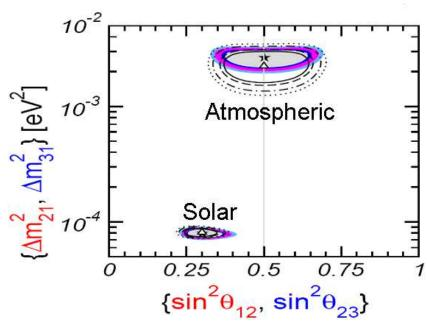


Figure 8: Summary of the currently allowed regions from a global analysis of atmospheric and solar neutrino experiments, taken from [19] where details concerning these plots may be found.

finding a ν_{τ} in an initial pure ν_{μ} beam. The interpretation of solar oscillations is that the electron neutrino ν_{e} contains a large admixture $|U_{e2}| = 1/\sqrt{3}$ of a second mass eigenstate $\nu_{2} = \frac{\nu_{e} + \nu_{\mu} - \nu_{\tau}}{\sqrt{3}}$, giving trimaximal mixing of ν_{e} with ν_{μ} and ν_{τ} , with an average probability of 1/3 each of finding a ν_{μ} or a ν_{τ} in an initial ν_{e} beam, and an average probability of 1/3 that the ν_{e} remains a ν_{e} .

Given the one sigma experimental errors above, there is no good reason to believe that lepton mixing takes the tri-bimaximal form exactly. However it clearly is consistent with the data, at worst gives a nice mnemonic for the lepton mixing matrix, and at best can provide some clues for the construction of a theory of neutrino mixing.

2.4 The LSND signal

The signal of another independent mass splitting from the LSND (Liquid Scintillator Neutrino Detector) accelerator experiment [22]. The LSND collaboration found an excess of electron antineutrinos from a beam of neutrinos consisting of the decay products of a pion particle beam at the Los Alamos Meson Physics Facility (LAMPF) accelerator in New Mexico. The conclusion was that muon antineutrinos in the beam were changing into electron antineutrinos while propagating. This would either require a further light neutrino state with no weak interactions (a so-called "sterile neutrino") or some other non-standard physics. This effect has not been confirmed by a similar experiment KARMEN [23], and a decisive experiment MiniBooNE has recently reported its first results [24]. In Figure 7 the LSND signal region is indicated, together with the KARMEN and MiniBooNE excluded regions. In particular MiniBooNE excludes the simplest two neutrino oscillation

⁴The small admixture $|U_{e3}| < 0.2$ of the third mass eigenstate $\nu_3 \approx \frac{\nu_{\mu} + \nu_{\tau}}{\sqrt{2}}$ does not play an important role in solar neutrino oscillations.

interpretation of the LSND signal at 98% C.L. [24]. Indeed there seems to be no particular motivation for including light sterile neutrinos at the present time coming from theory, experiment or cosmology.

2.5 Experimental Prospects and Challenges

Neutrino physics has, now entered the precision era. Future neutrino oscillation experiments, will give accurate information about the mass squared splittings $\Delta m_{ij}^2 \equiv m_i^2 - m_j^2$, mixing angles, and the CP violating phase δ . Long baseline neutrino beam experiments will given more accurate determinations of the atmospheric parameters, eventually to 10%.

MINOS (Main Injector Neutrino Oscillation Search) experiment was also proposed in 1995, with a neutrino beam pointed from Fermilab to the Soudan mine in Minnesota, with a baseline of 735km. The experiment started running in the spring of 2005, and within a year had gathered data corresponding to 1.27×10^{20} protons on target. The first results from MINOS [17] were shown in Fig. 3. MINOS will run for 5 years, with a goal of accumulating 16×10^{20} protons on target, which should improve our knowledge of the oscillation parameters dramatically. In addition a neutrino beam from CERN to the OPERA detector in the Gran Sasso tunnel is presently underway, and experimenters are looking for τ tracks to prove conclusively that muon neutrinos oscillate to tau neutrinos.

In the next couple of years T2K [25], a Japanese experiment sending a neutrino beam from the J-PARC complex to Super-Kamiokande is due to start. It will be an "off-axis superbeam" over a baseline of 295 km. Neutrino beams originate from charged pion decays, which generally results in a large spread of neutrino energies. However, for a specific angle relative to the pion direction, the neutrinos have a quite monochromatic energy spectrum and therefore such "off-axis" neutrino beams will have quite a well defined energy, which can be advantageous for certain experimental measurements. Its first goal is to measure θ_{13} or set a limit on it of about 0.05 (as compared to the CHOOZ limit on θ_{13} of about 0.2). Interestingly MINOS over a LBL of 735 km is more sensitive than J-PARC to matter effects, so there should be some interesting complementarity between these two experiments, which could for example allow the sign of Δm_{32}^2 to be determined. An "off-axis superbeam" version of the MINOS experiment called NO ν A [26] is seeking approval in the US.

The ultimate goal of oscillation experiments however is to measure the CP violating phase δ . To do this it would seem that all the stops would need to be pulled out in neutrino physics experiments. Various Superbeam, or Beta-beam or Neutrino Factory options are currently being considered. For example an upgraded J-PARC with a 4MW proton driver and a 1 megaton Hyper-Kamiokande detector [25], or some sort of Neutrino Factory based on muon storage rings would seem to be required for this purpose [27].

However oscillation experiments are not capable of telling us anything about the absolute scale of neutrino masses. Tritium beta decay end point experiments measure the "electron neutrino mass" defined by

$$m_{\nu_e} \equiv \sqrt{\sum_i |U_{ei}|^2 m_i^2}.$$
 (2.13)

The present Mainz limit is 2.2 eV [28]. The forthcoming KATRIN [29] experiment has a proposed sensitivity of 0.35 eV.

Establishing whether the neutrinos with definite mass ν_j are Dirac fermions possessing distinct antiparticles, or Majorana fermions, i.e., spin 1/2 particles that are identical with their antiparticles, is of fundamental importance for understanding the origin of ν -masses and mixing and the underlying symmetries of particle interactions. The only experiments which have the potential of establishing the Majorana nature of massive neutrinos are the neutrinoless double beta-decay experiments searching for the nuclear decay process $(A, Z) \rightarrow (A, Z + 2) + e^- + e^-$, where A is the number of protons plus neutrons and Z is the number of protons in the decaying nucleus (for a review see e.g.[30, 31]). Neutrinoless double beta is only sensitive to Majorana masses and effectively measures the combination

$$\langle m_{\beta\beta_{0\nu}} \rangle \equiv |\sum_{i} |U_{ei}|^2 m_i e^{i\alpha_i}|.$$
 (2.14)

Note the appearance of the Majorana phases α_i from the fourth matrix in Fig.5. These phases can lead to cancellations in the sum over the mass flavours, where a precise cancellation would correspond to a Dirac mass. Such experiments are very important since they would not only establish the neutrino mass scale, but would also establish the nature of the neutrino mass, since the process is only allowed if neutrinos have Majorana mass. There has been a recent claim of a signal in neutrinoless double beta decay correponding to $\langle m_{\beta\beta_{0\nu}} \rangle \approx 0.4 \text{ eV}$ in an analysis of the Heidelberg-Moscow ^{76}Ge experiment [32]. However this claim has been criticised by two groups [33], [34] and in turn this criticism has been refuted [35], followed by a further paper containing a more refined analysis [36]. This claim will be directly tested in the near future by other forthcoming ^{76}Ge experiments such as Majorana and GERDA which will achieve sensitivies of about $\langle m_{\beta\beta_{0\nu}} \rangle \approx 0.05 - 0.1$ eV [31]. Similar sensitivities are also planned in different isotopes by other forthcoming experiments such as CUORE, Super-NEMO, COBRA, EXO [31] or SNO++, the recent exciting proposal to fill the now decomissioned SNO vessel with liquid scintillator doped with Neodymium [37]. The most ambitious sensitivities planned are down to $\langle m_{\beta\beta_{0\nu}} \rangle \approx 0.01$ eV [31].

Let us end this section by summarizing the main experimental challenges facing neutrino physics at the present time. The following challenges can be addressed by future neutrino oscillation experiments:

- The sign of Δm_{31}^2 : whether the neutrino mass ordering is "normal" or "inverted" has important implications for Grand Unification, Flavour Models and Cosmology.
- The question of CP-violation (δ): measurement of the oscillation phase represents the Holy Grail of neutrino physics, since it would signal CP violation in the lepton sector, which would also have profound implications for Grand Unification, Flavour Models and Cosmology.
- High precision measurements of mixing angles: especially θ_{13} which has so far not been measured at all; a high precision determination of all the mixing angles again provides crucial information for Grand Unification and Flavour Models.

The remaining challenges can be addressed by a combination of Neutrinoless Double Beta decay experiments, Tritium end-point experiments and Cosmological considerations:

- Majorana vs Dirac: the question of whether neutrino masses are Majorana or Dirac in nature has profound implications for particle physics.
- The absolute neutrino mass scale: only mass squared differences are relevant for neutrino oscillations, and the absolute neutrino mass scale is so far not measured.

3. Implications for particle physics and cosmology

In this section we discuss the origin and nature of neutrino mass, and emphasize that, whatever its origin, it must correspond to new physics Beyond the Standard Model. We then discuss the see-saw mechanism, which is a natural and appealing explanation of small neutrino masses, and its application to atmospheric and solar oscillation data using the sequential dominance mechanism. We also discuss an alternative explanation of small neutrino masses in terms of extra space dimensions. Finally we discuss some cosmological implications of neutrino mass.

3.1 The origin of neutrino mass

Neutrino mass is zero in the Standard Model for three independent reasons:

- 1. There are no right-handed neutrinos ν_R
- 2. There are only Higgs doublets (H^+, H^0)
- 3. The theory is renormalizable

In the SM these conditions all apply and so neutrinos are massless with ν_e , ν_μ , ν_τ distinguished by separate lepton numbers L_e , L_μ , L_τ . Neutrinos and antineutrinos are distinguished by total conserved lepton number $L = L_e + L_\mu + L_\tau$. To generate neutrino mass we must relax one or more of these conditions. For example, by adding right-handed neutrinos the Higgs mechanism of the Standard Model can give neutrinos the same type of mass as the electron mass or other charged lepton and quark masses.

We begin by discussing the Higgs mechanism of the Standard Model. The Higgs mechanism, originally proposed by the British physicist Peter Higgs, is the mechanism that gives mass to all elementary particles in particle physics. It makes the W boson different from the photon, for example. It can be understood as an elementary case of tachyon condensation where the role of the tachyon is played by a scalar field called the Higgs field. The massive quantum excitation of the Higgs field is also called the Higgs boson. According to the Standard Model all of space is filled by a background Higgs field, which is somewhat analogous to the background electric and magnetic fields that are also present in deep space. In the Standard Model the background Higgs field is due to a single doublet consisting one charged and one neutral Higgs field (H^+, H^0) , where only the neutral field H^0 is switched on in the vacuum, breaking the symmetry of the doublet,

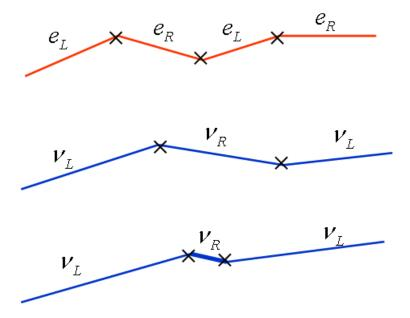


Figure 9: A diagramatic illustration of fermion masses in the presence of a background Higgs field H^0 which is uniformly switched on in the vacuum. In the upper diagram, a left-handed electron mass interacts with the background Higgs field to become a right-handed electron, then interacts again to become a left-handed electron, and so on, resulting in a Dirac mass m_e for the electron. In the centre diagram a similar thing can happen to the neutrino provided right-handed neutrinos are introduced into the Standard Model, leading to a Dirac neutrino mass m_{LR} . The lower diagram shows what happens when the right-handed neutrino acquires a large mass M_{RR} independently of the Higgs mechanism. In this case, the heavy right-handed neutrino cannot travel very far due to its large mass, and in the limit of extremely large M_{RR} , when the length of its propagation goes to zero, the lower diagram looks effectively like a direct interaction between two left-handed neutrinos, resulting in an effective left-handed Majorana mass $m_{LL}^{eff} = m_{LR}^2/M_{RR}$. This is called the see-saw mechanism.

and hence breaking the symmetry between the weak and the electromagnetic interactions, resulting in W, Z masses. It also results in fermion masses due to their interaction with the background Higgs field. As an electron travels through space it is continually interacting with the background Higgs field as illustrated in the upper diagram in Fig.9, resulting in its mass. However, with each interaction its handedness changes, so that its mass can be thought of as an interaction between a left-handed electron e_L^- and a right-handed electron e_R^- as shown in Fig.10. Such an interaction gives rise to what is known as a Dirac mass, named after Paul Dirac, an English physicist who proposed the equation describing massive electrons that bears his name. Strictly speaking such mass terms appear in the Lagrangian density for the quantum field theory, but from our point of view here they may simply be regarded as interactions between a left-handed electron and a right-handed electron, and no knowledge of quantum field theory is required to understand this basic point.

It is possible to add right-handed neutrinos ν_R to the Standard Model, providing that the right-handed neutrinos do not take part in the weak interaction so as to not contradict with the result of Goldhaber et al that weakly interacting neutrinos are always left-handed. With right-handed neutrinos present a similar interaction can take place as for



Figure 10: The electron Dirac mass m_e can be thought of as an interaction between a left-handed electron e_L^- and a right-handed electron e_R^- . In these figures the long (blue) arrows denote the electron momentum vector, and the short (red) arrows denote the electron spin vector. For right-handed electrons e_R^- the spin vector and the momentum vector are aligned, whereas for left-handed electrons e_L^- they are anti-aligned. Such mass terms $m_e \bar{e}_L^- e_R^-$ appear in the Lagrangian density for the quantum field theory, where the bar over the e_L^- has a conventional meaning that need not concern us here. From our point of view here such mass terms may simply be regarded as interactions that enable left-handed electrons to interact with right-handed electrons.

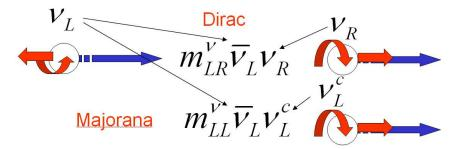


Figure 11: For neutrinos there are two types of mass that are possible. As in the case of the electron there is the Dirac mass m_{LR}^{ν} that couples a left-handed neutrino ν_L to a right-handed neutrino ν_R , as shown in the upper part of the diagram. However, the role of a right-handed neutrino can be played by ν_L^c obtained by transforming the left-handed neutrino ν_L under the operations charge and parity conjugatation, where ν_L^c is a right-handed antineutrino. If ν_L interacts with ν_L^c then this results in a Majorana mass m_{LL}^{ν} . Such mass terms appear in the Lagrangian density for the quantum field theory, where the bar over the ν_L has a conventional meaning that need not concern us here. From our point of view here such mass terms may simply be regarded as interactions.

electrons, giving rise to a Dirac mass for the neutrino m_{LR} , as shown in the centre diagram in Fig.9 and the upper part of the diagram in Fig.11. In principle it is also possible to give neutrinos a new kind of mass called a Majorana mass m_{LL} , named after the Sicilian physicist, Ettore Majorana, if the left-handed neutrino ν_L interacts with its own charge and parity conjugated state, the right-handed antineutrino ν_L^c , where the superscript c denotes the simultaneous operation of charge conjugation (C) (replacing the particle by the antiparticle) and parity (P) (replacing the particle by its mirror image, which has the effect of reversing the spin direction). Such a Majorana mass m_{LL} is shown in the lower part of Fig.11. In principle right-handed neutrinos ν_R can also independently acquire their own Majorana masses M_{RR} , by interacting with their own CP conjugates ν_R^c as shown in Fig.12. Such Majorana masses m_{LL} or M_{RR} are only possible in principle for neutrinos since they are the only leptons which are electrically neutral. If such existed, however, they would violate total lepton number L.

Although left-handed Majorana masses m_{LL} are possible in principle, in the Standard Model they are zero since the background Higgs field H^0 is incapable of flipping a ν_L into a ν_L^c . If the background Higgs field H^0 were a component of a Higgs triplet (H^{++}, H^+, H^0)



Figure 12: If right-handed neutrinos ν_R are added to the Standard Model, then they can also acquire a Majorana mass M_{RR} by coupling to their own charge and parity conjugated states ν_R^c . Since it does not take part in the Standard Model weak interactions, its Majorana mass M_{RR} may be consistently taken to be much larger than the W, Z boson masses, and may be arbitrarily large. Such mass terms appear in the Lagrangian density for the quantum field theory, where the bar over the ν_R has a conventional meaning that need not concern us here. From our point of view here such mass terms may simply be regarded as interactions that enable right-handed neutrinos to interact with left-handed antineutrinos.

instead of a Higgs doublet (H^+, H^0) then such a flipping would be possible. However in the Standard Model only Higgs doublets are present and then H^0 can only flip a ν_L into a ν_R , as seen in Fig.9. However there is nothing to prevent the right-handed neutrinos ν_R having Majorana masses M_{RR} , where the magnitude of such masses can take any value, and in particular such masses could be very large. The Heisenberg Uncertainty Principle, which allows energy conservation to be violated on small time intervals, then allows a left-handed neutrino to convert into a heavy right handed neutrino, via the Higgs interaction, for a brief moment before reverting back to being a left-handed neutrino, as shown in the lower diagram in Fig.9. For a very large M_{RR} , this effectively results in a very small effective Majorana mass for the left-handed neutrino, $m_{LL}^{eff} = (m_{LR}^{\nu})^2/M_{RR}$. The presence of large right-handed Majorana masses M_{RR} therefore leads to an attractive mechanism for explaining the smallness of neutrino masses compared to charged fermion masses. This is the so-called see-saw mechanism. The smallness of the neutrino mass m_{LL}^{eff} is associated with the heaviness of the right-handed neutrino mass M_{RR} .

The third requirement for the absence of neutrino mass in the Standard Model is that the theory is renormalizable. This is a technical requirement that all the interactions of the theory are generated by particle exchange, and that quantum corrections to the theory do not introduce any infinities. A simple example of a non-renormalizable interaction that would generate neutrino mass would be a "contact interaction" between two left-handed neutrinos and two Higgs fields, corresponding to the lower diagram in Fig.9 but with the right-handed neutrino line shrunk to zero. In this case a Majorana mass $m_{LL}^{eff} = (m_{LR}^{\nu})^2/\Lambda$ would be generated but it would not be due to the exchange of heavy right-handed neutrinos but due to the non-renormalizable "contact interaction" where the Standard Model is valid up to some cut-off Λ . In fact the lower diagram in Fig.9, with very heavy right-handed neutrinos, is well approximated by such a non-renormalizable "contact interaction", since the M_{RR} is very large and its propagation length is very small, so in this case we would identify $\Lambda = M_{RR}$. Thus, even if non-renormalizable "contact interactions" are added to the Standard Model they may be due to very heavy particle exchange. Of course the origin of the contact interaction may be due to the exchange of other particles of mass Λ , different

from heavy right-handed neutrinos.

3.2 The see-saw mechanism

In this subsection we discuss the see-saw mechanism a little more quantitatively. Let us first summarize the different types of neutrino mass that are possible. There are Majorana masses of the form

$$m_{LL}\overline{\nu_L}\nu_L^c \tag{3.1}$$

where ν_L is a left-handed neutrino field and ν_L^c is the CP conjugate of a left-handed neutrino field, in other words a right-handed antineutrino field. Such mass terms have been discussed in the previous section, and have been represented diagrammatically in Fig.11. Strictly speaking such mass terms appear in the Lagrangian density for the quantum field theory, but from our point of view here they may simply be regarded as interactions that enable left-handed neutrinos to interact with right-handed antineutrinos, as depicted in Fig.11.

Such Majorana masses are possible to since both the neutrino and the antineutrino are electrically neutral and so Majorana masses are not forbidden by electric charge conservation. For this reason a Majorana mass for the electron would be strictly forbidden. However such Majorana neutrino masses violate lepton number conservation, and in the standard model, assuming only the simplest Higgs bosons are present, are forbidden. The idea of the simplest version of the see-saw mechanism is to assume that such terms are zero to begin with, but are generated effectively, after right-handed neutrinos are introduced [38].

If we introduce right-handed neutrino fields then there are two sorts of additional neutrino mass terms that are possible. There are additional Majorana masses of the form

$$M_{RR}\overline{\nu_R}\nu_R^c \tag{3.2}$$

where ν_R is a right-handed neutrino field and ν_R^c is the CP conjugate of a right-handed neutrino field, in other words a left-handed antineutrino field. In addition there are Dirac masses of the form

$$m_{LR}\overline{\nu_L}\nu_R.$$
 (3.3)

Such Dirac mass terms conserve lepton number, and are not forbidden by electric charge conservation even for the charged leptons and quarks.

The Higgs mechanism, in its simplest form at least, forbids Majorana masses of the type m_{LL}^{ν} , involving the left-handed neutrino ν_L , and its CP conjugate ν_L^c , but permits Majorana masses M_{RR} involving purely right-handed neutrinos ν_R and its CP conjugate ν_R^c . In fact just as m_{LL}^{ν} must be zero in the Standard Model, so M_{RR} may be arbitarily large. The reason is essentially that the left-handed neutrino ν_L takes part in weak interactions with the W, Z bosons, and if it were very heavy it would disturb the theory. The right-handed neutrino ν_R on the other hand does not take part in weak interactions with the W, Z bosons, and so its mass M_{RR} can be arbitarily large.

With the types of neutrino mass discussed in Eqs.3.2,3.3 (but not Eq.3.1 since we assume no Higgs triplets) we have the see-saw mass matrix

$$\left(\overline{\nu_L} \, \overline{\nu_R^c}\right) \left(\begin{matrix} 0 & m_{LR} \\ m_{LR}^T & M_{RR} \end{matrix}\right) \left(\begin{matrix} \nu_L^c \\ \nu_R \end{matrix}\right) \tag{3.4}$$

Since the right-handed neutrinos are electroweak singlets the Majorana masses of the right-handed neutrinos M_{RR} may be orders of magnitude larger than the electroweak scale. In the approximation that $M_{RR} \gg m_{LR}$ the matrix in Eq.3.4 may be diagonalised to yield effective Majorana masses of the type in Eq.3.1,

$$m_{LL} = m_{LR} M_{RR}^{-1} m_{LR}^T. (3.5)$$

The effective left-handed Majorana masses m_{LL} are naturally suppressed by the heavy scale M_{RR} . In a one family example if we take $m_{LR} = M_W = 80$ GeV and $M_{RR} = M_{GUT} = 10^{16}$ GeV then we find $m_{LL} \sim 10^{-3}$ eV which looks good for solar neutrinos. Atmospheric neutrino masses would require a right-handed neutrino with a mass below the GUT scale.

With three families of left-handed neutrinos and three right-handed neutrinos the Dirac masses m_{LR} are a 3 × 3 (complex) matrix and the heavy Majorana masses M_{RR} form a separate 3 × 3 (complex symmetric) matrix. The light effective Majorana masses m_{LL} are also a 3 × 3 (complex symmetric) matrix and continue to be given from Eq.3.5 which is now interpreted as a matrix product. From a model building perspective the fundamental parameters which must be input into the see-saw mechanism are the Dirac mass matrix m_{LR} and the heavy right-handed neutrino Majorana mass matrix M_{RR} . The light effective left-handed Majorana mass matrix m_{LL} arises as an output according to the see-saw formula in Eq.3.5.

3.3 Sequential dominance

We wish to apply the see-saw mechanism to account for the atmospheric and solar mixing. A simple and natural way to achieve a neutrino mass hierarchy with large atmospheric and solar mixing angles is the idea of sequential dominance [39]. ⁵

3.3.1 Two state atmospheric mixing

It is instructive to begin by discussing a simple 2×2 example, describing the two state atmospheric mixing in subsection 2.1. The starting point is to assume that the right-handed Majorana mass matrix and the charged lepton mass matrix are diagonal ⁶, but the Dirac neutrino mass matrix is general, and then we write:

$$M_{RR} = \begin{pmatrix} Y & 0 \\ 0 & X \end{pmatrix}, \quad m_{LR} = \begin{pmatrix} e & b \\ f & c \end{pmatrix}$$
 (3.6)

⁵Note that sequential dominance also works if neutrinos are quasi-degenerate, providing one invokes an extended type II see-saw mechanism in which the zero in the see-saw matrix in Eq.3.4 is replaced by a universal mass proportional to the unit matrix [39].

⁶This is convenient since it means that one can identify the neutrino mixing angles with the mixing angles in Eq.2.7 (recall that the lepton mixing matrix U in Eq.2.6 involves the neutrino flavour eigenstates which share the same electroweak doublet as the charged lepton mass eigenstates, as discussed.) However neither of these assumptions is essential [40].

where the Dirac mass matrix elements m_{LR} couple a particular Standard Model left-handed neutrino states $(\nu_{\mu L}, \nu_{\tau L})$, to a particular right-handed neutrino states (ν_R^Y, ν_R^X) labelled by its Majorana masses Y, X, respectively. For example the element b of m_{LR} corresponds to a Dirac mass coupling $\nu_{\mu L}$ to ν_R^X . The see-saw formula in Eq.3.5 $m_{LL} = m_{LR} M_{RR}^{-1} m_{LR}^T$ gives the effective left-handed Majorana mass matrix:

$$m_{LL} = \begin{pmatrix} \frac{e^2}{Y} + \frac{b^2}{X} & \frac{ef}{Y} + \frac{bc}{X} \\ \frac{ef}{Y} + \frac{bc}{X} & \frac{f^2}{Y} + \frac{c^2}{X} \end{pmatrix} \approx \begin{pmatrix} \frac{e^2}{Y} & \frac{ef}{Y} \\ \frac{ef}{Y} & \frac{f^2}{Y} \end{pmatrix}$$
(3.7)

where the approximation in Eq.3.7 assumes that the right-handed neutrino of mass Y is sufficiently light that it dominates in the see-saw mechanism [41]:

$$\frac{e^2, f^2, ef}{Y} \gg \frac{b^2, c^2, bc}{X}. \tag{3.8}$$

The left-handed Majorana mass matrix in Eq.3.7 is now interpreted as a matrix of Majorana masses involving the Standard Model left-handed neutrino states $(\nu_{\mu L}, \nu_{\tau L})$ coupling to themselves. The physical neutrino masses m_i corresponding to the mass eigenstates ν_i are obtained by diagonalizing the mass matrix in Eq.3.7,

$$\begin{pmatrix} c_{23} - s_{23} \\ s_{23} & c_{23} \end{pmatrix} \begin{pmatrix} \frac{e^2}{Y} & \frac{ef}{Y} \\ \frac{ef}{Y} & \frac{f^2}{Y} \end{pmatrix} \begin{pmatrix} c_{23} & s_{23} \\ -s_{23} & c_{23} \end{pmatrix} = \begin{pmatrix} 0 & 0 \\ 0 & \frac{e^2 + f^2}{Y} \end{pmatrix}. \tag{3.9}$$

The neutrino mass spectrum from Eq.3.9 then consists of one neutrino with mass $m_3 \approx (e^2 + f^2)/Y$ and one naturally light neutrino $m_2 \ll m_3$, since the determinant of Eq.3.7 is clearly approximately vanishing, due to the dominance assumption. The atmospheric angle from Eq.3.9 is $\tan \theta_{23} \approx e/f$ which can be large or maximal providing $e \approx f$. Thus two crucial features, namely a neutrino mass hierarchy $m_3^2 \gg m_2^2$ and a large neutrino mixing angle $\tan \theta_{23} \approx 1$, can arise naturally from the see-saw mechanism assuming the dominance of a single right-handed neutrino [41].

3.3.2 Three family neutrino mixing

In order to account for the solar mixing angle, we must generalise the above discussion to the 3×3 case. The generalization of Eq.3.6 is:

$$M_{RR} = \begin{pmatrix} Y & 0 & 0 \\ 0 & X & 0 \\ 0 & 0 & X' \end{pmatrix}, \quad m_{LR} = \begin{pmatrix} d & a & a' \\ e & b & b' \\ f & c & c' \end{pmatrix}.$$
 (3.10)

The generalization of Eq.3.8 is called sequential dominance [42]:

$$\frac{e^2, f^2, ef}{V} \gg \frac{a^2, b^2, c^2, ab, ac, bc}{V} \gg \frac{{a'}^2, {b'}^2, {c'}^2, a'b', a'c', b'c'}{V} \tag{3.11}$$

where we also assume $d \ll e, f$. Ignoring the small primed terms, the see-saw formula Eq.3.5 now gives a Majorana mass matrix in the basis $(\nu_{eL}, \nu_{\mu L}, \nu_{\tau L})$ as:

$$m_{LL} \approx \begin{pmatrix} \frac{a^2}{X} + \frac{d^2}{Y} & \frac{ab}{X} + \frac{de}{Y} & \frac{ac}{X} + \frac{df}{Y} \\ \frac{ab}{X} + \frac{de}{Y} & \frac{b^2}{X} + \frac{e^2}{Y} & \frac{bc}{X} + \frac{ef}{Y} \\ \frac{ac}{X} + \frac{df}{Y} & \frac{bc}{X} + \frac{ef}{Y} & \frac{c^2}{X} + \frac{f^2}{Y} \end{pmatrix}$$
(3.12)

Note that the lower 2×2 block of Eq.3.12 can be identified with Eq.3.7, so we expect have large atmospheric mixing as before. The physical neutrino masses are obtained by diagonalizing the mass matrix in Eq.3.12, which, ignoring phases, corresponds to performing the Euler rotation in Fig.4 to go from the basis $(\nu_e, \nu_\mu, \nu_\tau)$ to the basis (ν_1, ν_2, ν_3) , given by a generalization of Eq.3.9:

$$U^{T} m_{LL} U = \begin{pmatrix} m_1 & 0 & 0 \\ 0 & m_2 & 0 \\ 0 & 0 & m_3 \end{pmatrix}$$
 (3.13)

where, from Eq.2.7, $U = R_{23}R_{13}R_{12}$. After some algebra, in a small angle θ_{13} approximation, one finds [42] a full neutrino mass hierarchy

$$m_3 \gg m_2 \gg m_1 \tag{3.14}$$

with

$$m_3 \approx \frac{e^2 + f^2}{Y}, \quad m_2 \approx \frac{a^2}{Xs_{12}^2}.$$
 (3.15)

Note that sequential dominance can only account for a normal neutrino mass hierarchy, and not the inverted mass pattern. Assuming that d is negligible, the angles are determined to be [42]:

$$\tan \theta_{23} \approx \frac{e}{f}, \quad \tan \theta_{12} \approx \frac{a}{bc_{23} - cs_{23}}, \quad \tan \theta_{13} \approx \frac{a(bs_{23} + cc_{23})}{m_3 X}.$$
 (3.16)

Note that the solar mass and solar angle only depends on the sub-dominant couplings. In general large solar mixing can result. In particular tri-bimaximal mixing in Eq.2.12 results from the choice e = f, a = b = -c which is called constrained sequential dominance [43].

3.4 Large extra dimensions

An alternative explanation of small neutrino masses comes from the concept of extra dimensions beyond the three that we know of, motivated by theoretical attempts to extend the Standard Model to include gravity [44]. According to string theory, there may be six extra space dimensions in addition to the three space and one time dimension of the Standard Model. Indeed it has been suggested that the Standard Model lives on a 3 space dimensional brane, and that we are analagous to a bug walking on the surface of a pond, supported by the membrane of the water, as shown in Fig.13. The extra dimensions are "compactified" (rolled up) on circles of small radius R so that they are not normally observable. Such extra dimensions if uniformly compactified are called "flat" or if the compactification involves a distortion or warping are called "warped". It has been suggested that right-handed neutrinos (but not the rest of the Standard Model particles) experience one or more of these extra dimensions. The right handed neutrinos then only spend part of their time in our world, leading to very small Dirac neutrino masses [45]. In such theories there is a relation between the usual four dimensional Planck mass $M_{Planck} \sim 10^{19} \ GeV/c^2$,

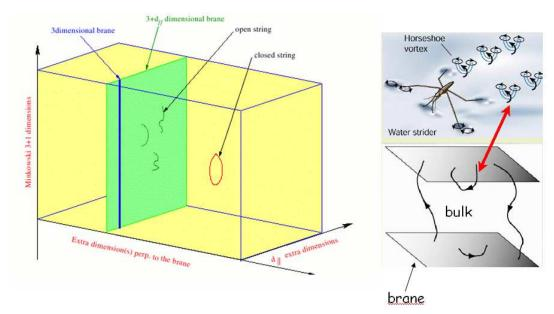


Figure 13: According to string theory there may be extra dimensions in addition to the 3+1 of the Standard Model. According to the latest theories, the Standard Model may reside on a 3 space dimensional brane. Open strings attach themselves to such branes, while closed strings float freely in the bulk of all the extra dimensions, as indicated in the left-hand panel taken from [44]. Thus we may appear as this water strider in the right-handed panel (taken from a talk by Jean Orloff) walking over the membrane of the water on a pond, unaware of the bulk of water below us.

the string scale M_{string} and the compactification radius of the "flat" extra dimensions R given by:

$$M_{Planck}^2 = M_{string}^{2+n} R^n (3.17)$$

where there are n extra dimensions. For example, for one extra dimension the right-handed neutrino wavefunction spreads out over the extra dimension R, leading to a suppressed Higgs interaction with the left-handed neutrino, with a suppression factor of $1/\sqrt{M_{string}R}$. This corresponds to the coupling between left and right-handed neutrinos being more suppressed for larger R, as the right-handed neutrino spends less of its time on the 3 space dimensional brane where the left-handed neutrino lives the larger R becomes. The Dirac neutrino mass is therefore suppressed relative to the electron mass, and may be estimated as:

$$m_{LR}^{\nu} \sim \frac{m_e}{\sqrt{M_{string}R}} \sim \frac{M_{string}}{M_{Planck}} m_e$$
 (3.18)

where we have used Eq.3.17. Clearly low string scales, below the Planck scale, can lead to suppressed Dirac neutrino masses. Similar suppressions can be achieved with anisotropic compactifications [46].

3.5 Cosmology

What neutrinos lack in mass they make up for in number. The Universe is filled with neutrinos, created less than a second after the Big Bang, with each cubic centimetre of space containing about 112 neutrinos of each species, giving more than 300 in total. This makes

neutinos the second most abundant particles in the Universe after the Cosmic Microwave Background (CMB) photons, where each cubic centimetre of space contains 411 photons. The CMB photons are the remnant of the Big Bang fireball, originating from a time some 380,000 years after the Big Bang when the Universe had cooled sufficiently to enable the first atoms to form, thus rendering the Universe transparent. By contrast there are on average a billion times fewer electrons or protons that survived the great annihilation of matter and antimatter which occurred about a second after the Big Bang. Indeed Cosmology today presents three major puzzles: why was there any excess of matter over antimatter in the Universe; what is the major matter constituent of the Universe; why is the Cosmological Constant extremely small? Massive neutrinos may hold important clues.

Matter and antimatter would have been created in equal amounts in the Big Bang but all we see is a small amount of excess matter, corresponding to about one electron or proton for every billion photons (or neutrinos) in the Universe. In order to generate matterantimatter asymmetry in the Big Bang, Sakharov in 1967 proposed a set of three necessary conditions: baryon number violation; C and CP violation; and a violation of thermal equilibrium. Perhaps surprisingly, the Standard Model can satisfy of all these conditions, for example baryon number is violated by non-perturbative effects called sphalerons, but detailed calculations show that it cannot lead to the desired matter-antimatter asymmetry [47]. The see-saw mechanism allows for a novel resolution to this puzzle. The idea, due to Masataka Fukugita and Tsutomu Yanagida of Tokyo University [48], is that when the Universe was very hot, just after the Big Bang, the heavy right-handed neutrinos would have been produced, and could have decayed preferentially into leptons rather than antileptons, a possibility that is allowed since right-handed neutrinos have Majorana masses that violate lepton number L, neutrino interactions also may violate CP. The excess leptons may subsequently be converted into an excess of baryons via the Standard Model sphaleron effects mentioned above. The see-saw mechanism therefore opens up the possibility of generating the baryon asymmetry of the universe via "leptogenesis". This process clearly requires CP violation for neutrinos, and increases the motivation to discover leptonic CP violation experimentally. However, as discussed, this would require Superbeams or a Neutrino Factory.

Studies of the kinematics of galaxies and galaxy clusters suggest that at least 90 per cent of the mass of the Universe is made of unknown dark matter. Cosmology is sensitive to the absolute values of neutrino masses, in the form of relic hot dark matter, where the dark matter is "hot" in the sense that the neutrinos were relativistic at the epoch of galaxy formation. Such hot dark matter tends to lead to less clumpiness of galaxy clusters, due to the free streaming effects of such relativistic particles which tends to wash out galaxy structures. On the other hand particles more massive than neutrinos, known generically as weakly interacting massive particles (WIMPs), can behave as cold dark matter (non-relativistic at the epoch of galaxy formation) which tends to increase the clumpiness of galaxy clusters. Such WIMPs can in principle be directly detected in underground laboratories [49].

Recent results from the Cosmic Microwave Background (CMB) experiments (especially WMAP [50]) and galaxy redshift surveys (especially 2dF and SDSS [51]), gives a strong

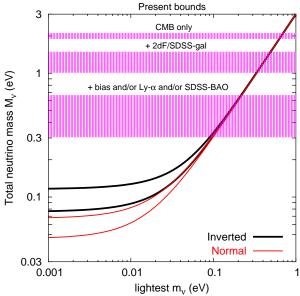


Figure 14: The current bound on the sum of the three neutrino masses at the 2 σ level from cosmology using CMB only (upper band), CMB combined with galaxy survey data (centre band), and then including other effects (lower band) as discussed in [52] from where this figure is taken. Also shown are the expected ranges for the sum of the three neutrino masses as a function of the lightest neutrino mass from neutrino oscillation data for both a normal mass ordering (red lines) and an inverted mass ordering (black lines).

preference for cold dark matter over hot dark matter. This leads to a limit on the amount of hot dark matter that can be accomodated. When combined with oscillation data, this leads to an upper limit on the absolute mass of each neutrino species of about 0.3 eV [52], corresponding to the sum of neutrino masses being less than about 1 eV, as shown in Fig.14. More agressive bounds are claimed when other data are taken into account, also as shown in Fig.14. Neutrinos could constitute anything from 0.1 to 2 per cent of the mass of the Universe, corresponding to the heaviest neutrino being in the mass range 0.05 to about 0.3 electronvolt. Neutrinos any heavier than about 0.3 eV, corresponding to the sum of neutrino masses exceeding about 1 eV, would lead to galaxies being less clumped than actually observed by the recent galaxy redshift surveys. Ambitious claims are made that future CMB measurements from the Planck satellite, due to be launched in 2008, including the effect of weak gravitational lensing (the deduction of large scale matter distributions from CMB anisotropy) could constrain the sum of neutrino masses down to 0.05 eV, corresponding to the atmospheric neutrino mass in hierarchical models. This illustrates the breathtaking rate at which neutrino physics continues to advance.

4. Conclusion

Since the discovery of neutrinos, just over half a century ago, we have learned much about neutrinos, yet to a large extent neutrinos remain somewhat elusive, if abundant, members of the Standard Model families of quarks and leptons. Although we are not made of neutrinos, the Universe as a whole is, with over a billion neutrinos for every single atom.

Stars, such as the Sun, would not burn without neutrinos, nor would supernovae explode, producing the star dust from which we are made.

Almost a decade ago there was a revolution in neutrino physics when they were found to have a tiny, but non-zero, mass, in contradiction with the Standard Model. It is fair to say that the past decade has been a golden age of neutrino physics, with huge progress in neutrino physics both on the experimental and theoretical fronts. The surprise discovery of neutrino mass in atmospheric neutrinos, was also accompanied by the further surprise of large, possibly maximal, neutrino mixing. The solar neutrino "problem" is no more, instead we have the discovery of solar neutrino "mass", again involving large mixing.

These large mixings, large compared to the corresponding quark mixing angles, can be understood from the see-saw mechanism, for example by the sequential dominance mechanism, but the see-saw mechanism is very difficult to test. Nevertheless, if the see-saw mechanism in its simplest form is correct, then it could explain the matter-antimatter asymmetry in the Universe via the leptogenesis mechanism. However this would require both Majorana masses and CP violation, neither of which have been experimentally established. Alternatively, if neutrinos have Dirac masses, then their smallness might be accounted for by invoking large extra dimensions.

Although neutrino physics has now entered the age of precision measurements, much is left to learn. For example the CP violating phase δ is yet to be measured, and the reactor angle θ_{13} is similarly undetermined. The neutrino mass ordering is not yet specified either, nor is the absolute scale of neutrino mass, and even the nature of neutrino mass itself has not been verified. The answer to all these questions will have profound implications for particle physics and cosmology.

Given the recent results from MiniBooNE, which failed to confirm the LSND signal, one might be tempted to think that the golden age of major surprise discoveries in neutrino physics is over. However it is just possible that neutrino physics has further surprises up her sleeve. For example, neutrinos may yet be observed to have rather large Majorana masses, saturating or even violating the cosmological bounds. The recent controversial claim of a signal in neutrinoless double beta decay is being vigorously checked, and if confirmed would imply that neutrino masses have quite a high degree of degeneracy. This would certainly set the cat amongst the cosmological and theoretical pigeons, and herald a new neutrino revolution to rival the one described here.

References

- R. N. Mohapatra and A. Y. Smirnov, Ann. Rev. Nucl. Part. Sci. 56 (2006) 569
 [arXiv:hep-ph/0603118].
- [2] R. N. Mohapatra *et al.*, arXiv:hep-ph/0510213.
- [3] S. F. King, Rept. Prog. Phys. **67** (2004) 107 [arXiv:hep-ph/0310204].
- [4] G. Altarelli and F. Feruglio, New J. Phys. 6 (2004) 106 [arXiv:hep-ph/0405048].
- [5] R. N. Mohapatra, "Understanding neutrino masses and mixings within the seesaw framework," arXiv:hep-ph/0306016.

- [6] For an up to date review of the history and current evidence for neutrino oscillations see W.M.Alberico and S.M.Bilenky, hep-ph/0306239, and references therein.
- [7] H. Murayama, Phys. World **15** (2002) 35.
- [8] J. N. Bahcall, arXiv:physics/0406040.
- [9] B. Pontecorvo, Sov. Phys. JETP 7 (1958) 172 [Zh. Eksp. Teor. Fiz. 34 (1957) 247];
 B. Pontecorvo, Sov. Phys. JETP 26 (1968) 984 [Zh. Eksp. Teor. Fiz. 53 (1967) 1717].
- [10] L. Wolfenstein, Phys. Rev. D17 (1978) 2369; S. Mikheyev and A. Yu. Smirnov, Sov. J. Nucl. Phys. 42 (1985) 913.
- [11] Z. Maki, M. Nakagawa and S. Sakata, Prog. Theo. Phys. 28 (1962) 247; B. W. Lee, S. Pakvasa, R. E. Shrock and H. Sugawara, Phys. Rev. Lett. 38 (1977) 937 [Erratum-ibid. 38 (1977) 1230].
- [12] Y. Fukuda et al. [Super-Kamiokande Collaboration], Phys. Rev. Lett. 81, 1562 (1998).
- [13] S. N. Ahmed et al. [SNO Collaboration], arXiv:nucl-ex/0309004.
- [14] K. Eguchi et al. [KamLAND Collaboration], Phys. Rev. Lett. 90 (2003) 021802 [arXiv:hep-ex/0212021].
- [15] J. Maricic and J. G. Learned, Contemp. Phys. 46 (2005) 1.
- [16] M. H. Ahn et al. [K2K Collaboration], Phys. Rev. D 74 (2006) 072003 [arXiv:hep-ex/0606032].
- [17] D. G. Michael et al. [MINOS Collaboration], Phys. Rev. Lett. 97 (2006) 191801 [arXiv:hep-ex/0607088].
- [18] P. C. de Holanda and A. Y. Smirnov, arXiv:hep-ph/0309299; G. L. Fogli, E. Lisi,
 A. Marrone, D. Montanino, A. Palazzo and A. M. Rotunno, arXiv:hep-ph/0310012;
 A. Bandyopadhyay, S. Choubey, S. Goswami and S. T. Petcov, arXiv:hep-ph/0309236;
 M. Maltoni, T. Schwetz, M. A. Tortola and J. W. Valle, arXiv:hep-ph/0309130.
- [19] M. Maltoni, T. Schwetz, M. A. Tortola and J. W. F. Valle, New J. Phys. 6 (2004) 122 [arXiv:hep-ph/0405172].
- [20] M. Apollonio et al. [CHOOZ Collaboration], Phys. Lett. B 466 (1999) 415 [arXiv:hep-ex/9907037].
- [21] P. F. Harrison, D. H. Perkins and W. G. Scott, Phys. Lett. B 530 (2002) 167
 [arXiv:hep-ph/0202074]; P. F. Harrison and W. G. Scott, Phys. Lett. B 535 (2002) 163
 [arXiv:hep-ph/0203209]; P. F. Harrison and W. G. Scott, Phys. Lett. B 557 (2003) 76
 [arXiv:hep-ph/0302025]; see also L. Wolfenstein, Phys. Rev. D 18 (1978) 958.
- [22] C. Athanassopoulos et al. [LSND Collaboration], Phys. Rev. Lett. 81 (1998) 1774 [arXiv:nucl-ex/9709006].
- [23] K. Eitel [KARMEN Collaboration], Nucl. Phys. Proc. Suppl. 91 (2000) 191 [arXiv:hep-ex/0008002].
- [24] A. A. Aguilar-Arevalo et al. [The MiniBooNE Collaboration], Phys. Rev. Lett. 98 (2007) 231801 [arXiv:0704.1500 [hep-ex]].
- [25] Y. Itow et al. [The T2K Collaboration], arXiv:hep-ex/0106019.
- [26] D. S. Ayres et al. [NOvA Collaboration], arXiv:hep-ex/0503053.

- [27] S. Geer, Phys. Rev. D 57 (1998) 6989 [Erratum-ibid. D 59 (1999) 039903] [arXiv:hep-ph/9712290].
- [28] C. Kraus et al., Eur. Phys. J. C 40 (2005) 447 [arXiv:hep-ex/0412056].
- [29] A. Osipowicz et al. [KATRIN Collaboration], arXiv:hep-ex/0109033.
- [30] K. Zuber, Contemp. Phys. **45** (2004) 491.
- [31] C. Aalseth et al., arXiv:hep-ph/0412300.
- [32] H. V. Klapdor-Kleingrothaus, A. Dietz, H. L. Harney and I. V. Krivosheina, Mod. Phys. Lett. A 16 (2001) 2409 [arXiv:hep-ph/0201231].
- [33] F. Feruglio, A. Strumia and F. Vissani, arXiv:hep-ph/0201291.
- [34] C. E. Aalseth *et al.*, arXiv:hep-ex/0202018.
- [35] H. V. Klapdor-Kleingrothaus,
- [36] H. V. Klapdor-Kleingrothaus, I. V. Krivosheina, A. Dietz and O. Chkvorets, Phys. Lett. B 586 (2004) 198 [arXiv:hep-ph/0404088].
- [37] This proposal is so new that the only reference I could find is in Wikipedia. Watch this space.
- [38] P. Minkowski, Phys. Lett. B 67 (1977) 421; M. Gell-Mann, P. Ramond and R. Slansky in Sanibel Talk, CALT-68-709, Feb 1979, and in Supergravity (North Holland, Amsterdam 1979); T. Yanagida in Proc. of the Workshop on Unified Theory and Baryon Number of the Universe, KEK, Japan, 1979; S.L.Glashow, Cargese Lectures (1979); R. N. Mohapatra and G. Senjanovic, Phys. Rev. Lett. 44 (1980) 912; J. Schechter and J. W. Valle, Phys. Rev. D 25 (1982) 774.
- [39] S. Antusch and S. F. King, New J. Phys. 6 (2004) 110 [arXiv:hep-ph/0405272].
- [40] S. F. King, arXiv:hep-ph/0610239.
- [41] S. F. King, Phys. Lett. B **439** (1998) 350 [arXiv:hep-ph/9806440].
- [42] S. F. King, Nucl. Phys. B 576 (2000) 85 [arXiv:hep-ph/9912492]. S. F. King, JHEP 0209 (2002) 011 [arXiv:hep-ph/0204360].
- [43] S. F. King, JHEP **0508** (2005) 105 [arXiv:hep-ph/0506297].
- [44] I. Antoniadis, arXiv:hep-ph/0512182.
- [45] N. Arkani-Hamed, S. Dimopoulos, G. R. Dvali and J. March-Russell, Phys. Rev. D 65 (2002) 024032 [arXiv:hep-ph/9811448].
- [46] S. Antusch, O. J. Eyton-Williams and S. F. King, JHEP 0508 (2005) 103 [arXiv:hep-ph/0505140].
- [47] M. E. Shaposhnikov, Contemp. Phys. **39** (1998) 177.
- [48] M. Fukugita and T. Yanagida, Phys. Lett. B 174 (1986) 45.
- [49] B. Morgan, Contemp. Phys. 44 (2003) 219.
- [50] H. Peiris, Contemp. Phys. 46 (2005) 77.
- [51] J. Loveday [the SDSS Collaboration], Contemp. Phys. 43 (2002) 437. arXiv:astro-ph/0207189.
- [52] J. Lesgourgues and S. Pastor, Phys. Rept. **429** (2006) 307 [arXiv:astro-ph/0603494].