Group actions as stroboscopic maps of ordinary differential equations

Andrzej Okninski Politechnika Swietokrzyska, Physics Division, Al. 1000-lecia PP 7, 25-314 Kielce, Poland

May 2, 2019

Abstract

Non-invertible discrete-time dynamical systems can be derived from group actions. In the present work possibility of application of this method to systems of ordinary differential equations is studied. Invertible group actions are considered as possible candidates for stroboscopic maps of ordinary differential equations. It is shown that a map on SU(2) group interpolates flow of the Bloch equation exactly.

1 Introduction

Discrete-time dynamical systems can be formulated in terms of group actions to exploit the group structure and get a better understanding of these systems, see [1, 2, 3, 4] for non-invertible discrete-time dynamics on E (2) and SU (2). For example, the Shimizu-Leutbecher map was solved for an arbitrary Lie group \mathcal{G} [1] - this yields solution to the logistic map for $\mathcal{G} = SU$ (2), see [1, 3] for the appropriate parameterization. On the other hand, structure of some groups is naturally studied in the setting of discrete-time dynamical systems what also reveals connections with fractals, see for example [5, 6, 7] where structure of Kleinian groups was studied. There were several attempts to study dynamics on Lie groups within continuous-time rather than discrete-time approach. In [8, 9] continuous-time dynamics on SU (2) and SU (2) × SU (2) was defined in the setting of ordinary differential equations (ODEs) while in [10, 11] continuous iteration of maps was defined to find a correspondence between mappings and continuous-time evolution.

The question now arises whether a general connection between discrete-time group actions and continuous-time dynamical systems can be established.

In the present paper we investigate a possibility of relating group actions with stroboscopic maps of ODEs. Let us consider a continuous-time dynamical system given by a set of ODEs

$$\frac{d\mathbf{x}}{dt} = \mathbf{f}\left(\mathbf{x}\left(t\right), t\right),\tag{1}$$

where $\mathbf{x} = [x_1, x_2, \dots, x_n]$, $\mathbf{f} = [f_1, f_2, \dots, f_n]$. Let $\mathbf{x}(t)$ be a solution to Eq.(1). Then the invertible map

$$S_T: \mathbf{x}(t) \longmapsto \mathbf{x}(t+T),$$
 (2)

is a stroboscopic map of strobe time T. Stroboscopic maps with several strobe times are standard tools to solve differential equations to mention only the Runge-Kutta methods. We thus consider a class of invertible maps on a group which fulfill necessary conditions to have Misiurewicz stroboscopic property [12], what guarantees that each point on a group manifold is an accumulation point of a map, and then try to relate them to some class of ODEs.

The paper is organized as follows. In the next Section maps on a Lie group \mathcal{G} are defined and method to deduce evolution of group parameters is described. Principal results are described in Sections 3 and 4. In Section 3 a class of invertible maps is considered. These maps are solved in Subsection 3.1. In Subsection 3.2 a simplified map is defined, solved and parameterized on the SU(2) group. In Subsection 3.3 symmetry and restrictions of the dynamics are determined. Results of the Subsection 3.2 are used in Section 4 to derive ODE for which the simplified map is the stroboscopic map, generalizing an earlier result [13]. This ODE is the Bloch equation [14], also known as the Landau-Lifshitz equation. In Section 5 exact results for the simplified map on the SU(2) group are presented to elucidate dynamics of the Bloch equation. In the last Section the obtained results are summarized and perspectives of further research are outlined.

2 Group dynamical systems

Let us consider a dynamical system defined by the following iterative scheme

$$G_{N+1} = \varphi \left(G_N, \ \ldots \right), \tag{3}$$

where $G_N \in \mathcal{G}$. Let \mathcal{G} be a simple Lie group and \mathfrak{g} its Lie algebra. Then $G \in \mathcal{G}$ can be written in exponential form

$$G = \exp\left(X\right),\tag{4}$$

where $X \in \mathfrak{g}$ [15]. Any infinitesimal operator X of a *n*-parameter Lie group \mathcal{G} is a linear combination of *n* generators I^k

$$X = \sum_{k=1}^{n} I^k c^k, \quad X \in \mathfrak{g},$$
(5)

where the real parameters $c^1, ..., c^n$ are local coordinates of the Lie group element X. Let G_N 's be parameterized in the following way

$$G_N = \exp\left(\sum_{k=1}^n I^k c_N^k\right).$$
(6)

Substituting Eq.(6) into Eq.(3) and using completeness of the basis I^k we get a discrete-time dynamical system in parameter space [1, 16]

$$c_{N+1}^{j} = F^{j}\left(c_{N}^{1}, \ldots, c_{N}^{n}\right), \quad j = 1, \ldots, n,$$
 (7)

where F^{j} are continuous functions [17].

3 Discrete-time dynamics on a group

Let us consider invertible discrete-time dynamical system for a Lie group \mathcal{G}

$$R_{N+1} = Q_N R_N Q_{N-1} R_{N-1} Q_{N-1}^{-1} R_N^{-1} Q_N^{-1}, \qquad (N = 1, 2, \ldots)$$
(8)

i.e. $\varphi = Q_N R_N Q_{N-1} R_{N-1} Q_{N-1}^{-1} R_N^{-1} Q_N^{-1}$ in Eq.(3), where we assume knowledge of all group elements Q_M needed for the computations. Let us note here that apparently simpler non-invertible Schimizu-Leutbecher map $R_{N+1} =$ $R_N Q R_N^{-1}$ has a complicated solution [1]. It turns out, however, that solution to (8) can be constructed upon introducing new variables S_N defined below.

3.1 Exact solution

We note that Eq.(8) can be reduced to two simpler equations. Indeed, introducing new quantity

$$S_N \stackrel{af}{=} R_N Q_{N-1} R_{N-1} Q_{N-2}, \tag{9}$$

we can rewrite Eq.(8) as

$$R_{N+1} = S_{N+1}R_{N-1}S_{N+1}^{-1}, \qquad (N = 1, 2, \ldots)$$
(10a)

$$S_{N+1} = Q_N S_N Q_{N-2}^{-1}$$
, $S_1 = (R_1 Q_0 R_0 Q_{-1})$ (10b)

To run dynamics defined by (8) or, alternatively, by (10), we have to impose initial conditions, R_0 , R_1 . Equations (10) are easily solved

$$R_{2k} = S_{2k}S_{2k-1}\dots S_2R_0S_2^{-1}\dots S_{2k-1}^{-1}S_{2k}^{-1},$$
(11a)

$$S_n = Q_{n-1} \dots Q_1 S_1 Q_{-1}^{-1} \dots Q_{n-3}^{-1}, \tag{11b}$$

where k = 1, 2, ..., n = 2, 3, ... (similar equations can be written for R_{2k+1}). Let us observe for the sake of completeness that in (11a) only $S_2, S_3, ...$ are necessary, where $S_2 = Q_1 R_1 Q_0 R_0$, and it follows that Q_{-1} does not enter formulae for R_{2k} and is thus arbitrary.

3.2 Discrete-time dynamics on the sphere

In the case $\mathcal{G} = SU(2)$ the following parameterization can be used: $\mathbf{r}_N = (r_N^1, r_N^2, r_N^3), \mathbf{q}_N = (q_N^1, q_N^2, q_N^3)$ are unit vectors and R_N, Q_N are defined as

$$R_N = \exp\left(i\frac{\chi_N}{2}\sigma \cdot \mathbf{r}_N\right), \qquad |\mathbf{r}_N| = 1, \tag{12}$$

$$Q_N = \exp\left(i\frac{\alpha_N}{2}\boldsymbol{\sigma}\cdot\mathbf{q}_N\right), \qquad |\mathbf{q}_N| = 1, \tag{13}$$

where $i^2 = -1$, and $\sigma = [\sigma^1, \sigma^2, \sigma^3]$ is the pseudo vector with the Pauli matrices as components [2]. Then Eq.(8) induces dynamics of vectors \mathbf{r}_N on unit sphere. We shall consider a special case $Q_N \equiv Q$

$$R_{N+1} = QR_N QR_{N-1} Q^{-1} R_N^{-1} Q^{-1}.$$
 (14)

We obtain from (11) the following solution of (14)

$$R_{2k} = Q^{2k} P^k R_0 P^{-k} Q^{-2k}, (15a)$$

$$\tilde{R}_{2k+1} = Q^{2k} P^k \tilde{R}_1 P^k Q^{-2k}, \tag{15b}$$

where $P \stackrel{\text{df}}{=} Q^{-1}S_1Q^{-1} = Q^{-1}R_1QR_0$, $\tilde{R}_{2k+1} \stackrel{\text{df}}{=} Q^{-1}R_{2k+1}Q$, $k = 0, 1, 2, \ldots$. It follows that both equations (15) generate analogous dynamics. Matrices Q, P are parameterized as

$$Q = \exp\left(i\frac{\alpha}{2}\sigma \cdot \mathbf{q}\right), \qquad |\mathbf{q}| = 1, \tag{16a}$$

$$P = \exp\left(i\frac{\beta}{2}\sigma \cdot \mathbf{p}\right), \qquad |\mathbf{p}| = 1.$$
(16b)

We still have to impose initial condition R_0 while R_1 is computed as $R_1 = QPR_0^{-1}Q^{-1}$.

A sufficient condition that points generated according to (15a) form a periodic trajectory (a finite set of points) is that for some integer k the following conditions hold:

$$k\beta = 2m\pi, \ 2k\alpha = 2n\pi, \tag{17}$$

for some integer m, n; in this case the parameter $\beta/(2\alpha) = m/n$ is rational

Let us note that due to properties of the Pauli matrices the vector $\mathbf{x}(\gamma)$ defined by

$$\sigma \cdot \mathbf{x} (\gamma) = S \ \sigma \cdot \mathbf{x} \ S^{-1} = \exp\left(i\frac{\gamma}{2}\sigma \cdot \mathbf{s}\right) \ \sigma \cdot \mathbf{x} \ \exp\left(-i\frac{\gamma}{2}\sigma \cdot \mathbf{s}\right), \tag{18}$$

is easily computed as

$$\mathbf{x}(\gamma) = \cos(\gamma) \,\mathbf{x} + \sin(\gamma) \,\mathbf{x} \times \mathbf{s} + (1 - \cos(\gamma)) \,(\mathbf{s} \cdot \mathbf{x}) \,\mathbf{s},\tag{19}$$

and hence the solution (15a) can be written in explicit form. Indeed, equation (15a) can be written as

$$\sigma \cdot \mathbf{r}_{2k} = \exp\left(ik\alpha\sigma \cdot \mathbf{q}\right) \exp\left(ik\frac{\beta}{2}\sigma \cdot \mathbf{p}\right) \sigma \cdot \mathbf{r}_{0} \exp\left(-ik\frac{\beta}{2}\sigma \cdot \mathbf{p}\right) \exp\left(-ik\alpha\sigma \cdot \mathbf{q}\right),$$
(20)

and, after introducing new quantities, $k\alpha = \theta$, $\lambda = \beta/(2\alpha)$, reads

$$\sigma \cdot \mathbf{r} \left(\theta \right) = \exp \left(i\theta \sigma \cdot \mathbf{q} \right) \exp \left(i\lambda\theta \ \sigma \cdot \mathbf{p} \right) \ \sigma \cdot \mathbf{r}_0 \ \exp \left(-i\lambda\theta\sigma \cdot \mathbf{p} \right) \exp \left(-i\theta\sigma \cdot \mathbf{q} \right),$$
(21)

where $\mathbf{r}(\theta) \stackrel{df}{=} \mathbf{r}_{2k}$. Using twice the Eq.(19) we find

$$\mathbf{r}(\theta) = \cos(\theta) \mathbf{t}(\theta) + \sin(\theta) \mathbf{t}(\theta) \times \mathbf{q} + (1 - \cos(\theta)) (\mathbf{q} \cdot \mathbf{t}(\theta)) \mathbf{q}, \qquad (22a)$$

$$\mathbf{t}(\theta) = \cos(\lambda\theta)\,\mathbf{r}_0 + \sin(\lambda\theta)\,\mathbf{r}_0 \times \mathbf{p} + (1 - \cos(\lambda\theta))\,(\mathbf{p}\cdot\mathbf{r}_0)\,\mathbf{p}.$$
 (22b)

3.3 Symmetry and restrictions of dynamics

Dynamical system (14) has continuous symmetry

$$R_N \to Q^{\varkappa} R_N Q^{-\varkappa},\tag{23}$$

with \varkappa real and arbitrary. This symmetry is equivalent to rotation of \mathbf{r}_N around \mathbf{q} about an arbitrary angle $\varkappa \alpha$. It can be thus expected that dynamics of the quantity $\mathbf{r}_N \cdot \mathbf{q}$ should decouple from other degrees of freedom in (14), c.f. [2, 4] for more details. Indeed, it follows from (22a) that

$$\mathbf{r}\left(\theta\right)\cdot\mathbf{q} = \mathbf{t}\left(\theta\right)\cdot\mathbf{q}.\tag{24}$$

Since $|\mathbf{t}(\theta)| = |\mathbf{q}| = 1$ it follows from the Schwartz inequality that $-1 \leq \mathbf{t}(\theta) \cdot \mathbf{q} \leq 1$. Now, for given λ , \mathbf{p} , \mathbf{q} and \mathbf{r}_0 we have

$$A_1 \le \mathbf{t} \left(\theta \right) \cdot \mathbf{q} \le A_2 \qquad \left(-1 \le A_1, \quad A_2 \le 1 \right). \tag{25a}$$

It follows that the motion on the sphere $|\mathbf{r}(\theta)| = 1$ is bounded by two parallels $\mathbf{r}(\theta) \cdot \mathbf{q} = A_{1,2}$, where $A_1 = \min \mathbf{r}(\theta) \cdot \mathbf{q}$, $A_2 = \max \mathbf{r}(\theta) \cdot \mathbf{q}$, with constants $A_{1,2}$ depending on the parameters λ , \mathbf{p} , \mathbf{q} and the initial condition \mathbf{r}_0 . The bounds can be computed from (22b) by elementary means

$$A_{1,2} = c \mp \sqrt{b^2 + (a-c)^2},$$
 (25b)

where

$$a = \mathbf{r}_0 \cdot \mathbf{q}, \quad b = (\mathbf{r}_0 \times \mathbf{p}) \cdot \mathbf{q}, \quad c = (\mathbf{p} \cdot \mathbf{r}_0) (\mathbf{p} \cdot \mathbf{q}).$$
 (25c)

4 Differential equation

The map (14) is the stroboscopic map of a differential equation which is conveniently deduced from the form (21). Since α and β are arbitrary we shall treat θ as a continuous variable. Differentiating Eq.(21) with respect to θ and using (15) we get (see Exercise 41.3 in [18] for similar computations)

$$\frac{d\,\boldsymbol{\sigma}\cdot\mathbf{r}\left(\boldsymbol{\theta}\right)}{d\boldsymbol{\theta}} = i\left[\boldsymbol{\sigma}\cdot\mathbf{u}\left(\boldsymbol{\theta}\right), \ \boldsymbol{\sigma}\cdot\mathbf{r}\left(\boldsymbol{\theta}\right)\right],\tag{26}$$

where $[A, B] \stackrel{df}{=} AB - BA$ and

$$\mathbf{u}(\theta) = \mathbf{q} + \lambda \mathbf{p}(\theta), \quad \left(\lambda = \frac{\beta}{2\alpha}\right)$$
 (27a)

$$\sigma \cdot \mathbf{p}(\theta) = \exp\left(i\theta\sigma \cdot \mathbf{q}\right) \ \sigma \cdot \mathbf{p} \ \exp\left(-i\theta\sigma \cdot \mathbf{q}\right). \tag{27b}$$

It follows that the sequence $\mathbf{r}_0, \mathbf{r}_2, \mathbf{r}_4, \ldots$, generated by R_0, R_2, R_4, \ldots , cf. Eq.(15a), interpolates flow of Eq.(26)

Equations (26), (27) can be written in explicit form. Using Eqs. (18), (19) we get

$$\mathbf{p}(\theta) = \cos(2\theta)\,\mathbf{p} + \sin(2\theta)\,\mathbf{p} \times \mathbf{q} + (1 - \cos(2\theta))\,(\mathbf{q} \cdot \mathbf{p})\,\mathbf{q},\tag{28}$$

and hence

$$\frac{d \mathbf{r}(\theta)}{d\theta} = 2\mathbf{r}(\theta) \times \mathbf{u}(\theta), \qquad (29)$$

with $\mathbf{u}(\theta)$ given by Eqs.(27a), (28). Obviously the length of the vector \mathbf{r} is a conserved quantity, and we shall put $|\mathbf{r}(\theta)| = 1$. The angle θ can be treated as increasing with angular velocity $\omega = const$, $\frac{d\theta}{dt} = \omega$ [18], and time variable can be introduced to obtain finally

$$\frac{d \mathbf{r}(t)}{dt} = 2\mathbf{r}(t) \times \mathbf{u}(t), \qquad (30a)$$
$$\mathbf{u}(t) = \omega \left\{ \left[1 + \lambda - \lambda \cos\left(2\omega t\right) (\mathbf{q} \cdot \mathbf{p}) \right] \mathbf{q} + \lambda \cos\left(2\omega t\right) \mathbf{p} + \lambda \sin\left(2\omega t\right) \mathbf{p} \times \mathbf{q} \right\}. \tag{30b}$$

Let us note that Eq.(30) is the Bloch equation [14]. Equation (30) has two invariants: $|\mathbf{r}(t)| = const$, $\mathbf{u}(t) \cdot \frac{d \mathbf{r}(t)}{dt} = 0$ which follow from the structure of (30a).

5 Computational results

We have performed several computations for the Bloch equation (30) and the discrete-time dynamical system (14), parameterized as described in Section 3.2. Exact solution of (14) is provided by (15a), (22). Equation (30) has been approximately solved within the fourth-order Runge-Kutta scheme to demonstrate how the map (14) interpolates the flow of Eq.(30). Since ω determines time scale only we put $\omega = 1$.

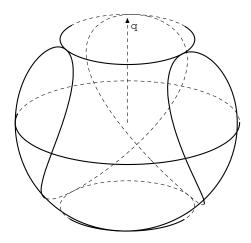


Figure 1: The Bloch equation (30) and discrete-time dynamical system (14), $\alpha = 0.01, \beta = 0.06, \lambda = 3.$

The solution (22), of discrete-time dynamical system (14) with Q, P given by (16) has been plotted in Fig. 1 for $\alpha = 0.01$, $\beta = 0.06$ ($\lambda = \beta / (2\alpha) = 3$) where angles have been given in degrees.

In all computations described in this Section vectors \mathbf{p} , \mathbf{q} are orthogonal, $\mathbf{p} = [1, 0, 0]$, $\mathbf{q} = [0, 0, 1]$ and the initial condition is $\mathbf{r}_0 = [0.6, 0, 0.8]$. Motion on the sphere is bounded by parallels $A_{1,2} = \pm \max |\mathbf{r}(\theta) \cdot \mathbf{q}|$ given by (25). For the present choice of \mathbf{p} , \mathbf{q} , \mathbf{r}_0 we have $A_{1,2} = \pm 0.8$. In all figures the vector \mathbf{q} , parallels $A_{1,2}$ and the equator were plotted, where thin dashed lines indicate points invisible for the observer.

Virtually identical picture as in Fig. 1 was computed by solving the Bloch equation (30) numerically using the fourth-order Runge-Kutta scheme with a fixed time step h = 0.001 and the initial condition $\mathbf{r}(0) = \mathbf{r}_0$ for $\lambda = 3$. The dynamics has been also generated directly from (14) with $R_1 = QPR_0^{-1}Q^{-1}$ (the angle $\chi_0 \neq 0$ and is arbitrary otherwise) to the same effect, the unit vectors \mathbf{r}_N have been renormalized after each iteration to avoid numerical instabilities. The whole trajectory has three-fold symmetry with respect to the \mathbf{q} axis.

In Fig. 2 dynamics of vector \mathbf{r}_N obtained from (22) has been plotted for $\alpha = 2, \beta = 8$ ($\lambda = \beta / (2\alpha) = 2$). We thus obtain forty five points marked with dots. The solution (22) for $\alpha = 0.01, \beta = 0.04$ ($\lambda = \beta / (2\alpha) = 2$) has been also plotted. The closed curve has two-fold symmetry with respect to the \mathbf{q} axis.

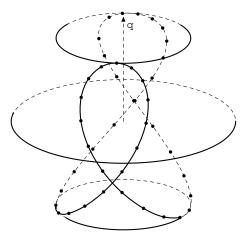


Figure 2: Discrete-time dynamical system (14), $\alpha = 2$, $\beta = 8$ (dots) and $\alpha = 0.01$, $\beta = 0.04$ (solid and dashed lines), $\lambda = 2$.

In Fig. 3 initial stage of dynamics of vector \mathbf{r}_N (22) has been plotted for $\alpha = 0.01$, $\beta = 0.0205$ ($\lambda = \beta / (2\alpha) = 1.025$), dot on the upper parallel marks the initial vector \mathbf{r}_0 .

Had the value of λ be equal to one exactly the trajectory would consist of one closed loop. Since $\lambda = 1.025 = 41/40$ the whole closed curve consists of forty one loops (in Fig. 3 seven such loops have been shown). The same picture has

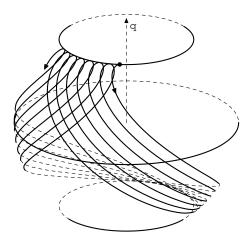


Figure 3: Discrete-time dynamical system (14), $\alpha = 0.01$, $\beta = 0.0205$, $\lambda = 1.025$.

been obtained by solving the Bloch equation (30) numerically for $\lambda = 1.025$. In the case of close but irrational value of λ , e.g. $\lambda = \sqrt{2} - 0.389 = 1.0252...$, the trajectory is ergodic on the whole spherical sector bounded by two parallels $A_{1,2} = \pm 0.8$.

6 Summary and discussion

We have introduced in Subsection 3.1 a class of discrete-time invertible maps (8) on an arbitrary group \mathcal{G} and the exact solution (11) of this map has been found. Maps of form (8), parameterized on a Lie group, generate points in some parameter space. It follows from continuity of Lie groups that for $Q_N \cong I$ these points interpolate a continuous curve. This curve can be generated forward, as well as backward from a given initial condition. This suggests that the group action (8) may correspond to a flow of a differential equation. The results described above generalize significantly our earlier findings [13].

In Section 3.2 a simplified dynamics (14) has been parameterized on the unit sphere, i.e. $\mathcal{G} = SU(2)$ and it has been shown that the solution (15a), (22) interpolates flow of the Bloch equation (30). It can be thus stated that dynamical system (14), parameterized as described in Section 3.2, has the Misiurewicz stroboscopic property [12]. In the special case $\mathbf{p} \cdot \mathbf{q} = \mathbf{0}$ we recover the solution obtained in [19], see also earlier papers [20, 21, 22] where several methods to solve the Bloch equation were described. It seems that the present formulation leads to some progress in understanding the Bloch equation. The role of the parameter λ has been elucidated in the Subsection 3.2. More exactly, it follows from the condition (17) that for fixed rational value of parameter $\lambda = \beta/(2\alpha)$ the flow of Eq.(30) generates closed trajectories consisting of a finite set of points. For $\alpha, \beta \to 0$ and fixed rational value of λ points obtained according to (22) in-

terpolate trajectories of (30) uniformly and arbitrarily densely. Moreover, it has been shown in Section 3.3 that dynamical system (14) has rotational symmetry with respect to the **q** axis from which dynamical restrictions for the quantity $\mathbf{r}(\theta) \cdot \mathbf{q}$ have been derived, see (25). It follows from (22) that for $\lambda = m/n$, with m, n relatively prime, the curve $\mathbf{r}(\theta)$ has m - fold symmetry with respect to the \mathbf{q} axis. All these results have been visualized in Section 5 where computational results have been presented. The figures have been produced by code written in the MetaPost picture-drawing language [23].

The results described in the present paper can be generalized in several directions. First of all it should be determined when the general group dynamical system (8) has the Misiurewicz stroboscopic property. Whenever this is the case it should be possible to construct from a solution (11), computed for some Q_N 's, an ODE for which the group action is a stroboscopic map. A very simple choice of Q_N 's is $Q_{2k} = S$, $Q_{2k+1} = T$, $k = 0, 1, \ldots$. We found in our early computations that for $ST \neq TS$ dynamics of Eq.(8) was very complicated [24], yet there is a closed form solution (11). Finally, group actions on other groups such as $SL_2(R)$ can be considered.

Acknowledgement

It is a pleasure to thank Andrzej Lenarcik for introducing the author to the graphics programming language MetaPost.

References

- [1] A. Okninski, Physica D 55, 358 (1992).
- [2] A. Okninski, Int. J. Bifurcation and Chaos 4, 209 (1994).
- [3] E. Ahmed, A.E.M. El-Misiery, Int. J. Theor. Phys. 33, 1681 (1994).
- [4] A. Okninski, A. Kowalska, J. Tech. Phys. 37, 395 (1996).
- [5] R. Brooks, J.P. Matelski, in *Riemann Surfaces and Related Topics: Proceedings of the 1978 Stony Brook Conference*, edited by I.Kra, B. Maskit, Ann. Math. Studies **97** (Princeton Univ. Press, Princeton, N.J., 1981), p. 65.
- [6] F.W. Gehring, G.J. Martin, Bull. Am. Math. Soc. 21, 57 (1989).
- [7] D. Mumford, C. Series, D. Wright, Indra's pearls: The vision of Felix Klein (Cambridge University Press, Cambridge, 2002).
- [8] K. Kowalski, J. Rembielinski, Physica D 99, 237 (1996); chao-dyn/9801019.
- [9] K. Kowalski, J. Rembielinski, Chaos, Solitons and Fractals 9, 437 (1998); chao-dyn/9801020.

- [10] R. Aldrovandi, L.P. Freitas, J. Math. Phys. **39**, 5324 (1998).
- [11] P. Gralewicz, K. Kowalski, Chaos, Solitons and Fractals 14, 563 (2002); math-ph/0002044.
- [12] V. Jimenez Lopez, L. Snoha, Topology Appl. **129**, 301 (2003).
- [13] A. Okninski, in Proceedings of the Conference: Nonlinearity, Bifurcation, Chaos: the Doors to the Future, 16-18 September 1996, Dobieszków, Poland., pp. 196.
- [14] L. Allen, J.M. Eberly, Optical Resonance and Two-Level Atoms (Wiley, New York 1975).
- [15] A.O. Barut, R. Rączka, Theory of Group Representations and Applications (PWN - Polish Scientific Publishers, Warszawa 1977).
- [16] M. Gajdek, A. Okninski, Z. Naukowe Politechniki Swietokrzyskiej, Mechanika 54, 39 (1995).
- [17] L.S. Pontryagin, *Topological groups* (Gordon and Breach, New York 1966).
- [18] C.W. Misner, K.S. Thorne, J.A. Wheeler, *Gravitation*, (W.H. Freeman and Company, San Francisco 1973).
- [19] H.K. Kim, S.P. Kim, J. Kor. Phys. Soc. 48, 119 (2006).
- [20] M. Kobayashi, J. Math. Phys. 43, 4654 (2002).
- [21] M. Kobayashi, J. Math. Phys. 44, 2331 (2003).
- [22] M. Kobayashi, J. Math. Phys. 45, 475 (2004).
- [23] John D. Hobby, A User's Manual for METAPOST (AT & T Bell Laboratories, 1995).
- [24] A. Okninski, R. Rynio, Dynamics Days, Poznań, 9-12 VI 1993.