A Gauge Field Theory of Chirally Folded Homopolymers with Applications to Folded Proteins

Ulf H. Danielsson,^{1,*} Martin Lundgren,^{1,†} and Antti J. Niemi^{1,2,3,‡}

¹Department of Physics and Astronomy, Uppsala University, P.O. Box 803, S-75108, Uppsala, Sweden

² Laboratoire de Mathematiques et Physique Theorique CNRS UMR 6083,

Fédération Denis Poisson, Université de Tours, Parc de Grandmont, F37200, Tours, France

³Chern Institute of Mathematics, Tianjin 300071, P.R. China

We combine the principle of gauge invariance with extrinsic string geometry to develop a lattice model that can be employed to theoretically describe properties of chiral, unbranched homopolymers. We find that in its low temperature phase the model is in the same universality class with proteins that are deposited in the Protein Data Bank, in the sense of the compactness index. We apply the model to analyze various statistical aspects of folded proteins. Curiously we find that it can produce results that are a very good good match to the data in the Protein Data Bank.

PACS numbers: 87.15.A- 87.15.Cc 87.14.bd 87.15.ak

I. INTRODUCTION

Effective field theory models are often employed and sometimes even with great success, to address complicated problems when the exact theoretical principles are either unknown, or have a structure that is far too complex for analytic or numerical treatments. Familiar examples of powerful and predictive effective field theory models include the Ginzburg-Landau approach to superconductivity [1] and the Skyrme model of atomic nuclei [2].

In polymer physics field theory techniques became popular after de Gennes [3], [4] showed that the self-avoiding random walk and the $N \rightarrow 0$ limit of the O(N) symmetric $(\phi^2)^2$ scalar field theory are in the same universality class in the sense of the compactness index. The ensuing field theory approach is very powerful in characterizing critical properties of homopolymers. However, to our knowledge there are no effective field theory models that allow for a detailed description of the geometry of collapsed, chiral homopolymers. The goal of the present article is to develop such a model, in the case of unbranched singlestrand homopolymers.

II. COMPACTNESS INDEX

We start by recalling the compactness index ν that describes how the radius of gyration R_g scales in the degree of polymerization N

$$R_g = \frac{1}{N} \sqrt{\frac{1}{2} \sum_{i,j} (\mathbf{r}_i - \mathbf{r}_j)^2} \propto L N^{\nu}$$
(1)

The value of ν is a universal quantity, in the limit of large N [4]. Here \mathbf{r}_i (i = 1, 2, ..., N) are the locations of the monomers and L is a form factor that characterizes an effective distance between monomers, it is not a universal quantity. At high temperatures we expect that ν quite universally approaches the Flory value [4] $\nu \sim 3/5$ that corresponds to the universality class of selfavoiding random walk; Monte-Carlo estimates refine this to $\nu \approx 0.588...$ [5]. On the other hand, for collapsed polymers we expect to find $\nu \sim 1/3$. Since ν coincides with the inverse Hausdorff dimension of the polymer, this means that a collapsed polymer is as compact as ordinary matter. Finally, between the self-avoiding random walk phase and the collapsed phase we expect to have the Θ point that describes the universality class of a fully flexible chain. At the Θ -point we expect $\nu \sim 1/2$.

III. MODEL

We have found that the scaling law $\nu \sim 1/3$ of collapsed polymers can be computed by the low temperature free energy of a discrete version of the two dimensional Abelian Higgs model with an $O(2) \sim U(1)$ symmetric Higgs field. In its three space dimensional version this model was originally introduced to describe superconductivity [1] and it has also found applications in high energy physics, for example in the description of cosmic strings. We first motivate this model in the present context by considering the continuum limit, where the polymer is approximated by a continuous one-dimensional string. The string is described by the position vector $\mathbf{r}(s)$ where the parameter $s \in [0, L]$ measures the distance along the string that has a total length L. The unit tangent vector of the string is

$$\mathbf{t} = \frac{d\mathbf{r}}{ds}$$

^{*}Electronic address: Ulf.Danielsson@physics.uu.se

[†]Electronic address: Martin.Lundgren@physics.uu.se

[‡]Electronic address: Antti.Niemi@physics.uu.se

Together with the unit normal vector \mathbf{n} and the unit binormal vector $\mathbf{b} = \mathbf{t} \times \mathbf{n}$ we have an orthonormal Frenet frame at each point along the string. In terms of the complex combination

$$\mathbf{e}_F^{\pm} = \mathbf{n} \pm i\mathbf{b}$$

these three vectors are subject to the Frenet equations [6]

$$\frac{d\mathbf{t}}{ds} = \frac{1}{2}\kappa(\mathbf{e}_F^+ + \mathbf{e}_F^-) \quad \& \quad \frac{d\mathbf{e}_F^\pm}{ds} = -\kappa\mathbf{t} \mp i\tau\mathbf{e}_F^\pm$$

Here $\kappa(s)$ is the extrinsic curvature and $\tau(s)$ is the torsion. They specify the extrinsic geometry of the string: Once $\kappa(s)$ and $\tau(s)$ are known the shape of the string can be constructed by solving the Frenet equations. The solution is defined uniquely in \mathbb{R}^3 up to rigid Galilean motions.

The concept of gauge invariance emerges from the following simple observation [7]: The vectors **n** and **b** span the normal plane of the string. But any physical property of the string must be independent of the choice of basis on the normal plane, and instead of \mathbf{e}_F^{\pm} we could introduce another frame which is related to the Frenet frame by a rotation with an angle $\theta(s)$ on the normal plane,

$$\mathbf{e}_F^+ \to e^{i\theta} \mathbf{e}_F^+ \equiv \mathbf{e}_\theta^+.$$

When we substitute this the Frenet equation we conclude that the U(1) rotation redefines

$$\begin{aligned} \kappa &\to e^{i\theta} \kappa \equiv \kappa_{\theta} \\ \tau &\to \tau + \partial_s \theta \equiv \tau_{\theta} \end{aligned} \tag{2}$$

In the relations (2) we identify the gauge transformation structure of two dimensional Abelian Higgs multiplet (ϕ, A_i) . The frame rotation corresponds to a static U(1) gauge transformation, κ_{θ} corresponds to the complex scalar field $\phi \sim \kappa_{\theta}$, and τ_{θ} corresponds to the spatial component $A_1 \sim \tau_{\theta}$ of the U(1) gauge field.

Since the physical properties of the string are independent of the choice of a local frame, they must remain invariant under the U(1) transformation (2). In particular, any effective Landau-Ginzburg energy functional that describes a homopolymer and involves the multiplet $(\kappa_{\theta}, \tau_{\theta}) \sim (\phi, A_1)$ must be U(1) gauge invariant.

The following variant of the Abelian Higgs model Hamiltonian [1] is *the* natural choice for a gauge invariant (internal) Landau-Ginzburg energy functional,

$$F = \int_{0}^{L} ds \left\{ |(\partial_{s} - iA_{1})\phi|^{2} + c (|\phi|^{2} - \mu^{2})^{2} \right\} + d \int_{0}^{L} ds A_{1}.$$
(3)

 \int_{0}

Here the first term is the conventional energy functional of the Abelian Higgs model including a gauge invariant kinetic and potential terms. For simplicity we choose the Higgs potential so that it has the canonical quartic functional form. When $\mu \neq 0$ and real valued we have a spontaneous symmetry breaking with the ensuing Higgs effect, and the ground state of the string acquires a nonvanishing local curvature. The last term is the one-dimensional version of the Chern-Simons functional [8]. We shall find that its presence provides a very simple explanation of homochirality, with a negative (positive) parameter σ giving rise to right-handed (left-handed) chirality.

We determine the thermodynamical properties of (3) from the canonical partition function, defined in the usual manner by integrating over the fields ϕ and A_1

$$Z = \int [d\phi] [dA_1] \exp\{-\int_0^\beta d\tau F(\phi, A_1)\}$$

We take the measure to be the canonical measure in the (ϕ, A_1) space (with appropriate gauge fixing). Alternatively we could also introduce the canonical (Polyakov) measure in the coordinate space \mathbf{r} , and the two measures differ by a Jacobian factor $\mathcal{J}[\phi, A]$ that appears as a correction to the free energy (3),

$$F \rightarrow F + \int_{0}^{L} ds \ln[\mathcal{J}]$$

The Jacobian is in general a non-local functional of $\phi(s)$ and $A_1(s)$ and we do not have its general form at our disposal. But we can expand it in power of the derivatives of these variables: Since the Jacobian is gauge invariant, by general arguments of gauge invariance to lowest nontrivial order in ϕ and A_1 the result must have the same functional as the terms that we have already included in (3). Consequently at the the present level of approximation we strongly suspect that the the *only* effect of the Jacobian would be to renormalize the parameters that already appear in (3). It would be very interesting to study this issue in more detail.

IV. DISCRETIZATION

We now proceed to the discrete lattice version of (3) that we use in our actual computations. We first eliminate the explicit gauge dependence by implementing the invertible change of variables

$$\phi \leftrightarrow \rho e^{i\phi}$$
$$\leftrightarrow \frac{1}{2i|\phi|^2} \{ 2iA_1 |\phi|^2 - \phi^* \partial_s \phi + c.c. \}$$

J

11/2

where the gauge invariant variable J is called the supercurrent in the context of superconductivity. The Jacobian for this change of variables is ρ . With the identifications $\rho \to \kappa$ and $J \to \tau$ we then arrive at the following discrete version of the free energy (3) to describe the properties of general chiral polymers,

$$F = \sum_{i,j=1}^{N} a_{ij} \left\{ 1 - \cos[\omega_{ij}(\kappa_i - \kappa_j)] \right\}$$

$$+\sum_{i=1}^{N} \left\{ b_i \kappa_i^2 \tau_i^2 + c_i \cdot (\kappa_i^2 - \mu_i^2)^2 \right\} + \sum_{i=i}^{N} d_i \tau_i \qquad (4)$$

The i, j = 1, ..., N label the monomers, and a_{ij}, ω_{ij} and b_{ij} are parameters that we have normalized to unity in (3) but now included for completeness; Note that as we write it, there is a superfluous overall scale in (4). The first term describes long-distance correlations, it is the discrete analog of the derivative term of the Higgs field in the continuum limit. We have introduced the cosine function to tame excessive fluctuations in κ_i . The middle term describes the interaction between κ_i and τ_i , and the symmetry breaking self-interaction of κ_i . Finally, the last term is a discretized one-dimensional version of the Chern-Simons functional [8] that is the origin of homochirality.

In addition, one could also add the Jacobian that emerges from the supercurrent change of variables. We have tested our model with this Jacobian included and we have found that it has no essential qualitative consequences, thus it will be excluded from the present analysis.

We relate the dynamical variables (κ_i, τ_i) in (4) to the polymer geometry as follows: The modulus of the Higgs field κ_i we identify with the signed Frenet curvature of the backbone at the site *i*, and τ_i is the corresponding Frenet torsion. Once the numerical values of κ_i and τ_i are known, the geometric shape of the polymer in the three dimensional space \mathbb{R}^3 is obtained by integrating a discretized version of the Frenet equations. This integration also introduces parameters Δ_i , the average finite distance between the monomers.

For a general polymer the quantities $(a_{ij}, \omega_{ij}, b_i, c_i, \mu_i, d_i)$ are a priori free site-dependent parameters, and different values of these parameters can be used to describe different kind of monomer structures. Here we shall be interested in the limiting case of homopolymers, where we restrict ourselves to only the nearest neighbor interactions with

$$a_{ij} = \begin{cases} a \cdot (\delta_{i,i+1} + \delta_{i,i-1}) & (i = 2, ..., N - 1) \\ a & (i = 1, j = 2) & (i = N - 1, j = N) \end{cases} (5)$$

and we also select all the remaining parameters to be *independent* of the site index i.

V. NUMERICAL SIMULATIONS

We have employed (4) to study polymer collapse at low temperatures using Monte Carlo free energy minimization, in the limiting case of a homopolymer where all the parameters are site-independent; see (5). At each iteration step of the numerical energy minimization procedure we first generate a new set of values for the curvature and torsion (κ_i, τ_i) using the Metropolis algorithm [9] with a finite Metropolis temperature-like parameter T_M . We then construct a new polymer configuration by solving the discrete Frenet equations with a fixed and uniform distance between monomers Δ ,

$$|\mathbf{r}(s_i) - \mathbf{r}(s_{i-1})| = \Delta \qquad i = 2, \dots, N.$$
(6)

Finally, before accepting the new configuration we exclude steric clashes by demanding that the distance between any two monomers in the new configuration satisfies the bound

$$|\mathbf{r}(s_i) - \mathbf{r}(s_j)| \ge z \quad \text{for} \quad |i - j| \ge 2.$$
(7)

Our simulations start from an initial configuration with $\kappa_i = \tau_i = 0$. This corresponds to a straight, untwisted polymer. Since the initial Metropolis step is determined randomly, essentially by a thermal fluctuation, our starting point has a large conformational entropy. Consequently we expect that statistically our final conformations cover a substantial portion of the landscape of collapsed polymers.

Depending on application we can derive restrictions on the parameters, for example by comparing the results of our simulations to the properties of actual polymers. In the biologically interesting case where the model is used to describe statistical properties of folded structures in the Protein Data Bank (PDB) [10], we would impose the constraint that in a full $2\pi \alpha$ -helix turn there are on average about 3.6 monomers (central α carbons).

We have made extensive numerical simulations using configurations where the number N of monomers lies in the range $75 \leq N \leq 1,000$. For these configurations we typically arrive at a stable collapsed state after around 1,000,000 steps. The folding process takes no more than a few tens of seconds in a MacPro desktop computer, even for the large values of N. But in order to ensure the stability of our final configurations we have extended our simulations to 22,000,000 steps. Besides thermal fluctuations, we observe no essential change in the collapsed structures after the initial 1,000,000 steps which confirms that we have reached a native state.

VI. COMPARISON WITH PROTEINS

We have compared the predictions of the homogeneous limit of the model (4) to the statistical properties of protein structures that have been deposited in the Protein Data Bank. The protein backbones all have an identical homogeneous structure. But we recognize that the detailed fold of a *given* protein is presumed to be strongly influenced by the specifics of the interactions that involve its unique amino acid sequence. These include hydrophobic, hydrophilic, long-range Coulomb, van der Waals, saturating hydrogen bonds *etc.* interactions. Consequently a given protein should not be approximated by a homopolymer model. However, one can argue that when one asks questions that relate to the common statistical properties of all proteins that are stored in the PDB one can expect that the inhomogeneities that are due to the different amino acid structures become less relevant and statistically, in average, these proteins behave very much like a homopolymer. We find it interesting to try and see whether this kind of argumentation is indeed correct.

In Figure 1 we have placed all single-stranded proteins that can be presently harvested from the Protein Data Bank, with the number N of central carbons in the range of 75 < N < 1,000. Using a least square linear fit to the data we find for the compactness index the value $\nu_{PDB} \approx 0.378 \pm 0.0017$, which is in line with the results previously reported in the literature [11], [12]. In Figure 1 we also show how the compactness index ν in our model depends on N when $75 \le N \le 1,000$, using a statistical sample of 80 runs for each value of N. When we apply a least square linear fit to our results we find for the compactness index the estimate $\nu \approx 0.379 \pm 0.0081$, a somewhat surprisingly excellent agreement with the value obtained from the Protein Data Bank. Since ν is a universal quantity, this agreement implies that in the sense of the compactness index our model resides in the same universality class with proteins in PDB.

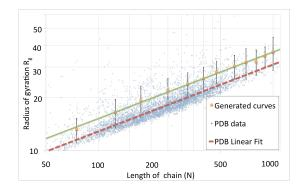


FIG. 1: (Color online) Least square linear fit to the compactness index ν computed in our model ($\nu \approx 0.379 \pm 0.0081$) compared with that describing all single strand proteins currently deposited at the Protein Data Bank ($\nu_{PDB} \approx 0.378 \pm 0.0017$). The error-bars describe standard deviation from the average, and it can be viewed as a measure of conformational entropy in our configurations.

From the data in Figure 1 we find that our model predicts for the form factor L in (1) the numerical value $L \approx 2.656 \pm 0.049$ (Å). This compares well with the average value $L_{PDB} \approx 2.254 \pm 0.021$ (Å) that we obtain using a least square fit to the Protein Data Bank data displayed in Figure 1.

We note that unlike the compactness index ν , the value of L is not a universal quantity and its value can be influenced by varying the parameters. The explicit parameter values that we have used in our simulations are a = 4, $\omega = 4.25$, b = 0.0005488, c = 0.5, $\mu = 24.7$, d = -20, and $\Delta = 3.8$, z = 3.7 and we have selected these parameter values by trial-and-error to produce a value for L that is as close as possible to the experimental value. We have verified that by changing the parameter values ν remains in the vicinity of $\nu \approx 0.38$ while L can change substantially.

We observe from Figure 1 that the standard deviation displayed by our final conformations are comparable in size to the actual spreading of PDB proteins around their experimentally determined average values. Since this standard deviation is a measure of conformational entropy, we conclude that at each value of N our initial configuration appears to have enough conformational entropy to cover the entire landscape of native state protein folds in PDB.

We have verified that in our model the value of ν is temperature independent for a wide range of temperatures: The value of ν is *insensitive* to an increase in the Metropolis temperature T_M until T_M reaches a critical value T_1 . At this critical temperature there is an onset of a transition towards the Θ -point, and at the Θ -point we estimate $\nu \approx 0.48 - 0.49$ in line with the expected value $\nu \sim 1/2$ that characterizes the universality class of a random coil. In the limit of high temperatures we find $\nu \approx 0.65$ which is slightly above but in line with the Flory value $\nu = 3/5$ for a self-avoiding random walk.

We have also studied the effect of the various operators in (4) in determining the universality class:

We find indications that the value $\nu \approx 0.38$ is driven by the presence of the chirality breaking Chern-Simons term: When we entirely remove the Chern-Simons term by setting $d_i = 0$ while keeping all other parameters intact in (4), we find that the compactness index increases to $\nu \approx 0.488...$ which is very close to the Θ -point value $\nu \sim 1/2$. This suggests that according to our model there is some relation between chirality and the transition to the collapsed phase in the case of homopolymers, that deserves to be investigated in more detail.

When we in addition remove the direct coupling between torsion and curvature by setting $b_i = d_i = 0$ the compactness index remains near its Θ -point value $\nu \approx 0.488...$

Finally, we have observed that when we remove the entire symmetry breaking potential by setting $c_i = 0$ in (4) we find that ν approaches the value $\nu \approx 0.737...$. This proposes that we may have a novel universality class in the low temperature phase. Notice that in this case the local minima of the potential energy are absent and the discrete symmetry $\phi \rightarrow -\phi$ becomes restored at the classical level.

At a very high Metropolis temperature T_M and when we set $b_i = d_i = 0$ we find that the compactness index, as expected, approaches the Flory value 3/5; we now get $\nu \approx 0.61...$

In Figure 2 we show using an example with N = 300, how the compactness index ν evolves as a function of the number of iterations ("time"), during the first 1,000,000 steps. In this figure we also describe how the free energy (4) develops as a function of the iteration steps. We find

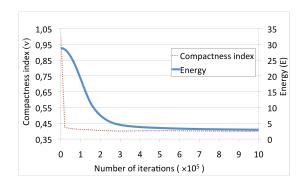


FIG. 2: (Color online) The dotted line shows how the compactness index ν typically evolves as a function of the number of interation steps (time) when computed as an average over statistical samples and up to 1,000,000 steps. The continuous line shows similarly how the average energy typically evolves as a function of the number of interation steps.

that while ν generically approaches its asymptotic value $\nu\approx 0.38$ very rapidly, after only a few thousand iterations, the process of energy minimization typically takes about two orders of magnitude longer. The asymptotic behaviour of the curves confirms that the final state is highly stable. The stability is further validated by a comparison with Figure 1 where we report on results after the iteration process has been continued by 21,000,000 additional steps: For $T_M < T_{\Theta}$ we find no essential change in the final conformations after $N \sim 1,000,000$ steps, beyond thermal fluctuations.

While we realize that our Monte Carlo simulation is not designed to be a reliable method for describing the out-of-equilibrium dynamical time evolution of polymer folding, we still find it curious that according to Figure 2 the process of collapse as described by our model is very much like the expected folding process of biological proteins: The initial denatured state first rapidly collapses into a molten globule, with a large decrease in conformational entropy but only a very small change in the internal energy. After the initial collapse to the molten globule with the ensuing formation of secondary structures such as α -helices and β -sheets, the process continues with a relatively slow conformational re-arrangement towards a locally stable conformation. The final state has a substantially lower energy than the corresponding molten globule state.

Finally, we have also compared the geometrical shape of the collapsed configurations as computed in our model to that of folded proteins using the hierarchical classification scheme CATH [13]. We find that the geometry of the configurations computed using our model are in a very good correspondence with this classification scheme, and they look very much like actual folded proteins. In particular, our model appears to produce all the major secondary structures of proteins in PDB; See figure 4 for typical examples.

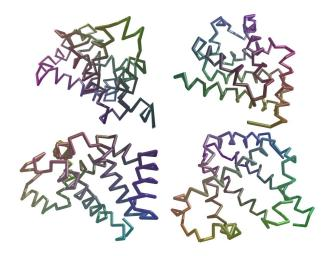


FIG. 3: (Color online) On the left two a priori generic examples of folded configurations computed in our model with N = 153. Motifs such as helicity-loop-helicity are clearly visible. On the right, for comparison, are pictures of myoglobin 1mbn (above) and 1m6c (below) backbones, constructed using data taken from Protein Data Bank.

VII. SUMMARY

In summary, we have developed an effective field theory model that describes the collapse of a homopolymer in its low temperature phase. We have compared various properties of our model with the statistical, average properties of folded proteins that are stored in the Protein Data Bank. We have found that our model reproduces the statistical properties of the PDB proteins with surprisingly good accuracy. For example, it computes accurately the compactness index ν of native state proteins and correctly describes the phenomenology of protein collapse. Furthermore, since the folded states obtained in our model are also in line with the CATH classification scheme, it appears that our model has promise for a tool to analyze the statistical properties of folded proteins.

Our research is supported by grants from the Swedish Research Council (VR). The work by A.J.N is also supported by the Project Grant ANR NT05-142856. A.J.N. thanks H. Orland for discussions and advice. We all thank M. Chernodub for discussions, and N. Johansson and J. Minahan for comments. A.J.N. also thanks T. Gregory Dewey for communications. A.J.N. thanks the Aspen Center for Physics for hospitality during this work.

- P.G. De Gennes, Superconductivity of Metals and Alloys (Westfield Press, New York 1995)
- [2] I. Zahed and G.E. Brown, Physics Reports 142 (1986)
 1; T. Gisiger and M.B. Paranjape, Physics Reports 306 (1998) 109
- [3] P.G. De Gennes, Physics Letters **38A** (1972) 339
- [4] P.G. De Gennes, Scaling Concepts in Polymer Physics (Cornell University Press, Ithaca, 1979)
- [5] B. Li, N. Madras and A. Sokal, Journal of Statistical Physics 80 (1995) 661; N. Madras and G. Slade, *The Self-Avoiding Walk* (Birkhauser, Berlin, 1996)
- M. Spivak, A Comprehensive Introduction to Differential Geometry Volume Two (Publish or Perish, Inc., Houston 1999)

- [7] A.J. Niemi, Physical Review **D67** (2003) 106004
- [8] S.-S. Chern, J. Simons, Annals of Mathematics **99** (1974) 48
- [9] N. Metropolis, A.W. Rosenbluth, M.N. Rosenbluth, A.H. Teller, E. Teller, Journal of Chemical Physics 21 (1053) 1087
- [10] H.M. Berman et.al., Nucleic Acids Research ${\bf 28}$ (2000) 235
- [11] L. Hong and J. Lei, http://arxiv.org/abs/0711.3679v1
- [12] T.G. Dewey, Journal of Chemical Physics 98 (1993) 2250
- [13] A.L. Cuff *et.al.*, Nucleic Acids Research (Advance Access published on November 7, 2008)