Stellar-mass black holes in star clusters: implications for gravitational wave radiation

Sambaran Banerjee^{1,2*}, Holger Baumgardt¹ and Pavel Kroupa¹ ^{1} Argelander-Institut für Astronomie, Auf dem Hügel 71, 53121, Bonn, Germany

² Alexander von Humboldt fellow

Accepted — — —. Received — — —; in original from — — —

ABSTRACT

We study the dynamics of stellar-mass black holes (BH) in star clusters with particular attention to the formation of BH-BH binaries, which are interesting as sources of gravitational waves (GW). In the present study, we examine the properties of these BH-BH binaries through direct N-body simulations of star clusters using the NBODY6 code on Graphical Processing Unit (GPU) platforms. We perform simulations for star clusters with $\leq 10^5$ low-mass stars starting from Plummer models with an initial population of BHs, varying the cluster-mass and BH-retention fraction. Additionally, we do several calculations of star clusters confined within a reflective boundary mimicking only the core of a massive star cluster which can be performed much faster than the corresponding full cluster integration. We find that stellar-mass BHs with masses ~ $10M_{\odot}$ segregate rapidly (~ 100 Myr timescale) into the cluster core and form a dense sub-cluster of BHs within typically 0.2 - 0.5 pc radius. In such a subcluster, BH-BH binaries can be formed through 3-body encounters, the rate of which can become substantial in dense enough BH-cores. While most BH binaries are finally ejected from the cluster by recoils received during super-elastic encounters with the single BHs, few of them harden sufficiently so that they can merge via GW emission within the cluster. We find that for clusters with $N \gtrsim 5 \times 10^4$, typically 1 - 2 BH-BH mergers occur per cluster within the first ~ 4 Gyr of cluster evolution. Also for each of these clusters, there are a few escaping BH binaries that can merge within a Hubble time, most of the merger times being within a few Gyr. These results indicate that intermediate-age massive clusters constitute the most important class of candidates for producing dynamical BH-BH mergers. Old globular clusters cannot contribute significantly to the present-day BH-BH merger rate since most of the mergers from them would have occurred much earlier. On the other hand, young massive clusters with ages less that 50 Myr are too young to produce significant number of BH-BH mergers. We finally discuss the detection rate of BH-BH inspirals by the "LIGO" and "Advanced LIGO" GW detectors. Our results indicate that dynamical BH-BH binaries constitute the dominant channel for BH-BH merger detection.

Key words: gravitational waves – stellar dynamics – scattering – methods: N-body simulations - galaxies: star clusters - black hole physics

INTRODUCTION 1

Star clusters, e.g., globular clusters (henceforth GC), young and intermediate-age massive clusters and open clusters harbor a large overdensity of compact stellar remnants compared to that in the field by virtue of their high density and the mass segregation of the compact remnants towards the cluster core (Hut & Verbunt 1983). These compact stars,

which are neutron stars (henceforth NS) and black holes (henceforth BH), are produced by the stellar evolution of the most massive stars within the first ~ 50 Myr after cluster formation. These compact stars, being generally heavier than the remaining low-mass stars of the cluster, segregate quickly (within one or a few half-mass relaxation times) to the cluster core, forming a dense sub-cluster of compact stars. Such a compact-star sub-cluster is of broad interest as it efficiently produces compact-star binaries through dynamical encounters (Hut & Verbunt 1983; Hut et al. 1992), e.g., X-ray binaries and NS-NS and BH-BH binaries, which

^{*} E-mail: sambaran@astro.uni-bonn.de (SB); holger@astro.unibonn.de (BG); pavel@astro.uni-bonn.de (PK)

are of interest for a wide range of physical phenomena. For example, X-ray binaries are the primary sources of GC X-ray flux, while mergers of tight NS-NS binaries (through emission of gravitational waves) is the most likely scenario for the production of short duration GRBs and both NS-NS and BH-BH mergers are very important sources of gravitational waves (henceforth GW) detectable by future gravitational wave observatories like "Advanced LIGO" (AdLIGO) and "LISA" (Amaro-Seoane et al. 2007). Double-NS systems are also interesting because they could be observable as doublepulsar systems (Ransom 2008), allowing important tests of General Relativity (Kramer 2008). In the present work, we investigate the dynamics of stellar-mass BHs in star clusters, with particular emphasis on dynamically formed BH-BH binaries. Such binaries are strong sources of GWs as they spiral-in through GW radiation, a process detectable out to several thousand Mpc distances.

Tight BH binaries that can merge within a Hubble time can also be produced in the galactic field from tight stellar binaries, which result from stellar evolution of the components (e.g., Bulik & Belczynski 2003; O'Shaughnessy et al. 2007, 2008; Belczynski et al. 2007). However, Belczynski et al. (2007) have shown with revised binary-evolution models that the majority of potential BH-BH binary progenitors actually merge because of common envelope (CE) evolution which occurs when any of the binary members crosses the Hertzsprung gap. They found that this reduces the merger rate by a factor as large as ~ 500 and the resulting AdLIGO detection rate of BH-BH binary mergers in the Universe from primordial binaries is only ~ 2 yr^{-1} , subject to the uncertainties of the CE evolution model that has been incorporated. Note that the corresponding NS-NS merger rate, as the above authors predict, is considerably higher, $\sim 20 \text{ yr}^{-1}$. In view of the above result, the majority of merging BH binaries are possibly those that are formed dynamically in star clusters.

As studied by several authors earlier (Merritt et al. 2006; Mackey et al. 2007), black holes, formed through stellar evolution, segregate into the cluster core within ~ 0.3 pc and form a sub-cluster of BHs, where the density of BHs is large enough that BH-BH binary formation through 3-body encounters becomes important (Heggie & Hut 2003). These dynamically formed BH binaries then "harden" through repeated super-elastic encounters with the surrounding BHs (Heggie 1975; Banerjee & Ghosh 2006). The binding energy of the BH binaries released is carried away by the single and binary BHs involved in the encounters. This causes the BHs and the BH binaries to get ejected from the BH-core to larger radii of the cluster and they heat the cluster while sinking back to the core through dynamical friction (Mackey et al. 2007). Most of the energy of the sinking BHs is deposited in the cluster core as the stellar density is much higher there. As the BH binaries harden, the encounter-driven recoil becomes stronger and finally the recoil is large enough that the encountering single BH and/or the BH binary escape from the cluster (see Sec. 3, also Benacquista 2002). Because of the associated mass-loss from the cluster core, this also results in cluster heating. These heating mechanisms result in an expansion of the cluster, as studied in detail by several authors, e.g., Merritt et al. (2006); Mackey et al. (2007). Mackey et al. (2007) found notable agreement between the core expansion as obtained from their N-body

simulations with the observed age-core radius correlation for star clusters in the Magellanic Clouds.

The dynamics of stellar mass BHs and formation of BH binaries in star clusters and the resulting rate of GW emission from close enough BH binaries has been studied by several authors using N-body integrations (Portegies Zwart & McMillan 2000), numerical 3-body scattering experiments (Gültekin et.al. 2004) or Monte-Carlo methods (O'Leary et.al 2006). Portegies Zwart & McMillan (2000) considered the rate of mergers of escaping BH binaries from various stellar systems, e.g., massive GCs, young populous clusters and galactic nuclei. They estimated the merger rates within 15 Gyr (their adopted age of the Universe) by assuming the binding-energy (E_b) distribution of the escaping BH binaries to be uniformly distributed in $\log E_b$, as inferred from simulations of $N \approx 2000$ or 4000 star clusters (see Portegies Zwart & McMillan 2000 for details). Considering the space-densities of the different kinds of star clusters, they found that while for LIGO the corresponding total (*i.e.*, contribution from all types of star clusters) detection rate is negligible, it can be as high as $\sim 1 \text{ day}^{-1}$ for AdLIGO. Gültekin et.al. (2004) performed sequential numerical integrations of BH binary-single BH close encounters in a uniform stellar background, where, in between successive encounters, the BH-binaries were evolved due to GW emission. From such simulations, these authors studied the growth of BHs through successive BH-binary mergers for the first time. In a more self-consistent study of the growth of BHs and the possibility of formation of intermediate mass black holes through successive BH-binary mergers, O'Leary et.al (2006) used the Monte-Carlo approach and considered "pure" BH clusters that are dynamically detached from their parent clusters which can be expected to form due to mass stratification instability (Spitzer 1987). These authors considered dynamically formed BH binaries from 3-body encounters in such BH clusters utilizing theoretical cross-sections of 3-body binary formation (see O'Leary et.al 2006 and references therein). Furthermore, they included both binary-single and binary-binary encounters. Considering the sub-set of BH binaries formed in the BH clusters that merge within a Hubble time, they determined typically a few AdLIGO detections per year for old GCs.

While such results are remarkable and promising, a more detailed study of the dynamics of stellar-mass BHs in star clusters with a realistic number of stars is essential. As the cross-sections of different processes governing the dynamics of BH binaries, viz., 3-body binary formation, binary-single star encounters and ionization have different dependencies on the number of stars N of the cluster, an extrapolation to much different N can be problematic. Hence it is important to consider clusters with values of N appropriate for massive clusters or GCs. Also, exact treatments of the various dynamical processes are crucial for realistic predictions of BH-BH merger rates. Finally, a more careful study of the different dynamical processes leading to the formation and evolution of BH binaries in star clusters is needed to understand better under which conditions tight inspiralling BH binaries can be formed dynamically from a star cluster.

In the present work, we make a detailed study of the dynamics of BH-BH binaries formed in a BH sub-cluster,

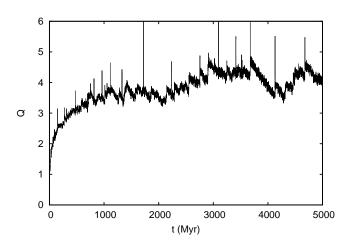


Figure 1. Typical evolution of virial coefficient Q of a star cluster with a reflective sphere. Shown is the evolution of the run R3K180 of Table 1. A rapid initial heating is observed, caused by superelastic encounters between BHs, followed by a saturation of the heating curve, caused by the enhanced escape rate of stars due to the heating (see text).

as introduced above. In particular, we investigate whether hard enough BH binaries that can merge via gravitational radiation in a Hubble time within the cluster or after getting ejected from the cluster, can be formed in such a sub-cluster. To that end, we perform direct N-body integrations of concentrated star clusters (half-mass radius $r_h \leq 1$ pc) consisting of $N \leq 10^5$ low-mass stars in which a certain number of stellar-mass BHs is added, representing a star cluster with an evolved stellar population.

The present paper is organized as follows: In Sec. 2 we describe our simulations in detail. We discuss the various elements and assumptions of the simulations and summarize all the runs that we perform (Sec. 2.2). We also discuss the use of a reflective boundary to simulate only the core of a star cluster (Sec. 2.3). In Sec. 3 we discuss our results with particular emphasis on the dynamical BH binaries formed during the simulations. We discuss the BH-BH mergers that occur within the clusters and also the merger timescales of the BH binaries that escape from the clusters (Sec. 3.2) and obtain the distributions of merger-times for both cases (Sec. 3.3). Finally, in Sec. 4 we interpret our results in the context of different types of star clusters that are observed and provide estimates of BH-BH merger detection rates.

2 MODELS

To study the dynamics of BHs in star clusters, we perform direct N-body simulations using NBODY6 with star clusters in which a certain number of BHs are added initially. The initial density distribution follows a Plummer model with halfmass radius $r_h \leq 1$ pc consisting of $N \leq 10^5$ low-mass mainsequence stars in the mass-range $0.5M_{\odot} \leq m \leq 1.0M_{\odot}$. Observed half mass radii for GCs and open clusters are usually larger, but as we expect the clusters to expand considerably due to the heating caused by the encounters in the BH core (see Sec. 1), we begin with more concentrated clusters.

Black holes formed through stellar evolution are typically within the mass-range $8M_\odot \lesssim M_{BH} \lesssim 12M_\odot$ for

stellar progenitors with solar-like metallicity (Casares 2007; Belczynski et al. 2009). The exact form of the BH massfunction is still debated and depends on the metallicity of the parent stellar population and the stellar wind mass-loss model (Belczynski et al. 2009). In a dense stellar environment it is further affected by the frequent stellar mergers and binary coalescence (Belczynski et al. 2008). In view of the uncertainty of the BH mass-function, we consider only equal-mass BHs, with $M_{BH} = 10M_{\odot}$ in this work. Such a value was also assumed by earlier authors, *e.g.*, Portegies Zwart & McMillan (2000), Benacquista (2002).

A specified number of BHs are added to each cluster, and we assume that the BHs follow the same spatial distribution as the stars initially. The number of BHs added depends on the BH retention fraction. We explore both full retention and the case where half of the BHs are ejected from the cluster by natal kicks. With such a cluster, we mimic the epoch at which massive stars have already evolved and produce BHs. While such a cluster is not completely representative of the more realistic case in which the BHs are produced from stellar evolution during the very early phases, it still serves the purpose of studying the dynamics of the BHs since this becomes important only later after segregation of the BHs into the cluster core (see Sec. 3).

We perform our simulations using NBODY6 code (Aarseth 2003) enabled for use with Graphical Processing Units (GPU). We have made arrangements in NBODY6 to put a specified number N_{BH} of BHs of a given mass M_{BH} by picking stars randomly from the cluster and replacing them by the BHs. Necessary rescalings have been done to compensate for the excess mass gained by the cluster. These runs are performed on NVIDIA 9800 GX2/GTX 280/GTX 285 GPU platforms, located at the Argelander-Institut für Astronomie (AIfA), University of Bonn, Germany, with the GPU enabled version of NBODY6 (see Sverre Aarseth's Homepage: sverre.com).

2.1 BH-BH mergers

To evolve the BH-BH binaries due to GW emission, Peters' formula (Peters 1964) is utilized in NBODY6 (also see Baumgardt et al. 2006), which provides approximate orbitaveraged rates of evolution of binary semi-major axis a and eccentricity e due to GW emission. According to this formula, the merger time T_{mrg} of an equal-mass BH-BH binary due to GW emission is given by

$$T_{mrg} = 150 \text{Myr} \left(\frac{M_{\odot}}{M_{BH}}\right)^3 \left(\frac{a}{R_{\odot}}\right)^4 (1 - e^2)^{7/2}.$$
 (1)

Peters' formula is limited up to the mass quadrapole terms of the radiating system. Close to the merger, higher order PN terms become important, which modifies the above value of the merger time (Blanchet 2006). In the present work however, we are primarily interested in an overall statistics of the merger events rather than the detailed orbit of a single BH-BH merger, so that the higher order PN corrections are not crucial. Hence we restrict ourselves to Peters' formula. Moreover, the orbit of a tight BH-BH binary gets modified by dynamical encounters, which will anyway modify its merger time to a much larger extent compared to that for the unperturbed binary with the higher PN terms.

4 S. Banerjee, H. Baumgardt and P. Kroupa

In NBODY6, the orbital evolution of compact binaries is also considered when the binary is inside a hierarchy. Thus a tight BH binary will continue to shrink even if it acquires an outer member forming a hierarchical triple, which can often happen due to the strong focussing effect of BH binaries. Also, energy removal due to GW (bursts) during a close hyperbolic passage between two BHs is considered in the code.

Numerical simulations of BH-BH mergers (see Hughes 2009 for an excellent review) indicate that for unequal-mass BHs or even for equal-mass BHs with unequal spins, the merged BH product acquires a velocity-kick of typically 100 km s⁻¹ or more due to an asymmetry in momentum outflow from the system, associated with the GW emission. Although we consider equal-mass BHs, the merger kicks associated with the inequality of the spins of the merging BHs would be generally sufficient to eject merged BHs from the cluster. Therefore, in our simulations we provide an arbitrarily large kick of 150 km s⁻¹ immediately after a BH-BH merger, to make sure that the merged BH escapes.

2.2 Computations

To study the rate of BH-BH mergers coming from a star cluster, we perform simulations of isolated star clusters with single low-mass stars and BHs as mentioned above. The formation of the BH-core through mass segregation and its dynamics remain largely unaffected by the presence of a tidal field, which mainly affects stars near the tidal boundary. While the enhanced removal of stars accelerates the core-collapse of the cluster (see e.g., Spitzer 1987, Ch. 3), the latter is more strongly enhanced by the collapse of the BHs themselves (~ 100 Myr timescale, see below), so that the effect of any tidal field is only second-order. Hence, isolated clusters are good enough for our purposes. Further, for simplicity, we do not take into account primordial binaries in this initial study. The primordial binary fraction in GCs and their period distribution is still widely debated (Ashman & Zepf 1998; Bellazzini et al. 2002; Sommariva et al. 2009). The presence of a primordial binary population can however significantly influence the dynamics of stellar-mass BHs which we defer for a future more detailed study.

For solar-like metallicity, Eggleton's stellar evolution model (Eggleton, Fitchett & Tout (1989), adapted in NBODY6) gives about $N_{BH} \approx 200$ BHs for a cluster with $N = 10^5$ stars following a Kroupa IMF (Kroupa 2001). The above N_{BH} (or its proportion with N) is thus an upper limit to the number of BHs in a GC that corresponds to a full retention (*i.e.*, no or low natal kicks for all BHs).

We perform 2 simulations with $N = 4.5 \times 10^4$ and $N_{BH} = 80$, 2 runs with $N = 6.5 \times 10^4$, $N_{BH} = 110$, *i.e.*, about full BH-retention. Two of the above runs are repeated with half the above N_{BH} s. Also, one run with $N = 5 \times 10^4$ and excess $N_{BH} = 200$, appropriate for a top-heavy IMF has been performed. Finally, we do 2 runs with $N = 10^5$ with $N_{BH} = 80$ (about 50% retention fraction) and 200 (full retention). All the clusters consist of low-mass stars between $0.5M_{\odot} \leq m \leq 1.0M_{\odot}$ with a Kroupa IMF and the BHs have $M_{BH} = 10M_{\odot}$, as discussed in detail in the beginning of the section.

In addition to these systems, we also study stellar-mass BHs in clusters with smaller N representing open clusters,

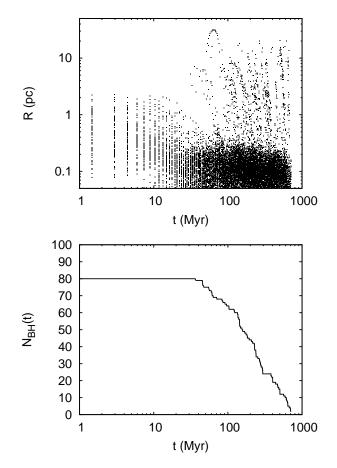


Figure 2. Typical example of the mass segregation of BHs. Shown is the radial position R vs. time t (top panel) of all BHs for model C50K80 of Table 1. Each of the points represents a BH. The BHs segregate within 50 Myr during which N_{BH} remains unchanged (bottom panel). As the BH sub-cluster becomes dense enough that BH-BH binary formation takes place through 3-body encounters, BHs and BH binaries are ejected from the BH-core and N_{BH} starts to decrease.

in order to estimate the lower-limit in cluster mass for the occurrence of BH-BH mergers. We perform 10 runs with $N = 5 \times 10^3$, $N = 10^4$ and $N = 2.5 \times 10^4$ each with full BH-retention (*i.e.*, $N_{BH} = 12$, 20 and 50 respectively). Results of all our runs are summarized in Table 1.

2.3 Simulation of a GC core: reflective boundary

We also perform simulations with a smaller number of stars and BHs that are confined within a reflecting spherical boundary. With such a dynamical system one can mimic the core of a massive cluster, where the BHs are concentrated after mass segregation. The advantage of this approach is that one can simulate the evolution of a massive cluster with much fewer stars. We simulate N = 3000 - 4000stars packed within 0.4 pc. This provides a stellar density of $\sim 10^4 M_{\odot} \text{ pc}^{-3}$, appropriate for the core-density of a massive cluster. The initial BH population is taken to be $N_{BH} \approx 100$ or 200, representing half or full BH-retention respectively, of a $N = 10^5$ star cluster. In this way, the simulation of the BH-core of a massive GC can be performed much faster than the simulation of the whole cluster.

To implement the reflective boundary, we simply consider all outgoing stars beyond the reflective sphere R_s within each block and reflect them elastically. This is done in the main integration loop. For these stars, we compute the force polynomials (Aarseth 2003) separately (using the CPU) which makes the code slower by factors of 2-3 depending on the stellar density. While the behavior of a N-body code in presence of a reflective boundary needs to be studied in more detail, the present implementation seems to be fairly stable with single-stars and BHs, with energy errors marginally larger than that for a free cluster. (In fact, in the NBODY6 package, some routines are already available for optionally implementing the reflective boundary). For stars and BHs beyond a pre-assigned speed v_{esc} , representing the escape speed of the host cluster, we do allow them to escape through the reflective boundary.

It is of course important to note that a cluster simulation within a reflective boundary cannot represent the evolution of a free cluster, in particular, since the cluster expands due to the BH-heating which continually reduces the stellar density in the core. With the reflective boundary, the stellar density still decreases because of the escape of stars with speed $v > v_{esc}$, but it generally does not mimic the cluster expansion. The cooling effect of these escaping stars also helps to inhibit the runaway heating of the cluster due to the binding energy released by binary-star/binary-binary encounters. The escaping single BHs and BH binaries are particularly efficient in this mass-loss cooling due to their larger masses. Fig. 1 shows a typical example from one of our runs (R3K180 of Table 1, see below) in which the behavior of the virial coefficient $Q \equiv T/V$ (T = total kinetic energy of the system, V = total potential energy is shown. While Q initially increases quickly indicating rapid heating of the cluster, the escape rate of stars and BHs also increases due to the increased velocity dispersion. The latter effect in turn increases the cooling rate so that Q finally tends to flatten to a value for which the dynamical heating is balanced by the escape-cooling of the cluster. For the reflective boundary clusters used in our simulations (see above), the initial velocity-dispersion of the stars within the reflective boundary is chosen to be $\overline{v}_0 \approx 7 \text{ km s}^{-1}$ and escape speed $v_{esc} \approx 24 \text{ km s}^{-1}$. Typically, during each run, the virial coefficient Q increases by a factor of about 6.5 and most of the growth takes place during the first few hundred Myr, as in Fig. 1. As $\overline{v} \sim Q^{1/2}$, it increases to $\approx 17 \text{ km s}^{-1}$, which is typical for the central velocity dispersion of a massive cluster.

In a reflective boundary cluster, the BH binaries start forming immediately after the start of the integration since the system already initiates with a BH-core. We perform a set of 6 runs with reflective boundary clusters (see Table 1). We shall discuss results of our reflective boundary simulations in Sec. 3.

3 RESULTS: BLACK HOLE BINARY MERGERS AND ESCAPERS

In this section we discuss the results of the simulations introduced in Sec. 2.2. As already mentioned, we focus on tight BH-BH binaries both within the cluster and the escaped ones that can merge within a few Gyr. Table 1 provides an overview of the results of our simulations for both isolated and reflective clusters. It shows the number of BH-BH mergers within the cluster for each computation and the corresponding merger times. Also, for each computation, the numbers of escaped BH-BH binaries that merge within 3 Gyr are shown. For convenience of discussion, we utilize one of these models, *viz.*, the one with identity C50K80 (see Table 1) — all others generally posses similar properties.

Fig. 2 (top panel) demonstrates the mass segregation of the BHs in the cluster which takes about 50 Myr. Before the BHs segregate to within about 0.3 pc of the cluster center, the BH-density is small so dynamical encounters among the BHs are not significant and N_{BH} remains constant. As the BHs segregate within about 0.3 pc of the cluster core, the BH-density of this sub-cluster becomes high enough to form BH-BH binaries through 3-body encounters. Once BH-BH binaries start forming, single and BH binaries begin to escape from the BH-core by the recoils received due to repeated super-elastic encounters between the single and binary BHs (see Sec. 1). In Fig. 2 (top panel) one can clearly distinguish the two phases of the BH subsystem — the initial segregation phase and the BH-core formation, the radial positions of the BHs in the latter phase being scattered outwards due to the recoils. The decrease of N_{BH} during this phase is also shown in Fig. 2 (bottom panel).

The time t_{seg} taken by the BHs to segregate to the cluster core to form the BH sub-cluster is essentially the core-collapse time for the initial BH cluster. t_{seg} is given by (see *e.g.*, Spitzer (1987), Ch. 3):

$$t_{\rm seg} = \frac{\langle m \rangle}{M_{BH}} t_{cc},\tag{2}$$

where, t_{cc} is the core-collapse time of the host star cluster itself (*i.e.*, without the BHs) and $\langle m \rangle$ is its mean stellar mass. According to numerical experiments by several authors (*e.g.*, Baumgardt, Hut & Heggie (2002)), a Plummer cluster takes about $t_{cc} \approx 15t_{rh}(0)$ to reach the core-collapse stage, where $t_{rh}(0)$ is the initial half-mass relaxation time of the Plummer cluster. For the above example, $t_{rh}(0) \approx 73$ Myr (see Eqn. (2-63) of Spitzer (1987)) and $\langle m \rangle \approx 0.6$ which gives $t_{seg} \approx 65$ Myr from Eqn. (2). This roughly agrees with the formation time of the central dense BH-cluster as observed in the N-body integration (see Fig. 2).

3.1 Dynamical black hole-black hole binaries

A particular dynamically formed BH-BH binary can initially be very wide, sometimes with semi-major-axis a more than $5000R_{\odot}$. However, it then shrinks very rapidly due to repeated super-elastic encounters with the surrounding BHs. The collisional hardening rate is given by $\dot{a}_C \propto a^2$ (see Banerjee & Ghosh 2006 and references therein). The variation in a and e is random due to the stochastic nature of the encounters, but the binary hardens on average (see e.g., Heggie & Hut 2003, Ch. 19 & Ch. 21) and the overall hardening rate decreases with a. These encounters include both flybys and exchanges with single BHs. When the binary is wide, and the recoils it receives are low, so that it usually remains in the cluster. However, as it becomes harder, the recoils become stronger, and the binary is ejected from

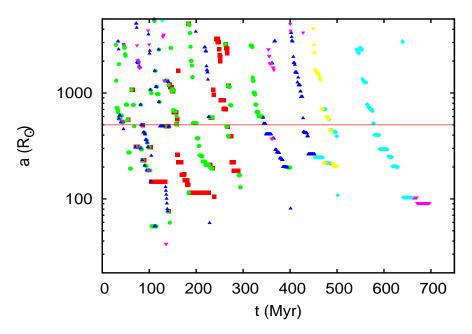


Figure 3. Semi-major-axis a vs. evolution time t for all BH-BH pairs formed for the model C50K80, where a different symbol is used for each newly formed BH-BH binary. The sequences of the points indicate that each BH binary initially hardens quickly to smaller values of a where the hardening rate decreases. The estimated upper-limit a_{esc} for which a BH-BH pair can escape due to recoil from an encounter with a single BH is indicated by the horizontal line. Hardening rates of all BH pairs terminate below this line. Note that different traces of the same symbol represent different hardening sequences following encounters.

the BH-core, but returns to the BH-core due to dynamical friction (see Sec. 1). Finally, the recoil becomes strong enough that the BH binary escapes from the cluster (see also Benacquista 2002).

For equal mass binary-single star encounters, 40% of the binding energy of the binary is released per close encounter on average (Spitzer 1987, Eqn. (6-25); Hut, McMillan & Romani 1992). This leads to the following expression for the average recoil velocity of a BH binary due to encounters with single BHs:

$$\langle v_{rec}^2 \rangle = 6.75 \times 10^{-2} \frac{GM_{BH}}{a}.$$
(3)

Hence, the BH binary can be ejected due to recoil from a cluster with escape velocity v_{esc} for $a < a_{esc}$, where a_{esc} is obtained by setting the left hand side of Eqn. (3) to v_{esc}^2 . For the above Plummer cluster, we then get from the value of its central potential (see Heggie & Hut 2003, Table 8.1) $a_{esc} \approx 500 R_{\odot}$, which is shown as solid line in Fig. 3. The escaped binaries in our calculations are generally found to be harder than a_{esc} except for a few systems, which escape within triple-BHs.

Fig. 3 provides an overall impression of the hardening of the BH binaries where the values of a for all BH-BH binaries formed during the computation are plotted. Each newly formed BH pair is represented by a different symbol. From the sequences of points, it can be seen that each of the BH-BH pairs exhibits an overall tendency of rapid hardening and the steep a(t) dependence tends to flatten as a decreases. The termination of a particular curve generally indicates escape of the corresponding BH binary from the cluster (or more rarely a merger, see Sec. 3.2). Typically, a BH binary leaves the cluster with $a < 200R_{\odot}$ (see Fig. 5).

3.2 Mergers and escapers

Can a BH-pair be hardened to small enough a (and eccentric enough at the same time) for it to merge via GW radiation? To investigate this question, we consider the positions of the BH-BH binaries within the cluster in a *a* vs. $(1 - e^2)$ plane (Fig. 4), where each newly formed BH pair is represented by a different symbol as in Fig. 3. The points are colorcoded with the evolution time in Myr, the color-scale being displayed on the right. Although for each BH-pair a and efluctuate over the plane, the changes occur on a collision time-scale which is \sim Myr. Since the orbital period of the binaries corresponding to these points is much shorter (from \sim days to years), these points generally represent binaries which are stable over many orbits. Overplotted on Fig. 4 are lines of constant GW merger time, T_{mrg} , as given by Eqn. (1). While most of the points have very large merger time, a few of them do lie around the $T_{mrg} = 10$ Myr line. This indicates that these binaries are indeed hardened up to small enough a and/or acquire sufficient eccentricity that if they are left unperturbed, they can merge via GW emission within several Myr. This feature is found to be generally true for all the computations reported here (see Table 1), ie, each of them does produce BH-pairs that are capable of merging within several Myr. It is important to note that the short merger timescale of these binaries is due to their high eccentricities since they are generally far too wide (~ $100R_{\odot}$) to merge unless they are highly eccentric (see Eqn. (1)). This is also true for the escaping BH binaries (see below).

However, these merging BH-pairs, particularly due to their large eccentricity and focussing effect, can still be perturbed by further encounters on timescales \sim Myr which can often prevent them from merging. In the particular ex-

7

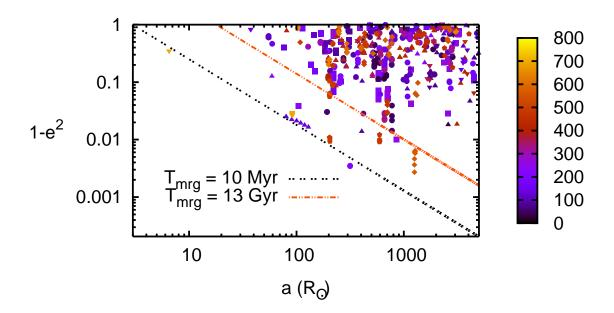


Figure 4. Positions of all the BH binaries within the cluster in a $1 - e^2$ vs. *a* plane where different symbols are used to distinguish between different BH pairs (for C50K80). The color-coding of the points, as indicated by the color-scale, represents the evolution time (in Myr) of the cluster at which they appear at a particular location in the above plane. See text for details.

ample shown in Fig. 4, only one of the "merging candidates" ($T_{mrg} \leq 10 \text{ Myr}$) could actually merge within the cluster (inverted triangles). For all the other candidates, including the one which escaped (filled dots), the eccentricity became much smaller due to encounters so that the merger timescales increased considerably.

As for the escapers, since they remain unperturbed afterwards, all with GW merger times smaller than a Hubble time are of interest. However, we find that typically for each cluster there are relatively few BH binaries with GW merger times $T_{mrg} \gtrsim 3$ Gyr among those that merge within a Hubble time (see *e.g.*, Fig. 5 and Fig. 6). In the above example, *i.e.*, model C50K80, there is one BH-BH escaper with $T_{mrg} \sim 1$ Gyr. A more interesting example is shown in Fig. 5 corresponding to the model C65K110 of Table 1 where 2 binaries merge in ≈ 3 Gyr, one in ≈ 1 Gyr and one in < 10 Myr.

The results of the present computations, as summarized in Table 1, indicate that a medium-mass to massive cluster with sufficient BH-retention is likely to have at least one BH-pair that can merge within the cluster within a time-span of a few Gyr. Each of these clusters also typically eject a few BH binaries that can merge within a Hubble time. In one of the models (C50K200), one BH-BH hyperbolic collision also occurred at $t_{mrg} \approx 820$ Myr. As such hyperbolic mergers did not show up in any of the other models, they must be much rarer than GW driven mergers.

3.3 Merger-time distribution

As a representation of the merger time distribution of mergers within the cluster, a combined distribution of t_{mrg} of all the BH binaries that merged within the clusters is shown in Fig. 6 (top panel). This is justified, as the values of BH-BH binary merger times t_{mrg} within the cluster, shown in Table 1, apparently do not indicate any correlation of t_{mrg} with the cluster parameters, in particular the number of stars N. Both the isolated clusters and the reflective boundary clusters are included. The t_{mrg} distribution in Fig. 6 indicates that N_{mrg} decreases with t_{mrg} . This can be expected, as at later times, N_{BH} in a cluster decreases, so the hardening rate of BH binaries also decreases, making their merger less probable. Comparing our results for clusters with different values of N, we find that the rate of depletion of BHs from the BH core during the first few Gyr does not depend appreciably on N. In our computations, BHs are depleted within a few Gyr for most of the models. Clusters with large N_{BH} s, e.g., C100K200, C50K200 do indicate longer BH-retention, but this is due to the expansion of the cluster (and therefore the BH sub-cluster itself) because of the heating by the BHcore (see Sec. 1) and hence it is unlikely that tight BH-BH binaries can be formed during the later phases.

Fig. 6 (bottom panel) shows the distribution of the merger times for the escaping BH binaries from all the computations of Table 1. Note that the number of tight escapers in Table 1 also does not indicate any dependence on N. For each escaper t_{mrg} includes its time of escape t_{esc} , *i.e.*, $t_{mrg} = t_{esc} + T_{mrg}$, where T_{mrg} is calculated from Eqn. (1) using the values of a and e with which it escaped. The merging rate among escaped binaries also shows a decrease with time. Such a decrease is expected from Eqn. (1). For example, if we consider that the escapers that merge within a Hubble time have a mean radius $\overline{a} \sim 50 R_{\odot}$ and a thermal eccentricity distribution $dN_{mrg}/de \propto 2e$, it is easy to show from Eqn. (1) that $dN_{mrg}/dT_{mrg} \propto T_{mrg}^{-5/7}$. The above merger-time distribution indicate that significantly more BH-BH mergers occur outside the clusters, *i.e.*, among the escapers, than within the clusters. We shall return to this

Table 1. Summary of the computations performed for isolated clusters and those with reflective boundary, see Sec. 2.2 & Sec. 2.3. The meaning of different columns is as follows: Col. (1): Identity of the particular model — similar values with different names (ending with A,B etc) imply computations repeated with different random seeds, Col. (2): Total number of stars N, Col. (3): Number of simulations N_{sim} with the particular cluster, Col. (4): Initial half-mass radius of the cluster $r_h(0)$ (isolated cluster) or radius of reflective sphere R_s , Col. (5): Initial number of BHs $N_{BH}(0)$, Col. (6): Total number of BH-BH binary mergers within the cluster N_{mrg} , Col. (7): The times t_{mrg} corresponding to the mergers, Col. (8): Number of escaped BH-pairs N_{esc} — the three values of N_{esc} are those with $T_{mrg} \lesssim$ 3 Gyr, 1 Gyr and 100 Myr respectively, Col. (9): BH-BH Merger rate \mathcal{R}_{AdLIGO} detected by AdLIGO assuming that the corresponding model cluster has a space density of $\rho_{cl} = 3.5 h^3 \text{ Mpc}^{-3}$ (see Sec. 4.1).

Model name	N	N_{sim}	$r_h(0)$ or R_s (pc)	$N_{BH}(0)$	N_{mrg}	t_{mrg} (Myr)	N_{esc}	$\mathcal{R}_{\mathrm{AdLIGO}}$
Isolated clusters								
C5K12	5000	10	1.0	12	0			
C10K20	10000	10	1.0	20	0			
C25K50	25000	10	1.0	50	0		$3\ 1\ 1$	
C50K80	45000	1	1.0	80	1	698.3	$3\ 1\ 0$	$28(\pm 14)$
C50K80.1	45000	1	0.5	80	2	217.1, 236.6	$3\ 2\ 1$	$35(\pm 15)$
C50K40.1	45000	1	0.5	40	0		$1 \ 1 \ 1$	$7(\pm 7)$
C50K200	50000	1	1.0	200	2	100.8, 467.8	000	$14(\pm 10)$
C65K110	65000	1	1.0	110	1	314.6	$4\ 2\ 1$	$35(\pm 15)$
C65K110.1	65000	1	0.5	110	0		$4\ 3\ 1$	$28(\pm 14)$
C65K55.1	65000	1	0.5	55	1	160.5	$1 \ 0 \ 0$	$14(\pm 10)$
C100K80	100000	1	1.0	80	2	219.4,603.2	$5\ 2\ 1$	$42(\pm 15)$
C100K200	100000	1	1.0	200	0		$5\ 4\ 4$	$28(\pm 14)$
Reflective boundary								
R3K180	3000	1	0.4	180	1	1723.9	$5\ 3\ 1$	$35(\pm 15)$
R4K180A	4000	1	0.4	180	1	3008.8	$2\ 2\ 1$	$21(\pm 12)$
R4K180B	4000	1	0.4	180	2	100.2, 1966.5	$2\ 1\ 0$	$28(\pm 14)$
R3K100	3000	1	0.4	100	2	3052.8, 3645.9	$1 \ 1 \ 0$	$18(\pm 10)$
R4K100A	4000	1	0.4	100	2	104.4, 814.2	$3\ 3\ 1$	$28(\pm 14)$
R4K100B	4000	1	0.4	100	1	1135.3	$3\ 3\ 3$	$28(\pm 14)$

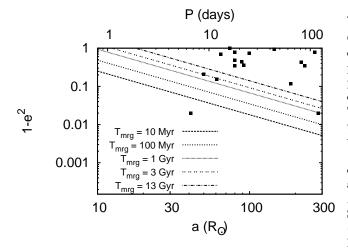


Figure 5. Positions of all escaped BH binaries in a $1 - e^2$ vs. *a* plane for the model C65K110. Lines of constant merger times are plotted as in Fig. 4.

4 DISCUSSION

Our present study indicates that centrally concentrated star clusters, with $N \gtrsim 4.5 \times 10^4$ are capable of dynamically producing BH binaries that can merge within a few Gyr, provided a significant number of BHs are retained in the clusters after their birth. The results of our simulations (see Table 1) imply that most of the BH-BH mergers occur within the first few Gyr of cluster evolution for both mergers within the cluster and mergers of escaped BH binaries.

The above results imply that an important class of candidates for dynamically forming BH binaries that merge at the present epoch are star clusters with initial mass $M_{cl} \gtrsim 3 \times 10^4 M_{\odot}^{-1}$, which are less than few Gyr old. Such clusters represent intermediate-age massive clusters (hereafter IMC) with initial masses close to the upperlimit of the initial cluster mass function (ICMF) in spiral (Wiedner, Kroupa & Larsen 2004; Larsen 2009a) and starburst (Gieles et al. 2006) galaxies. While it is not impossible to obtain BH-BH mergers within a Hubble time from lower-mass clusters, the overall BH-BH merger and escape

¹ To correlate with the observed clusters, we consider the mass M_{cl} of the parent cluster, *i.e.*, the cluster mass before the BHs are formed through stellar evolution, which are heavier than the clusters of low mass stars that we model, for the same value of N. For a given simulated cluster, we estimate the corresponding parent mass M_{cl} by weighting the mean stellar mass of $\langle m \rangle_{cl} \approx 0.6 M_{\odot}$ of a Kroupa IMF with star from $0.1 M_{\odot}$ upto $100 M_{\odot}$ with the total number of stars N for that cluster.

point in Sec. 4. The median merger time for BH-mergers within the clusters is $\overline{t}_{mrg} \approx 1$ Gyr and for the escaped BH binaries it is ≈ 3 Gyr.

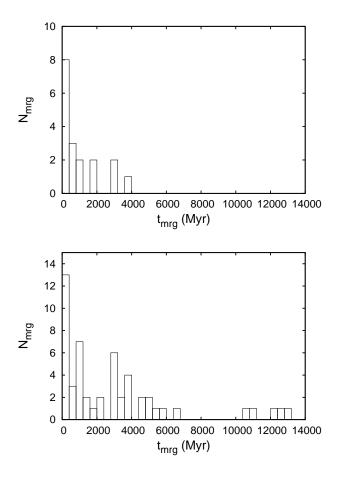


Figure 6. Top: Distribution of the merger times t_{mrg} for BH binary mergers within the cluster for the models of Table 1. Bottom: Distribution of the merger times t_{mrg} for escaped BH binaries for the models of Table 1 (see text).

rates strongly decrease with cluster-mass as Table 1 indicates. For $M_{cl} \lesssim 1.5 \times 10^4 M_{\odot}$, mergers already become much rarer (see Table 1). Due to the statistical nature of merger or ejection events it is ambiguous to set any welldefined limit on the cluster-mass beyond which these events become appreciable (such an estimate would also require a much larger number of N-body integrations). In view of our results, $M_{cl} \approx 3 \times 10^4 M_{\odot}$ is a representative lower limit beyond which an appreciable number of mergers and escapers merging within a Hubble time can be obtained.

Old globular clusters, which can be about 10 times or more massive, are expected to produce mergers or escapers more efficiently. As the timescale of depletion of BHs from the BH cluster is nearly independent of the parent cluster mass (see Sec. 3.3), GCs can also be expected to produce BH-BH mergers over similar time-span as the IMCs, *i.e.*, within the first few Gyr of evolution. Since GCs are typically much older (~ 10 Gyr), they do not contribute significantly to the present-day merger rate, since most of the mergers from them would have occurred earlier. Considering the light-travel time of ≈ 4.5 Gyr from the maximum distance $D \approx 1500$ Mpc form which these BH-BH binaries can be detected by "AdLIGO" (see below), only GCs close to the above distance could contribute detectable events, mostly from escaped BH-BH binaries. On the other hand, young massive clusters with ages less than 50 Myr, representing star clusters near the high-mass end of the ICMF (Larsen 2009b), are generally too young to produce BH-BH mergers. All models in Table 1 produce mergers significantly later than this age (except one escaped BH binary in each of the models C65K110 and C100K200). Hence, IMCs seem to be most likely candidates for producing observable BH-BH mergers dynamically.

4.1 Detection rate

We now make an estimate of the BH-BH merger detection rate from IMCs by ground-based GW observatories like LIGO and AdLIGO. In estimating the overall BH-BH merger rate using the results of our model clusters, one needs to consider the distribution of the cluster parameters that are varied over the models, viz., cluster mass, half-mass radius, and BH retention fraction. Such distributions are far from being well determined, except for the mass distribution for young clusters in spiral and starburst galaxies (Bik et al. 2003; Bastian & Lamers 2003; Gieles 2004). Therefore, determination of an overall merger rate considering the distribution of our computed clusters can be ambiguous. Hence, as a useful alternative, we determine the BH binary merger detection rates for each of the cluster models in Table 1 that gives an appreciable number of mergers, for a representative density of IMCs. Such an approach has been considered by earlier authors, e.g., O'Leary et.al (2006) and can provide a reasonable idea of the rate of detection of BH-BH mergers from IMCs.

As an estimate of the space density of IMCs, we adopt that for young populous clusters in Portegies Zwart & McMillan (2000), which has a similar mass-range as the IMCs:

$$o_{cl} = 3.5 \ h^3 \ \mathrm{Mpc}^{-3},\tag{4}$$

where h is the Hubble parameter, defined as $H_0/100$ km s⁻¹, H_0 being the Hubble constant (Peebles 1993). The above space density has been derived from the space densities of spiral, blue elliptical and starburst galaxies (Heyl et al. 1997) assuming that young populous clusters have the same specific frequencies (S_N) as old GCs (van den Bergh 1995; McLaughlin 1999), but in absence of any firm determination of the S_N s of the former. We compute the detection rate for each model cluster assuming that it has a space density of the above value.

The LIGO/AdLIGO detection rate of BH-BH mergers from a particular model cluster can be estimated from (Belczynski et al. 2007 and references therein)

$$\mathcal{R}_{LIGO} = \frac{4}{3} \pi D^3 \rho_{cl} \mathcal{R}_{mrg},\tag{5}$$

where \mathcal{R}_{mrg} is the compact binary merger rate from a cluster and D is the maximum distance from which the emitted GW from a compact-binary inspiral can be detected. D is given by

$$D = D_0 \left(\frac{M_{ch}}{M_{ch,nsns}}\right)^{5/6},\tag{6}$$

where $D_0 = 18.4$ and 300 Mpc for LIGO and AdLIGO respectively. The quantity M_{ch} is the "chirp mass" of the com-

pact binary with component masses m_1 and m_2 , which is given by

$$M_{ch} = \frac{(m_1 m_2)^{3/5}}{(m_1 + m_2)^{1/5}},\tag{7}$$

and $M_{ch,nsns}=1.2M_{\odot}$ is that for a binary with two $1.4M_{\odot}$ neutron stars.

For a BH binary with $m_1 = m_2 = 10M_{\odot}$, $M_{ch} = 8.71M_{\odot}$ which gives $D \approx 1500$ Mpc for AdLIGO. The AdLIGO detection rates \mathcal{R}_{AdLIGO} (mean over 3 Gyr taking into account the time of escape t_{esc} of the escaped binaries) for the model clusters are shown in Table 1, where the currently accepted value of the Hubble parameter h = 0.73 is assumed. The error in each detection rate is simply obtained from the Poisson dispersion of the total number of mergers for the corresponding cluster. Note that these detection rates are for clusters with solar-like metallicity which is implied by our assumption of $10M_{\odot}$ BHs for all the clusters.

To obtain a basic estimate of the overall detection rate of BH-BH mergers from IMCs, we consider the subset of our computed models that are isolated clusters with full BH retention (see Table 1). We take the mass function of the IMCs to be a power law with index $\alpha = -2$ which is the approximate index of the ICMF in spiral and starburst galaxies (see e.g., Gieles 2004; Larsen 2009a). Then the weighted average of the corresponding AdLIGO detection rates is $\overline{\mathcal{R}}_{AdLIGO} \approx 31(\pm 7) \text{ yr}^{-1}$, which estimates the total present-day detection rate of BH-BH mergers from IMCs expected for AdLIGO. The corresponding LIGO detection rate is negligible, $\overline{\mathcal{R}}_{\text{LIGO}} \approx 7.4 \times 10^{-3} \text{ yr}^{-1}$. Note that these BH-BH detection rates are only lower limits. First, the observed population of star clusters can be an underestimation by a factor of 2 owing to their dissolution in the tidal field of their host galaxies (see Portegies Zwart & McMillan 2000 and references therein). Second, the above detection rates are only from IMCs and there can be additional contributions from GCs (see above).

In comparing the AdLIGO detection rates from our computations with those from earlier works, we note that our rates are typically an order of magnitude smaller than those of Portegies Zwart & McMillan (2000), but about one order of magnitude larger than those obtained by O'Leary et.al (2006). The principal origin of the former difference is due to the fact that while we considered only IMCs distinguishing them as the most appropriate candidates for producing present-day BH-BH mergers (see above), Portegies Zwart & McMillan (2000) also included GCs, which have considerably larger spatial density and also larger fraction of BH-BH binaries merging within the Hubble time, as obtained from their analytic extrapolations. Note that the number of escapers as obtained by them for young populous clusters and the fraction of them merging within a Hubble time (see Table 1 of Portegies Zwart & McMillan 2000) is similar to that obtained from the present computations, implying qualitative agreement. The above authors apparently did not consider the time scales of formation and depletion of the BH sub-systems in their preliminary study. On the other hand, although O'Leary et.al (2006) considered clusters significantly more massive than our's in their Monte-Carlo approach, so that larger merger detection rates can be expected, their clusters were much older (8 Gyr and

13 Gyr) than IMCs which, in accordance with our results, accounts for their much lower detection rate.

It is interesting to note that the dynamical BH-BH merger detection rates obtained by us are typically an order of magnitude higher than that from primordial stellar binaries as predicted by Belczynski et al. (2007) based on their revised binary evolution model, and is similar to that for the isolated NS-NS binaries derived by them. Hence our results imply that dynamical BH-BH binaries constitute the dominant contribution to the BH-BH merger detection. Thus, the dynamical BH-BH inspirals from star clusters seem to be a promising channel for GW detection by the future AdLIGO, although their estimated detection rate with the present LIGO detector is negligible, in agreement with the hitherto non-detection of GW.

4.2 Limitations and outlook

The work presented here is a first step towards a detailed study of the dynamics of stellar-mass BHs in star clusters and the consequences for GW-driven BH mergers, and improvements in several directions are possible. First, we do not consider the initial phase of the cluster here when BHs form through stellar evolution and a more consistent approach would be to begin with a star cluster with a full stellar spectrum and produce the BHs from stellar evolution. Note however that in the present study we have inserted numbers of BHs in our clusters of low-mass stars similar to what would have been formed from the stellar evolution of a cluster following a Kroupa IMF (see Sec. 2.2). Stellar evolution also produces NSs (about twice in number as the BHs) which also segregate to the central region of the cluster. It is interesting to study the dynamics of the NS cluster and how it is affected by the (more concentrated) BH cluster in particular the formation of tight inspiralling NS-NS and NS-BH binaries, which are important for both GW detection and GRBs.

Another aspect that we do not consider in our present study is the effect of primordial stellar binaries. Tight stellar binaries aid the formation of compact binaries through double-exchanges (Grindlay et.al. 2006), in addition to the 3-body mechanism (see Sec. 1) which can increase the number BH-BH (also BH-NS and NS-NS) binaries formed and hence the merger rate. Thus the study of BH-BH binaries in star clusters with primordial binaries is an important next step. Such studies are in progress and will be presented in future papers.

Finally, the number of N-body computations in this initial study is not enough to obtain the BH-BH merger rate as a function of cluster mass and BH retention fraction with a reasonable accuracy. There are typically one integration per cluster model. To obtain merger rate dependencies with cluster parameters, *e.g.*, mass, half mass radius, binary fraction and BH retention, many computations are needed within smaller intervals, which involves much larger time and computing capacity than that utilized for the present project. Such results, combined with improved knowledge of cluster parameter distributions and BH formation through supernova explosions of massive stars, would provide a robust estimate of the BH-BH merger detection rate. Conversely, with such a merger rate function, the detection of BH-BH mergers by GW detectors like AdLIGO in the near future will shed light on the above mentioned long-standing questions.

ACKNOWLEDGMENTS

We are thankful to Sverre Aarseth of the Institute of Astronomy, Cambridge, UK, for many discussions and suggestions and his timely modifications of the NBODY6 code, which have been very helpful for our computations. We thank Keigo Nitadori for his development and regular updates of the GPU libraries utilized in NBODY6. We thank the anonymous referee for very helpful comments and suggestions which have improved several parts of this paper significantly. This work has been supported by the Alexander von Humboldt Foundation.

REFERENCES

- Aarseth, S.J., 2003, "Gravitational N-Body Simulations", Cambridge University Press.
- Sverre Aarseth's Homepage: http://www.sverre.com/
- Amaro-Seoane, P., Gair, J.R., Freitag, M., Miller, M.C., Mandel, I., Cutler, C.J. and Babak, S., 2007, CQG, 24, 113.
- Ashman, K.M. and Zepf, S.E., 1998, "Globular Cluster Systems", Cambridge Univ. Press.
- Banerjee, S. and Ghosh, P., 2006, MNRAS, 373, 1188.
- Bastian, N. and Lamers, H.J.G.L.M, 2003, in "Extragalactic Globular Cluster Systems", ESO Astrophysics Symposia, M. Kissler-Patig eds., Springer-Verlag.
- Baumgardt, H., Hut, P. and Heggie, D.C., 2002, MNRAS, 336, 1069.
- Baumgardt, H., Hopman, C., Potegies Zwart, S. and Makino, J., 2006, MNRAS, 372, 467.
- Belczynski, K., Taam, R.E., Kalogera, V., Rasio, F.A., Bulik, T., ApJ, 2007, 662, 504.
- Belczynski, K., Kalogera, V., Rasio, F., Taam, R., Zezas, A., Bulik, T., Maccarone, T., and Ivanova, N. 2008, ApJS, 174, 223.
- Belczynski, K., Bulik, T., Fryer, C.L., Ruiter, A., Vink, J.S. and Hurley, J.R., 2009, arXiv:0904.2784v1.
- Bellazzini, M., Fusi Pecci, F., Messineo, M., Monaco, L. and Rood, R.T., 2002, AJ, 123, 1509.
- Benacquista, M.J., 2002, CQG, 19, 1297.
- Bik, A., Lamers, H.J.G.L.M., Bastian, N., Panagia, N. and Romaniello, M., 2003, A&A, 397, 473.
- Blanchet, L., 2006, Living Reviews in Relativity, 9, 4.
- Bulik, T., and Belczynski, K., 2003, ApJ, 589, L37.
- Casares, J., 2007, in "Black Holes from Stars to Galaxies Across the Range of Masses", V. Karas and G. Matt. eds., IAUS, 238, 3.
- Eggleton, P.P., Fitchett, M.J. and Tout, C.A., 1989, ApJ, 347, 998.
- Gieles, M., 2004, in "The Formation and Evolution of Massive Young Star Clusters", H.J.G.L.M. Lamers, L.J. Smith and A. Nota. eds., ASP Conference Series.
- Gieles, M., Larsen, S.S., Scheepmaker, R.A., Bastian, N., Haas, M.R. and Lamers, H.J.G.L.M., 2006, A&A, 446, L9.
- Grindlay, J., Portegies Zwart, S. and McMillan, S., 2006, Nature Physics, 2, 116.

- Gültekin, K., Miller, M.C. and Hamilton, D.P., 2004, ApJ, 616, 221.
- Heggie, D.C., 1975, MNRAS, 173, 729.
- Heggie, D.C. and Hut, P., 2003, "The Gravitational Millon-Body Problem: A Multidisciplinary Approach to Star Cluster Dynamics", Cambridge University Press, Cambridge, UK.
- Heyl, J., Colless, M., Ellis, R.S., and Broadhurst, T., 1997, MNRAS, 285, 613.
- Hughes, S.A., 2009, to appear in Annual Reviews of Astronomy and Astrophysics, arXiv:0903.4877.
- Hut, P. and Verbunt, F., 1983, Nature, 301, 587.
- Hut, P., McMillan, S. and Romani, R.W., 1992, ApJ, 389, 527.
- Hut, P. et. al., 1992, PASP, 104, 981.
- Kramer, M., 2008, in "Relativistic Astrophysics Legacy and Cosmology - Einstein's, ESO Astrophysics Symposia", Springer-Verlag Berlin Heidelberg.
- Kroupa, P., 2001, MNRAS, 332, 231.
- Larsen, Søren. S., 2009a, A&A, 494, 539.
- Larsen, Søren. S., 2009b, in "Globular Clusters Guides to Galaxies, ESO Astrophysics Symposia", Springer Berlin Heidelberg.
- Mackey, A.D., Wilkinson, M.I., Davies, M.B. and Gilmore, G.F., 2007, MNRAS, 379, L40.
- McLaughlin, D.E., 1999, AJ, 117, 2398.
- Merritt, D., Piatek, S., Portegies Zwart, S. and Hemsendorf, M., 2004, ApJ, 608, L25.
- O'Leary, R. M., Rasio, F. A., Fregeau, J. M., Ivanova, N. and O'Shaughnessy, R., 2006, ApJ, 637, 937.
- O'Shaughnessy, R., Kalogera, V., and Belczynski, K., 2007, ApJ, 667, 1048.
- O'Shaughnessy, R., Kim, C., Kalogera, V., and Belczynski, K., 2008, ApJ, 672, 479.
- Peebles, P.J.E., 1993, "Principles of Physical Cosmology", Princeton University Press, Princeton.
- Peters, P.C., 1964, Phys. Rev. B., 136, 1224.
- Portegies Zwart, S.F. and McMillan, S.L.W., 2000, ApJ, 528, L17.
- Ransom, S.M., 2008, IAUS, 246, 291.
- Sommariva, V., Piotto, G., Rejkuba, M., Bedin, L.R., Heggie, D.C., Mathieu, R.D. and Villanova, S., 2009, A&A, 493, 947.
- Spitzer, L. Jr., 1987, "Dynamical Evolution of Globular Clusters", Princeton University Press.
- van den Bergh, S., 1995, AJ, 110, 2700.
- Wiedner, C., Kroupa, P. and Larsen, S.S., 2004, MNRAS, 350, 1503.