Rapidity and centrality dependence of azimuthal correlations in Deuteron-Gold collisions at RHIC

Kirill Tuchin ^{a,b}

^a Department of Physics and Astronomy,
Iowa State University, Ames, IA 50011

^b RIKEN BNL Research Center,
Upton, NY 11973-5000

(Dated: April 8, 2022)

We calculate azimuthal correlations in dAu collisions at different rapidities and centralities and argue that experimentally observed depletion of the back-to-back pick can be quantitatively explained by gluon saturation in the Color Glass Condensate of the Gold nucleus.

I. INTRODUCTION

The subject of this paper is quantitative investigation of azimuthal two-particle correlations in deuteron (d) – Gold (Au) collisions at RHIC. These correlations are an important tool in studying properties of the Color Glass Condensate (CGC) [1, 2, 3, 4, 5] – a coherent quasi-classical state of fast gluons and quarks discovered at RHIC [6]. In heavy ion collisions they are the main source of azimuthal anisotropy at semi-hard transverse momenta [7, 8, 9]. While the azimuthal correlations in heavy-ion collisions are smeared by the collective 'flow' effects, those in deuteron-heavy ion (dA) collisions allow for the direct observation of the CGC effect on the correlation function [10]. A qualitative analysis of [10] predicted most of the features of the azimuthal correlation function. However, a more precise data that recently has become available urges for a more quantitative approach, which we undertake in this article.

The general form of the back-to-back correlations in hard processes in the kinematic region of large x follows from momentum conservation in the leading $2 \to 2$ process. In the center-of-mass frame the outgoing partons move in opposite directions with the same momenta implying a sharp pick at the azimuthal opening angle of $\Delta \phi = \pi$ independently of rapidity and centrality. It is essential for this argument that incoming partons are approximately on-mass-shell. This assumption breaks down when the produced particle transverse momenta become comparable with the characteristic transverse momentum scale of fast hadron or nucleus. At small x this scale is called the saturation scale Q_s [1] and is known to increase with centrality and decrease with x

[1, 2, 11, 12], see (16). At the central rapidity at RHIC, its numerical value for a Gold nucleus is $Q_s \simeq 1.5$ GeV. Therefore, production of particles with comparable or smaller transverse momenta is strongly affected by CGC. Since x of nucleus decreases towards the deuteron fragmentation region, one expects even stronger effect of CGC on particle production in the forward direction [13, 14, 15]. Since the incoming partons are off-mass-shell, $2 \to 3$ process becomes the leading one in particle production yielding the uncorrelated background. This is natural, because CGC is a classical field in which correlations are suppressed. Correlations appear as quantum fluctuations around the classical field and correspond to $2 \to 4$ processes. The corresponding azimuthal correlation function also picks at $\Delta \phi = \pi$, which, however, is not as sharp as in the hard processes since the momentum conservation no longer requires the outgoing partons to be back-to-back. This is the main source for depletion of back-to-back correlations for particles separated by small rapidity interval $\Delta y \ll 1$. At large rapidity separations, the rapidity gap becomes filled with semi-hard partons further depleting the correlation.

At present there are two heuristic approaches to take the CGC effects into account for observable quantities of interest. One is based on the 'dipole model' [16] in which one reduces the relevant scattering amplitudes to a product of light-cone "wave-functions" and combinations of CGC field correlators in the configuration space. These correlators satisfy a set of evolution equations with certain initial conditions. The advantage of this approach is that it rests on accurate theoretical treatment of the gluon saturation region. In this approach the double inclusive gluon [17], quark–anti-quark [18, 19, 20] and valence quark – gluon [21] cross sections were calculated assuming large rapidity gap Δy between the produced pair of partons (multi-Regge kinematics, MRK). It was argued in [8, 22] that this approximation misses important features of azimuthal angle dependence at not too large Δy . At the moment, extending the dipole model to the region of $\Delta y \sim 1$ presents a serious computational challenge.

Another approach is ' k_T -factorization', which assumes that $2 \to n$ process and the two-point correlation functions of CGC fields can be factored out. In this approximation, the $2 \to 4$ amplitudes were calculated for an arbitrary Δy (quasi multi-Regge kinematics, QMRK) in [24, 25, 26] for $gg \to ggq\bar{q}$ and in [22, 23] for $gg \to gggg$ processes. The corresponding result is given by (10)-(13). Although generally k_T -factorization fails in the gluon saturation region, there are valid reasons to believe that it provides a reasonable approximation of the observed quantities. Indeed, it was proved that k_T -factorization provides the exact result for the cross section for single inclusive gluon production in the leading logarithmic approximation (LLA) (4) [27] (though there is a subtlety in the definition of the unintegrated gluon distribution φ [15, 27]). Although k_T -factorization

fails for the double-inclusive heavy quark production, the deviation from the exact results is not large at RHIC energies [28]. At transverse momenta of produced particles much larger than Q_s , k_T -factorization rapidly converges to the exact results. There are also numerous indications that k_T -factorization is phenomenologically reliable. Thus, the KLN model [29, 30, 31] that relies on k_T -factorization provides successful description of experimental data. Recently, long range rapidity correlations in heavy-ion collisions were calculated in [32, 33, 34, 35]. Although their theoretical results are more general, the phenomenological applications assume k_T -factorization. In view of these arguments, we will use k_T -factorization to compute the azimuthal correlations in this work.

The paper is structured as follows. In Sec. II we compute the azimuthal correlation function at small rapidity separations $\Delta y \ll 1$ at midrapidity y=0 and forward rapidity y=3. In Sec. III we consider azimuthal correlations of particles separated by large rapidity gap $\Delta y=3$. We discuss a possible effect of gluon evolution in the gap. Our calculations in both sections agree reasonably well with experimental data and provide an additional support for the CGC description of the nuclear wave function. We conclude in Sec. IV.

II. CORRELATIONS AT $|y_T - y_A| \lesssim 1$

Azimuthal correlation function is defined as

$$C(\Delta\phi) = \frac{1}{N_{\text{trig}}} \frac{dN}{d(\Delta\phi)}, \qquad (1)$$

where $dN/d(\Delta\phi)$ is the number of pairs produced in the given opening angle $\Delta\phi$ and $N_{\rm trig}$ is the number of trigger particles. The number of pairs is given by

$$\frac{dN}{d(\Delta\phi)} = 2\pi \int dk_T k_T \int dy_T \int dk_A k_A \int dy_A \left(\frac{dN_{\text{trig}}}{d^2 k_T dy_T} \frac{dN_{\text{ass}}}{d^2 k_A dy_A} + \frac{dN_{\text{corr}}}{d^2 k_T dy_T d^2 k_A dy_A}\right)$$
(2)

where $\underline{\mathbf{k}}_T$ and y_T are the transverse momentum and rapidity of the trigger particle and $\underline{\mathbf{k}}_A$ and y_A are the transverse momentum and rapidity of the associate one. We denote $k_T = \sqrt{\underline{\mathbf{k}}_T^2}$ etc. throughout this paper. The first term on the r.h.s. of (2) corresponds to gluon production in two different sub-collisions (i.e. at different impact parameters) and therefore gives a constant contribution to the correlation function, whereas the second term on the r.h.s. describes production of two particles in the same sub-collision. The number of the trigger particles is given by

$$N_{\text{trig}} = 2\pi \int dk_T k_T \int dy_T \frac{dN_{\text{trig}}}{d^2 k_T dy_T}.$$
 (3)

Expression for the single inclusive gluon cross section is well-known [11, 27, 36, 37, 38, 39, 40, 41, 42]. The corresponding multiplicity reads

$$\frac{dN}{d^2k \, dy} = \frac{2 \, \alpha_s}{C_F \, S_\perp} \, \frac{1}{k^2} \int d^2q_1 \varphi_D(x_+, q_1^2) \, \varphi_A(x_-, (\underline{\mathbf{k}} - \underline{\mathbf{q}}_1)^2) \,, \tag{4}$$

where the unintegrated gluon distribution function φ is simply related to the gluon distribution function as

$$xG(x,Q^2) = \int^{Q^2} dq^2 \varphi(x,q^2). \tag{5}$$

 x_{\pm} are the fractions of momenta of incoming nucleons carried away by the t-channel gluons; in the center-of-mass frame

$$x_{\pm} = \frac{k}{\sqrt{s}} e^{\pm y} \,. \tag{6}$$

Equation (4) is derived in the multi-Regge kinematics (MRK) $x_{\pm} \ll 1$.

The correlated part of double-inclusive parton multiplicity is given by

$$\frac{dN_{\text{corr}}}{d^{2}k_{T}\,dy_{T}\,d^{2}k_{A}\,dy_{A}} = \frac{N_{c}\,\alpha_{s}^{2}}{\pi^{2}\,C_{F}\,S_{\perp}}\int \frac{d^{2}q_{1}}{q_{1}^{2}}\int \frac{d^{2}q_{2}}{q_{2}^{2}}\,\delta^{2}(\underline{q}_{1} + \underline{q}_{2} - \underline{k}_{T} - \underline{k}_{A})
\times \varphi_{D}(x_{1}, q_{1}^{2})\,\varphi_{A}(x_{2}, q_{2}^{2})\,\mathcal{A}(\underline{q}_{1}, \underline{q}_{2}, \underline{k}_{T}, \underline{k}_{A}, y_{T} - y_{A}),$$
(7)

where

$$x_1 = \frac{k_T e^{y_T} + k_A e^{y_A}}{\sqrt{s}}, \qquad x_2 = \frac{k_T e^{-y_T} + k_A e^{-y_A}}{\sqrt{s}}.$$
 (8)

The amplitude \mathcal{A} was computed in the quasi-multi-Regge-kinematics (QMRK) in [22] and recently re-derived in [23] (the $gg \to ggq\bar{q}$ part was calculated before in [24, 25, 26]). In QMRK one assumes that $x_1, x_2 \ll 1$, but Δy is finite. To write down the amplitude \mathcal{A} it is convenient to introduce the kinematic invariants in a usual way. We will also denote $\underline{\mathbf{k}}_T = \underline{\mathbf{k}}_1$, $\underline{\mathbf{k}}_A = \underline{\mathbf{k}}_2$ and $y_T - y_A = \Delta y$ to simplify notations. We have

$$\hat{s} = 2(k_1 k_2 \cosh(\Delta y) - \underline{\mathbf{k}}_1 \cdot \underline{\mathbf{k}}_2), \qquad (9a)$$

$$\hat{t} = -(\underline{q}_1 - \underline{k}_1)^2 - k_1 k_2 e^{\Delta y}, \qquad (9b)$$

$$\hat{u} = -(q_1 - \underline{k}_2)^2 - k_1 k_2 e^{-\Delta y}, \qquad (9c)$$

$$\Sigma = x_1 x_2 s = k_1^2 + k_2^2 + 2k_1 k_2 \cosh(\Delta y). \tag{9d}$$

Now the amplitude \mathcal{A} reads

$$\mathcal{A} = \mathcal{A}_{gg \to gg} + \frac{n_f}{4N_c^3} \mathcal{A}_{gg \to q\bar{q}} \,, \tag{10}$$

where

$$\mathcal{A}_{gg\to gg} = q_1^2 q_2^2 \left\{ -\frac{1}{\hat{t}\hat{u}} + \frac{1}{4\hat{t}\hat{u}} \frac{q_1^2 q_2^2}{k_1^2 k_2^2} - \frac{e^{\Delta y}}{4\hat{t}k_1 k_2} - \frac{e^{-\Delta y}}{4\hat{u}k_1 k_2} + \frac{1}{4k_1^2 k_2^2} + \frac{1}{2k_1 k_2} \left(1 + k_1 k_2 \left(\frac{1}{\hat{t}} - \frac{1}{\hat{u}} \right) \sinh(\Delta y) \right) + \frac{1}{2k_1 k_2} \left(1 + \frac{\Sigma}{\hat{s}} \right) \cosh(\Delta y) - \frac{q_1^2}{4\hat{s}} \left[\left(1 + \frac{k_2}{k_1} e^{-\Delta y} \right) \frac{1}{\hat{t}} + \left(1 + \frac{k_1}{k_2} e^{\Delta y} \right) \frac{1}{\hat{u}} \right] \right]$$

$$- \frac{q_2^2}{4\hat{s}} \left[\left(1 + \frac{k_1}{k_2} e^{-\Delta y} \right) \frac{1}{\hat{t}} + \left(1 + \frac{k_2}{k_1} e^{\Delta y} \right) \frac{1}{\hat{u}} \right] \right]$$

$$+ \frac{1}{2} \left\{ \left(\frac{(\underline{k}_1 - \underline{q}_1)^2 (\underline{k}_2 - \underline{q}_1)^2 - k_1^2 k_2^2}{\hat{t}\hat{u}} \right)^2 - \frac{1}{4} \left(\frac{(\underline{k}_2 - \underline{q}_1)^2 - k_1 k_2 e^{-\Delta y}}{(\underline{k}_2 - \underline{q}_1)^2 + k_1 k_2 e^{-\Delta y}} - \frac{E}{\hat{s}} \right) \left(\frac{(\underline{k}_1 - \underline{q}_1)^2 - k_1 k_2 e^{\Delta y}}{(\underline{k}_1 - \underline{q}_1)^2 + k_1 k_2 e^{\Delta y}} + \frac{E}{\hat{s}} \right) \right\}, \quad (11)$$

with

$$E = (\underline{q}_1 - \underline{q}_2) \cdot (\underline{k}_1 - \underline{k}_2) - \frac{1}{\Sigma} (q_1^2 - q_2^2)(k_1^2 - k_2^2) + 2k_1 k_2 \sinh(\Delta y) \left(1 - \frac{q_1^2 + q_2^2}{\Sigma}\right), \quad (12)$$

and

$$\mathcal{A}_{gg \to q\bar{q}} = N_c^2 \left\{ 2 \frac{q_1^2 q_2^2}{\hat{s}\Sigma} \left(1 + k_1 k_2 \sinh(\Delta y) (\frac{1}{\hat{t}} - \frac{1}{\hat{u}}) \right) - \left(\frac{(\underline{\mathbf{k}}_1 - \underline{\mathbf{q}}_1)^2 (\underline{\mathbf{k}}_2 - \underline{\mathbf{q}}_1)^2 - k_1^2 k_2^2}{\hat{t}\hat{u}} \right)^2 \right. \\
+ \frac{1}{2} \left(\frac{(\underline{\mathbf{k}}_2 - \underline{\mathbf{q}}_1)^2 - k_1 k_2 e^{-\Delta y}}{(\underline{\mathbf{k}}_2 - \underline{\mathbf{q}}_1)^2 + k_1 k_2 e^{-\Delta y}} - \frac{E}{\hat{s}} \right) \left(\frac{(\underline{\mathbf{k}}_1 - \underline{\mathbf{q}}_1)^2 - k_1 k_2 e^{\Delta y}}{(\underline{\mathbf{k}}_1 - \underline{\mathbf{q}}_1)^2 + k_1 k_2 e^{\Delta y}} + \frac{E}{\hat{s}} \right) \right\} \\
+ \left(\frac{(\underline{\mathbf{k}}_1 - \underline{\mathbf{q}}_1)^2 (\underline{\mathbf{k}}_2 - \underline{\mathbf{q}}_1)^2 - k_1^2 k_2^2}{\hat{t}\hat{u}} \right)^2 - \frac{q_1^2 q_2^2}{\hat{t}\hat{u}} . \tag{13}$$

In the Leading Logarithmic Approximation $\Delta y \sim 1/\alpha_s \gg 1$ the amplitude factorizes (Multi-Regge Kinematics) becoming

$$\mathcal{A} = \mathcal{A}_{gg \to gg} = \frac{q_1^2 q_2^2}{k_1^2 k_2^2}, \quad \Delta y \to \infty.$$
 (14)

The double-inclusive cross section in MRK was first calculated in [36].

For numerical calculations we need a model for the unintegrated gluon distribution function φ . In spirit of the KLN model [29, 30, 31] we write

$$\varphi(x,q^2) = \frac{1}{2\pi^2} \frac{S_\perp C_F}{\alpha_s} \left(1 - e^{-Q_s^2/q^2} \right) (1-x)^4.$$
 (15)

At $e^{-1/\alpha_s} \ll x \ll 1$ and $q^2 \gg Q_s^2$ (15) and (5) yield $xG = A \frac{\alpha_s C_F}{\pi} \ln Q^2$ as required. The saturation scale is given by

$$Q_s^2 = A^{1/3} \left(\frac{x_0}{x}\right)^{\lambda},\tag{16}$$

where $x_0 = 3.04 \cdot 10^{-4}$ and $\lambda = 0.288$ are fixed by fits of the DIS data [43, 44]. The coupling constant is fixed at $\alpha_s = 0.3$.

It has been pointed out in [22] that due to $1 \to 2$ gluon splittings the double-inclusive cross section has a collinear singularity at $\hat{s} \to 0$, i.e. it is proportional to $[(\Delta y)^2 + (\Delta \phi)^2]^{-1}$. Such singularities are usually cured at the higher orders of the perturbation theory. Additional contributions to the small angle correlations arise from various soft processes including resonance decays, hadronization, HBT correlations etc. Because the small angle correlations are beyond the focus of the present paper we simply regulate it by imposing a cutoff on the minimal possible value of the invariant mass \hat{s} . This is done by redefining the amplitude as $\mathcal{A} \to \mathcal{A} \hat{s}/(\mu^2 + \hat{s})$. For each kinematic region, parameter μ is fixed in such a way as to reproduce the value of the correlation function in pp collisions at zero opening angle $\Delta \phi = 0$.

Expressions for the single and double inclusive cross sections written in this section are derived in the framework of k_T -factorization. As mentioned in Introduction, at the LLA this factorization gives the correct result for the single inclusive cross section. However, it fails for the double-inclusive cross section. The double inclusive gluon production was calculated in [17] and the double-inclusive quark-antiquark production in [18, 19, 20] both in the LLA. Unfortunately, the LLA misses many important details of the azimuthal angle dependence. On the other hand, k_T -factorization is known to give results that are in qualitative agreement with a more accurate approaches, but misses the overall normalization. Therefore, in order to correct the overall normalization of the cross sections we multiply the single inclusive cross section (4) by a constant K_1 and the double-inclusive one (7) by a different constant K_2 [7]. The correlation function C depends on both K_1 and K_2 . However, the difference $C_{\Delta} = C(\Delta \phi) - C(\Delta \phi_0)$ depends only on the ratio K_2/K_1 . We choose $\Delta \phi_0$ in such a way that $C(\Delta \phi_0)$ is the minimum of the correlation function. This is analogous to the experimental procedure of removing the pedestal [45]. The overall normalization of the correlation function K_2/K_1 – which is the only essential free parameter of our model – is fixed to reproduce the height of the correlation function in pp collisions.

Integrations over transverse momenta of the trigger and associated particles can be simplified if we recall that because the transverse momentum spectra of both single-inclusive and double-inclusive cross sections are very steep, integration over the range of momenta is approximately proportional to the value of the integrand at the smallest value of momentum. Namely, if $f(k) \propto 1/k^n$ with $n \gg 1$, we have $\int_{k_{\min}}^{k_{\max}} dk \, f(k) \approx f(k_{\min}) \, k_{\min} / (n-1)$. We absorb the unknown constant (n-1) in the overall normalization of C_{Δ} . This is the approximation that we use in our calculations.

The results of the numerical calculations are shown in Fig. 1, Fig. 2 and Fig. 3. In these figures we

observe suppression of the bak-to-back correlation in dAu as compared to the pp ones in agreement with the experimental data. In Fig. 3 we also see the depletion of the back-to-back correlation as a function of centrality. Note, that at the time of publication the precise centrality classes of the data shown in the lower row of Fig. 3 were not known.

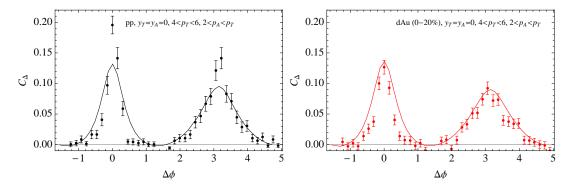


FIG. 1: Correlation function at the central rapidity. Kinematic region is $4 < p_T < 6$, $2 < p_A < p_T$ (all momenta are in GeV), $y_T = 3.1$, $y_A = 3$. Left (right) panel: minbias pp (dAu) collisions. Data from [45].

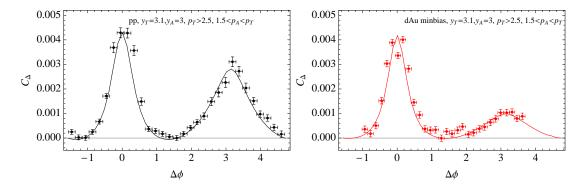


FIG. 2: Correlation function at forward rapidities. Kinematic region is $p_T > 4$, $1.5 < p_A < p_T$ (all momenta are in GeV), $y_T = 3.1$, $y_A = 3$. Left (right) panel: the minbias $p_T(dAu)$ collisions. Data from [46].

In addition to $gg \to gggg$ and $gg \to ggq\bar{q}$ processes that we took into account in this section, production of valence quark of deuteron $gq_v \to gq_vgg$ gives a sizable contribution at forward rapidities due to not very small value of x associated with deuteron ($x \approx 0.2$ for $p_T = 2$ GeV at y = 3). Contribution of this process to azimuthal correlations was analyzed in [21, 47] in the framework of the dipole model in MRK. However, the corresponding expression in k_T -factorization in QMRK is presently unknown thus preventing us from taking it into account in our calculation. In-spite of this we believe that the general structure of the correlation function as well as its centrality dependence is not strongly affected by the valence quark contribution. We plan to address this problem elsewhere.

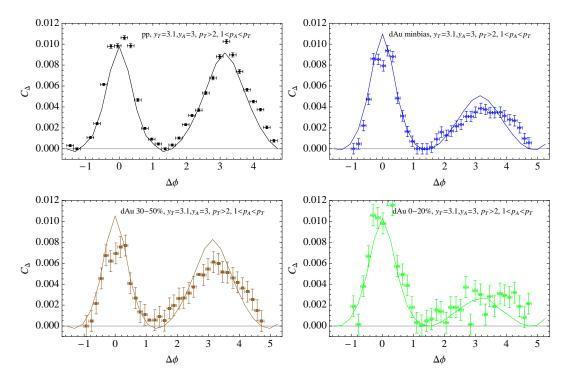


FIG. 3: Correlation function at forward rapidities. Kinematic region is $p_T > 2$, $1.5 < p_A < p_T$ (all momenta are in GeV), $y_T = 3.1$, $y_A = 3$. Upper left (right) panel: minbias pp (dAu) collisions. Lower left (right) panel: peripheral (central) dAu collisions. Note: centrality of the theoretical calculation may not coincide with the centrality of the data (the former is not yet known at the time of publication). Data from [46].

III. CORRELATIONS AT $|y_T - y_A| \gg 1$

If the trigger and associated particles are well separated in rapidity so that $|y_T - y_A| \sim 1/\alpha_s \gg 1$, we can apply the MRK approximation (14) to the double-inclusive cross section. The result then factorizes into a product of two ladder rungs each given by the real part of the LO BFKL kernel. The corresponding formula is

$$\frac{dN_{\text{corr}}}{d^2k_T \, dy_T \, d^2k_A \, dy_A} = \frac{N_c \, \alpha_s^2}{\pi^2 \, C_F \, S_\perp} \, \frac{1}{k_T^2 \, k_A^2} \, \int \, d^2q_1 \, \varphi_D(x_1, q_1^2) \, \varphi_A(x_2, (\underline{\mathbf{k}}_T + \underline{\mathbf{k}}_A - \underline{\mathbf{q}}_1)^2) \,, \tag{17}$$

where $x_{1,2}$ are defined in (8). The advantage of the MRK approximation is that it allows taking into account a possible multi-gluon production in the interval between y_T and y_A . Unfortunately, in this approximation one also looses many features of the azimuthal angle dependence that are important for description of the backward pick at intermediate Δy , see Sec. II. Thus, we are facing a dilemma: either to use formulas of Sec. II that give precise dependence on Δy but neglect evolution in the gap, or to take into account the evolution as discussed below (see (18)-(22)) but in the MRK limit $\Delta y \to \infty$. At present, there is no approach that would interpolate between these limits at intermediate Δy relevant for RHIC. Therefore, in this section we will calculate the correlation

function in two limits, compare our results with the data and try to learn which approximation is more phenomenologically important at $\Delta y = 3$.

Eq. (17) does not take into account a possible gluon emission in the rapidity interval between y_T and y_A . This is important when $|y_1 - y_2| > 1/\alpha_s$ and may be important for the experimentally measured forward-backward rapidity correlations. Evolution in between the rapidities of the produced particles can be included using the the AGK cutting rules [48] and the known properties of the BFKL equation [49] as

$$\frac{dN_{\text{corr}}}{d^{2}k_{T}\,dy_{T}\,d^{2}k_{A}\,dy_{A}} = \frac{N_{c}\,\alpha_{s}^{2}}{\pi^{2}\,C_{F}\,S_{\perp}}\,\frac{1}{k_{T}^{2}\,k_{A}^{2}}\int d^{2}q_{1}\int d^{2}q_{2}\,\varphi_{D}(x_{1},q_{1}^{2})\,\varphi_{A}(x_{2},(\underline{\mathbf{k}}_{T}+\underline{\mathbf{k}}_{A}-\underline{\mathbf{q}}_{1})^{2})
\times G(|\underline{\mathbf{q}}_{1}-\underline{\mathbf{k}}_{T}|,|\underline{\mathbf{q}}_{2}-\underline{\mathbf{k}}_{A}|,y_{T}-y_{A}),$$
(18)

where G is the Green's function of the BFKL equation [49]. It can be written as

$$G(q_1, q_2, y) = \sum_{n=0}^{\infty} 2\cos(n\,\hat{\mathbf{q}}_1 \cdot \hat{\mathbf{q}}_2) \, G_n(q_1, q_2, y) \,. \tag{19}$$

Functions G_n are given by

$$G_n(q_1, q_2, y) = \frac{1}{2\pi^2 q_1 q_2} \int_{-\infty}^{\infty} d\nu \, \left(\frac{q_1}{q_2}\right)^{2i\nu} e^{2\bar{\alpha}_s \, \chi_n(\nu) \, y} \,, \tag{20}$$

where

$$\chi_n(\nu) = \psi(1) - \text{Re}\left\{\psi[(n+1)/2 + i\nu]\right\},$$
(21)

and $\psi(\nu) = \Gamma'(z)/\Gamma(z)$. One can evaluate the ν -integral in (20) in the saddle point approximation, which is valid when $|\ln q_1/q_2| \ll \alpha_s y$. We have

$$G_n(q_1, q_2, y) \approx \frac{1}{2\pi^2 q_1 q_2} e^{2\bar{\alpha}_s \chi_n(0) y} \exp\left\{\frac{\ln^2(q_1/q_2)}{\bar{\alpha}_s y \psi_2[(n+1)/2]}\right\} \sqrt{\frac{2\pi}{-2\bar{\alpha}_s y \psi_2[(n+1)/2]}}, \quad (22)$$

with $\psi_2(\nu) = \Gamma''(z)/\Gamma(z)$. The numerical values of poly-gamma functions for n = 1, 2, 3 are listed below

$$\chi_0(0) = \ln 4, \quad \chi_1(0) = 0, \quad \chi_2(0) = -2 + \ln 4.$$
(23a)

$$\psi_2(1/2) = -14\zeta(3), \quad \psi_2(1) = -2\zeta(3), \quad \psi_2(3/2) = -14\zeta(3) + 16.$$
 (23b)

It is easily seen that G_0 has positive intercept, G_1 has zero intercept and G_2 , G_3 , etc. have negative ones. Therefore, G_0 dominates at high y. However, n=0 term does not produce any azimuthal angle dependence. It is the sub-leading n=1 term that is responsible for the azimuthal correlations at large $y_T - y_A$. Thus, we use an approximation $G \approx 2[G_0 + G_1 \cos(\hat{\mathbf{q}}_1 \cdot \hat{\mathbf{q}}_2)]$ with G_0 and G_1 given by (22). This is the same approximation that was employed in [10].

Numerical calculations are presented in Fig. 4 together with the experimental data from [50, 51]. We observe that the shape of the correlation function is better described by (7)–(13) in agreement with the observation of [8, 22] that finite Δy corrections to the MRK approximation are essential for description of azimuthal correlations. On the other hand, it seems that to explain the magnitude of depletion one also needs to include the small x evolution effects in the gap $\Delta y = y_T - y_A$. Obviously, a more accurate description requires additional theoretical investigation of the finite Δy corrections. Data from [50, 51] also shows a significant isospin effect (not displayed here) that probably originates in the valence quark contribution not taken into account in the present work. This isospin effect obscures the CGC contribution and requires a detailed analyses that we plan to do elsewhere. At LHC one can get rid of the isospin effect by considering correlations at large rapidity gaps away from the fragmentation regions.

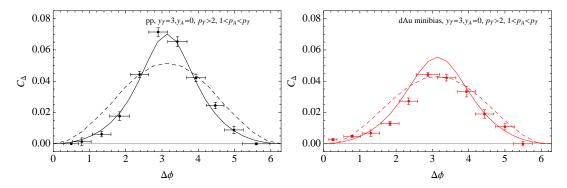


FIG. 4: Forward-backward correlations. Kinematic region is $p_T > 2$, $1 < p_A < p_T$ (all momenta are in GeV), $y_T = 3$, $y_A = 0$. Left (right) panel: minbias pp (dAu) collisions. Solid lines: calculations with (7) (exact $2 \to 4$ amplitude, no evolution between the trigger and associate particles). Dashed line: calculations with (18) (MRK approximation of $2 \to 4$ amplitude, includes evolution between the trigger and associate particles). Data from [50, 51] (forward π^0 and midrapidity h^{\pm}).

IV. CONCLUSIONS

We calculated the azimuthal correlation function in dAu collisions using the approach developed by us before [7, 8]. The results are presented in Figs. 1,2,3 and 4. We demonstrated that CGC is responsible for depletion of the back-to-back correlations in dAu collisions as compared to those in pp ones at small rapidity separations – at midrapidity and forward rapidity – and at large rapidity separations. Our results quantitatively confirm earlier arguments of [10].

Acknowledgments

I am grateful to Larry McLerran for drawing my attention to Ref. [46], encouraging writing this paper and reading its draft version. I would like to thank him, Genya Levin and Cyrille Marquet for useful discussions. This work was supported in part by the U.S. Department of Energy under Grant No. DE-FG02-87ER40371. I thank RIKEN, BNL, and the U.S. Department of Energy (Contract No. DE-AC02-98CH10886) for providing facilities essential for the completion of this work.

- [1] L. V. Gribov, E. M. Levin and M. G. Ryskin, Phys. Rep. 100 (1983) 1.
- [2] A. H. Mueller and J. Qiu, Nucl. Phys. **B 268** (1986) 427.
- L. D. McLerran and R. Venugopalan, Phys. Rev. D 49, 2233 (1994) [arXiv:hep-ph/9309289], Phys. Rev. D 49, 3352 (1994) [arXiv:hep-ph/9311205], Phys. Rev. D 50, 2225 (1994) [arXiv:hep-ph/9402335], Phys. Rev. D 59, 094002 (1999) [arXiv:hep-ph/9809427].
- [4] J. Jalilian-Marian, A. Kovner, A. Leonidov and H. Weigert, Phys. Rev. **D59** (1999) 014014 [arXiv:hep-ph/9706377]; Nucl. Phys. **B504** (1997) 415 [arXiv:hep-ph/9701284].
- [5] E. Iancu, A. Leonidov and L. D. McLerran, Phys. Lett. B510 (2001) 133 [arXiv:hep-ph/0102009];
 Nucl. Phys. A692 (2001) 583 [arXiv:hep-ph/0011241].
- [6] M. Gyulassy and L. McLerran, Nucl. Phys. A 750, 30 (2005) [arXiv:nucl-th/0405013].
- [7] Y. V. Kovchegov and K. L. Tuchin, Nucl. Phys. A 708, 413 (2002) [arXiv:hep-ph/0203213].
- [8] Y. V. Kovchegov and K. L. Tuchin, Nucl. Phys. A 717, 249 (2003) [arXiv:nucl-th/0207037].
- [9] A. H. Tang [STAR Collaboration], J. Phys. G 30, S1235 (2004) [arXiv:nucl-ex/0403018].
- [10] D. Kharzeev, E. Levin and L. McLerran, Nucl. Phys. A 748, 627 (2005) [arXiv:hep-ph/0403271].
- [11] Y. V. Kovchegov and A. H. Mueller, Nucl. Phys. B **529**, 451 (1998) [arXiv:hep-ph/9802440].
- [12] E. Levin and K. Tuchin, Nucl. Phys. B 573, 833 (2000) [arXiv:hep-ph/9908317].
- [13] D. Kharzeev, Y. V. Kovchegov and K. Tuchin, Phys. Lett. B 599, 23 (2004) [arXiv:hep-ph/0405045].
- [14] J. L. Albacete, N. Armesto, A. Kovner, C. A. Salgado and U. A. Wiedemann, Phys. Rev. Lett. 92, 082001 (2004) [arXiv:hep-ph/0307179].
- [15] D. Kharzeev, Y. V. Kovchegov and K. Tuchin, Phys. Rev. D 68, 094013 (2003) [arXiv:hep-ph/0307037].
- [16] A. H. Mueller, Nucl. Phys. B 335, 115 (1990); Nucl. Phys. B 415, 373 (1994); A. H. Mueller and
 B. Patel, Nucl. Phys. B 425, 471 (1994) [arXiv:hep-ph/9403256];
- [17] J. Jalilian-Marian and Y. V. Kovchegov, Phys. Rev. D 70, 114017 (2004) [Erratum-ibid. D 71, 079901 (2005)] [arXiv:hep-ph/0405266].
- [18] K. Tuchin, Phys. Lett. B **593**, 66 (2004) [arXiv:hep-ph/0401022].
- [19] J. P. Blaizot, F. Gelis and R. Venugopalan, Nucl. Phys. A 743, 57 (2004) [arXiv:hep-ph/0402257].
- [20] Y. V. Kovchegov and K. Tuchin, Phys. Rev. D 74, 054014 (2006) [arXiv:hep-ph/0603055].

- [21] C. Marquet, Nucl. Phys. A **796**, 41 (2007) [arXiv:0708.0231 [hep-ph]].
- [22] A. Leonidov and D. Ostrovsky, Phys. Rev. D **62**, 094009 (2000) [arXiv:hep-ph/9905496].
- [23] J. Bartels, A. Sabio Vera and F. Schwennsen, JHEP **0611**, 051 (2006) [arXiv:hep-ph/0608154].
- [24] E. M. Levin, M. G. Ryskin, Y. M. Shabelski and A. G. Shuvaev, Sov. J. Nucl. Phys. 53, 657 (1991)
 [Yad. Fiz. 53, 1059 (1991)].
- [25] S. Catani, M. Ciafaloni and F. Hautmann, Nucl. Phys. B **366**, 135 (1991).
- [26] J. C. Collins and R. K. Ellis, Nucl. Phys. B **360**, 3 (1991).
- [27] Y. V. Kovchegov and K. Tuchin, Phys. Rev. D 65, 074026 (2002) [arXiv:hep-ph/0111362].
- [28] H. Fujii, F. Gelis and R. Venugopalan, Phys. Rev. Lett. 95, 162002 (2005) [arXiv:hep-ph/0504047].
- [29] D. Kharzeev and M. Nardi, Phys. Lett. B 507, 121 (2001) [arXiv:nucl-th/0012025].
- [30] D. Kharzeev, E. Levin and M. Nardi, Phys. Rev. C 71, 054903 (2005) [arXiv:hep-ph/0111315].
- [31] D. Kharzeev and E. Levin, Phys. Lett. B **523**, 79 (2001) [arXiv:nucl-th/0108006].
- [32] A. Dumitru, F. Gelis, L. McLerran and R. Venugopalan, Nucl. Phys. A 810, 91 (2008) [arXiv:0804.3858 [hep-ph]].
- [33] F. Gelis, T. Lappi and R. Venugopalan, Phys. Rev. D 78, 054020 (2008) [arXiv:0807.1306 [hep-ph]].
- [34] F. Gelis, T. Lappi and R. Venugopalan, Phys. Rev. D 79, 094017 (2009) [arXiv:0810.4829 [hep-ph]].
- [35] K. Dusling, F. Gelis, T. Lappi and R. Venugopalan, arXiv:0911.2720 [hep-ph].
- [36] E. M. Levin and M. G. Ryskin, Yad. Fiz. 21, 1072 (1975).
- [37] E. Laenen and E. Levin, Ann. Rev. Nucl. Part. Sci. 44, 199 (1994).
- [38] Y. V. Kovchegov and D. H. Rischke, Phys. Rev. C 56, 1084 (1997) [arXiv:hep-ph/9704201].
- [39] M. Gyulassy and L. D. McLerran, Phys. Rev. C 56, 2219 (1997) [arXiv:nucl-th/9704034].
- [40] M. A. Braun, arXiv:hep-ph/0010041.
- [41] M. A. Braun, arXiv:hep-ph/0101070.
- [42] J. P. Blaizot, F. Gelis and R. Venugopalan, Nucl. Phys. A 743, 13 (2004) [arXiv:hep-ph/0402256].
- [43] K. J. Golec-Biernat and M. Wusthoff, Phys. Rev. D 60, 114023 (1999) [arXiv:hep-ph/9903358].
- [44] K. J. Golec-Biernat and M. Wusthoff, Phys. Rev. D 59, 014017 (1999) [arXiv:hep-ph/9807513].
- [45] J. Adams et al. [STAR Collaboration], Phys. Rev. Lett. 91, 072304 (2003) [arXiv:nucl-ex/0306024].
- [46] A. Gordon (for the STAR Collaboration), Presentation at the 3rd Joint Meeting of APS Division of Nuclear Physics and Physical Society of Japan, Hawaii, October 13-17, 2009.
- [47] N. N. Nikolaev, W. Schafer, B. G. Zakharov and V. R. Zoller, Phys. Rev. D 72, 034033 (2005) [arXiv:hep-ph/0504057].
- [48] V. A. Abramovsky, V. N. Gribov and O. V. Kancheli, Yad. Fiz. 18, 595 (1973) [Sov. J. Nucl. Phys. 18, 308 (1974)].
- [49] E.A. Kuraev, L.N. Lipatov and V.S. Fadin, Sov. Phys. JETP 45, 199 (1977); Ya.Ya. Balitsky and L.N. Lipatov, Sov. J. Nucl. Phys. 28, 22 (1978).
- [50] J. Adams et al. [STAR Collaboration], Phys. Rev. Lett. 97, 152302 (2006) [arXiv:nucl-ex/0602011].
- [51] E. Braidot [STAR collaboration], Nucl. Phys. A 830, 603C (2009) [arXiv:0907.3473 [nucl-ex]].