# Small deformations of extreme Kerr black hole initial data

Sergio Dain<sup>1,2</sup> and María E. Gabach Clément<sup>1</sup>

<sup>1</sup>Facultad de Matemática, Astronomía y Física, FaMAF, Universidad Nacional de Córdoba, Instituto de Física Enrique Gaviola, IFEG, CONICET, Ciudad Universitaria, (5000) Córdoba, Argentina. <sup>2</sup>Max Planck Institute for Gravitational Physics, (Albert Einstein Institute), Am Mühlenberg 1, D-14476 Potsdam Germany.

October 31, 2018

#### Abstract

We prove the existence of a family of initial data for Einstein equations which represent small deformations of the extreme Kerr black hole initial data. The data in this family have the same asymptotic geometry as extreme Kerr. In particular, the deformations preserve the angular momentum and the area of the cylindrical end.

#### 1 Introduction

Black holes are one of the most spectacular predictions of General Relativity. There is growing experimental evidences that indicate that black holes do indeed exists in nature. Among the most impressive ones are the evidences for the existence of a supermassive black hole in the center of our galaxy (see the review article [31]).

In vacuum, the only stationary black hole is expected to be the Kerr black hole, characterized by the mass m and the angular momentum J (see [11] and reference therein for updated results on this problem). The Kerr black hole satisfies the inequality  $m \geq \sqrt{|J|}$ . The limit case  $m = \sqrt{|J|}$  is called the extreme black hole. It represents the

stationary black hole with maximum amount of angular momentum per mass unit. The extreme limit  $\sqrt{|J|} \to m$  is singular because the geometry of the spacetime changes at the limit. This is somehow to be expected since the extreme case is the borderline between a black hole and a spacetime with a naked singularity (i.e. the Kerr solution with  $0 < m < \sqrt{|J|}$ .)

There exists relevant reasons to study extreme black holes. The first one is that there is good experimental evidences for the existence of nearly extreme black holes in the universe (see [29] for experimental evidences of a black hole with  $J/m^2 > 0.98$ ). Then, it is important to understand the dynamics of black holes near the extreme limit. The second reason is less clear but, we believe, equally important. As often happens in physical theories, solutions that arise as asymptotic limits are simpler than other solutions and they provide useful insight into the theory. In the set of solutions of Einstein equation, extreme black holes represent a kind of barrier that divide black holes and naked singularities. From the pure classical point of view, there are evidences that extreme black holes have some special properties that make them simpler than non-extreme ones (see the discussion in [18]). Also, from a completely different perspective, namely holographic dualities, particular features of extreme black holes play an important role (see [4] [24], see also the review article [3]). It appears that extreme black holes have a deep mathematical structure that it is still uncover.

Finally, there is a third reason to study extreme black holes. In the study of extreme black hole initial conditions (which is the subject of this article), a particular kind of geometry appears: geometries with cylindrical ends. This geometries have provided to be very useful in the numerical computations of black holes collisions (they are called 'trumpet' initial conditions in this context, see [25] [26] [27]).

As a first step to understand the dynamics near an extreme Kerr black hole, in this article we study small deformation of the extreme Kerr black hole initial conditions. We prove the existence of a family of initial data that are close to extreme Kerr initial data. In particular, the asymptotic geometry of these initial data is the same as the extreme Kerr geometry. These data are, generically, non-stationary. It is important to emphasize that the existence of these initial conditions it is a priori by no means obvious due to the character of the extreme Kerr geometry.

The paper is organized as follows. We begin in section 2 with a review of some of the main properties of the extreme Kerr black hole. Then we state our main result avoiding technical details. We also discuss how the cylindrical geometry is preserved along the evolution. In section 3 we state our main theorem in a precise form and prove

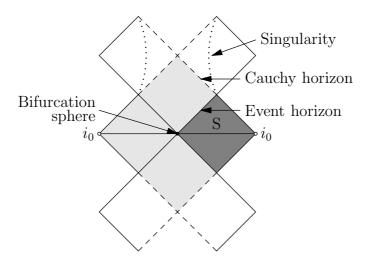


Figure 1: Conformal diagram of the Kerr black hole in the non-extreme case.

it. We conclude the article with a discussion of some relevant open problems in section 4. Finally, we have included three appendices. In appendix A we prove a decay property of the Sobolev spaces used in our proof. In appendix B we prove a property of the extreme Kerr initial data that plays a central role in the proof. Appendix C is brief summary of the implicit function theorem, which is the central analytical tool used in the proof.

#### 2 Main Result

Consider the Kerr black hole with mass m and angular momentum J. In the non-extreme case (i.e.  $m > \sqrt{|J|}$ ) the maximal analytical extension of the metric has the well known global structure shown in figure 1 (see [6][7] and also [8]). Take the spacelike surface S drawn in this figure. This surface runs from one spacelike infinity (denoted by  $i_0$ ) to the other. The topology of this surface is  $S = \mathbb{S}^2 \times \mathbb{R}$ . The triple  $(S, h_{ij}, K_{ij})$ , where  $h_{ij}$  is the induced intrinsic metric on S and  $K_{ij}$  is the second fundamental form of S, constitute an initial data set for Einstein equations. That is, they are solutions of the constraint equations

$$D_j K^{ij} - D^i K = 0, (1)$$

$$R - K_{ij}K^{ij} + K^2 = 0, (2)$$

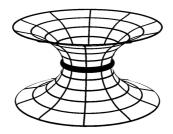


Figure 2: The initial data for the non-extreme case. The dark circle in the middle represents the minimal surface.

where D and R are the Levi-Civita connection and the Ricci scalar associated with  $h_{ij}$ , and  $K = K_{ij}h^{ij}$ . In these equations the indices are moved with the metric  $h_{ij}$  and its inverse  $h^{ij}$ .

The Riemannian manifold  $(S, h_{ij})$  has two asymptotically flat ends (see figure 2). This asymptotic geometry is identical to the analogous slice of Kruskal extension for Schwarzschild black hole. The surface S in figure 1 corresponds to a slice t=0 of the Boyer-Lindquist coordinates  $(t, \tilde{r}, \theta, \phi)$  in Kerr metric (see the appendix B). It intersects the bifurcation sphere (denoted by a dark dot in figure 1 and by a dark circle in figure 2). The slice is isometric across this sphere. The bifurcation sphere on the slice is both a minimal surface and an apparent horizon. In these coordinates, spacelike infinity  $i_0$  is represented by the limit  $\tilde{r} \to \infty$ . The intrinsic metric and the second fundamental form satisfy the standard asymptotically flat fall-off conditions

$$h_{ij} = \delta_{ij} + O(\tilde{r}^{-1}), \quad K_{ij} = O(\tilde{r}^{-3}), \text{ as } \tilde{r} \to \infty,$$
 (3)

where  $\delta_{ij}$  is the flat metric. The strong fall-off behavior of the second fundamental form implies that the linear momentum of the initial data vanishes. The angular momentum is contained in the term  $O(r^{-3})$  of  $K_{ij}$ .

The maximal development of the initial data set  $(S, h_{ij}, K_{ij})$  is shown in light gray in figure 1. This region does not cover the whole analytical extension (as in the case of Schwarzschild's), it has a smooth boundary in the spacetime. This boundary is known as Cauchy horizon. In dark gray the domain of outer communications is shown, which is bounded by the black hole event horizon.

In the extreme case  $m = \sqrt{|J|}$  the global structure of the spacetime changes. The maximal analytical extension is shown in figure 3. The spacelike surface S has the same topology  $\mathbb{S}^2 \times \mathbb{R}$  as in the nonextreme case, however, the asymptotic geometry of the Riemannian manifold  $(S, h_{ij})$  is different. It has one asymptotically flat end and

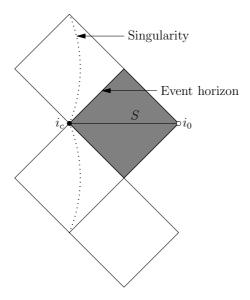


Figure 3: Conformal diagram for the extreme Kerr black hole. The cylindrical end is denoted by  $i_c$ .



Figure 4: The initial data for the extreme Kerr black hole.

one cylindrical end, see figure 4. The cylindrical end asymptotically approaches the event horizon. Contrary to the asymptotically flat case, this end is in the strong field region of the spacetime. Note that  $(S,h_{ij})$  is a complete Riemannian manifold without boundary which lies completely in the black hole exterior region. Let us take a closer look at the structure of the cylindrical end. In isotropic coordinates  $(r,\theta,\phi)$ , with  $r:=\tilde{r}-m$  (see appendix B), the induced metric on S has the form

$$h_{ij}^0 = \Phi_0^4 \tilde{h}_{ij}^0, \qquad \tilde{h}^0 = e^{2q_0} (dr^2 + r^2 d\theta^2) + r^2 \sin^2 \theta d\phi^2,$$
 (4)

where  $\Phi_0$  and  $q_0$  are given by equation (95) in appendix B. The extrinsic curvature is given by

$$K_{ij}^{0} = \frac{2}{\eta} S_{(i} \eta_{j)}, \quad S_{i} = \frac{1}{\eta} \epsilon_{ijk} \eta^{j} \partial^{k} \omega_{0}, \tag{5}$$

where  $\eta^i$  is the axial Killing vector,  $\eta$  the square of its norm (see equation (91)),  $\epsilon_{ijk}$  denotes the volume element with respect to the metric  $h_{ij}$  and  $\omega_0$  is given by (96). The advantage of this particular form of writing  $K^0_{ij}$  is that it is easy to check from (5) that  $K^0_{ij}$  satisfies the momentum constraint (1). We will discuss and use this fact in section 3. In particular, we have that  $K^0_{ij}$  is trace-free

$$K^0 = 0. (6)$$

That is, these initial data are maximal surfaces.

In isotropic coordinates, the asymptotically flat end is given by the limit  $r \to \infty$  and the cylindrical end by the limit  $r \to 0$ . The radial coordinate r is a good coordinate in the asymptotically flat end since the metric and the extrinsic curvature take the asymptotic form (3).

On the other hand, in the limit  $r \to 0$  the conformal factor  $\Phi_0$  blows up. This is, however, just a coordinate problem. To see this, let  $s = -\ln r$ , then the cylindrical end corresponds to  $s \to \infty$ , and the metric has the form

$$h^{0} = (\sqrt{r}\Phi_{0})^{4} \left(e^{2q_{0}}(ds^{2} + d\theta^{2}) + \sin^{2}\theta d\phi^{2}\right). \tag{7}$$

The functions  $\sqrt{r}\Phi_0$  and  $q_0$  are smooth and uniformly bounded in the whole range  $-\infty < s < \infty$  (see lemma B.2). In particular, the Riemannian manifold  $(S,h_{ij}^0)$  has bounded curvature.

It is interesting to note (although we will not make use of it) that the metric (7) and the second fundamental form (5) have a well defined limit  $s \to \infty$  as initial data. Namely

$$h^0 = m^2 (1 + \cos^2 \theta) \left( ds^2 + d\theta^2 \right) + \frac{4m^2 \sin^2 \theta}{(1 + \cos^2 \theta)} d\phi^2, \text{ as } s \to \infty,$$
 (8)

where we have used the limits (99)–(100). The extrinsic curvature  $K_0^{ij}$  has the form (5) where  $\omega_0$  is replaced by its limiting value (101) and all the other quantities are computed with respect to the metric (8). These are in fact solutions of the constraint equations (1)–(2). They isolate the cylindrical geometry cutting off the asymptotically flat end. In particular, the metric (8) has non-negative Ricci scalar, given by the limit (102) and it has another symmetry, namely translations in s. These limit initial data are slices t = constant of the four dimensional vacuum geometry described in [4], known as the the near-horizon extreme Kerr. This geometry has also been studied in [8] (see eq. (5.63) in that reference).

A relevant parameter for extreme black hole data is the area of the cylindrical end. Consider the area A(r) of the surfaces r = constant of the metric (4). In the limit  $r \to 0$  we have

$$A_0 = \lim_{r \to 0} A(r) = 8\pi m^2. \tag{9}$$

For extreme Kerr, this corresponds to the area of the black hole event horizon. Finally, for completeness, let us mention that the ergoregion on S is given in these coordinates by

$$0 < r < m\sin\theta. \tag{10}$$

We have described a particular class of initial data sets for the extreme Kerr black hole which run from  $i_c$  to  $i_0$ . There exist similar initial data sets in Reissner-Nordström and Kerr-Newman black hole. Remarkably enough, for a Schwarzschild black hole there also exist initial data that having the same asymptotic geometry (see [26] and references therein). All these examples are stationary. Moreover, all these data arise as a singular limit in which the geometry changes. The first numerical evidence for the existence of non-stationary cylindrical data with a similar structure as the one described above was given in [21] and the first analytical proof was provided in [20], [23]. These data are also obtained as a singular limit from non-extreme data. The point we want to address to in this article is the following: given extreme Kerr initial data, does there exist a neighborhood of similar data? The following theorem, which constitutes the main result of this article, gives an affirmative answer to this question.

**Theorem 2.1.** Let  $(S, h_{ij}^0, K_{ij}^0)$  be the extreme Kerr data set described above with angular momentum J and mass  $m = \sqrt{|J|}$ . Then there is a small  $\lambda_0 > 0$  such that for  $-\lambda_0 < \lambda < \lambda_0$  there exists a family of initial data sets  $(S, h_{ij}(\lambda), K_{ij}(\lambda))$  (i.e., solutions of the constraints on S) with the following properties:

- (i) We have  $h_{ij}(0) = h_{ij}^0$  and  $K_{ij}(0) = K_{ij}^0$ . The family is differentiable in  $\lambda$  and it is close to extreme Kerr with respect to an appropriate norm which involves two derivatives of the metric.
- (ii) The data has the same asymptotic geometry as the extreme Kerr initial data set. The angular momentum and the area of the cylindrical end in the family do not depend on  $\lambda$ , they have the same value as in  $(S, h_{ij}^0, K_{ij}^0)$ , namely J and  $8\pi |J|$  respectively.
- (iii) The data are axially symmetric and maximal (i.e.  $K(\lambda) = 0$ ).

In section 3 we provide a more precise version of this theorem (theorem 3.1). Let us discuss here other relevant properties of the initial data family  $(S, h_{ij}(\lambda), K_{ij}(\lambda))$ .

We mention that the angular momentum of the family remains constant, the total mass however is not. As a consequence of the general theorems [19] [10] we have the following inequality for all  $\lambda$ 

$$m(\lambda) \ge \sqrt{|J|},$$
 (11)

with equality only for  $\lambda = 0$  (i.e. for extreme Kerr). This family realizes the local minimum behavior of extreme Kerr studied in [15].

Inequality (11) allows us to define the following positive quantity

$$E(\lambda) = m(\lambda) - \sqrt{|J|}. (12)$$

The energy E provides (if we assume cosmic censorship) an upper bound for the total amount of radiation emitted by the system at null infinity for these initial data (see the discussion in [18]).

Let us consider now some aspects of the evolution of these data. In the asymptotically flat case, it is well know that the asymptotic behavior (3) is preserved by evolution if we impose appropriate fall off conditions for the lapse and shift. This is of course important, since it is related to conservation of total mass in the spacetime. The natural question is whether this kind of persistence under evolution also holds for the cylindrical asymptote. To study this question we need non-stationary data as the ones constructed here.

Let us consider a member of the family for some  $\lambda \neq 0$  (we will suppress the  $\lambda$  in the notation in the following). Take a short period of time t, then we have

$$h_{ij}(t) \approx h_{ij}(0) + \dot{h}_{ij}(0)t.$$
 (13)

$$K_{ij}(t) \approx K_{ij}(0) + \dot{K}_{ij}t, \tag{14}$$

where dot denotes time derivative. The time derivatives  $\dot{h}_{ij}$ ,  $\dot{K}_{ij}$  can be computed using the evolution equations

$$\dot{h}_{ij} = 2\alpha K_{ij} + \mathcal{L}_{\beta} h_{ij},\tag{15}$$

$$\dot{K}_{ij} = \nabla_i \nabla_j \alpha + \mathcal{L}_{\beta} K_{ij} + \alpha (2K_i^k K_{jk} - KK_{ij} - R_{ij}), \qquad (16)$$

where  $\alpha$  and  $\beta^i$  are the lapse and shift of the foliation,  $\mathcal{L}$  denotes the Lie derivative and  $R_{ij}$  is the Ricci tensor of  $h_{ij}$ . If we want to preserve the cylindrical geometry under the evolution, we must have

$$\lim_{s \to \infty} \dot{h}_{ij} = 0, \quad \lim_{s \to \infty} \dot{K}_{ij} = 0. \tag{17}$$

From equations (15)–(16) we deduce the following conditions for the lapse

$$\lim_{s \to \infty} \alpha = \lim_{s \to \infty} \partial \alpha = \lim_{s \to \infty} \partial^2 \alpha = 0.$$
 (18)

and the shift

$$\lim_{s \to \infty} \beta^i = \lim_{s \to \infty} \partial \beta^i = 0, \tag{19}$$

where  $\partial$  denotes partial derivatives with respect to the space coordinates. Note that for the particular Boyer-Lindquist foliation in extreme Kerr these requirements are satisfied (see equations (97)–(98)

in appendix B). Conditions (18) and (19) are analogous to the asymptotically flat conditions for lapse and shift.

In this article, we have assumed vacuum for simplicity. We expect that an analogous result as theorem (4) holds for the Kerr-Newman extreme black hole. In that case, inequality (11) should be replaced by it generalized charged version recently proved in [12], [13].

#### 3 Proof of Main Result

A particular feature of axial symmetry is that it allows one to reduce the constraint equations (1)–(2) to just one scalar equation for a conformal factor (the so called Lichnerowicz equation). This procedure is well known (see, for example, [19] and reference therein). Let us briefly review it. Consider the metric

$$\tilde{h}_{ij} = e^{-2q}(dr^2 + r^2d\theta^2) + r^2\sin^2\theta \,d\varphi^2,\tag{20}$$

where  $q = q(r, \theta)$  is an arbitrary function. This metric will be used as a conformal background for the physical metric  $h_{ij}$ . We first discuss how to construct solutions of the momentum constraint (1) from an arbitrary axially symmetric potential  $\omega(r, \theta)$ . Consider the following tensor

$$\tilde{K}^{ij} = \frac{2}{\rho^2} \tilde{S}^{(i} \eta^{j)}, \tag{21}$$

where

$$\tilde{S}^i = \frac{1}{2\rho^2} \tilde{\epsilon}^{ijk} \eta_j \partial_k \omega, \tag{22}$$

and  $\tilde{\epsilon}_{ijk}$  denotes the volume element with respect to  $\tilde{h}_{ij}$ ,  $\tilde{D}$  is the connexion with respect to  $\tilde{h}_{ij}$  and  $\rho = r \sin \theta$  is the cylindrical radius. The indices on tilde quantities are moved with  $\tilde{h}_{ij}$  and its inverse  $\tilde{h}^{ij}$ . The tensor  $\tilde{K}^{ij}$  is symmetric, trace free, and satisfies the following equation (see, for example, the appendix in [14])

$$\tilde{D}_i \tilde{K}^{ij} = 0, (23)$$

for arbitrary q and  $\omega$ . Equation (23) essentially solves (up to a conformal factor) the momentum constraint (1). Assume that we have a solution  $\Phi$  of Lichnerowicz equation

$$\Delta_{\tilde{h}}\Phi - \frac{\tilde{R}}{8}\Phi = -\frac{\tilde{K}_{ij}\tilde{K}^{ij}}{8\Phi^7},\tag{24}$$

where  $\Delta_{\tilde{h}}$  is the Laplacian with respect to  $\tilde{h}_{ij}$  and  $\tilde{R}$  is the Ricci scalar of  $\tilde{h}_{ij}$ . Consider the rescaling

$$h_{ij} = \Phi^4 \tilde{h}^{ij}, \quad K_{ij} = \Phi^{-2} \tilde{K}_{ij}.$$
 (25)

Then, as a consequence of (23) the pair  $(h_{ij}, K_{ij})$  satisfies the constraints (1)–(2). That is, the problem reduces to solving equation (24). This equation can be written in the following remarkably simple form in axial symmetry

$$\Delta \Phi = -\frac{(\partial \omega)^2}{16\rho^4 \Phi^7} - \frac{\Delta_2 q}{4} \Phi, \tag{26}$$

where,  $\Delta$  and  $\Delta_2$  are flat Laplace operators in three and two dimensions respectively (see (103)). In particular, extreme Kerr initial data satisfies this equation, namely

$$\Delta\Phi_0 = -\frac{(\partial\omega_0)^2}{16\rho^4\Phi_0^7} - \frac{\Delta_2 q_0}{4}\Phi_0. \tag{27}$$

The idea is to perturb equation (26) around the extreme Kerr solution by taking

$$q_0 + \lambda q, \quad \omega_0 + \lambda \omega,$$
 (28)

for some fixed functions q and  $\omega$  and small  $\lambda$ , and then to find a solution u defined by

$$\Phi = \Phi_0 + u. \tag{29}$$

Inserting (28) and (29) in equation (26) and using (27) we obtain our final equation

$$G(\lambda, u) = 0, (30)$$

where we have defined

$$G(\lambda, u) = \Delta u + \frac{(\partial w_0 + \lambda \partial w)^2}{16\rho^4 (\Phi_0 + u)^7} - \frac{\partial w_0^2}{16\rho^4 \Phi_0^7} + \lambda \frac{\Delta_2 q}{4} (\Phi_0 + u) + \frac{\Delta_2 q_0}{4} u.$$
(31)

Then, theorem 2.1 is a direct consequence of the following existence theorem for equation (30).

**Theorem 3.1.** Let  $w \in C_0^{\infty}(\mathbb{R}^3 \setminus \Gamma)$  and  $q \in C_0^{\infty}(\mathbb{R}^3 \setminus \{0\})$ . Then, there is  $\lambda_0 > 0$  such that for all  $\lambda \in (-\lambda_0, \lambda_0)$  there exists a solution  $u(\lambda) \in H_{-1/2}^{'2}$  of equation (30). The solution  $u(\lambda)$  is continuously differentiable in  $\lambda$  and it satisfies  $\Phi_0 + u(\lambda) > 0$ . Moreover, for small  $\lambda$  and small u (in the norm  $H_{-1/2}^{'2}$ ) the solution  $u(\lambda)$  is the unique solution of equation (30).

We have used the following notation:  $\Gamma$  denotes the axis  $\rho=0$ ,  $C_0^\infty(\Omega)$  are smooth functions with compact support in  $\Omega$  and  $H_{-1/2}^{'2}$  denotes the Sobolev weighted spaces defined in appendix A.

The fact  $\omega$  vanishes at the axis implies that the angular momentum remains fixed for the whole family (see the discussion in [19]). Also, using lemma A.1, from  $u \in H'^2_{-1/2}$  it follows that the perturbation u does not change the area of the cylindrical end at r = 0.

*Proof.* The proof uses the Implicit Function Theorem (see theorem C.1 in appendix C, in the rest of the proof we will follow the notation introduced in that theorem) for the map G defined in equation (31). The proof is divided in two steps.

In the first step, we find the appropriate Banach spaces X, Y and Z required by theorem C.1, together with the neighborhoods  $U \subset X$ and  $V \subset Y$ , such that  $G: V \times U \to Z$  defines a  $C^1$  map. The delicate part of this step is to take into account in the definition of the Banach spaces the fall off behavior at infinity and the singular behavior at the origin of the background functions  $\Phi_0$ ,  $q_0$  and  $\omega_0$ . In particular, it is clear from the equation that we can not expect the solution u to be regular at the origin, and hence standard Sobolev spaces are not appropriate. Also, the presence of the singular background functions  $\Phi_0$ ,  $q_0$  and  $\omega_0$  in the map G prevents one from using standard theorems (for example the chain rule in Sobolev spaces) to prove that G is  $C^1$ . We need to explicitly compute the functional partial derivatives from their very definition as a limit. This makes this part of the proof laborious. The asymptotic behavior of the background Kerr's functions is typical of any data with one asymptotically flat end and one cylindrical end and that is the main ingredient needed in this step.

In the second step, we prove that the derivative  $D_2G(0,0)$  is an isomorphism between Y and Z. In this part we use very specific properties of extreme Kerr initial data (namely, lemma B.1) which are not valid for generic cylindrical data. See the comment after the proof of lemma B.1. This step represents the key part of the proof.

Step 1. To handle both the fall off behavior at infinity and the singular behavior at the origin of the functions  $\Phi_0$ ,  $q_0$  and  $\omega_0$  we will make use of weighted Sobolev spaces defined in appendix A. We choose  $X = \mathbb{R}$ ,  $Y = H'^2_{-1/2}$  and  $Z = L'^2_{-5/2}$ . We also choose  $U = \mathbb{R}$ . It is clear that the map G is only defined when  $\Phi_0 + u > 0$ . Hence, we need to find an appropriate neighborhood V of 0 in the Banach space Y such that this condition is satisfied. Let us consider V given by the open ball

$$||u||_{H_{-1/2}^{\prime 2}} < \xi, \tag{32}$$

where the constant  $\xi$  is computed as follows. From lemma A.1 we have that for  $u \in V$ 

$$\sqrt{r}|u| \le C_0 \xi,\tag{33}$$

where the constant  $C_0$  is a Sobolev constant independent of u. By lemma B.2 we have

$$\sqrt{r}\Phi_0 \ge \sqrt{m}.\tag{34}$$

Then, if we choose  $\xi$  such that

$$\frac{\sqrt{m}}{C_0} > \xi > 0,\tag{35}$$

we have that for all  $u \in V$ 

$$\sqrt{r}(\Phi_0 + u) \ge \sqrt{m} - C_0 \xi > 0.$$
 (36)

The constant  $\xi$  will remain fixed for the rest of the proof.

We first prove that  $G: \mathbb{R} \times V \to L_{-5/2}^{'2}$  is well defined as a map. That is, we need to check that for  $\lambda \in \mathbb{R}$  and  $u \in V$  we obtain  $G(\lambda, u) \in L_{-5/2}^{'2}$ . Let us compute the norm  $L_{-5/2}^{'2}$  of  $G(\lambda, u)$ . Using the definition (31) and the triangle inequality we get

$$||G(\lambda, u)||_{L_{-5/2}^{\prime 2}} \leq ||\Delta u||_{L_{-5/2}^{\prime 2}} + \left| \frac{\lambda \partial \omega \left( 2\partial \omega_{0} + \lambda \partial \omega \right)}{16\rho^{4} (\Phi_{0} + u)^{7}} \right||_{L_{-5/2}^{\prime 2}} + \frac{\lambda}{4} ||(\Phi_{0} + u)\Delta_{2}q||_{L_{-5/2}^{\prime 2}} + \left| \frac{(\partial \omega_{0})^{2}}{16\rho^{4}} \left[ \frac{1}{(\Phi_{0} + u)^{7}} - \frac{1}{\Phi_{0}^{7}} \right] \right||_{L_{-5/2}^{\prime 2}} + \frac{1}{4} ||u\Delta_{2}q_{0}||_{L_{-5/2}^{\prime 2}}.$$
(37)

From the definition of the  $H'^2_{-1/2}$ -norm it is clear that the first term in the right-hand side of (37) is bounded. For the second and third terms we use the hypothesis that  $\omega$  has compact support outside the axis and q compact support outside the origin together with the lower bound (36) to conclude that these terms are also bounded. The delicate terms are the last two.

For the fourth term we proceed as follows. Using the following elementary identity for real numbers a and b

$$\frac{1}{a^p} - \frac{1}{b^p} = (b - a) \sum_{i=0}^{p-1} a^{i-p} b^{-1-i}.$$
 (38)

we find that

$$r^{-4} \left( \frac{1}{\Phi_0^7} - \frac{1}{(\Phi_0 + u)^7} \right) = uH, \tag{39}$$

where H is given by

$$H = \sum_{i=0}^{6} (\sqrt{r}(\Phi_0 + u))^{i-7} (\sqrt{r}\Phi_0)^{-1-i}.$$
 (40)

Using inequalities (34) and (36) we obtain

$$H \le C,\tag{41}$$

where the constant C depends only on the mass parameter m of the background extreme Kerr solution. In the following we will generically denote by C constants depending at most on m. Then, we have

$$\left\| \frac{(\partial \omega_0)^2}{\rho^4} \left[ \frac{1}{(\Phi_0 + u)^7} - \frac{1}{\Phi_0^7} \right] \right\|_{L_{-5/2}^{\prime 2}} \le \left\| \frac{C}{r^6} (r^4 u H) \right\|_{L_{-5/2}^{\prime 2}} \tag{42}$$

$$= C \|u\|_{L_{-1/2}'^2} \le C \|u\|_{H_{-1/2}'^2} \,. \eqno(43)$$

Where we have used the bound (109) in Lemma B.2 to bound the factor with  $\omega_0$  in the first inequality in (42). The last inequality in (42) comes from the definition of the weighted Sobolev space  $H_{-1/2}^{\prime 2}$ .

For the fifth term, which involves  $q_0$ , we use the bound (110) in lemma B.2, to find

$$\|u\Delta_2 q_0\|_{L_{-5/2}^{\prime 2}} \le C \left\| \frac{u}{r^2} \right\|_{L_{-5/2}^{\prime 2}} = C \|u\|_{L_{-1/2}^{\prime 2}} \le C \|u\|_{H_{-1/2}^{\prime 2}}. \tag{44}$$

These computations show that all norms involved in  $\|G(\lambda,u)\|_{L^{\prime 2}_{-5/2}}$  are finite, hence  $G: \mathbb{R} \times V \to L^{\prime 2}_{-5/2}$  is a well defined map.

We will now prove that G is  $C^1$  between the mentioned Sobolev spaces. Let us denote by  $D_1G(\lambda, u)$  the partial Fréchet derivative of G with respect to the first argument evaluated at  $(\lambda, u)$  and by  $D_2G(\lambda, u)$  the partial derivative with respect to the second argument. By definition, the partial derivatives are linear operators between the following spaces

$$D_1G(\lambda, u): \mathbb{R} \to L_{-5/2}^{\prime 2},$$
 (45)

$$D_2G(\lambda, u): H_{-1/2}^{\prime 2} \to L_{-5/2}^{\prime 2}.$$
 (46)

We use the notation  $D_1G(\lambda, u)[\gamma]$  to denote the operator  $D_1G(\lambda, u)$  acting on  $\gamma \in \mathbb{R}$ . That is,  $D_1G(\lambda, u)[\gamma]$  defines a function on  $L'^2_{-5/2}$ . In the same way we denote by  $D_2G(\lambda, u)[v]$  the operator acting on a function  $v \in H'^2_{-1/2}$ .

We propose as candidates for these partial derivatives the following linear operators

$$D_1G(\lambda, u)[\gamma] = \left(\frac{2(\partial w_0 + \lambda \partial w) \cdot \partial w}{16\rho^4(\Phi_0 + u)^7} + \frac{\Delta_2 q}{4}(\Phi_0 + u)\right)\gamma,\tag{47}$$

$$D_2G(\lambda, u)[v] = \Delta v + \left(-\frac{7(\partial w_0 + \lambda \partial w)^2}{16\rho^4(\Phi_0 + u)^8} + \lambda \frac{\Delta_2 q}{4} + \frac{\Delta_2 q_0}{4}\right)v. \quad (48)$$

These operators arise by taking formally the following directional

derivatives to the map G

$$\frac{d}{dt}G(\lambda + t\gamma, u)|_{t=0} = D_1G(\lambda, u)[\gamma], \tag{49}$$

$$\frac{d}{dt}G(\lambda + t\gamma, u)|_{t=0} = D_1G(\lambda, u)[\gamma],$$

$$\frac{d}{dt}G(\lambda, u + tv)|_{t=0} = D_2G(\lambda, u)[v].$$
(50)

To prove that the map  $G: \mathbb{R} \times V \to Z$  is  $C^1$  we need to prove the following items:

(i) The linear operators (47) and (48) are bounded, namely

$$||D_1G(\lambda, u)[\gamma]||_{L^{\prime 2}_{-5/2}} \le C_1|\gamma|,$$
 (51)

$$||D_2G(\lambda, u)[v]||_{L_{-5/2}^{\prime 2}} \le C_2 ||v||_{H_{-1/2}^{\prime 2}},$$
 (52)

where the constants  $C_1$  and  $C_2$  do not depend on  $\gamma$  and v respectively.

(ii) The operators (47) and (48) are continuous in  $(\lambda, u)$  with respect to the operator norms. That is, for every  $\delta > 0$  there exists  $\epsilon > 0$ such that

$$|\lambda_1 - \lambda_2| < \epsilon \Rightarrow ||D_1 G(\lambda_1, u) - D_1 G(\lambda_2, u)||_{\mathcal{L}(X, Z)} < \delta, \quad (53)$$

and

$$||u_1 - u_2||_{H_{-1/2}^{\prime 2}} < \epsilon \Rightarrow ||D_1 G(\lambda, u_1) - D_1 G(\lambda_2, u_2)||_{\mathcal{L}(Y, Z)} < \delta,$$
(54)

where the operator norms used in the right hand side of this inequalities are defined in appendix C.

(iii) The operators (47) and (48) are the partial Fréchet derivatives of G (see the definition in appendix C). That is

$$\lim_{\gamma \to 0} \frac{\|G(\lambda + \gamma, u) - G(\lambda, u) - D_1 G(\lambda, u)[\gamma]\|_{L_{-5/2}^{2}}}{|\gamma|} = 0, \quad (55)$$

and

$$\lim_{v \to 0} \frac{\|G(\lambda, u + v) - G(\lambda, u) - D_2 G(\lambda, u)[v]\|_{L_{-5/2}^{\prime 2}}}{\|v\|_{H_{-1/2}^{\prime 2}}} = 0.$$
 (56)

By performing similar computations as above it is straightforward to prove (i) and also the following estimate

$$||D_1G(\lambda_1, u) - D_1G(\lambda_2, u)||_{L_{-5/2}^{\prime 2}} \le C|\lambda_1 - \lambda_2|,$$
 (57)

where C does not depend on  $\lambda_1$  and  $\lambda_2$ . From inequality (57) the continuity with respect to  $\lambda$  follows, equation (53) of item (ii). In fact, estimate (57) is a bit stronger since it gives uniform continuity.

Continuity in the u direction is more delicate. Using again the identity (38) we have

$$r^{-9/2}\left(\frac{1}{(\Phi_0 + u_1)} - \frac{1}{(\Phi_0 + u_2)}\right) = (u_2 - u_1)H,\tag{58}$$

where

$$H = \sum_{i=0}^{7} (\sqrt{r}(\Phi_0 + u_1))^{i-8} (\sqrt{r}(\Phi_0 + u_2))^{-1-i}.$$
 (59)

Using that  $u_1, u_2 \in V$  and the lower bound (36) we obtain

$$H \le C. \tag{60}$$

We use the upper bound (109), together with (60) to find

$$||D_1G(\lambda, u_1) - D_1G(\lambda_2, u_2)||_{L_{-5/2}^{\prime 2}} \le C \left\| \frac{v(u_1 - u_2)}{r^{3/2}} \right\|_{L_{-5/2}^{\prime 2}}.$$
 (61)

We bound the right hand side of (61) as follows

$$\left\| \frac{v(u_1 - u_2)}{r^{3/2}} \right\|_{L^{2_{\mathbb{Z}/2}}} = \left( \int_{\mathbb{R}^3} \frac{v^2(u_1 - u_2)^2}{r} \, dx \right)^{1/2}, \tag{62}$$

$$= \left( \int_{\mathbb{R}^3} \frac{(\sqrt{rv})^2 (u_1 - u_2)^2}{r^2} \, dx \right)^{1/2} \tag{63}$$

$$\leq C \|v\|_{H_{-1/2}^{\prime 2}} \left( \int_{\mathbb{R}^3} \frac{(u_1 - u_2)^2}{r^2} dx \right)^{1/2}$$
 (64)

$$\leq C \|v\|_{H_{-1/2}^{\prime 2}} \|u_1 - u_2\|_{H_{-1/2}^{\prime 2}}.$$
 (65)

Equation (62) is just the definition of the  $L_{-5/2}^{\prime 2}$ -norm and equation (63) is a trivial rearrangement of factors. The crucial inequality is (64) where we have used lemma A.1. Finally, line (65) trivially follows from the definition of  $H_{-1/2}^{\prime 2}$ -norms. Hence, we obtain our final inequality

$$||D_1G(\lambda, u_1) - D_1G(\lambda_2, u_2)||_{L_{-5/2}^{\prime 2}} \le C ||v||_{H_{-1/2}^{\prime 2}} ||u_1 - u_2||_{H_{-1/2}^{\prime 2}}.$$
(66)

From this inequality, the continuity (54) follows.

We now prove (iii). The first limit (55) is straightforward. The delicate part is the second limit (56). We will follow a similar argument

as in the previous calculation. We first compute

$$G(\lambda, u + v) - G(\lambda, u) - D_2 G(\lambda, u)[v] = \frac{(\partial \omega_0 + \lambda \partial \omega)^2}{16\rho^4} \left( \frac{1}{(\Phi_0 + u + v)^7} - \frac{1}{(\Phi_0 + u)^7} + \frac{7v}{(\Phi_0 + u)^8} \right)$$
(67)

We have

$$r^{-9/2} \left( \frac{1}{(\Phi_0 + u + v)^7} - \frac{1}{(\Phi_0 + u)^7} + \frac{7v}{(\Phi_0 + u)^8} \right) = v^2 H, \quad (68)$$

with

$$H = \frac{1}{(\sqrt{r}(\Phi_0 + u + v))^7 (\sqrt{r}(\Phi_0 + u))^8} \sum_{\substack{i+j+k=6\\i,j,k \ge 0}} C_{ijk} (\sqrt{r}\Phi_0)^i (\sqrt{r}u)^j (\sqrt{r}v)^k,$$
(69)

where  $C_{ijk}$  are numerical constants. To bound H we use the upper and lower bounds for  $\Phi_0$  given by (108) and the fact that  $u, v \in V$ (and hence they satisfy the bound (33)). We obtain

$$|H| \le C \frac{(r+m)^{6/2}}{(\sqrt{(r+m)} - C_0 \xi)^{15}} \le C.$$
 (70)

Then, we have

$$\|G(\lambda, u + v) - G(\lambda, u) - D_2 G(\lambda, u)[v]\|_{L_{-5/2}^{2}} \le C \left\| \frac{r^{9/2} v^2 H}{r^6} \right\|_{L_{-5/2}^{2}},$$
(71)

$$= \left\| \frac{v^2}{r^{3/2}} \right\|_{L_{-5/2}^{\prime 2}}.$$
 (72)

Using the same argument as we used in equation (62)–(65) we finally get the desired estimate

$$||G(\lambda, u+v) - G(\lambda, u) - D_2 G(\lambda, u)[v]||_{L_{-5/2}^{2}} \le C \left(||v||_{H_{-1/2}^{2}}\right)^2.$$
(73)

From (73) it follows (56).

Step 2. We will prove that  $D_2G(0,0): H'^2_{-1/2} \to L'^2_{-5/2}$  is an isomorphism. We write this linear operator in the following form

$$D_2G(0,0)[v] = \Delta v - \alpha v, \tag{74}$$

where

$$\alpha = 7 \frac{(\partial \omega_0)^2}{16\rho^4 \Phi_0^8} - \frac{\Delta_2 q_0}{4}.$$
 (75)

By lemma B.1 we have that  $\alpha = hr^{-2}$  where h is a positive and bounded function in  $\mathbb{R}^3$ . In [23] it has been proved that under such conditions for  $\alpha$  the map (74) is an isomorphism between  $H'^2_{-1/2}$  and  $L'^2_{-5/2}$ .

We have satisfied all the hypothesis of the Implicit Function Theorem. Hence, there exists a neighborhood  $W = (-\lambda_0, \lambda_0)$  of the origin in  $\mathbb{R}$  such that the conclusion of theorem 3.1 holds.

**Remarks:** We have imposed the perturbation functions  $\omega$  and q to have compact support. This can be relaxed by requiring appropriate fall off conditions at the axis and at the origin.

The axially symmetric data considered here are not the most general one, since we are assuming in the form of the metric (20) that the axial Killing vector is hypersurface orthogonal on the surface S (but, of course, has a non zero twist in the spacetime). This simplification allows one to use the explicit expression's (21) for the second fundamental form. We expect that this result can be generalized without this assumption. However, it is important to emphasize that given a data as the one constructed in this theorem, the time evolution described in section 2, under the condition for lapse and shift (18)–(19), will develope initial data with the same asymptotic geometry for which the Killing vector is not surface orthogonal. And hence we get from our family also non-trivial initial data for which the Killing vector is not hypersurface orthogonal.

#### 4 Final Comments

We have prove the existence of a initial data family close to extreme Kerr black hole initial data. This family represent the natural initial data to study the evolution near an extreme black hole in axial symmetry, in the spirit of [17] [22].

There exists also relevant open problems that can be address at the level of the initial data. As we have seen in section 2, the extreme Kerr black data lies outside the black hole region and hence they contain no trapped surfaces. Does the family  $(S, h_{ij}(\lambda), K_{ij}(\lambda))$  contains trapped surfaces for  $\lambda > 0$ ? If these data have no trapped surfaces, then there is a chance that they also lies outside the black hole region. This can, of course, only been answered after the whole evolution has been analyzed. On the other hand, if there are trapped surfaces, then the data necessarily penetrate the black hole. The formation of trapped surfaces for arbitrary small  $\lambda > 0$  will indicate that extreme Kerr data is a very special element in the family  $(S, h_{ij}(\lambda), K_{ij}(\lambda))$ . In that case, these kind of data could be very useful in the study of

geometric inequalities which relates angular momentum and area of trapped surfaces (see section 8 in the review article [28]).

#### Acknowledgments

S. D. thanks Piotr Chruściel and Raffe Mazzeo for useful discussions. The discussions with P. Chruściel took place at the Institut Mittag-Leffler, during the program "Geometry, Analysis, and General Relativity", 2008 fall. The discussions with R. Mazzeo took place at the Mathematisches Forschungsinstitut Oberwolfach during the workshop "Mathematical Aspects of General Relativity", October 11th – October 17th, 2009. S. D. thanks the organizers of these events for the invitation and the hospitality and support of the Institut Mittag-Leffler and Mathematisches Forschungsinstitut Oberwolfach.

The authors want to thank Robert Beig for useful discussions that took place at FaMAF during his visit in 2009.

S. D. is supported by CONICET (Argentina). M. E. G. C. is supported by a fellowship of CONICET (Argentina). This work was supported in part by grant PIP 6354/05 of CONICET (Argentina), grant 05/B415 Secyt-UNC (Argentina) and the Partner Group grant of the Max Planck Institute for Gravitational Physics, Albert-Einstein-Institute (Germany).

### A Weighted Sobolev spaces

The Bartnik's weighted Sobolev spaces  $W_{\delta}^{\prime k,p}$  [5] are appropriate for studying geometries with one cylindrical and one asymptotically flat end. These functional spaces have weights both at infinity and at the origin.

The weighted Lebesgue spaces  $L'^p_{\delta}$  are defined as the completion of  $C_0^{\infty}(\mathbb{R}^n \setminus \{0\})$  functions under the norms

$$||f||'_{p,\delta} = \left(\int_{\mathbb{R}^3 \setminus \{0\}} |f|^p r^{-\delta p - n} dx\right)^{1/2}.$$
 (76)

The weighted Sobolev spaces  $W_{\delta}^{\prime k,p}$  are defined in the usual way

$$||f||'_{k,p,\delta} = \sum_{0}^{m} ||D^{j}f||_{p,\delta-j}.$$
 (77)

In this article we only use the cases n=3 and p=2, we have denoted these spaces by  $H_{\delta}^{\prime k}=W_{\delta}^{\prime k,2}$  and the norms by  $\|f\|_{L_{\delta}^{\prime 2}}=\|f\|_{2,\delta}^{\prime}$  and  $\|f\|_{H_{\delta}^{\prime k}}=\|f\|_{k,2,\delta}^{\prime}$ .

The next lemma plays a crucial role in the proof of theorem 3.1.

**Lemma A.1.** Assume  $u \in W'^{k,p}_{\delta}$  with n - kp < 0, then we have the following estimate

$$r^{-\delta}|u| \le C \|u\|'_{k,n,\delta}. \tag{78}$$

Moreover, we have

$$\lim_{r \to 0} r^{-\delta} |u| = \lim_{r \to \infty} r^{-\delta} |u| = 0. \tag{79}$$

We will use this lemma only for the particular case p=2, n=3, k=2 and  $\delta=-1/2$ , we state however the proof for the general case since it can have other applications.

*Proof.* This proof is adapted from [5], Theorem 1.2, where the statement is proved for weighted spaces at infinity (namely,  $W_{\delta}^{k,p}$  spaces in the notation of [5]).

Let  $B_R$  be the ball of radius R centered at the origin, and let  $A_R$  be the annulus  $A_R = B_{2R} \setminus B_R$ . We define the rescaled function

$$u_R(x) := u(Rx). (80)$$

Then, the fundamental scaling property of the spaces  $W_{\delta}^{\prime k,p}$  (cf. equation after equation (1.3) in [5]) is given by

$$||u_R||_{k,p,\delta;A_1} = R^{\delta} ||u||_{k,p,\delta;A_R},$$
 (81)

where we have used the same notation as in [5] for norms over subsets of  $\mathbb{R}^n$ .

We have

$$\sup_{A_R} r^{-\delta}|u| = \sup_{A_1} R^{-\delta} r^{-\delta}|u_R|, \tag{82}$$

$$\leq CR^{-\delta} \|r^{-\delta}u_R\|_{k,p;A_1},$$
 (83)

$$\leq CR^{-\delta} \|u_R\|'_{k,p,\delta;A_1},$$
 (84)

$$= C \|u\|'_{k,p,\delta;A_R}. \tag{85}$$

The line (82) is a trivial change of coordinates. For the inequality (83) we have used the standard Sobolev estimate on the bounded domain  $A_1$ , which is valid for n - kp < 0. We have denoted the standard Sobolev norm on a domain  $\Omega$  by  $\|\cdot\|_{k,p;\Omega}$ . It is important to note that the constant C does not depend on R, since the domain  $A_1$  does not either. The inequality in (84) is trivial because on the domain  $A_1$  the two norms (standard and weighted) are equivalent. Finally, in (85) we applied the scaling property (81).

Consider the set of annulus  $A_{2^j}$  and define  $u_j = u|_{A_{2^j}}$ . It is clear that

$$u = \sum_{j = -\infty}^{\infty} u_j. \tag{86}$$

Then, we use the estimate (82) on  $A_{2^j}$  and sum over all j

$$(\sup r^{-\delta}|u|)^p \le \sum_{j=-\infty}^{\infty} (\sup r^{-\delta}|u_j|)^p \le C \sum_{j=-\infty}^{\infty} ||u_j||_{k,p,\delta}^{\prime p},$$
 (87)

$$= C||u||_{k,n,\delta}^{\prime p}. \tag{88}$$

which proves (78).

To prove (79) we observe that the sum  $\sum_{j=-\infty}^{\infty} (\sup r^{-\delta}|u_j|)^p$  is an infinite sum of positive real numbers which is bounded, hence in the limit we must have

$$\lim_{j \to \pm \infty} (\sup r^{-\delta} |u_j|) = 0, \tag{89}$$

which is equivalent to (79).

## B Properties of extreme Kerr initial data

The spacetime metric for extreme Kerr black hole in Boyer-Lindquist coordinates  $(t, \tilde{r}, \theta, \phi)$ , is given by

$$g = -\frac{\Delta \sin^2 \theta}{\eta} dt^2 + \eta (d\phi - \Omega dt)^2 + \frac{\Sigma}{\Delta} d\tilde{r}^2 + \Sigma d\theta^2$$
 (90)

where  $\eta$  is the square norm of the axial Killing vector

$$\eta^{\mu} = \left(\frac{\partial}{\partial \phi}\right)^{\mu}, \quad \eta = g_{\nu\mu}\eta^{\mu}\eta^{\mu}, \tag{91}$$

given by

$$\eta = \frac{(\tilde{r}^2 + a^2)^2 - a^2 \Delta \sin^2 \theta}{\Sigma} \sin^2 \theta. \tag{92}$$

The functions  $\Delta$  and  $\Sigma$  are given by

$$\Delta = (\tilde{r} - m)^2, \quad \Sigma = \tilde{r}^2 + a^2 \cos^2 \theta, \tag{93}$$

and  $\Omega$  is the angular velocity

$$\Omega = \frac{2a^2\tilde{r}\sin^2\theta}{\eta\Sigma}.\tag{94}$$

Here a = J/m is the angular momentum per unit mass, and we consider the extreme case  $\sqrt{|J|} = m$ . Note that for extreme Kerr we have two possible values for the angular momentum  $J = \pm m^2$  (and hence  $a = \pm m$ ).

Take a surface t = constant, define the radius r as  $r = \tilde{r} - m$ . From (90) we deduce that the intrinsic metric on this surface has the form (4) with

$$e^{2q_0} = \frac{\sum \sin^2 \theta}{\eta}, \quad \Phi_0^4 = \frac{\eta}{\rho^2}.$$
 (95)

The twist potential of the Killing vector  $\eta^{\mu}$  is given by

$$\omega_0 = 2J(\cos^3\theta - 3\cos\theta) - \frac{2Jm^2\cos\theta\sin^4\theta}{\Sigma}.$$
 (96)

The lapse function and shift vector for this foliation are given by

$$\alpha = \frac{r}{\sqrt{\Sigma + a^2(1 + 2a(r+a)/\Sigma)\sin^2\theta}},\tag{97}$$

$$\beta^{\phi} = -\frac{2a^2 \sin^2 \theta (r+a)}{\Sigma^3} r^2.$$
 (98)

The following asymptotic limit are interesting

$$\lim_{r \to 0} \sqrt{r} \Phi_0 = \left(\frac{4m^2}{1 + \cos^2 \theta}\right)^{1/4},\tag{99}$$

$$\lim_{r \to 0} e^{2q_0} = \left(\frac{1 + \cos^2 \theta}{2}\right)^2,\tag{100}$$

$$\lim_{r \to 0} \omega_0 = -\frac{8J\cos\theta}{1 + \cos^2\theta},\tag{101}$$

$$\lim_{r \to 0} R = \frac{2\sin^2 \theta}{m^2 (1 + \cos^2 \theta)^3}.$$
 (102)

We take the opportunity to correct a misprint in equation A.15 of [2]. There is a missing exponent 3 in the denominator of this formula, it should be the same as equation (102).

In the following, we use  $\Delta$  to denote the flat Laplace operator in three dimensions, the two dimensional Laplacian  $\Delta_2$  is given by

$$\Delta_2 = \frac{1}{r}\partial_r(r\partial_r) + \frac{1}{r^2}\partial_\theta^2. \tag{103}$$

The next lemma plays a crutial role in the proof of theorem 3.1.

**Lemma B.1.** Let  $q_0$  and  $\Phi_0$  be given by (95) and  $\omega_0$  by (96). Then the function  $\alpha$  defined in (75), has the form  $\alpha = hr^{-2}$  where  $h \geq 0$  and h is bounded in  $\mathbb{R}^3$ .

Proof. From the Hamiltonian constraint

$$-\frac{\Delta_2 q_0}{4} = \frac{\Delta \Phi_0}{\Phi_0} + \frac{(\partial w_0)^2}{16n^2}.$$
 (104)

and the stationary equation satisfied by extreme Kerr's initial data (see [2])

$$\frac{\Delta\Phi_0}{\Phi_0} = -\frac{(\partial\omega_0)^2}{4\eta^2} + \frac{(\partial\Phi_0)^2}{\Phi_0^2} \tag{105}$$

we obtain

$$-\frac{\Delta_2 q_0}{4} = -\frac{3}{16} \frac{(\partial w_0)^2}{\eta^2} + \frac{(\partial \Phi_0)^2}{\Phi_0^2}.$$
 (106)

Therefore

$$\alpha = \frac{(\partial \omega_0)^2}{4\eta^2} + \frac{(\partial \Phi_0)^2}{\Phi_0^2},\tag{107}$$

which is clearly a non negative quantity. By an explicit calculation it can be seen that  $\alpha$  is in fact a strictly positive function. Since we do not need this property for our purposes, we omit the details. Also by explicit means, we note that  $\alpha$  is  $O(r^{-2})$  at the origin, and  $O(r^{-4})$  at infinity, being otherwise bounded. Thereby, there must exist a positive function h such that  $\alpha = hr^{-2}$ .

It is important to note that in the proof of lemma B.1 we have used the fact that extreme Kerr satisfies the stationary Einstein equations and also that the topology of extreme Kerr allows us to choose these coordinates. In particular, the proof fails for non-extreme Kerr. See a similar discussion in [16] at the end of page 6868.

**Lemma B.2.** Let  $\Phi_0$ ,  $q_0$  and  $\omega_0$  be defined by (95) and (96), and assume that m > 0. Then we have the following bounds:

$$\sqrt{m} \le \sqrt{r+m} \le \sqrt{r}\Phi_0 \le \sqrt{2}\sqrt{r+m},\tag{108}$$

$$\frac{(\partial \omega_0)^2}{\rho^4} \le 116 \frac{m^4}{r^6},\tag{109}$$

$$|\Delta_2 q_0| \le \frac{90}{r^2}.\tag{110}$$

*Proof.* Inequality (108) has been proved in [2] (see equations (10) and (12) in this reference).

We have

$$(\partial\omega_0)^2 = \frac{4m^4\rho^6F}{r^8\Sigma^4} \tag{111}$$

where

$$F = 4r^2 a^4 \tilde{r}^2 \sin^2(2\theta) + \left(3\tilde{r}^4 + a^2 \tilde{r}^2 + a^2 (\tilde{r}^2 - a^2) \cos^2\theta\right)^2$$
 (112)

and  $\tilde{r} = r + m$ . Then

$$F \leq 4r^2 a^4 \tilde{r}^2 + \left(3\tilde{r}^4 + a^2 \tilde{r}^2 + a^2 \tilde{r}^2\right)^2 \leq 29(r+a)^8.$$
 (113)

We also find, bounding  $\Sigma \geq (r+a)^2$  and  $\rho \leq r$ , that

$$(\partial\omega_0)^2 \le \frac{4a^4\rho^4 29(r+a)^8}{r^6(r+a)^8} = 116\frac{m^4}{r^2}.$$
 (114)

Finally, using the explicit expressions for  $\Phi_0$  and  $\omega_0$  one can check, after a laborious but straightforward calculation, the bound on  $|\Delta_2 q_0|$ .

#### C The implicit function theorem

To facilitate the readability of the article and also to fix the notation, we reproduce in this appendix well known results on differential calculus in Banach spaces (see, for example [1], [9], and also the more introductory text books [30], [32]).

Let X and Z be Banach spaces. Let  $A: X \to Z$  be a linear bounded operator. We denote by  $\mathcal{L}(X,Z)$  the set of all linear and bounded operators from X to Z. The set  $\mathcal{L}(X,Z)$  is itself a Banach space with the operator norm defined by

$$||A||_{\mathcal{L}(X,Z)} = \sup_{\|x\| \neq 0} \frac{||A(x)||_Z}{\|x\|_X}.$$
 (115)

Let x be a point in X and let G be a mapping from a neighborhood of x into Z. Then G is called Fréchet differentiable at the point x if there exists a linear operator  $DG(x) \in \mathcal{L}(X,Z)$  such that

$$\lim_{v \to 0} \frac{\|G(x+v) - G(x) - DG(x)[v]\|}{\|x\|_X} = 0.$$
 (116)

The map G is called continuously differentiable (i.e.  $C^1$ ) if the derivative DG(x) as an element of  $\mathcal{L}(X,Z)$  depends continuously on x. Namely, for every  $\delta > 0$  there exists  $\epsilon > 0$  such that

$$||x_1 - x_2||_X < \epsilon \Rightarrow ||DG(x_1) - DG(x_2)||_{\mathcal{L}(X,Z)} < \delta.$$
 (117)

Let X, Y and Z be Banach spaces and let G be a map  $G: X \times Y \to Z$ , in a similar way we define the partial derivatives with respect to the first argument by  $D_1G(x,y)$  and with respect to the second argument by  $D_2G(x,y)$ .

**Theorem C.1** (Implicit Function Theorem). Suppose U is a neighborhood of 0 in X, V is a neighborhood of 0 in Y, and  $G: X \times Y \to Z$  is  $C^1$ . Suppose G(0,0) = 0 and  $D_2G(0,0): Y \to Z$  defines a bounded operator and it is an isomorphism. Then, there exists a neighborhood W of the origin in X and a continuously differentiable mapping  $f: W \to Y$  such that G(x, f(x)) = 0. Moreover, for small x and y, f(x) is the only solution y of the equation G(x, y) = 0.

#### References

- [1] R. Abraham, J. E. Marsden, and T. Ratiu. *Manifolds, tensor analysis, and applications*, volume 75 of *Applied Mathematical Sciences*. Springer-Verlag, New York, second edition, 1988.
- [2] G. A. Avila and S. Dain. The Yamabe invariant for axially symmetric two Kerr black holes initial data. Class. Quantum. Grav., 25:225002, 2008, gr-qc/00805.2754.
- [3] V. Balasubramanian. Are black holes really two dimensional? *Physics*, 2:102, Dec 2009.
- [4] J. M. Bardeen and G. T. Horowitz. The extreme Kerr throat geometry: A vacuum analog of AdS(2) x S(2). *Phys. Rev.*, D60:104030, 1999, hep-th/9905099.
- [5] R. Bartnik. The mass of an asymptotically flat manifold. *Comm. Pure App. Math.*, 39(5):661–693, 1986.
- [6] R. H. Boyer and R. W. Lindquist. Maximal analytic extension of the Kerr metric. *J. Math. Phys.*, 8(2):265–281, 1967.
- [7] B. Carter. Global structure of the Kerr family of gravitational fields. *Phys. Rev.*, 174:1559–1571, 1968.
- [8] B. Carter. Black hole equilibrium states. In *Black holes/Les astres occlus (École d'Été Phys. Théor., Les Houches, 1972)*, pages 57–214. Gordon and Breach, New York, 1973.
- [9] Y. Choquet-Bruhat, C. de Witt-Mortte, and M. Dillard-Bleick. Analysis, Manifolds and Physics. North-Holland, Amsterdam, 1977.
- [10] P. T. Chruściel, Y. Li, and G. Weinstein. Mass and angular-momentum inequalities for axi-symmetric initial data sets. II. Angular-momentum. *Ann. Phys.*, 323(10):2591–2613, 2008, arXiv:0712.4064.
- [11] P. T. Chrusciel and J. Lopes Costa. On uniqueness of stationary vacuum black holes, 2008, 0806.0016.

- [12] P. T. Chrusciel and J. Lopes Costa. Mass, angular-momentum, and charge inequalities for axisymmetric initial data. *Class. Quant. Grav.*, 26:235013, 2009, 0909.5625.
- [13] J. L. Costa. A Dain Inequality with charge, 2009, 0912.0838.
- [14] S. Dain. Initial data for a head on collision of two Kerr-like black holes with close limit. *Phys. Rev. D*, 64(15):124002, 2001, gr-qc/0103030.
- [15] S. Dain. Proof of the (local) angular momentum-mass inequality for axisymmetric black holes. *Class. Quantum. Grav.*, 23:6845–6855, 2006, gr-qc/0511087.
- [16] S. Dain. A variational principle for stationary, axisymmetric solutions of einstein's equations. Class. Quantum. Grav., 23:6857–6871, 2006, gr-qc/0508061.
- [17] S. Dain. Axisymmetric evolution of Einstein equations and mass conservation. *Class. Quantum. Grav.*, 25:145021, 2008, 0804.2679.
- [18] S. Dain. The inequality between mass and angular momentum for axially symmetric black holes. *International Journal of Modern Physics D*, 17(3-4):519–523, 2008, arXiv:0707.3118 [gr-qc].
- [19] S. Dain. Proof of the angular momentum-mass inequality for axisymmetric black holes. *J. Differential Geometry*, 79(1):33–67, 2008, gr-qc/0606105.
- [20] S. Dain and M. E. Gabach Clément. Extreme Bowen-York initial data. Class. Quantum. Grav., 26:035020, 2009, 0806.2180.
- [21] S. Dain, C. O. Lousto, and Y. Zlochower. Extra-Large Remnant Recoil Velocities and Spins from Near- Extremal-Bowen-York-Spin Black-Hole Binaries. *Phys. Rev. D*, 78:024039, 2008, 0803.0351.
- [22] S. Dain and O. E. Ortiz. On well-posedness, linear perturbations and mass conservation for axisymmetric Einstein equation, 2009, 0912.2426.
- [23] M. E. Gabach Clément. Conformally flat black hole initial data, with one cylindrical end, 2009, 0911.0258.
- [24] M. Guica, T. Hartman, W. Song, and A. Strominger. The Kerr/CFT Correspondence. Phys. Rev. D, 80:124008, 2009, 0809.4266.
- [25] M. Hannam, S. Husa, and N. O. Murchadha. Bowen-York trumpet data and black-hole simulations. *Phys. Rev.*, D80:124007, 2009, 0908.1063.

- [26] M. Hannam, S. Husa, F. Ohme, B. Bruegmann, and N. O'Murchadha. Wormholes and trumpets: the Schwarzschild spacetime for the moving-puncture generation. *Phys. Rev.*, D78:064020, 2008, 0804.0628.
- [27] J. D. Immerman and T. W. Baumgarte. Trumpet-puncture initial data for black holes. *Phys. Rev.*, D80:061501, 2009, 0908.0337.
- [28] M. Mars. Present status of the Penrose inequality. *Class. Quant. Grav.*, 26:193001, 2009, 0906.5566.
- [29] J. E. McClintock, R. Shafee, R. Narayan, R. A. Remillard, S. W. Davis, and L.-X. Li. The spin of the near-extreme kerr black hole grs 1915+105. The Astrophysical Journal, 652(1):518–539, 2006.
- [30] R. C. McOwen. *Partial Differential Equation*. Prentice Hall, New Jersey, 1996.
- [31] M. J. Reid. Is there a Supermassive Black Hole at the Center of the Milky Way? Int. J. Mod. Phys., D18:889–910, 2009, 0808.2624.
- [32] M. Renardy and R. C. Rogers. An introduction to partial differential equations, volume 13 of Texts in Applied Mathematics. Springer-Verlag, New York, second edition, 2004.