Testing Mass Determinations of Supermassive Black Holes via Stellar Kinematics

Michele Cappellari¹, Richard M. McDermid², R. Bacon³, Roger L. Davies¹, P. T. de Zeeuw^{4,5}, Eric Emsellem^{3,4}, Jesús Falcón-Barroso⁶, Davor Krajnović⁴, Harald Kuntschner⁷, Reynier F. Peletier⁸, Marc Sarzi⁹, Remco C. E. van den Bosch¹⁰, Glenn van de Ven¹¹

¹University of Oxford, UK; ²Gemini Observatory, Hilo, USA; ³University of Lyon, France; ⁴ESO, Garching, Germany; ⁵Leiden University, The Netherlands; ⁶IAC, La Laguna, Spain; ⁷ST-ECF, ESO, Garching, Germany; ⁸University of Groningen, The Netherlands; ⁹University of

Hertfordshire, UK; ¹⁰University of Texas, Austin, USA; ¹¹MPIA, Heidelberg, Germany

Abstract. We investigate the accuracy of mass determinations $M_{\rm BH}$ of supermassive black holes in galaxies using dynamical models of the stellar kinematics. We compare 10 of our $M_{\rm BH}$ measurements, using integral-field OASIS kinematics, to published values. For a sample of 25 galaxies we confront our new $M_{\rm BH}$ derived using two modeling methods on the same OASIS data.

Keywords: black hole physics — galaxies: kinematics and dynamics **PACS:** 98.10.+z,98.52.Eh,98.52.Lp,98.62.Js

INTRODUCTION

Scaling relations between global parameters of galaxies and their central supermassive black holes (BHs) [1, 2, 3, 4, 5, 6] are central to our current understanding of how galaxies assemble in the hierarchical merging paradigm [7, 8]. Thousands of publications made use of a small collection of ~ 50 BH mass determinations M_{BH} accumulated from a large combined effort over the past 15 years (see compilations in [9, 10, 11]). Given the relevance of M_{BH} measurements, and the still small numbers available, it is essential to progress with the observations and models of new galaxies to populate the scaling relations. Together with the relations themselves, their intrinsic scatter is also important. It is used to test models of the joint evolution of BHs and galaxies and is required to estimate the mass function of supermassive black holes in the Universe [12, 13, 14]. For the latter one needs a reliable estimate of the measurements errors. Here we present an update on our efforts to address these issues: (i) Populate the BH scaling relations and (ii) test the accuracy of the M_{BH} measurements.

MODELS AND RESULTS

Our models are constrained by high spatial resolution (but seeing-limited) integralfield observations of the stellar kinematics obtained with OASIS [15], in combination with large field SAURON kinematics [16]. We adopt the Multi-Gaussian Expansion (MGE) parametrization of the surface brightness [17]. We apply two independent

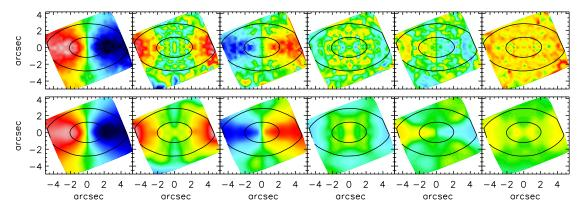


FIGURE 1. Data-model comparison for the Schwarzschild model. The bi-symmetrized OASIS stellar kinematics [15] of NGC 4473 (top panels) is compared to the best-fitting axisymmetric Schwarzschild model (bottom panels). From left to right the plots show the mean velocity V, the velocity dispersion σ and the Gauss-Hermite moments h_3 – h_6 . Contours of the galaxy surface brightness are overlaid.

axisymmetric modeling methods to fit the same stellar kinematics and MGEs: (i) An orbit-superposition Schwarzschild's [18] approach as implemented in [19] and (ii) the Jeans Anisotropic MGE (JAM) method [20]. The availability of good OASIS kinematics, Hubble Space Telescope (HST) imaging and the exclusion of objects clearly inconsistent with the assumed axisymmetry lead to a sample of 25 early-type galaxies.

An example of the results obtained with our two modeling approaches on NGC 4473 is shown in Fig. 1, 2 and 3. This galaxy is an interesting case as it shows no peak in the central $V_{\rm rsm}$ (or σ) and one may wonder whether a BH is really present and what observable is actually constraining its mass. It was also modeled by [21] who derived $M_{\rm BH} = (1.3^{+0.5}_{-0.9}) \times 10^8 \,\mathrm{M}_{\odot}$ (1 σ errors), using HST/STIS kinematics. The value is consistent with our OASIS determinations, but it has larger errors. Even though the radius of the BH sphere of influence is $R_{\rm BH} \approx 0.24''$ while our seeing PSF has a $3.3 \times$ larger FWHM $\approx 0.80''$, the BH can be reliably measured. Fig. 2 illustrates the fact that the BH detection in this object comes from the lack of the clear drop in $V_{\rm rsm}$ that one would expect to see if there was no BH, with our spatial resolution. The integral-field data are essential to constrain the anisotropy and provide a clear BH detection.

In Fig. 4 we confront our $M_{\rm BH}$ determinations, using Schwarzschild's method and OASIS data, to 10 measurements from the compilation of [11] using the same method but HST/STIS kinematics. There is a reassuring agreement between the two completely independent determinations. However the differences between the two sets of values would imply a 1 σ error on $M_{\rm BH}$ of ~ 0.20 dex, which is significantly larger than the typical formal errors. This is likely due to unaccounted systematics in the data and differences in the modeling implementations. We measure a similar scatter when comparing all our 25 $M_{\rm BH}$ values with Schwarzschild's method against the ones obtained with JAM. As the former method is more general than the latter, this scatter gives an upper limit to the errors in our OASIS determinations, however it does not take into account systematics in the data and in the modeling assumptions. Below $M_{\rm BH} \lesssim 10^8$ M_{\odot} most of our OASIS measurements are upper limits. The low $M_{\rm BH}$ regime must be explored with observations using adaptive optics as illustrated in this volume by [22, 23].

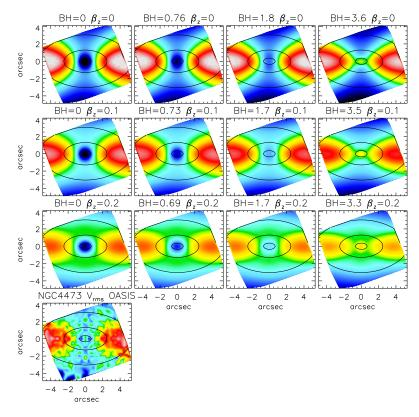


FIGURE 2. Data-model comparison for the JAM models. The first three rows show the $V_{\rm rms}$ of the JAM models for different $M_{\rm BH}$ (in units of $10^8 \, {\rm M}_{\odot}$) and anisotropy $\beta_z = 1 - \sigma_z^2 / \sigma_R^2$ (above each plot), with M/L optimized to best fit the OASIS data. The bottom-left panel is the bi-symmetrized $V_{\rm rms} = \sqrt{V^2 + \sigma^2}$ observed with OASIS. The best-fit can be done by eye and it agrees with the $\Delta \chi^2$ minimum of Fig. 3.

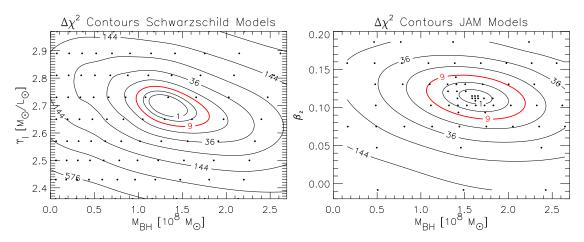


FIGURE 3. Left Panel: Contours of $\Delta \chi^2$ describing the agreement between the OASIS+SAURON data and the Schwarzschild dynamical models, as a function of the $M_{\rm BH}$ and M/L. Right Panel: Adaptivelysampled contours of $\Delta \chi^2$ between the OASIS data and the JAM models, as a function of $M_{\rm BH}$ and the anisotropy β_z . For each model the M/L was optimized to best fit the OASIS data. The three lowest contours correspond to the 1, 2, and 3σ (thick line) confidence levels, marginalized for one parameter. The black dots show the models that were actually computed, while the contours were interpolated with a thin-plate spline.

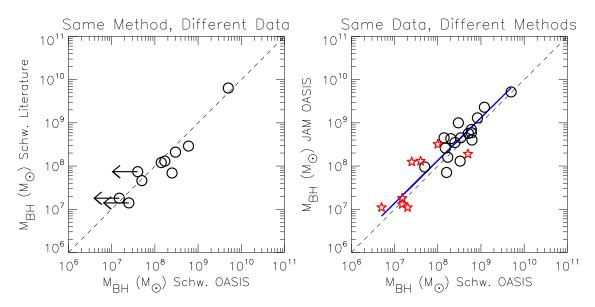


FIGURE 4. *Left Panel:* Comparison between the M_{BH} measured with our Schwarzschild models of the OASIS integral-field kinematics and published M_{BH} from [11] using HST/STIS kinematics. Upper limits in our models are indicated by an arrow. *Right Panel:* Comparison between our M_{BH} from Schwarzschild and from JAM models of the same OASIS data. Upper limits are indicated by star symbols.

REFERENCES

- 1. J. Kormendy, and D. Richstone, ARA&A 33, 581–624 (1995).
- 2. J. Magorrian, et al., AJ 115, 2285–2305 (1998).
- 3. K. Gebhardt, et al., *ApJ* **539**, L13–L16 (2000).
- 4. L. Ferrarese, and D. Merritt, *ApJ* **539**, L9–L12 (2000).
- 5. A. Marconi, and L. K. Hunt, ApJ 589, L21–L24 (2003).
- 6. N. Häring, and H.-W. Rix, ApJ 604, L89–L92 (2004).
- 7. J. Silk, and M. J. Rees, *A&A* **331**, L1–L4 (1998).
- 8. T. Di Matteo, V. Springel, and L. Hernquist, *Nature* **433**, 604–607 (2005).
- 9. L. Ferrarese, and H. Ford, Space Science Reviews 116, 523-624 (2005).
- 10. A. W. Graham, Publications of the Astronomical Society of Australia 25, 167–175 (2008).
- 11. K. Gültekin, et al., ApJ 698, 198–221 (2009).
- 12. Q. Yu, and S. Tremaine, MNRAS 335, 965–976 (2002).
- 13. A. Marconi, et al., MNRAS 351, 169–185 (2004).
- 14. T. R. Lauer, et al., ApJ 662, 808-834 (2007).
- 15. R. M. McDermid, et al., MNRAS 373, 906–958 (2006).
- 16. E. Emsellem, et al., MNRAS 352, 721–743 (2004).
- 17. E. Emsellem, G. Monnet, and R. Bacon, A&A 285, 723-738 (1994).
- 18. M. Schwarzschild, ApJ 232, 236–247 (1979).
- 19. M. Cappellari, et al., MNRAS 366, 1126–1150 (2006).
- 20. M. Cappellari, MNRAS 390, 71-86 (2008). [http://purl.org/cappellari/idl]
- 21. K. Gebhardt, et al., ApJ 583, 92–115 (2003).
- 22. D. Krajnović, R. M. McDermid, M. Cappellari, and R. L. Davies, in *"Hunting for the Dark: The Hidden Side of Galaxy Formation"*, Malta, 19-23 Oct. 2009, eds. V. P. Debattista & C. C. Popescu, AIP Conf. Ser., in press.
- 23. A. C. Seth, et al., in *"Hunting for the Dark: The Hidden Side of Galaxy Formation"*, Malta, 19-23 Oct. 2009, eds. V. P. Debattista & C. C. Popescu, AIP Conf. Ser., in press.