Multiple quantum oscillation frequencies in $YBa_2Cu_3O_{6+\delta}$ and bilayer splitting

David Garcia-Aldea and Sudip Chakravarty

Department of Physics and Astronomy, University of California Los Angeles Los Angeles, CA 90095-1547, USA

E-mail: sudip@physics.ucla.edu

Abstract. Experiments have revealed multiple quantum oscillation frequencies in underdoped high temperature superconductor $YBa_2Cu_3O_{6+\delta}$, corresponding to approximately 10% doping, which contain CuO bilayers in the unit cell. These unit cells are further coupled along the c-axis by a tunneling matrix element. A model of the energy dispersion that has its roots in the previously determined electronic structure, combined with two-fold commensurate density waves, reveals multiple electron and hole pockets. To the extent that quasiparticles of the reconstructed Fermi surface have finite residues, however small, the formation of Landau levels are the cause of these oscillations and the bilayer splitting and warping of the electronic dispersion along the direction perpendicular to the CuO-planes are firm consequences. We explore this possibility in detail and find overall consistency with experiments. An important conclusion is that bilayer splitting is considerably renormalized from the value obtained from band structure calculations. It would be extremely interesting to perform these experiments for higher values of doping. We roughly expect the splitting of the frequencies to increase with doping, but the full picture may be more complex because the density wave order parameter is also expected to decrease with doping. vanishing around the middle of the superconducting dome.

1. Introduction

The surprising quantum oscillations (QO) in both hole [1, 2, 3, 4, 5, 6, 7, 8, 9, 10, 11]and electron doped cuprates [12] have raised an important question concerning the ground state of high temperature superconductors [13]. Applied magnetic field between 35-85T has been argued to quench the superconducting fluctuations, at least to a large degree, revealing the normal state. This is not surprising in electron doped $Nd_{2-x}Ce_{x}CuO_{4}$ (NCCO), where the upper critical field H_{c2} is less than 10 T, but is somewhat surprising in hole doped cuprates where H_{c2} is extrapolated to be of order 100 T or greater [14]. One of the striking recent findings is the observation of multiple quantum oscillation frequencies [7, 15]. To understand QO in hole doped YBa₂Cu₃O_{6+ δ} (YBCO) and stoichiometric $YBa_2Cu_4O_8$ (Y124), we shall follow a reasoning based on broken translational symmetry with perhaps an unconventional order parameter, $d_{x^2-y^2}$ -density wave (DDW) [16]. The observed multiple frequencies should not only impose constraints on the theoretical models but also interpretation of experiments, as discussed recently [15]. Superficially similar results can be obtained within a mean field approximation using a spin density wave (SDW) theory, but we favour singlet DDW for numerous reasons discussed elsewhere [17]. More importantly, the quasiparticles of a singlet DDW have charge-e, spin-1/2, and a g-factor renormalized by residual Fermi liquid corrections. In the simplest treatment given here, we set g = 2. This characterization of the quasiparticles is consistent with a very recent measurement and its precise analysis [15] and perhaps eliminates any triplet order parameter, such as SDW or triplet DDW.

Not only do the experiments involving multiple quantum oscillation frequencies indicate formation of Landau levels signifying finite quasiparticle residues even in underdoped cuprates, but also indicate coherent electron motion along the direction perpendicular to the CuO-plane. A bilayer Hamiltonian corresponding to YBCO was first written down in a paper in which an interlayer tunneling theory of superconductivity was proposed [18]. This Hamiltonian was subsequently derived from a downfolding process in a band structure calculation [19]. As long as the fermionic quasiparticles exist as excitations of the normal ground state, it is impossible to deny the existence of bilayer splitting, which results from the superposition of the electronic states of the layers within a bilayer block. For each value of momentum, there is a bonding and an antibonding state that are split in energy. In the original context [18] it was argued that only in a superconducting state such a coherent linear superposition is possible. However, it is clear that the only requirement is the existence of a finite quasiparticle residue. An important effect discussed earlier [17] is that the phase of the DDW order parameter of the two layers within a bilayer block make a large difference. Even though the bilayer splitting can be substantial, the splitting of the Fermi surface areas for the out-of-phase case can be very small as compared to the in-phase case. We shall focus on these two alternatives amongst other considerations.

For many years it has been argued that the normal state of high temperature

superconductors is incoherent, especially in the underdoped regime. Here we shall focus on very low temperatures, where a sharp statement can be made. The view that the normal state is a non-Fermi liquid appears to be at variance with the striking QO experiments mentioned above. We look for consistency with recent experiments [7, 15] involving multiple frequencies, emphasizing of course the general aspects of a mean field theory. A further motivation is a measurement in a tilted magnetic field [20], where inconsistency of a scenario in which observed multiple frequencies arise from bilayersplit pockets is pointed out. The idea of probing QO with a tilted field is important, but our theoretical analyses are not in agreement with those presented in Ref. [20].

We emphasize a commensurate density wave order as the cause of Fermi surface reconstruction as revealed in quantum oscillation measurements, although some evidence for incommensuration does exist [4]. The pressing questions can hopefully be addressed in a simpler setting: Why should the Fermi liquid picture be valid for the normal state? Is the motion along the direction perpendicular to the CuO-planes (c-axis) coherent? Why do other experimental probes of the electronic structure paint a very different picture of the fermiology? In reality, no direct evidence for any kind of long range density wave order exists in the regime of interest to the QO measurements. Fluctuating order does not solve this dilemma, especially because the QO measurements require very large correlation lengths and nearly static order. The simplest possible explanation of the main aspects of the measurements call for long range order. Moreover, there are strong arguments from detailed fits to the measurements that the relatively high magnetic field is not the root of these observations [11], beyond the obvious effect of suppressing superconductivity. Indeed, previous NMR measurements in $YBa_2Cu_4O_8$ up to at least 23.2 T have shown no signatures of field induced order. Yet the QO measurements for this stoichiometric material are clear and unambiguous. Of course, NMR measurements [21] in higher fields of the order of 45T would be interesting. Given these larger issues and many others, it is not particularly attractive to focus on details such as incommensurate versus commensurate order. In any case, it was shown previously [17] that within mean field theory it is quite simple to incorporate incommensurate order with very little change of the big picture; to go beyond mean field theory is quite difficult and is not particularly fruitful without a sufficiently strong motivation. An important point with regard to DDW is that it is hidden from most common probes and its existence perhaps could have gone unnoticed.

The present manuscript is organized as follows: in Section 2 we set up the effective Hamiltonian and discuss bilayer splitting in Section 3. In Section 4 we discuss our results in a perpendicular magnetic field and in Section 5 those in a tilted field. In Section 6 we discuss how variation of parameters provide contrasting evidence of the out-of-phase versus in-phase DDW order. In Sec. 7 we discuss in detail the temperature dependences and the oscillation magnitudes of both the magnetization and the specific heat within the Lifshitz-Kosevich-Luttinger formula but with Dingle factors reflecting vortex scattering rate in the mixed state. Section 8 contains remarks regarding unresolved puzzles.

2. Hamiltonian

We consider a tight-binding Hamiltonian, H_0 , which captures correctly the bilayer splitting and the matrix elements between the unit cells; see Figure 2:

$$H_{0} = \sum_{j,\mathbf{k}} \sum_{n=1}^{2} \epsilon(\mathbf{k}) c_{n,j}^{\dagger}(\mathbf{k}) c_{n,j}(\mathbf{k}) - \sum_{j,\mathbf{k}} t_{\perp}(\mathbf{k}) c_{1,j}^{\dagger}(\mathbf{k}) c_{2,j}(\mathbf{k}) + h.c.$$

$$- t_{c} \sum_{j,\mathbf{k}} c_{1,j+1}^{\dagger}(\mathbf{k}) c_{2,j}(\mathbf{k}) + h.c.$$
(1)

The fermion annihilation operator $c_{n,j}(\mathbf{k})$ depends on the bilayer index n within the

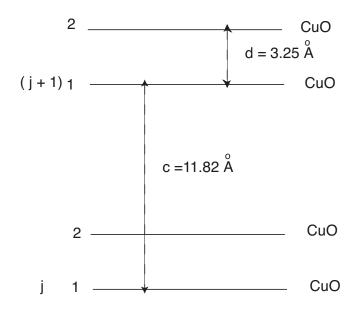


Figure 1. Bilayer structure of $YBa_2Cu_3O_{6+\delta}$. Each unit cell contains a bilayer CuO block. Note that tunneling matrix elements within a bilayer unit and between the nearest neighbour planes between the unit cells are kept; other matrix elements are exponentially smaller.

unit cell and the index j refers to the unit cell. The spin indices are suppressed and $\mathbf{k} = (k_x, k_y)$ is a two-dimensional vector. Only the hopping matrix element, t_c , between the nearest neighbor planes of two adjacent unit cells are kept, as the tunnelling matrix elements to further neighbour planes are considerably smaller. For simplicity t_c is assumed to be momentum independent, as very little is known about its precise form. This assumption will have little effect on our analysis. The bilyaer matrix element corresponding to $YBa_2Cu_3O_{6+\delta}$ is [18]

$$t_{\perp}(\mathbf{k}) = \frac{t_{\perp}}{4} \left[\cos(k_x a) - \cos(k_y a) \right]^2, \tag{2}$$

where a is the in-plane lattice constant, ignoring slight orthorhombicity. H_0 can be further simplified by the canonical transformation [22],

$$c_n(\mathbf{k}, k_z) = \frac{1}{\sqrt{M}} \sum_j c_{n,j}(\mathbf{k}) e^{ik_z [jc + (n-1)d]} e^{\mp i\phi(k_z)/2},$$
(3)

which diagonalizes it in the momentum space. Note the additional phase factors, $e^{-i\phi(k_z)}$ for n = 1 and $e^{+i\phi(k_z)}$ for n = 2. The choice of the phase $\phi(k_z) = -k_z d$ preserves the fermion anticommutation rules and results in an energy spectrum that is periodic in $2\pi/c$, which preserves the periodicity of the conventional unit cell. The 2 × 2 bilayer block is still not diagonal and must be diagonalized further to obtain the quasiparticle dispersion. Note that t_c is a matrix element between the nearest neighbour planes of the two bilayer blocks and will be chosen to be an adjustable parameter. The canonical transformation leads to

$$H_0 = \sum_{k_z, \mathbf{k}} \left\{ \sum_{n=1}^2 \epsilon_{\mathbf{k}} c_n^{\dagger}(k_z, \mathbf{k}) c_n(k_z, \mathbf{k}) - [t_{\perp}(\mathbf{k}) + t_c e^{-ik_z c}] c_1^{\dagger}(k_z, \mathbf{k}) c_2(k_z, \mathbf{k}) + h.c. \right\}$$
(4)

We use a common band structure [19, 23],

$$\epsilon_{\mathbf{k}} = -2t(\cos k_x a + \cos k_y a) + 4t' \cos k_x a \cos k_y a - 2t''(\cos 2k_x a + \cos 2k_y a).$$
(5)

with t' = 0.32t and $t'' = \frac{1}{2}t'$, but t is chosen to be $t \approx 0.1eV$. This renormalized value of t, as compared to the band structure value of 0.38eV, seems to be phenomenologically more appropriate in the underdoped regime of interest to us. However, the specific results pertaining to the ground state at T = 0 are independent of the magnitude of t; even if we had chosen t = 0.38eV, the results would have been the same provided the remaining parameters are chosen proportionately. This is no longer be true when we consider the $T \neq 0$ properties discussed in Sec. 6. We shall first choose $t_{\perp} = 0.05t$ and $t_c = 0.013t$; these parameters are expected to be highly renormalized in the underdoped regime. Even when bilayer splitting is clearly observed in angle resolved photoemission spectroscopy (ARPES) in heavily overdoped Bi₂Sr₂CaCu₂O_{8+ δ} (Bi2212) [24], the actual magnitude of t_{\perp} is severely overestimated by the band structure calculations, 300 meV, as opposed to the observed 88 meV. In the underdoped regime, the band structure value is likely to be more unreliable because of strong correlation effects. In Sec. 6 we shall see how the variation of t_{\perp} affects the principal conclusions.

The 2×2 Hamiltonian has the eigenvalues

$$\lambda_{\pm}(k_z, \mathbf{k}) = \epsilon_{\mathbf{k}} \pm \sqrt{t_c^2 + t_{\perp}(\mathbf{k})^2 + 2t_c t_{\perp}(\mathbf{k}) \cos k_z c} .$$
(6)

It is interesting to note that with our choice of the phase of the fermion operators the distance between the layers in a bilayer block, d, does not appear explicitly in the spectrum, only implicitly in the magnitude of the hopping matrix elements. The above result is very different from the conventional warping of layered materials that contain only one electronically active plane per unit cell, which leads to a dispersion $\epsilon_{\mathbf{k}} - 2t_c \cos k_z c$. It is clear that the two bilayer split bands are warped differently as a function of k_z , as seen in Figure 2. As long as t_c is nonzero, the splitting at the nodal locations $(\pi/2a, \pi/2a)$ is non-zero. We now fold the Brillouin zone to the reduced Brillouin zone (RBZ) bounded by $k_y \pm k_x = \pm \pi/a$, corresponding to the two-fold commensurate singlet DDW order parameter and augment H_0 by H':

$$H' = \sum_{k_z, \mathbf{k} \in RBZ} \left[i \, W_{\mathbf{k}} c_1(k_z, \mathbf{k})^{\dagger} c_1(k_z, \mathbf{k} + \mathbf{Q}) + h.c. \right] + (1 \to 2), \tag{7}$$

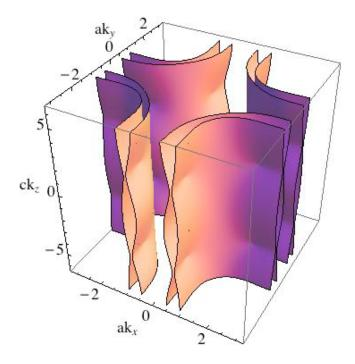


Figure 2. A greatly exaggerated illustration of warping of the bilayer split bands plotted in the extended zone $-2\pi \leq k_z c \leq 2\pi$, $-\pi \leq k_x a \leq \pi$, and $-\pi \leq k_y a \leq \pi$.

where $\mathbf{Q} = (\pi/a, \pi/a)$ and the DDW gap $W_{\mathbf{k}}$ is real and is given by

$$W_{\mathbf{k}} = \frac{W_0}{2} (\cos k_x a - \cos k_y a). \tag{8}$$

Note that the DDW order parameters are chosen to be in-phase for the layers. To reproduce the experimental frequencies we require a somewhat large value of $W_0 = 0.85t$ within our mean field approximation; in Sec. 6 we shall consider a small variation of this parameter.

The singlet DDW condensate is defined by [25]

$$\langle c_{n',\sigma'}^{\dagger}(\mathbf{k}',k_z)c_{n,\sigma}(\mathbf{k},k_z)\rangle = iW_{\mathbf{k}}\,\delta_{\sigma',\sigma}\delta_{n',n}\delta_{\mathbf{k}',\mathbf{k}+\mathbf{Q}},\tag{9}$$

Note that it involves $\delta_{\sigma',\sigma}$ for spin indices. This is the reason why the spin indices can be conveniently suppressed. This is a particle-hole condensate that breaks the following symmetries: translation by a lattice spacing, time reversal, parity, and a rotation by $\pi/2$, while the product of any two are preserved. The order parameter corresponds to angular momentum $\ell = 2$. Since there is no exchange symmetry between a particle and a hole, the orbital wave function does not determine the spin wave function. Therefore, there is also a corresponding triplet DDW, which consists of a staggered pattern of circulating spin currents [25], as opposed to a staggered pattern circulating charge currents. In the present work, we shall consider only the singlet DDW order and make only brief remarks regarding the triplet DDW at the very end. The staggering is determined by the wave vector \mathbf{Q} .

3. Bilayer splitting

The combined Hamiltonian $H_0 + H'$ can be written in terms of the four component spinor $\Psi^{\dagger}(\mathbf{k}, k_z) = \{c_1^{\dagger}(\mathbf{k}, k_z), c_1^{\dagger}(\mathbf{k} + \mathbf{Q}, k_z), c_2^{\dagger}(\mathbf{k}, k_z), c_2^{\dagger}(\mathbf{k} + \mathbf{Q}, k_z)\}$, suppressing once again the spin indices, which is irrelevant for a singlet DDW order parameter. In terms of this spinor the combined Hamiltonian is

$$\mathbb{H} = \sum_{\mathbf{k}\in RBZ, k_z} \Psi^{\dagger}(\mathbf{k}, k_z) \mathbb{A}\Psi(\mathbf{k}, k_z)$$
(10)

where

$$\mathbb{A} = \begin{pmatrix} \epsilon_{\mathbf{k}} & iW_{\mathbf{k}} & -t_{\perp}(\mathbf{k}) - t_{c}e^{-ick_{z}} & 0\\ -iW_{\mathbf{k}} & \epsilon_{\mathbf{k}+\mathbf{Q}} & 0 & -t_{\perp}(\mathbf{k}) - t_{c}e^{-ick_{z}}\\ -t_{\perp}(\mathbf{k}) - t_{c}e^{ick_{z}} & 0 & \epsilon_{\mathbf{k}} & iW_{\mathbf{k}}\\ 0 & -t_{\perp}(\mathbf{k}) - t_{c}e^{ick_{z}} & -iW_{\mathbf{k}} & \epsilon_{\mathbf{k}+\mathbf{Q}} \end{pmatrix}.$$
(11)

Note that the DDW order parameters in the two 2×2 diagonal blocks are in phase. The *in-phase* DDW order parameter corresponds to "ferromagnetically" aligned staggered circulating currents in the layers within a bilayer block. The four eigenvalues of the matrix \mathbb{A} are

$$\lambda_{1\pm}^{s}(\mathbf{k}) = \frac{\epsilon_{\mathbf{k}} + \epsilon_{\mathbf{k}+\mathbf{Q}}}{2} \pm \left| \sqrt{\left(\frac{\epsilon_{\mathbf{k}} - \epsilon_{\mathbf{k}+\mathbf{Q}}}{2}\right)^{2} + W_{\mathbf{k}}^{2}} - \sqrt{t_{c}^{2} + t_{\perp}(\mathbf{k})^{2} + 2t_{c}t_{\perp}(\mathbf{k})\cos k_{z}c} \right|, (12)$$

and

$$\lambda_{2\pm}^{s}(\mathbf{k}) = \frac{\epsilon_{\mathbf{k}} + \epsilon_{\mathbf{k}+\mathbf{Q}}}{2} \pm \left(\sqrt{\left(\frac{\epsilon_{\mathbf{k}} - \epsilon_{\mathbf{k}+\mathbf{Q}}}{2}\right)^{2} + W_{\mathbf{k}}^{2}} + \sqrt{t_{c}^{2} + t_{\perp}(\mathbf{k})^{2} + 2t_{c}t_{\perp}(\mathbf{k})\cos k_{z}c}\right) (13)$$

For a particle-hole condensate, when measured from the chemical potential, the spectra are

$$E_{1\pm}^s(\mathbf{k}) = \lambda_{1,\pm}^s(\mathbf{k}) - \mu, \tag{14}$$

$$E_{2\pm}^s(\mathbf{k}) = \lambda_{2\pm}^s(\mathbf{k}) - \mu. \tag{15}$$

because both $\epsilon(\mathbf{k})$ and $\epsilon(\mathbf{k} + \mathbf{Q})$ are equally shifted by μ . If, on the other hand, the staggered circulating currents are "antiferromagnetically" aligned within a bilayer block [17], that is, $iW_{\mathbf{k}}$ is replaced by $-iW_{\mathbf{k}}$ in the lower 2 × 2 diagonal block (*out-of-phase*), the corresponding eigenvalues are

$$\lambda_{1\pm}^{a}(\mathbf{k}) = \frac{\epsilon_{\mathbf{k}} + \epsilon_{\mathbf{k}+\mathbf{Q}}}{2} \pm \left\{ W_{\mathbf{k}}^{2} + \left(\left| \frac{\epsilon_{\mathbf{k}} - \epsilon_{\mathbf{k}+\mathbf{Q}}}{2} \right| - \sqrt{t_{c}^{2} + t_{\perp}(\mathbf{k})^{2} + 2t_{c}t_{\perp}(\mathbf{k})\cos k_{z}c} \right)^{2} \right\}^{1/2}, (16)$$
and

and

$$\lambda_{2\pm}^{a}(\mathbf{k}) = \frac{\epsilon_{\mathbf{k}} + \epsilon_{\mathbf{k}+\mathbf{Q}}}{2} \pm \left\{ W_{\mathbf{k}}^{2} + \left(\left| \frac{\epsilon_{\mathbf{k}} - \epsilon_{\mathbf{k}+\mathbf{Q}}}{2} \right| + \sqrt{t_{c}^{2} + t_{\perp}(\mathbf{k})^{2} + 2t_{c}t_{\perp}(\mathbf{k})\cos k_{z}c} \right)^{2} \right\}^{1/2}.(17)$$

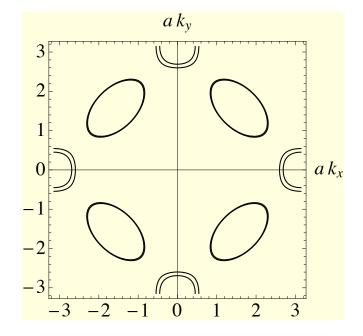


Figure 3. Bilayer splitting of the Fermi surfaces for the in-phase DDW order parameter. The cut is at $k_z = 0$ where the splitting is maximal. For clarity the contours are plotted in the extended zone.

Once again, measured from μ , we have

$$E_{1\pm}^a(\mathbf{k}) = \lambda_{1,\pm}^a(\mathbf{k}) - \mu, \tag{18}$$

$$E_{2\pm}^a(\mathbf{k}) = \lambda_{2,\pm}^a(\mathbf{k}) - \mu. \tag{19}$$

The contour plots for the Fermi surfaces corresponding to $\lambda_{1\pm}^s$ and $\lambda_{2\pm}^s$ for $k_z = 0$ are shown in Figure 3. It is clear that while the electron pockets are observably split, the splitting of the hole pockets is much smaller. The chemical potential, $\mu = -0.78t$, was adjusted to yield approximately 10.3% hole doping. For identical set of parameters, the splitting for the out-of-phase eigenvalues, $\lambda_{1\pm}^a$ and $\lambda_{2\pm}^a$, is considerably smaller, as shown in Figure 4. It would be incorrect, however, to infer that the splitting is exactly zero; see Table 2 below. Note that the absolute value of t does not change the frequencies because $\epsilon_F(\mathbf{k};\alpha t,\alpha t',\alpha t'',\alpha t_{\perp},\alpha t_c,\alpha W_0) = \alpha \epsilon_F(\mathbf{k};t,t',t'',t_{\perp},t_c,W_0)$, as long as we also let $\mu \to \alpha \mu$.

4. Magnetic field perpendicular to the CuO-plane: Onsager relation

Quantum oscillation frequencies can be obtained from the extremal areas, $\mathcal{A}(\epsilon_F)$, of the Fermi surface perpendicular to the applied magnetic field [26]. The Onsager relation for the frequency F is

$$F = \frac{\hbar c}{2\pi e} \mathcal{A}(\epsilon_F).$$
⁽²⁰⁾

Of course, this formula presupposes that the quasiclassical approximation is valid and there are no significant magnetic breakdown effects.

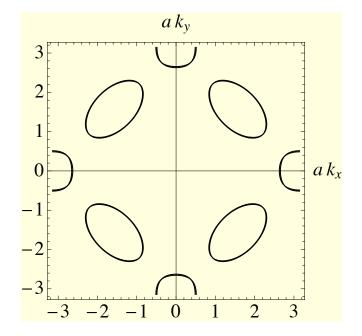


Figure 4. Bilayer splitting of the Fermi surfaces for the out-of-phase DDW order parameter. The cut is at $k_z = 0$. For clarity the contours are plotted in the extended zone.

Given the electronic structure, the doping dependence can be obtained from noting that there are two hole pockets within the RBZ and one electron pocket. These are further split by the bilayer coupling and warped by the k_z dependence. Taking into account two spin directions, the doping fraction of a given electron pocket corresponding to the bilayer bonding band b, x_e^b is

$$x_e^b = 2\frac{2a^2c}{(2\pi)^3} \int_0^{\pi/a} dk_x \int_0^{\pi/a} dk_y \int_{-\pi/c}^{\pi/c} dk_z \ \theta \left(\mu - \epsilon^b(\mathbf{k}, k_z)\right).$$
(21)

There is an identical expression for the antibonding contribution x_e^a . Similarly the two hole pockets contribute an amount x_h^b given by

$$x_h^b = 2\frac{2a^2c}{(2\pi)^3} \int_0^{\pi/a} dk_x \int_0^{\pi/a} dk_y \int_{-\pi/c}^{\pi/c} dk_z \; \theta\left(\epsilon^b(\mathbf{k}, k_z) - \mu\right), \tag{22}$$

with an identical antibonding contribution x_h^a . The total hole doping per CuO-plane is then

$$x_h = \frac{1}{2}(x_h^b + x_h^a - x_e^b - x_e^a).$$
(23)

The frequencies for the in-phase order parameter are given in Table 1. The parameters were chosen, but not particularly optimized, to be similar to the observed frequencies [7] 540 ± 15 T, 630 ± 40 T, 450 ± 15 T and 1130 ± 20 T. Out of 4 theoretically predicted frequencies corresponding to the electron pocket only 3 are observed. The fourth observed frequency at 1130T could correspond to the hole pocket that is split very little. Alternately, it may also be a harmonic. It has been puzzle for some

Table 1. Bilayer split frequencies for the in-phase DDW order. Here $t_{\perp} = 0.05t$, $t_c = 0.013t$ and doping is approximately ~ 10.3%. The band parameters are given in the text. The electron pocket is labelled as e-pocket and the hole pocket as the h-pocket.

e-pocket $(k_z = 0)$	e-pocket $(k_z = \pi/c)$	h-pocket $(k_z = 0)$	h-pocket $(k_z = \pi/c)$
711 T	659 T	$1051 {\rm T}$	1032 T
480 T	534 T	997 T	1015 T

Table 2. Bilayer split frequencies for the out-of-phase DDW order. The parameters are the same as in Table 1.

e-pocket $(k_z = 0)$	e-pocket $(k_z = \pi/c)$	h-pocket $(k_z = 0)$	h-pocket $(k_z = \pi/c)$
617 T	609 T	1044 T	1031 T
573 T	585 T	1002 T	1016 T

time [27, 28, 29, 11, 30, 31] as to why the hole pocket frequencies have such weak or non-existent signatures in quantum oscillation measurements.

In contrast, the out-of-phase frequencies (Table 2) do not resemble the experimental observations [7]. We provide an alternate picture in Sec. 6 based on the experiment in Ref. [15]. Within the mean field approximation adopted here, it is not possible to distinguish between the in-phase and the out-of-phase cases [17] as far as the electronic energy is concerned. For this one would need a detailed microscopic Hamiltonian. This is outside the scope of the present investigation. We therefore rely on experiments to distinguish between the two cases.

5. Tilted magnetic field

In this section we calculate the effect of tilted magnetic field on quantum oscillations [32]. In Figure 5 we show a cut of the Fermi surface with the plane $k_y = -\pi/a$. The intersection with the plane A is given by

$$\epsilon_F \left(k_x, k_y, k_x \tan \varphi \right) = \mu \tag{24}$$

If the Fermi surface does not depend k_z , the area \mathcal{A}_O will be constant for all planes perpendicular to $k_z = 0$, and the area in the plane A will be given by $\mathcal{A}_A = \mathcal{A}_O / \cos \varphi$ with a constant value of \mathcal{A}_O . However, given the dependence on k_z , the area is

$$\mathcal{A}_{A}(\varphi)\cos\varphi = \int_{-\pi/a}^{-\pi/a} dk_{x} \int_{-\pi/a}^{-\pi/a} dk_{y}\theta \left[\epsilon_{F}\left(k_{x},k_{y},k_{x}\tan\varphi\right) - \mu\right], \qquad (25)$$

which can be computed numerically. The above result corresponds to $k_z = 0$. More generally, when the plane O is situated at an arbitrary value of k_z , we get

$$\mathcal{A}_A(k_z,\varphi)\cos\varphi = \int_{-\pi/a}^{-\pi/a} dk_x \int_{-\pi/a}^{-\pi/a} dk_y \theta \left[\epsilon_F(k_x,k_y,k_z+k_x\tan\varphi)-\mu\right].$$
 (26)

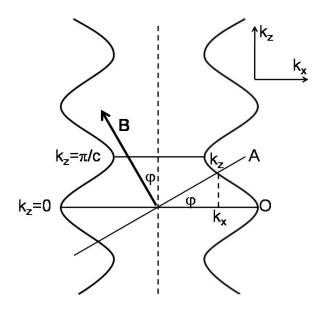


Figure 5. A cut of the Fermi surface of a pocket by a plane $k_y = -\pi/a$. **B** is the applied magnetic tilted at an angle φ .

Note that Equation 26 is valid for angles $\varphi \leq \varphi_{max}$ such that

$$\tan\varphi_{max} = \frac{\pi/c}{\pi/a} = \frac{a}{c} \tag{27}$$

Beyond this maximum angle, there are discontinuous jumps, and we do not attempt to treat this case. For hole pockets the frequencies are summarized in Figure 6. Similarly for the electron pockets the frequencies are shown in Figure 7. Note that the vertical scales are different in Figures 6 and 7. It is also interesting to note how the frequencies are sequentially split as we first turn on t_{\perp} and then t_c , which is shown in Figure 8 for the magnetic field in the direction k_z .

In Figure 9 we illustrate the warping along k_z for an electron pocket. We represent a cut for $k_x = 0$ that yields $k_y a$ around 2.64. The vertical line at the center corresponds to a model where $t_{\perp} = t_c = 0$. The two vertical lines at the left and the right of the figure show the splitting when $t_{\perp} \neq 0$. The line on the left corresponds to the outer pocket and the line on the right to the inner pocket. As we turn on t_c , the warping is seen as two curved lines. It is clear that the warping has opposite sense for the outer and the inner pockets. The bilayer splitting can be seen from the displacement of the left line by 0.0334 from the central line, while the right line is displaced by 0.0379 in the oposite

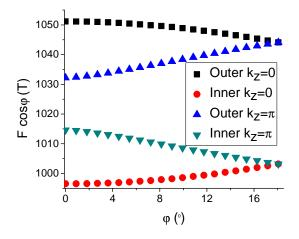


Figure 6. Hole pocket frequencies as a function of the tilt angle φ .

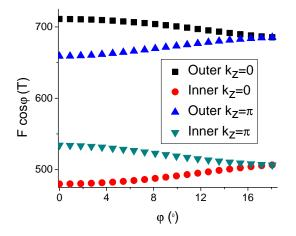


Figure 7. Electron pocket frequencies as a function of the tilt angle φ .

direction. The splitting induced by t_{\perp} is therefore not symmetric. To calculate the warping we can compute distance between the lines at $k_z = 0$, obtaining 0.00937 for the outer pocket and 0.0119 for the inner one. At $k_z = \pm \pi/c$, 0.00958 is the displacement for the outer pocket and 0.01158 is the displacement for the inner one. These numbers encode two important facts: first, the warping is different for the inner and the outer pockets, and, second, it cannot be modeled with a simple cosine dependence.

6. Variation of parameters

Here we vary the parameters to see how the results change. The focus is the difference between the out-of-phase and the in-phase DDW order parameters. We have already seen that there is a qualitative distinction between them. However, given the recent

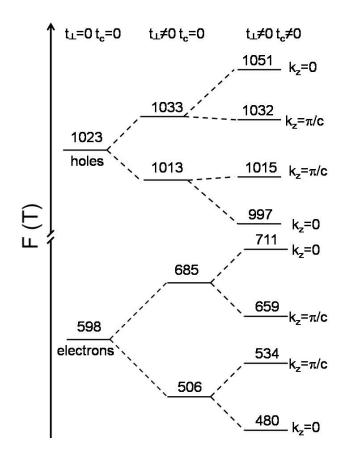


Figure 8. The hierarchy of frequency splitting for in-phase DDW order parameter with the magnetic field normal to the CuO-plane, as we sequentially turn on t_{\perp} and t_c , not to scale.

measurements [15], we would like to see if one or the other can be made more consistent with these experiments. We stress that the phenomenological nature of our work precludes us from fitting parameters with certainty, nor is it our intention. We only look for some qualitative insights. However, since in this section we shall be computing the oscillatory part of the thermodynamic potential, as a function of temperature and magnetic field, not just the frequencies, a good estimate of the leading tight-binding matrix element t is necessary for materials relevant for quantum oscillation experiments. Since there are no reliable ARPES for YBCO, the next best we can do is to rely on the recent tight-binding fit to the measured ARPES in Y124 [33], a system in which good quantum oscillations have been observed. Except for t, the ratios of the remaining band parameters to t are not very different from the band structure results given below Equation 4. Thus, we simply take over the value of t determined from ARPES in Y124, which is t = 0.154 eV (the average of the fit to the bonding and the antibonding bands). Additionally, we would like to see if one can tolerate a much larger value of bilayer matrix element, t_{\perp} , as compared to the earlier section and still find consistency with experiments. We shall see that this is indeed possible, but only for the out-of-phase

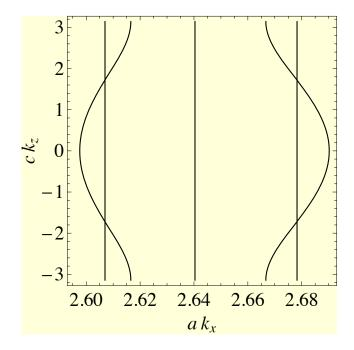


Figure 9. Warping of the bilayer split electron pockets.

Table 3. Bilayer split frequencies for the out-of-phase DDW order parameter. Here $t_{\perp} = 0.12t$ and doping is $\approx 10.7\%$. The band structure parameters, t' and t'', are unchanged, t' = 0.32t and t'' = 0.5t, but $W_0 = 0.9t$, where t = 0.154 eV.

e-pocket $(k_z = 0)$	e-pocket $(k_z = \pi/c)$	h-pocket $(k_z = 0)$	h-pocket $(k_z = \pi/c)$
538 T	535 T	1034 T	1015 T
461 T	474 T	975 T	993 T

DDW order parameter.

In this section we keep all the band structure parameters fixed, including t_c , but more than double the bilayer matrix element to $t_{\perp} = 0.12t = 0.0185$ eV, resulting in a splitting of 37 meV, which is reasonable compared to the overdoped Bi2212, where it is measured to be 88 meV; one expects renormalization with underdoping. To keep the doping level more or less fixed ($\approx 10.7\%$), we set $\mu = -0.775t$ and $W_0 = 0.9t$. The resulting oscillation frequencies are shown in Table 3, and the Fermi surfaces at $k_z = 0$ are plotted in Fig. 11. The two groups of electron pocket frequencies are close to each other and so are the two groups of hole pocket frequencies despite much larger bilayer splitting. The warping of the outer electron pocket is only 3 T and that of the inner pocket is 13 T. It is even possible to tolerate larger t_{\perp} , but we have not explored it further. It is again useful to examine the frequency diagram. This is shown in Fig. 10 and is quite different from Fig. 8.

In contrast, for the same set of parameters, as above, the in-phase DDW results in frequencies that are no longer close to the recent experiments [15] as shown in Table 4.

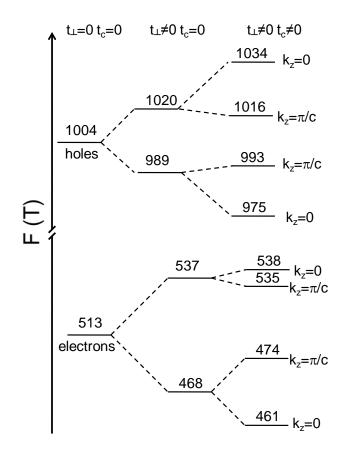


Figure 10. The hierarchy of frequency splitting for out-of-phase DDW order parameter with the magnetic field normal to the CuO-plane, as we sequentially turn on t_{\perp} and t_c , not to scale.

Table 4. Bilayer split frequencies for the in-phase DDW order parameter. Here $t_{\perp} = 0.12t$ and doping is $\approx 10.7\%$. The band structure parameters are unchanged, t' = 0.32t and t'' = 0.5t, but $W_0 = 0.9t$, where t = 0.154 eV. Compare with Table 3.

e-pocket $(k_z = 0)$	e-pocket $(k_z = \pi/c)$	h-pocket $(k_z = 0)$	h-pocket $(k_z=\pi/c)$
750 T	699 T	1046 T	1022 T
250 T	307 T	965 T	988 T

The warping of the outer electron pocket is 51 T and that of the inner electron pocket is 57 T.

6.1. Cyclotron masses and the second derivatives of the extremal areas

In the following section we shall need the cyclotron masses and the second derivatives of the extremal areas. These are calculated numerically and are sumarized in Table 5 and Table 6. The second derivatives of the extremal areas with respect to k_z are more difficult to calculate. We fit the areas near $k_z = 0$ and $k_z = \pi$ by a fourth order

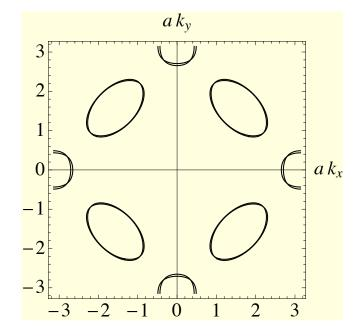


Figure 11. Bilayer splitting for the out-of-phase DDW order parameter. The cut is at $k_z = 0$. For clarity the contours are plotted in the extended zone. Here $t_{\perp} = 0.12t$ and doping is $\approx 10.7\%$. The band structure parameters, t' and t'', are unchanged, t' = 0.32t and t'' = 0.5t, but $W_0 = 0.9t$, where t = 0.154 eV.

Table 5. Cyclotron masses in units of the free electron mass for the out-of-phaseDDW order parameter.

e-pocket $(k_z = 0)$	e-pocket $(k_z = \pi/c)$	h-pocket $(k_z = 0)$	h-pocket $(k_z = \pi/c)$
1.67	1.64	0.99	0.97
1.47	1.49	0.93	0.95

polynomial with only even terms (odd terms are zero within numerical precision)

$$\mathcal{A} \approx \mathcal{A}_0 + \frac{\mathcal{A}_2}{2} (k_z c)^2 + \frac{\mathcal{A}_4}{24} (k_z c)^4 \tag{28}$$

$$\mathcal{A} \approx \mathcal{A}_0 + \frac{\mathcal{A}_2}{2} \left[(k_z c) - \pi \right]^2 + \frac{\mathcal{A}_4}{24} \left[(k_z c) - \pi \right]^4$$
(29)

It is interesting to note that while the cyclotron masses depend on the in-plane hopping matrix element t, the second derivatives of the extremal areas are independent of t.

7. Oscillation amplitudes of specific heat and magnetization

Within Fermi liquid theory Luttinger [34] has shown that the thermodynamic potential is given by $(\beta = 1/k_BT)$

$$\Omega = -\frac{1}{\beta} \sum_{r} \ln\left[1 + e^{\beta(\mu - E_r)}\right] \tag{30}$$

	\mathcal{A}_0	\mathcal{A}_2	\mathcal{A}_4
h-pocket $(k_z = 0)$	1.45542	-0.00804	-0.00051
h-pocket $(k_z = 0)$	1.37238	0.00776	-0.00488
e-pocket $(k_z = 0)$	0.75696	-0.00119	-0.00305
e-pocket $(k_z = 0)$	0.64928	0.00902	-0.02421
h-pocket $(k_z = \pi/c)$	1.43000	0.04116	-1.16330
h-pocket $(k_z = \pi/c)$	1.39761	-0.04102	1.18022
e-pocket $(k_z = \pi/c)$	0.75315	0.00269	-0.01303
e-pocket $(k_z = \pi/c)$	0.66771	-0.00862	0.00637

Table 6. The fitting coefficients of the extremal areas.

where $\{E_r\}$ constitute the spectra of elementary excitations behaving like independent particles in a magnetic field, including Fermi liquid corrections; r denotes the collection of quantum numbers: the Landau level n, k_z , and the spin σ . The spectra $\{E_r\}$ in a crystalline solid in high magnetic fields are of course not easy to calculate, especially if we have to include bilayer splitting and the DDW order discussed above, but a rigorous answer can be given within an asymptotic expansion. Luttinger has shown that the problem maps onto to that solved by Lifshitz and Kosevich (LK) [35] in which the thermodynamic potential depends on the extremal areas of closed orbits, the derivative of the areas with respect to energy at the chemical potential, and the second derivative of the extremal areas with respect to k_z . The beauty of this approach is that it is not necessary to know E_r explicitly. Thus, even given the complexity of the present problem, the procedure to calculate the oscillatory part of the thermodynamic potential is straightforward. As with all asymptotic expansions, the validity of the procedure far surpasses what we may naively perceive to be the regime of validity. Thus the LK formula has stood the test of time, especially with Luttinger's Fermi liquid corrections.

For simplicity, in this section we shall consider magnetic field only in the *c*-direction. Taking into account only the fundamental frequencies, F_i , the oscillatory part of Ω is

$$\frac{\Omega}{V} \propto -H^{5/2} \sum_{i} \frac{1}{m_i^*} \left| \frac{\partial^2 S_i}{\partial k_z^2} \right|^{-1/2} \psi\left(\lambda_i\right) \cos\left[\frac{2\pi F_i}{H} \pm \frac{\pi}{4}\right] \cos\left(\pi \frac{m_i^*}{m}\right).$$
(31)

The phase $\pm \pi/4$ correspond to positive or negative sign of the second derivative of the extremal area with respect to k_z . The sum is over all extremal surfaces, and m_i^* is the cyclotron effective mass given by (*m* is free electron mass)

$$m_i^* = \frac{\hbar^2}{2\pi} \left| \frac{\partial S_i}{\partial \mu} \right|,\tag{32}$$

 $\left|\frac{\partial^2 S_i}{\partial k_z^2}\right|$ is the second derivative of the area of the Fermi surface with respect to k_z . The argument of the function

$$\psi\left(\lambda_{i}\right) = \frac{\lambda_{i}}{\sinh\lambda_{i}} \tag{33}$$

is

$$\lambda_i = \frac{2\pi^2 k_B T}{\hbar \omega_{ci}^*} \tag{34}$$

The cyclotron frequencies are given by $\omega_{ci}^* = eH/m_i^*c$. The oscillatory part of the specific heat is then

$$\frac{C_V^{osc}}{V} \propto -TH^{1/2} \sum_i m_i^* \left| \frac{\partial^2 S_i}{\partial p_z^2} \right|^{-1/2} \psi''(\lambda_i) \cos\left[\frac{2\pi F_i}{H} \pm \frac{\pi}{4} \right] \cos\left(\pi \frac{m_i^*}{m}\right), (35)$$

where $\psi''(\lambda)$ is the second derivative of $\psi(\lambda)$ with respect to λ . Similarly, the leading oscillatory term of the magnetization is

$$\frac{M^{osc}}{V} \propto -H^{1/2} \sum_{i} \frac{F_i}{m_i^*} \left| \frac{\partial^2 S_i}{\partial p_z^2} \right|^{-1/2} \psi\left(\lambda_i\right) \cos\left[\frac{2\pi F_i}{H} \pm \frac{\pi}{4}\right] \cos\left(\pi \frac{m_i^*}{m}\right).$$
(36)

These results need to be supplemented by the Dingle factors that damp the oscillations due to scattering from defects or vortices in the vortex liquid state or both. We expect that the total scattering rate to be given by the combination of defect and vortex scattering rates

$$\frac{\hbar}{\tau} = \frac{\hbar}{\tau_d} + \frac{\hbar}{\tau_v} \tag{37}$$

Moreover, these scattering rates must depend on the particular extremal area, i, under consideration. The calculation of the Dingle factors

$$\mathcal{D}_i = e^{-\pi/\omega_{ci}^* \tau_i},\tag{38}$$

especially in the mixed phase including disorder, with coexisting fluctuating *d*-wave superconducting order parameter and DDW, is a daunting task. Previously, we have shown rigorously that almost any form of conventional disorder due to defects in a pure DDW state suppresses the electron pockets more than the hole pockets. For the vortex scattering rate, however, an approximate treatment based on a paper by Stephen [36] led to an interesting prediction relating the Dingle factors of electron and hole pockets (not including bilayer splitting) in the commensurate case, which is

$$\left(\frac{\hbar}{\omega_c \tau_v}\right)_h \approx \sqrt{2} \left(\frac{\widetilde{m}}{m^*}\right)^{3/2} \left(\frac{\hbar}{\omega_c \tau_v}\right)_e \tag{39}$$

where \tilde{m} is a characteristic scale having the dimension of mass corresponding to the massless nodal fermions of the DDW (!), and m^* is the cyclotron mass corresponding to the electron pocket as defined above (note that the notations are different here from Ref. [29]), which in turn is very close to the band mass defined by expanding around the bottom of the electron pocket. Although the precise numerical relation is difficult to control, it is reasonable to set $\mathcal{D}_h = \mathcal{D}_e^{\alpha}$, with $\alpha = 1.5 - 4.5$ for phenomenological purposes; we had estimated this parameter earlier to be 4.4 [29].

7.1. Specific heat and magnetization

With the frequencies given in Table 3, the cyclotron masses in Table 4, and the second derivatives of the areas in Table 5, we can compute the oscillatory parts of the specific heat and the magnetization provided we can make reasonable estimates of the Dingle factors. The Dingle factor for electrons is a bit more controlled because the band mass obtained obtained by expanding around the antinodal points is quite consistent with the computed cyclotron masses. Assuming that samples have negligible disorder, we shall estimate the scattering rate of the electrons to be given by the vortex scattering rate, which, following an analysis of Stephen [36], was found to be [17, 29]

$$\left(\frac{1}{\tau_v}\right)_e = \frac{\Delta_0^2}{\hbar} \left(1 - \frac{H}{H_{c2}}\right) \sqrt{\frac{\pi}{|\mu| \hbar \omega_c}} \tag{40}$$

where Δ_0 is the magnitude of the T = 0 superconducting gap, which we set to be $\approx 10 \text{meV}$ for the relevant doping range. The cyclotron frequency $\omega_c = eH/m^*c$, with m^* given in Table 4. With the present set of parameters, and with the average value of m^* , we find that

$$\left(\frac{1}{\tau_v}\right)_e \approx 8.5 \times 10^{12} \,\mathrm{s}^{-1}.\tag{41}$$

where we used, as a typical case, H = 40 T and $H_{c2} \approx 100$ T. We believe that this gives the correct order of magnitude; for the earlier set of parameters we estimated it to be $3 \times 10^{12} \text{ s}^{-1}$ [17]. The Dingle factors of the holes are more complex [17, 29] because it has to be estimated taking into account the nodal fermions for DDW, but it is not unreasonable to assume $\alpha \approx 2$ in the relation $\mathcal{D}_h = \mathcal{D}_e^{\alpha}$, uniformly for all electron and hole pockets.

The computed specific heat at four representative temperatures are shown in Fig. 12. It is interesting to note that there is a π -phase shift from high to low temperatures. The same results are visualized in a 3D-plot in Fig. 13. As a function of temperature and magnetic field the oscillations go through a node, which is also visible in Fig. 12. The reason for this is the factor $\psi''(\lambda)$ in the formula for the specific heat. The Fourier transform of the oscillations in 1/H on the other hand shows a more complex structure for specific heat as shown in Fig. 14, which, however, is very sensitive to the Dingle factor, the range of 1/H over which the Fourier transform is performed, and the windowing technique. The results shown here uses no windowing technique, and the range of the magnetic field is $1/60 \leq 1/H \leq 1/20$. The non-monotonic behavior of the fourier transform in Fig. 14 can be understood by glancing at Fig. 13. Because of the aforementioned node, the transition from 6K to 4K lowers the amplitude. At 2K the amplitude recovers again and then finally decreases again at 1K. Note that only one dominant frequency is seen.

Similarly, we also plot the oscillations of the magnetization as a function of 1/H in Fig. 15, but it is difficult to detect multiple frequencies with naked eyes. Even in the Fourier transform over a range $1/60 \le 1/H \le 1/20$, shown in Fig 16, the multiple electron pocket frequencies known to be present in the formula are not resolved. The

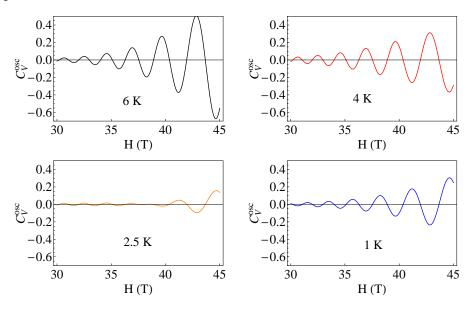


Figure 12. Oscillatory part of the specific heat as a function of the magnetic field at representative temperatures. Note the phase shift by π as the the temperature is lowered. The vertical scale is in arbitrary units.

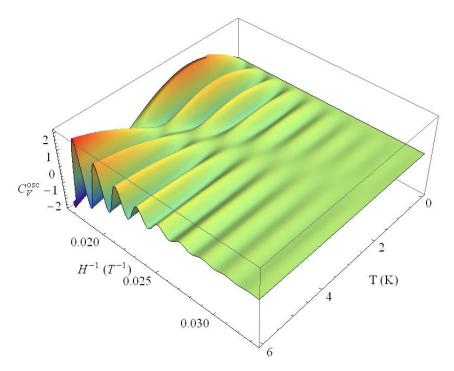


Figure 13. Oscillatory part of the specific heat as a function of temperature and the inverse of the magnetic field. Note the presence of nodes for intermediate values magnetic field and temperature. The vertical scale is in arbitrary units

Fourier transform is now monotonic as a function of temperature unlike the results for the specific heat. The arrow indicates weak, unresolved hole pocket frequencies around 1000 T; see Fig. 10. The two electron pocket frequencies at 535 T and 538 T strongly

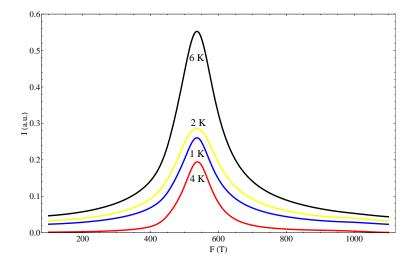


Figure 14. Absolute value of the Fourier transform, I, in arbitrary units of the oscillations of the specific heat as a function of the frequency F in units of Tesla. No windowing was performed, and the field range was $1/60 \le 1/H \le 1/20$.

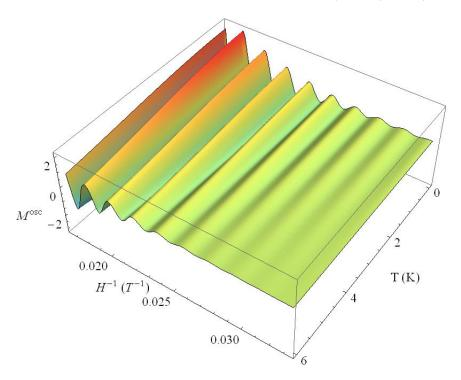


Figure 15. Oscillatory part of the magnetization as a function of temperature and the inverse of the magnetic field. There are no nodes at intermediate temperatures as in the case of specific heat. The vertical scale is in arbitrary units

overlap and lead to a large amplitude. The spin interference factor $\cos(\pi m^*/m)$ play an important role in the respective weights of the various frequencies.

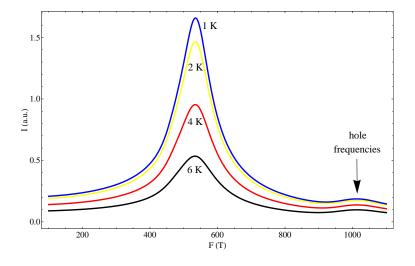


Figure 16. Absolute value of the Fourier transform, I, in arbitrary units of the oscillations of the magnetization as a function of the frequency F in units of Tesla with no windowing and the field range of $1/60 \le 1/H \le 1/20$.

8. Conclusion

We have argued that bilayer splitting and warping of the electronic dispersion in k_z are necessary consequences of a reconstructed Fermi liquid normal state, and measurements in a tilted magnetic field can be useful in probing the frequency spectra of quantum oscillations. The small value of the warping is intimately connected to the large ratio of the in-plane to c-axis resistivities. However, the magnitude of bilayer splitting necessary to produce overall consistency with experiments for the in-phase DDW order is strongly renormalized ($\sim 10 \text{ meV}$) from the band structure value ($\sim 300 \text{ meV}$). Note that the distance between the layers is only 3.25Å, similar to the in-plane lattice constant. In contrast, with the out-of-phase DDW order a larger value of bilayer splitting ($\sim 37 \text{ meV}$) can be tolerated. This is an important consequence of the out-of-phase DDW order. Although strong electronic correlations in the underdoped regime must be responsible for such renomalized parameters, a convincing explanation is missing despite many speculations, especially because the effective mass is only about twice the free electron mass. It would be interesting to carry out these QO measurements for larger holedoping for which we generally expect the splitting to increase, unless some other effects involving the decrease of the magnitude of the order parameter intervenes. It is worth emphasizing once again that even in heavily overdoped Bi2212, the renormalization of the observed bilayer splitting, 88 meV, in ARPES, as compared to the band structure value of 300 meV, is still not understood.

The calculations presented here can be easily extended within a mean field theory to SDW and incommensurate order along the lines discussed elsewhere [17]. A more illuminating exercise is to compare and contrast quantum oscillations in hole and electron doped cuprates [37]. The likely differences in the upper critical fields lead to important physical differences. Further work along this direction is in progress. The triplet DDW [25] at the simplest mean field level produces results similar to SDW, which is also a triplet order parameter, but with orbital angular momentum zero. Such triplet order parameters are necessary to explain the experiments [6] involving the non-existence of spin zeros in QO. However, more recent experiments [15] have revealed spin zeros and have concluded that quasiparticles behave like charge-e, spin-1/2 fermions with a *g*-factor consistent with 2.2. This is strongly indicative of a singlet order parameter, but not a triplet order in the particle-hole channel, such as SDW or triplet DDW [38].

Although we have obtained consistency with experiments using Fermi liquid theory, it is not certain that non-Fermi liquid aspects should be ignored, at least insofar as underdoped YBCO is concerned. Convincing explanation of the lack of the hole pocket frequencies required by the Luttinger sum rule [39, 40, 41] and the inconsistency with Fermi arcs observed in ARPES, albeit in zero magnetic field, are intriguing. We know of one example, the $\nu = 1/2$ quantum Hall effect, which despite being a non-Fermi liquid has a phenomenology similar to a Fermi liquid in many respects [42]. The situation in NCCO is clearer [37], however. We hope that our work will shed light on these exciting set of experimental developments.

Acknowledgments

We thank Cyril Proust for many interesting correspondence and S. Sebastian for drawing our attention to the measurements in a tilted magnetic field. We are grateful to D. Bonn and G. Boebinger for sharing with us their unpublished data. We also thank E. Abrahams for a critical reading of the manuscript. This work is supported by NSF under the Grant DMR-0705092. DGA acknowledges financial support to Fundacion Cajamadrid through its grant program and from the Spanish MCInn through the research project ref. FIS2007-65702-C02-02.

References

- Nicolas Doiron-Leyraud, Cyril Proust, David LeBoeuf, Julien Levallois, Jean-Baptiste Bonnemaison, Ruixing Liang, D. A. Bonn, W. N. Hardy, and Louis Taillefer. Quantum oscillations and the Fermi surface in an underdoped high-T_c superconductor. *Nature*, 447:565– 568, 2007.
- [2] Cyril Jaudet, David Vignolles, Alain Audouard, Julien Levallois, D. LeBoeuf, Nicolas Doiron-Leyraud, B. Vignolle, M. Nardone, A. Zitouni, Ruixing Liang, D. A. Bonn, W. N. Hardy, Louis Taillefer, and Cyril Proust. de Haas–van Alphen oscillations in the underdoped high-temperature superconductor YBa₂Cu₃O_{6.5}. *Phys. Rev. Lett.*, 100:187005–4, 2008.
- [3] David LeBoeuf, Nicolas Doiron-Leyraud, Julien Levallois, R. Daou, J. B. Bonnemaison, N. E. Hussey, L. Balicas, B. J. Ramshaw, Ruixing Liang, D. A. Bonn, W. N. Hardy, S. Adachi, Cyril Proust, and Louis Taillefer. Electron pockets in the Fermi surface of hole-doped high-T_c superconductors. *Nature*, 450:533–536, 2007.
- [4] Suchitra E. Sebastian, N. Harrison, E. Palm, T. P. Murphy, C. H. Mielke, Ruixing Liang, D. A. Bonn, W. N. Hardy, and G. G. Lonzarich. A multi-component Fermi surface in the vortex state of an underdoped high-T_c superconductor. *Nature*, 454:200–203, 2008.
- [5] E. A. Yelland, J. Singleton, C. H. Mielke, N. Harrison, F. F. Balakirev, B. Dabrowski, and J. R. Cooper. Quantum oscillations in the underdoped cuprate YBa₂Cu₄O₈. *Phys. Rev. Lett.*, 100:047003–4, 2008.
- [6] Suchitra E. Sebastian, N Harrison, C. H. Mielke, Ruixing Liang, D. A. Bonn, W. N. Hardy, and G. G Lonzarich. Spin-order driven Fermi surface revealed by quantum oscillations in an underdoped high-T_c superconductor. *Phys. Rev. Lett.*, 103:256405, 2009.
- [7] Alain Audouard, Cyril Jaudet, David Vignolles, Ruixing Liang, D.A. Bonn, W.N. Hardy, Louis Taillefer, and Cyril Proust. Multiple quantum oscillations in the de Haas–van Alphen spectra of the underdoped high-temperature superconductor YBa₂Cu₃O_{6.5}. *Phys. Rev. Lett.*, 103:157003, 2009.
- [8] B. Vignolle, A. Carrington, R. A. Cooper, M. M. J. French, A. P. Mackenzie, C. Jaudet, D. Vignolles, Cyril Proust, and N. E. Hussey. Quantum oscillations in an overdoped high-T_c superconductor. *Nature*, 455:952–955, 2008.
- [9] A. F. Bangura, J. D. Fletcher, A. Carrington, J. Levallois, M. Nardone, B. Vignolle, P. J. Heard, N. Doiron-Leyraud, D. LeBoeuf, L. Taillefer, S. Adachi, C. Proust, and N. E. Hussey. Small Fermi surface pockets in underdoped high temperature superconductors: Observation of Shubnikov-de Haas oscillations in YBa₂Cu₄O₈. *Phys. Rev. Lett.*, 100:047004–4, 2008.
- [10] J. Singleton, C. De La Cruz, R. D. McDonald, S. Li, M. Altarawneh, P. Goddard, I. Franke, D. Rickel, C. H. Mielke, X. Yao, and P. Dai. Magnetic quantum oscillations in YBa₂Cu₃O_{6.61} and YBa₂Cu₃O_{6.69} in fields of up to 85T; patching the hole in the roof of the superconducting dome. *Phys. Rev. Lett.*, page 086403, 2010.
- [11] P. M. C. Rourke, A. F. Bangura, C. Proust, J. Levallois, N. Doiron-Leyraud, D. LeBoeuf, L. Taillefer, S. Adachi, M. L. Sutherland, and N. E. Hussey. Fermi surface reconstruction and two-carrier modeling of the Hall effect in YBa₂Cu₄O8. http://arxiv.org/abs/0912.0175, 2009.
- [12] T. Helm, M. V. Kartsovnik, M. Bartkowiak, N. Bittner, M. Lambacher, A. Erb, J. Wosnitza, and R. Gross. Evolution of the Fermi surface of the electron-doped high-temperature superconductor Nd_{2-x}Ce_xCuO₄ revealed by Shubnikov–de Haas oscillations. *Phys. Rev. Lett.*, 103:157002–4, 2009.
- [13] S. Chakravarty. Physics From complexity to simplicity. Science, 319:735–736, 2008.
- [14] Lu Li, Yayu Wang, M. J. Naughton, Seiki Komiya, Shimpei Ono, Yoichi Ando, and N. P. Ong. Magnetization, nernst effect and vorticity in the cuprates. *Journal of Magnetism and Magnetic Materials*, 310:460–466, 2007.
- [15] B. J. Ramshaw, B. Vignolle, R Liang, W. N. Hardy, C. Proust, and D. A. Bonn. Angle-

dependence of quantum oscillations in $YBa_2Cu_3O_{6.59}$ shows free spin behaviour of quasiparticles. arXiv:1004.0260, 2010.

- [16] S. Chakravarty, R. B. Laughlin, D. K. Morr, and C. Nayak. Hidden order in the cuprates. *Phys. Rev. B*, 63:094503, 2001.
- [17] I. Dimov, P. Goswami, X. Jia, and S. Chakravarty. Competing order, Fermi surface reconstruction, and quantum oscillations in underdoped high temperature superconductors. *Phys. Rev. B*, 78:134529, 2008.
- [18] S. Chakravarty, A. Sudbø, P. W. Anderson, and S. Strong. Interlayer tunneling and gap anisotropy in high-temperature superconductors. *Science*, 261:337–340, 1993.
- [19] O. K. Andersen, A. I. Liechtenstein, O. Jepsen, and F. Paulsen. LDA energy bands, low-energy Hamiltonians, t', t", t_⊥(k), and J_⊥. Journal of Physics & Chemistry of Solids, 56:1573–1591, 1995.
- [20] Suchitra E. Sebastian, N. Harrison, P. A. Goddard, M. M. Altarawneh, C. H. Mielke, Ruixing Liang, D. A. Bonn, W. N. Hardy, O. K. Andersen, and G. G. Lonzarich. Compensated electron and hole pockets in an underdoped high T_c superconductor. arXiv:1001.5015, 2010.
- [21] Guo-qing Zheng, W. G. Clark, Y. Kitaoka, K. Asayama, Y. Kodama, P. Kuhns, and W. G. Moulton. Responses of the pseudogap and d-wave superconductivity to high magnetic fields in the underdoped high-tc superconductor YBa₂Cu₄O₈: An NMR study. *Physical Review B*, 60:R9947, 1999.
- [22] R. A. Klemm and S. H. Liu. Intralayer-versus-interlayer pairing in the copper oxide superconductors. *Phys. Rev. B*, 44:7526–7545, 1991.
- [23] E. Pavarini, I. Dasgupta, T. Saha-Dasgupta, O. Jepsen, and O. K. Andersen. Band-structure trend in hole-doped cuprates and correlation with t_c max. *Physical Review Letters*, 87:047003, 2001.
- [24] D. L. Feng, N. P. Armitage, D. H. Lu, A. Damascelli, J. P. Hu, P. Bogdanov, A. Lanzara, F. Ronning, K. M. Shen, H. Eisaki, C. Kim, Z. X. Shen, J. i Shimoyama, and K. Kishio. Bilayer splitting in the electronic structure of heavily overdoped Bi₂Sr₂CaCu₂O_{8+δ}. *Physical Review Letters*, 86:5550, 2001.
- [25] C. Nayak. Density-wave states of nonzero angular momentum. Phys. Rev. B, 62:4880–4889, 2000.
- [26] D. Shoenberg. Magnetic oscillations in metals. Cambridge University Press, Cambridge, 1984.
- [27] Sudip Chakravarty and Hae-Young Kee. Fermi pockets and quantum oscillations of the Hall coefficient in high-temperature superconductors. Proc. Natl. Acad. Sci. USA, 105:8835–8839, 2008.
- [28] Takao Morinari. Pseudogap and short-range antiferromagnetic correlation controlled Fermi surface in underdoped cuprates: From Fermi arc to electron pocket. J. Phys. Soc. Japan, 78:054708, 2009.
- [29] Xun Jia, Pallab Goswami, and Sudip Chakravarty. Resolution of two apparent paradoxes concerning quantum oscillations in underdoped high-T_c superconductors. *Phys. Rev. B*, 80:134503–8, 2009.
- [30] Neil Harrison, Ross D. McDonald, and John Singleton. Cuprate fermi orbits and fermi arcs: the effect of short-range antiferromagnetic order. *Phys. Rev. Lett.*, 99:206406, 2007.
- [31] N. Harrison. Spin-density wave fermi surface reconstruction in underdoped YBa₂Cu₃O_{6+x}. Phys. Rev. Lett., 102:206405, 2009.
- [32] Kunihiko Yamaji. On the angle dependence of the magnetoresistance in quasi-two-dimensional organic superconductors. J. Phys. Soc. Jpn., 58:1520–1523, 1989.
- [33] Takeshi Kondo, R. Khasanov, Y. Sassa, A. Bendounan, S. Pailhes, J. Chang, J. Mesot, H. Keller, N. D. Zhigadlo, M. Shi, Z. Bukowski, J. Karpinski, and A. Kaminski. Anomalous asymmetry in the Fermi surface of the high-temperature superconductor YBa₂Cu₄O₈ revealed by angleresolved photoemission spectroscopy. *Phys. Rev. B*, 80(10):100505, 2009.
- [34] J. M. Luttinger. Theory of the de Haas-van Alphen effect for a system of interacting fermions. *Phys. Rev.*, 121(5):1251, 1961.

- [35] A. A. Abrikosov. Fundamentals of the theory of metals. Elsevier Science Publishers B. V., New York, 1988.
- [36] Michael J. Stephen. Superconductors in strong magnetic fields: de Haas-van Alphen effect. Phys. Rev. B, 45:5481, 1992.
- [37] Jonghyoun Eun, Xun Jia, and Sudip Chakravarty. The surprising quantum oscillations in electron doped high temperature superconductors. arXiv:0912.0728, 2009.
- [38] David Garcia-Aldea and Sudip Chakravarty. Unpublished, 2010.
- [39] J. M. Luttinger. Fermi surface and some simple equilibrium properties of a system of interacting Fermions. Phys. Rev., 119:1153, 1960.
- [40] A. V. Chubukov and D. K. Morr. Electronic structure of underdoped cuprates. Phys. Rep., 288:355–387, 1997.
- [41] Igor Dzyaloshinskii. Some consequences of the Luttinger theorem: The Luttinger surfaces in non-Fermi liquids and mott insulators. *Phys. Rev. B*, 68:085113, 2003.
- [42] B. I. Halperin, Patrick A. Lee, and Nicholas Read. Theory of the half-filled landau level. Phys. Rev. B, 47:7312–7343, 1993.