Anisotropic superconductivity in layered $LaSb_2$: the role of phase fluctuations

S. Guo,¹ D.P. Young,¹ P. W. Adams,¹ X. S. Wu,¹ J.Y. Chan,² and J.F. DiTusa^{1,*}

¹Department of Physics and Astronomy, Louisiana State University, Baton Rouge, Louisiana 70803, USA

²Department of Chemistry, Louisiana State University, Baton Rouge, Louisiana 70803, USA

(Dated: June 1, 2019)

We present magnetic susceptibility and electrical transport measurements of the highly anisotropic compound LaSb₂ observing a very broad transition into a clean, consistent with type-I, superconducting state with distinct features of 2 dimensionality. Application of hydrostatic pressure induces a 2- to 3-dimensional crossover evidenced by a reduced anisotropy and transition width. The superconducting transition appears phase fluctuation limited at ambient pressure with fluctuations observed for temperatures greater than 8 times the superconducting critical temperature.

PACS numbers: 74.62.Fj, 74.62.-c, 74.40.-n, 74.70.Ad

Superconductivity in reduced dimensions has intrigued condensed matter physicists for over 40 years. Highly anisotropic materials with superconducting (SC) phases, such as TaS_2 and $NbSe_2[1-4]$, as well as thin SC metallic films [5–7] and organic compounds [8] were investigated to search for novel properties stemming from dimensionality effects. More recent discoveries of unconventional superconductivity in layered cuprates [9], MgB₂[10], and iron pnictides [11], all possessing anisotropic crystal structures, has highlighted the importance of the layered structure and phase fluctuations [12, 13] in determining the SC and normal properties of these compounds. Here we present AC susceptibility, magnetization, and resistivity measurements on the highly layered SC compound $LaSb_2[14-16]$ which has been of interest because of its magnetoresistive properties[17]. All previous measurements of LaSb₂ show no indication of competing order such as a charge density wave transition [16]. We present evidence that the ambient pressure superconducting phase, in which only a minority of crystals display a complete Meissner effect at low temperature, T, is characteristic of poorly coupled two dimensional (2D) SC planes. The anisotropy is reduced and the transition is dramatically sharpened as pressure is applied indicating a crossover from a 2D to a more traditional 3D SC phase. Our data demonstrate that the extraordinarily wide, and many times incomplete, SC transition at ambient pressure likely results from 2D phase fluctuations which persist for Ts an order of magnitude larger than the global SC critical temperature, T_c . This places LaSb₂ among a handful of systems [7, 13] exhibiting phase fluctuation limited superconductivity and is unusual in that it displays behavior consistent with clean, type I, superconductivity.

LaSb₂ is a member of the RSb₂ (R=La-Nd, Sm) family of compounds that all form in the orthorhombic, highly layered, SmSb₂ structure[14, 17, 18] in which alternating La/Sb layers and 2D rectangular sheets of Sb atoms are stacked along the c-axis. These structural characteristics give rise to the anisotropic physical properties observed in all the compounds in the RSb₂ series[14, 15, 17]. Single crystals of LaSb₂ grown from high purity La and Sb by the metallic flux method were large flat, micaceous, plates, which are malleable and easily cleaved. Polycrystalline samples grown in crucibles using a stoichiometric mixture of the constituents had SC onset Ts that were essentially identical to the crystals. The $SmSb_2$ structuretype with lattice constants of a = 0.6319, b = 0.6173,and c = 1.857 nm, was confirmed by single crystal Xray diffraction. Magnetization, M, and susceptibility, χ , were measured with a commercial SQUID magnetometer for T > 1.75 K and a dilution refrigerator ac χ probe for $T \geq 50$ mK and were corrected for demagnetization effects based upon crystal dimensions. The susceptibility of several crystals was measured in the SQUID magnetometer with applied hydrostatic pressure, P, of up to 6.5 kbar in a beryllium-copper cell previously described [19]. Resistivity, ρ , measurements were performed with currents either in the ab-plane or along the c-axis using standard 4-probe ac techniques at 17 or 27 Hz from 0.05 < T < 300 K. Data presented here are from single crystal samples with residual resistance ratios of 70-90 between 300 and 4 K.

At ambient pressure, P, the SC phase in LaSb₂ is extraordinarily fragile, displaying high sensitivity to growth conditions, magnetic fields, and, as we show later, P. Although all crystals measured displayed an onset of superconductivity at ~ 2.5 K in χ and ρ , as well as $\rho = 0$ at T < 0.25 K, a broad range of behavior was found in $\chi(T)$ with an incomplete Meissner effect observed in most crystals. We believe that this sensitivity is due to the proximity of $LaSb_2$ to a fully 3D SC phase. This disparate behavior is demonstrated in frames a and b of Fig. 1 where the real, χ' , and imaginary, χ'' parts of the ac χ are plotted for two representative crystals. One crystal, sample s1, has $\chi' = -1$ at T < 0.2 K for ac excitation fields, H_{ac} , oriented along the c-axis, while the second, s2, displays only a small diamagnetic signal. In addition, the transition to a fully SC state, $\chi' = -1$, for s1 is very broad for $H_{ac} \parallel c$ while it remains incomplete for H_{ac} along the the ab planes even at our lowest T. In fact, the full Meissner state for $H_{ac} \parallel c$ is only apparent

below 0.2 K despite a diamagnetism consistent with type I superconductivity at T < 2.5 K as demonstrated in Fig. 1d. The corresponding χ'' of s1, frame b, increases as T is reduced with χ'' for $H_{ac} \parallel c$ displaying a maximum at 0.3 K and a secondary peak or shoulder on the low-T side suggestive of a second transition coinciding with the precipitous decrease in χ' for $H_{ac} \parallel ab$. The dc magnetic field, H, dependence of χ' and χ'' for s1 for two orientations are shown in the insets to Fig. 1a and b at a few Ts. Here the small characteristic fields for the destruction of the Meissner state are apparent, along with 2 features that appear in χ'' for our lowest Ts at about 5 Oe for $H \parallel c$.

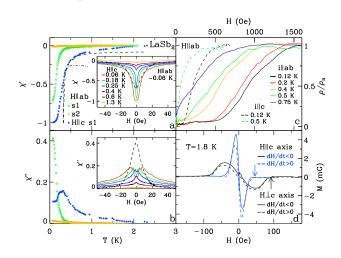


FIG. 1: Ambient pressure superconductivity. Real, χ' , (a) and imaginary, χ'' , (b) parts of the ac susceptibility for excitation fields along the c-axis and in the ab plane vs temperature, T, for two representative crystals, s1 and s2. Dashed (dashdotted) line in (a) is a fit of a 2D (3D) fluctuation model[20]. Insets: χ' and χ'' for s1 vs magnetic field, H, at T's identified in the figure. Symbols and line colors same in (a) and (b). c) Resistivity, ρ , divided by normal state resistivity, ρ_n vs H in the ab plane for currents perpendicular to H in plane and along the c-axis. d) Magnetization, M, at T = 1.8 K vs H along the c-axis and ab planes.

Despite the variability in $\chi(T)$ there were many features that were common among all of our crystals, including a substantial anisotropy in both the H and Tdependence of χ' and χ'' , Fig. 1a and b. Similarly large anisotropies are apparent in ρ , frame c, and in M, frame d, that faithfully reflect the crystalline structure. The difference in ρ for two different current directions with Horiented along the ab planes is compelling. While a field of ~ 500 Oe completely destroys the SC currents along c-axis, their counterparts in the ab planes remain intact. This demonstrates a relatively poor coupling between the SC condensate residing on neighboring Sb planes.

Estimates based upon our previous $\rho(T, H)$, Hall effect[17], and de Haas-van Alphen (dHvA)[15] measurements confirm our crystals have small carrier density, n, small carrier mass, m^* , and highly metallic in-plane transport that make anisotropic, type I, superconductivity sensible in LaSb₂. The Hall coefficient with $H \parallel c$ is indicative of $n = 2 \times 10^{20} \text{ cm}^{-3}$ while the low-T ρ for current parallel to the ab planes is small, $\rho_{ab} = 1.2\mu\Omega$ cm[17]. ρ for current along the c-axis, ρ_c , is up to 200 times larger at 4 K. The small n and low ρ_{ab} indicate highly conductive transport along the ab plane with an estimated Hall mobility of $2.7 \text{ m}^2/\text{Vs}$ and mean free path, ℓ , of ~ 3.5 μ m[17]. The reduction of the dHvA amplitudes with T is small so that m^* is only 0.2 times the bare electron mass [15]. With these parameters, simple estimates [20] of the London penetration depth, λ , and Pippard coherence length, ξ_0 , for currents in the ab plane give $\lambda \geq 0.15 \mu m$, dependent on the SC condensate fraction, and $\xi_0 = 1.6 \mu m$, much larger than in typical intermetallic compounds. The large ℓ puts our crystals in the clean limit with $\kappa = \lambda/\xi_0 < 1$ consistent type I superconductivity and a small critical field, H_c . Type I superconductivity is exceedingly rare in intermetallic compounds and its discovery here is a reflection of the extraordinarily long scattering times for currents parallel to the ab planes [17, 21].

The application of P dramatically reduces the anisotropy and significantly sharpens the transition as we demonstrate in Figs. 2 and 3. Here we present the P, T, and H dependence of χ' for Ts near the onset of superconductivity with the same field orientations as in Fig. 1. Although we have only followed χ' down to 1.78 K it is apparent that by 4.4 kbar the transition width has been reduced to ~ 0.1 K with $\chi' = -1$ at 1.8 K for $H_{ac} \parallel c$, while for $H_{ac} \parallel ab$, $\chi' < -0.75$. $\chi'(H)$ for the two H_{ac} orientations shown in Fig. 3 are much less anisotropic at these P's as well, and a continuous reduction of H_c is apparent. For P < 5 kbar $\chi''[22]$ for $H_{ac} \parallel c$ displays broad peaks with 2 maxima apparent in both Tand H (on either side of H = 0) scans while at higher P a single, sharper, dissipation signal is observed. Thus, the SC transition is much more isotropic at P > 5 kbar.

The anisotropies that we measure in ρ and χ' lead naturally to the supposition that the SC in $LaSb_2$ is 2D. To address this possibility we have measured H_c by measuring $\rho(H)$ as a function of field orientation at 0.1 K as shown in Fig. 4a. We observe a factor of 4 difference in H_c as the crystal is rotated from an orientation where the ab planes are nearly parallel to $H(\theta = 0), H_c^{\parallel}$, until they are perpendicular to $H (\theta = 90^{\circ}), H_c^{\perp}$. For comparison we plot the 2D Tinkham formula[20] prediction, solid line, having no adjustable parameters beyond fixing H_c^{\parallel} and H_c^{\perp} to match our data. The sharp cusp in the data as $\theta \to 0$ is a clear signature of 2D superconductivity. We note that H_c^{\parallel} is much smaller than the paramagnetic limit which has been exceeded in some layered materials[2]. Our measured H_c^{\parallel} is most likely intrinsically limited by the long ℓ and large diffusion constant[20], as well as experimentally limited by the flatness of our crys-

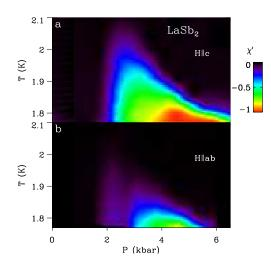


FIG. 2: Pressure and temperature dependence of the superconducting transition. Real part of the ac susceptibility, χ' , for magnetic fields H, along the c-axis (a) and along the ab planes (b) vs pressure, P, and temperature, T.

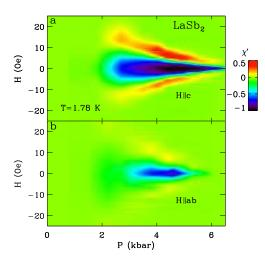


FIG. 3: Pressure and field dependence. Real part of the ac susceptibility, χ' , at 1.78 K vs pressure, P, and magnetic field, H, along the c-axis (a) and along the ab planes (b). Data for increasing H shown in all frames.

tals. In the inset we demonstrate the P dependence of the H_c anisotropy at 1.78 K as determined by $\chi'(H)$ for a crystal that has been nominally aligned $(\pm 10^o)$ to H. Again we observe a significant reduction of the anisotropy with P including isotropic behavior near 6 kbar.

Our data, thus far, reveal LaSb₂ to posses an exceedingly unusual SC phase characterized by large anisotropies for fields and currents parallel and perpendicular to the Sb planes. The SC transition is extraordinarily broad and, in the majority of samples, incomplete at P = 0 but is sharpened, and the anisotropy reduced, with application of moderate P. In addition, the SC state at P = 0 has an angular dependent H_c characteristic of a 2D superconductor. We believe that

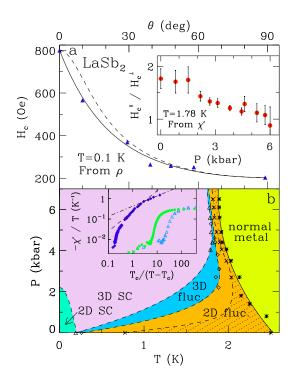


FIG. 4: Critical fields and phase diagram. a) Critical field, H_c , determined from resistivity measurements vs angle, θ , from H parallel to (||) the ab planes at 0.1 K. Solid (dashed) line is a plot of the 2D (anisotropic 3D) Tinkham formula[20]. Inset: Anisotropy of H_c , for $H \parallel$ ab planes, H_c^{\parallel} , divided by that for $H \parallel$ c-axis, H_c^{\perp} , vs pressure, P, as determined by the real part of the ac susceptibility at 1.78 K. b) Proposed temperature, T, and P, phase diagram. Symbols are onset of diamagnetism (*), 10% (x's) and 90% (triangles) of full Meissner for $H \parallel$ c-axis and 10% of full Meissner $H \parallel$ ab planes (diamonds). Inset: $-\chi'/T$ for $H \parallel$ c-axis vs reduced temperature, $T_c/(T - T_c)$ for P = 0 (blue diamonds), P = 2.7 kbar (green bullets), and P = 4.4 kbar (blue triangles). Dashed (dashed-dotted) line is a linear (square-root) dependence.

the interplane Josephson coupling of essentially 2D SC planes mediates the high pressure 3D phase. There are other mechanisms for these observations that we have considered. The first is the possibility that the SC state at P = 0 is restricted to the surfaces of the crystals and that a seemingly unrelated 3D SC state is induced by the application of P. The large Meissner fractions we observe in some of the samples and the continuous evolution of the SC state with P make this very unlikely. Second, we have considered the possibility that we are observing an anisotropic 3D SC state [23] emanating from the 2D-like bands of $LaSb_2[15]$. Anisotropic 3D superconductivity is consistent with the ratio of H_c^{\parallel}/H_c^c , but not the angular dependence in Fig. 4a. In addition, it is difficult to explain the anisotropy in ρ in Fig. 1c as well as the substantially different $\chi'(T)$ and $\chi''(T)$ for the two field orientations in Fig. 1a in such a scenario.

Thus, our data suggest that at low T LaSb₂ is well

described as a set of Josephson coupled 2D planar superconductors. Interestingly, our observation of an extraordinarily wide, and often times incomplete SC transition at P = 0, along with the dramatic changes apparent with moderate P, indicate that the SC transition may be limited by phase fluctuations rather than the amplitude of the SC order parameter. Emery and Kivelson have shown that phase fluctuations are dominant when the superfluid density is small so that there is small phase stiffness[12], and experiments have shown that the underdoped high T_c SC cuprates are phase fluctuation limited [13]. The importance of phase fluctuations can be demonstrated by a comparison of T_c with the T = 0 phase stiffness, $V_0 \propto L/\lambda^2 (T=0)$, which gives the T at which phase order would disappear, T_{θ}^{max} . Here, L is the characteristic length scale which in quasi-2D superconductors is the larger of the spacing between SC layers or $\sqrt{\pi\xi_{\perp}}$. With our estimated λ , and with the assumption that $\xi_{\perp} < c/2 = 0.93$ nm, we find $T_{\theta}^{max} \leq 6.1$ times the onset T for superconductivity at ambient pressure (2.5)K), comparable to that tabulated for the cuprates where T_{θ}^{max}/T_c ranges from 0.7 to 16[12].

One of the consequences of a phase limited transition is an extended T-range where χ' is determined by fluctuations at $T > T_c$. Ginzburg-Landau (GL) theory, applicable in proximity to T_c , predicts power-law dependencies for χ'/T in the reduced temperature, $t = T_c/(T - T_c)[20]$. To check for such power-laws in the T range over which the SC phase develops we have plotted $-\chi'/T$ as a function of t for s1, where we have used the maximum $\chi''(T)$ to define T_c , in the inset of Fig. 4b. The lines in this figure represent the form expected in 3D, $\chi'/T \propto t^{0.5}$, and in 2D, $\chi'/T \propto t$, which are reproduced in Fig. 1a. The data approach the 3D form for $T \to T_c$ as ξ diverges at T_c and decrease more rapidly as ${\cal T}$ is increased resembling the GL 2D form for 0.6 < t < 2. However, the large values of $-\chi'$ that we measure for $t \sim 1$, $(-\chi'/T \sim 0.1)$, require $\xi_0 \sim 11 \,\mu{\rm m}$, about 7 times the estimate based upon transport data. The phase diagram of Fig. 4b demonstrates how this picture evolves with T and P.

We conclude that at ambient pressure the very anisotropic SC phase of LaSb₂ is fluctuation limited with fluctuations extending to Ts an order of magnitude greater than T_c . The small m^* , long ℓ , and small n lead to large in-plane ξ_0 reducing the phase stiffness of the SC state. The application of P increases the Josephson coupling between the SC planes leading to a more traditional isotropic SC transition at the BCS T_c . Thus, our data suggest the existence of a quantum, T = 0, phase transition between 2D and 3D superconducting phases with P. In addition LaSb₂ is a compelling candidate for investigating the pseudogap region where SC pairs are thought to form at Ts above the phase ordering T, as in the underdoped cuprates, in a BCS superconductor without the complication of a competing ground state. We are grateful to D. A. Browne and I. Vekhter for discussions. JFD, DPY, and JYC acknowledge support from the NSF through DMR0804376, DMR0449022, and DMR0756281. PWA acknowledges support from the DOE through DE-FG02-07ER46420.

- * ditusa@phys.lsu.edu
- F. R. Gamble, F. J. DiSalvo, R.A. Klemm, and T. H. Geballe, Science **168**, 568 (1970); F. R. Gamble *et al. ibid.* **174** 493 (1971).
- [2] D. E. Prober, M. R. Beasley, and R.E Schwall, Phys. Rev. B 15, 5245 (1977); D. E. Prober, R. E. Schwall, and M. R. Beasley, *ibid.* 21, 2717 (1980).
- [3] S. Nagata et al., J. Phys. Chem. Solids 53, 1259 (1992).
- [4] D. Jérome, A. J. Grant, and A. D. Yoffe, Sol. St. Comm. 9, 2183 (1971).
- [5] K. Aoi, R. Merservey, and P. M. Tedrow, Phys. Rev. B 9, 878 (1974).
- [6] Y. Liu et al., Phys. Rev. Lett 67, 2068 (1991).
- [7] T. Zhang *et al.*, Nature Physics 6, 104 (2010); S. Qin, J. Kim, Q. Niu, and C-K. Shih, Science **324**, 1314 (2009).
- [8] J. Singleton and C. Mielke, Contemp. Phys. 43, 63 (2002).
- [9] J. G. Bednorz and K. A. Muller, Z. Phys. B 64, 189 (1986).
- [10] J. Nagamatsu et al., Nature 410, 63 (2001).
- [11] Y. Kamihara *et al.*, J. Am. Chem. Soc. **128**, 10012 (2006); Y. Kamihara *et al.*, *ibid* **130**, 3296 (2008); H. H. Wen *et al.*, Europhys. Lett. **82**, 17009 (2008); Z. A. Ren *et al.*, Ch. Phys. Lett. **25**, 2215 (2008).
- [12] V. J. Emery and S. A. Kivelson, Nature **374**, 434 (1995).
- [13] J. Corson *et al.*, Nature **398**, 221 (1999).
- [14] S. L. Bud'ko, P. C. Canfield, C. H. Mielke, and A. H. Lacerda, Phys. Rev. B 57, 13624 (1998).
- [15] R. G. Goodrich et al., Phys. Rev. B 69, 125114 (2004).
- [16] LaSb₂ does not appear to support charge density wave order see J.F. DiTusa *et al.*, J. Phys.: Conf. Ser. to be published (2010).
- [17] D. P. Young, et al., Appl. Phys. Lett. 82, 3713 (2003).
- [18] N. Sato, T. Kinokiri, T. Komatsubara, and H. Harima, Phys. Rev. B 59, 4714 (1999).
- [19] S. Guo et al., Phys. Rev. B 81, 144423 (2010).
- [20] See e.g. M. Tinkham in "Introduction to Superconductivity" Kreiger (Malabar, FL) (1975).
- Y. Yamaguchi et al. J. Phys. Soc. Jpn. 56, 419 (1987); V.
 Moshchalkov *et al.*, Phys. Rev. Lett. 102, 117001 (2009),
 S. Yonezawa and Y. Maeno, Physica C 460, 551 (2007).
- [22] See EPAPS document No. [number to be inserted by publisher] for plots of the imaginary part of the ac magnetic susceptibility vs temperature and magnetic field. For more information on EPAPS, see http://www.aip.org/pubservs/epaps.html.
- [23] W. E. Lawrence and S. Doniach in Proc. 12th Int. Conf. Low Temp. Phys., Edited by E. Kanda (Academic, Kyoto, 1971); C. S. L. Chun, G. G. Zheng, J. L. Vicent, and I. K. Schuller, Phys. Rev. B 29, 4915 (1984); I. Banerjee, Q. S. Yang, C. M. Falco, and I. K. Schuller, *ibid.* 28, 5037 (1983); R. V. Coleman *et al.*, *ibid.* 27, 125 (1983).

Auxiliary Materials for Anisotropic superconductivity in layered LaSb₂: the role of phase fluctuations

S. Guo,^{1,*} D.P. Young,^{1,*} P. W. Adams,¹ X. S. Wu,¹ J.Y. Chan,² and J.F. DiTusa^{1,*}

¹Department of Physics and Astronomy, Louisiana State University, Baton Rouge, Louisiana 70803, USA

²Department of Chemistry, Louisiana State University, Baton Rouge, Louisiana 70803, USA

(Dated: June 1, 2019)

PACS numbers:

We present here plots of the imaginary part of the ac magnetic susceptibility of $LaSb_2$ as function of applied pressure, temperature, and magnetic field. Data are shown for two different magnetic field orientations to display the anisotropic behavior at low pressure evolving to a more traditional bulk superconducting (three dimensional) phase at higher pressure.

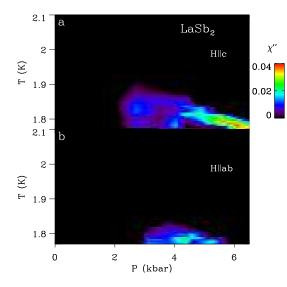


FIG. 1: Pressure and temperature dependence of the superconducting transition in LaSb₂. Imaginary, part of the ac susceptibility, χ'' , for magnetic fields H, along the c-axis (a) and for H oriented parallel to the ab planes (b) vs pressure, P, and temperature, T.

' ditusa@phys.lsu.edu

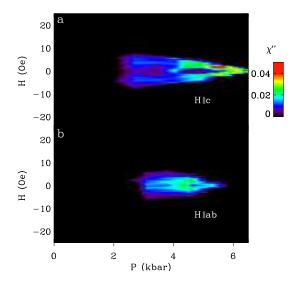


FIG. 2: Pressure and field dependence of the superconducting transition in LaSb₂. Imaginary part of the ac susceptibility, χ'' , at 1.78 K vs pressure, P, and magnetic field, for H, along the c-axis (a) and H along the ab planes (b). Data for increasing H shown in all frames.