A Generalized Coupon Collector Problem

Weiyu Xu
School of Electrical and Computer Engineering
Cornell University
Ithaca, NY 14853
wx42@cornell.edu

A. Kevin Tang
School of Electrical and Computer Engineering
Cornell University
Ithaca, NY 14853
atang@ece.cornell.edu

Abstract—This paper provides analysis to a generalized version of the coupon collector problem, in which the collector gets d coupons each run and she chooses the one that she has the least so far. On the asymptotic case when the number of coupons n goes to infinity, we show that on average $\frac{n\log n}{d} + \frac{n}{d}(m-1)\log\log n + O(mn)$ runs are needed to collect m sets of coupons. An efficient exact algorithm is also developed for any finite case to compute the average needed runs exactly. Numerical examples are provided to verify our theoretical predictions.

I. Introduction

The classic coupon collector problem asks for the expected number of runs to collect a complete set of n different coupons while during each run the collector randomly gets a coupon. The answer is nH_n where $H_n = \sum_{k=1}^n \frac{1}{k}$ is the harmonic number [2]. One can further ask for the expected number of runs to collect m complete sets of coupons, which has been addressed by Newman and Shepp [6].

The coupon collector problem and its variants are of traditional and recurrent interest [3], [4], [5], [8], [9]. Besides of their rich theoretical structures and implications, there are various applications of them as well including dynamic resource allocation, hashing and online load balancing [1], to just name a few. In particular, we want to point out that these problems also serve as basic models to analyze delay for opportunistic scheduling in broadcast wireless fading channels [7]. For example, to maximize system throughput, we should serve to the user whose channel condition is the best at every time slot. In order to evaluate performance, one may ask about the expected number of time slots needed for all users to be served at least once. Assuming all channels are i.i.d., then this is equivalent to the coupon collector problem.

In this paper, we investigate a natural generalization of the coupon collector problem. Instead of getting one coupon, the collector gets d ($1 \le d \le n$) coupons randomly each run and she picks one that so far she

has least. Formally, we denote the number of runs that are used to collect m sets of coupons as $D^d_{m,n}$ and we are interested in characterizing the mean value of this random variable especially in the asymptotic region when n is large. Clearly, when d=1, we go back to the classic cases while when d=n, there is no randomness and $D^n_{m,n}=mn$. In the scheduling transmission context we just discussed, d can be viewed as a parameter to control the tradeoff between efficiency (high throughput) and fairness among all users with d=1 purely focusing on efficiency while d=n giving out perfect fairness.

In the remaining part of this paper, we first briefly review existing related results in Section II. Although they are all special cases of the general problem, the techniques used to derived them cannot be applied directly to the general case. Instead, we develop a new technique to characterize $E(D^d_{m,n})$ and provide upper and lower bounds for $E(D^d_{m,n})$ in Section Section IV, Section III. Furthermore, for any finite n, an algorithm is motivated and proposed in Section V Section VII to calculate $E(D^d_{m,n})$ exactly. Finally, we use numerical examples to validate our theoretical predictions in section VIII.

II. EXISTING RESULTS

The existing results on special cases are listed below. If d=1, then the problem is solved. If d>1, then only the m=1 case is known.

• d=1, m=1 ([2]). It is clear that the number of runs needed to obtain (i+1)th coupon after obtaining the ith one follows a geometric distribution with parameter $\frac{n-i}{n}$. Therefore,

$$E(D_{1,n}^1) = nH_n = n\sum_{k=1}^n \frac{1}{k}$$
 (1)

For large n,

$$E(D_{1,n}^1) = n \log n \tag{2}$$

One sees that the randomness cost is expressed approximately by a factor $\log n$.

• $d = 1, m \ge 1$ ([6]).

$$E(D_{m,n}^1) = n \int_0^\infty (1 - (1 - S_m(t)e^{-t})^n)dt \quad (3)$$

where $S_m(t) = \sum_{k=0}^{m-1} \frac{t^k}{k!}$. For fixed m and large n,

$$E(D_{m,n}^1) = n \log n + n(m-1) \log \log n + nO(1)$$
(4)

It is interesting to note that although collecting the first set of coupons needs about $n \log n$ runs, all later sets only need $n \log \log n$.

• $d \ge 1, m = 1$ ([7]).

$$E(D_{1,n}^d) = n \int_0^{1-d/n} \frac{dx}{1-x^d} + O(1)$$
 (5)

For fixed m and large n,

$$E(D_{1,n}^d) = \frac{1}{d}n\log n. \tag{6}$$

This shows that for the m=1 case, allowing choosing d coupons randomly each time decreases the expected number of runs and most of the decreases occurs from d=1 to d=2. Is this also true for m>1 case? or in general, what is $E(D^d_{m,n})$? The following two sections will answer these two questions respectively.

III. LOWER BOUND ON $E(D_{m,n}^d)$

We will first lower bound $E(D^d_{m,n})$ by considering a different coupon collecting process. In this new process, each time we uniformly select d distinct coupons out of n coupons, and instead of keeping only one coupon out of these d selected coupons, we would keep all these d coupons. Apparently, the expected time of collecting m sets of coupons in this way will be no larger than the process which only keeps one coupon a time.

However, it is not so straightforward to directly get a estimate for this new process. This motivates us to consider another process in which each time, one will collect d uniformly, independently chosen (allowing repeating) coupons and keep all of them. This process is repeated until m sets of coupons are fully collected.

Lemma 1: Let t_1 be the expected time to collected m sets of coupons for the process in which each time d uniformly chosen distinct coupons are kept. Let t_2 be the expected time to collected m sets of coupons for the process in which each time d uniformly chosen (allowing repetition) coupons are kept. Then

$$t_1 \ge \frac{\binom{n}{d}}{n^d} t_2.$$

Proof: We simulate the process of choosing d distinct coupons through an expurgated process of choosing d independent coupons (allowing repetition). If the d coupons we independently choose (allowing repitition) are not distinct, we will discard this group of d coupons; if they are all distinct d coupons, we will keep them. The kept coupons from expurgated process follow the same distribution as the chosen d distinct coupons. However, the expected time for one to get a group of d distinct coupons is clearly $\frac{n^d}{\binom{n}{d}}$. So in the worst case, $t_2 \leq \frac{n^d}{\binom{n}{d}}t_1$.

In summary, in order to give a lower bound on $E(D_{m,n}^d)$, we will first need a lower bound on t_2 for the process of keeping d uniformly randomly chosen coupons (allowing reptition). To do this, we follow the approach of generating functions in [6].

Let p_i be the probability of failure of obtaining m sets of coupons when we have kept i coupons. Let P_{x_1,\cdots,x_n} be a power series and let $\{P_{x_1,\cdots,x_n}\}$ be the power series when all terms having all exponents $\geq m$ have been removed. By these notations,

$$t_2 = \sum_{j=1}^{\infty} p_{dj},$$

and

$$p_{dj} = \frac{\{(x_1 + \dots + x_n)^{dj}\}}{n^{dj}},$$

with x_1, \dots, x_n all equal to 1.

In addition, we know

$$E(D_{m,n}^1) = \sum_{q=0}^{d-1} \sum_{i=1}^{\infty} p_{dj-q} = n \int_0^{\infty} (1 - (1 - S_m(t)e^{-t})^n) dt,$$

where $S_m(t) = \sum_{k=0}^{m-1} \frac{t^k}{k!}$ [6].

We also notice that p_i is nonincreasing as i grows, so

$$t_{2} = \sum_{j=1}^{\infty} p_{dj} \ge (\sum_{j=d}^{\infty} p_{j})/d$$

$$\ge n \int_{0}^{\infty} (1 - (1 - S_{m}(t)e^{-t})^{n}) dt/d - \sum_{j=1}^{d-1} p_{j}$$

$$\ge n \int_{0}^{\infty} (1 - (1 - S_{m}(t)e^{-t})^{n}) dt/d - d$$

IV. Upper Bound on $E(D_{m,n}^d)$

In this section, we will upper bound the expected time of collecting m complete sets of coupons. To achieve this, we will consider the expected time for collecting m complete sets of coupons in a suboptimal process. In this new process, each time, we will uniformly and independently choose d coupons (allowing repetition). Among this group of d coupons, we will start looking at them one by one. If the i-th $(1 \le i \le d)$ coupon is the first such a coupon that we so far have fewer than m copies, then we will keep this i-th coupon and discard the remaining (d-i) coupons.

Theorem 2: The expected time of collecting m coupons is minimized when each time, the coupon collector keeps the coupon which he has the fewest so far, if the coupon collector is allowed to keep only one out of the d offered coupons.

Proof: Suppose (before the coupon collector finishes collecting all m sets of coupons) among the uniformly chosen d (either distinct or allowing repeating) coupons, the j-th type of coupon (there are in total ntypes of coupons and $1 \le j \le n$) is what he has fewest, say c_1 copies. Suppose further that he chooses instead to keep a different type of coupon, say the l-th (1 < l < n, $l \neq j$) type of coupon, and, for this type of coupon, the coupon collector has already got c_2 copies, where $c_2 > c_1$. Immediately, we know that after keeping the l-th type of coupon, we have at least $c_2 + 1$ copies of *l*-th type of coupons, which satisfies $c_2 + 1 \ge c_1 + 2$. We call the resulting state for the kept coupons as A, identified by the tuple $(c_1, c_2 + 1)$. Otherwise we would just keep the j-th type of coupon, then we will have $c_1 + 1$ coupons of type j and c_2 coupons of type l. We call the resulting state in this case as B, identified by the tuple $(c_1 + 1, c_2)$.

Now we will argue that the optimized expected time needed to collect all m sets of coupons starting from state B will be no larger than the optimized expected time needed to collect all m sets of coupons starting from state A.

Let us consider a hypothetically optimal decision scheme for the coupon collector such that the expected time to fully collect m sets of coupons is minimized, if we start from state A. We focus on all the possible paths that the coupon collector takes in collecting the coupons. Each path is specified by the coupons offered to the coupon collector at each time index and also by the coupon that the coupon collector decides to keep at each time index.

According to the optimal decision scheme (in terms of minimizing the expected collection time) starting from state A, we design a specific decision scheme for the coupon collector if he starts from state B. In this decision scheme for starting from state B, the coupon collector will follow the same optimized decision path as starting from state A, until some time index on the decision path (for starting from state A), when the coupon collector decides to keep a coupon of type j or type l. We design the decision process for starting from state B, such that at the same time index, the coupon collector also keeps the same type of coupon as the optimized decision process for A. Let $\{c'_1, c'_2\}$ and $\{c''_1, c''_2\}$ denote the corresponding number of coupons with type j and type k we have after this time index, respectively for decision process A and decision process B.

Now we have two scenarios to discuss.

In the first scenario, $c_2 = c_1 + 1$ and it is the coupon of type j that the coupon collector decides to keep at that time index. Then $\{c_1', c_2'\} = \{c_1 + 1, c_2 + 1\}$ and $\{c_1'', c_2''\} = \{c_1 + 2, c_2\} = \{c_2 + 1, c_1 + 1\}$. Apparently $\{c_1', c_2'\}$ and $\{c_1'', c_2''\}$ are just the permutations of each other, and so by symmetry, the optimized time from these two new states to the completion of collecting m sets of coupons will be the same.

In the second scenario, $-c'_1 + c'_2 > -c''_1 + c''_2 \ge 0$. In this scenario, we reset state $\{c'_1, c'_2\}$ as state A and reset $\{c''_1, c''_2\}$ as state B. Then we again follow the previous steps of constructing a decision policy for state B from the optimized policy for state A, namely the coupon collector starting from state B will add the same type of coupon as the coupon collector starting from state A.

Again we have two scenarios to consider.

In the first scenario, $c_2' = c_1'$ and it is the coupon of type j that the coupon collector decides to keep at that time index. Then we have states $\{c_1'+1,c_2'\}$ and $\{c_1''+1,c_2''\}$ for the case starting from A and starting from B, respectively. By symmetry, state $\{c_2',c_1'+1\}$ is the same as state $\{c_1'+1,c_2'\}$, in terms of the minimized expected time to getting m sets of coupons. So if $c_1'+1$ is equal to c_2'' , then $\{c_2',c_1'+1\}$ and $\{c_1''+1,c_2''\}$ are two equivalent states. Otherwise, if $c_1'+1<0$ we update state A and A as $\{c_2',c_1'+1\}$ and $\{c_1''+1,c_2''\}$ respectively.

In the second scenario, after adding the new kept coupon, again we update state A and state B.

For both the first and the second scenario, after a new coupon has been kept, we will again denote the state A and B by $\{c'_1, c'_2\}$ and $\{c''_1, c''_2\}$, which denotes the corresponding number of coupons with type i and type

k we have.

Note that before and after this kind of processing, we always have

$$\begin{array}{rcl} c_1' + c_2' & = & c_1'' + c_2'', \\ c_1' & \leq & c_2', \\ c_1'' & \leq & c_2'', \\ c_2' - c_1' & \leq & c_2'' - c_1'', \\ c_1', c_2', c_1'', c_2'' & \leq & m, \end{array}$$

which makes it possible for the decision policy for B to always follow the decision policy for A.

Because each time we will increase $c_1' + c_2'$ and $c_1'' + c_2''$, and $c_1', c_2', c_1'', c_2'' \le m$, if we iterate the previous processes, we will eventually run into a pair of symmetric states for $\{c_1', c_2'\}$ and $\{c_1'', c_2''\}$, when the decision process for state B will have the same expected collection time as the decision process for state A.

For example, they can in the end get to the state of $\{m-1,m\}$ for $\{c'_1,c'_2\}$ and $\{c''_1,c''_2\}$.

Theorem 3: The minimized expected time of collecting m set of coupons, when each time the coupon collector is given d uniformly chosen distinct coupons but is only allowed to keep 1 coupon, is no bigger than the minimized expected time of collecting m set of coupons, when each time the coupon collector is given d uniformly chosen coupons (allowing repeating) but is only allowed to keep one coupon.

Proof: Apparently, when the coupon collector is given d distinct coupons, he has more choices in making his decisions.

At this point, we are ready to present the following upper bound for $E(D_{m,n}^d)$.

Theorem 4: Suppose that the coupon collector is given d uniformly randomly chosen d distinct coupons and he is only allowed to keep one out of these d distinct coupons. Then the expected time $E(D_{m,n}^d) \leq \frac{E(D_{m,n}^1)}{d} + mn(1-1/d)$.

Proof: From Theorem 2 and 3, we will consider an upper bound on the expected finishing time for the process in which each time the coupon collector is given d independently chosen coupons (allowing repeating) and he decides to keep only the first "useful" coupon when it is available among the d coupons. Here a kept "useful" coupon means this coupon is kept before that type of coupon has m copies.

The idea of the proof is to upper bound the expected finishing time for a a specific sequence of kept coupons, until we have m sets of coupons. For a specific sequence

of kept coupons, we mean a sequence of kept useful coupons, specified in their types and the order of keeping them. We note that a specific sequence of kept coupons contain mn coupons.

First we make a key observation that the probability that the coupon collector follows a specific sequence of kept coupons. This probability will be the same as the corresponding probability that he follows a specific sequence of kept coupons, when each time he is only offered 1 instead of d independently chosen coupons. This is because, when the coupon collector is offered d coupons, he still checks them one by one and only keeps the first one that is useful.

Now, conditioned on a specific sequence of kept coupons, we will look at the expected time to complete such a coupon collecting process. Suppose that right after the r-th coupon over this sequence of coupons has just been kept, we have already had s types of coupons for which we have already collected m copies. Then it is a standard exercise (through conditional event that the next coupon to be kept is already specified) that the time the coupon collector takes to collect the (r+1)-th coupon in that sequence on average will be

$$E' = \frac{1}{1 - (1 - \frac{n-s}{n})^d}.$$

In fact, conditioned on the fact that the next "useful" keeper coupon is already specified, unless the next coupon belongs to the s types of coupons we have already had m copies, it must be the type of specified coupon to be kept. So conditioned on the already specified next "keeper", a uniformly chosen coupon is the specified "keeper" with probability $\frac{n-s}{n}$. Because we choose d coupons uniformly randomly, we so have the desired formula.

However, we note that if the coupon collector is only offered 1 instead of d coupons each time, then the expected time to get the (r+1)-th coupon in that sequence on average will be

$$E'' = \frac{n}{n-s}.$$

By Lemma 5, we know that

$$E' - E''/d \le 1 - \frac{1}{d}$$

for any $1 \le s \le n$.

Since there are exactly mn coupons in any sequence of specified keeper coupons, we will know that the total expected time E_S' for collecting the whole sequence S, when the coupon collector has d coupons (allowing

repeating) to choose from, and the total expected time E_S'' for collecting the whole sequence S, when the coupon collector has d coupons (allowing repeating) to choose from

$$E_S' - E_S''/d \le mn(1 - \frac{1}{d}).$$
 (7)

By invoking the fact that the coupon collector follows any specific sequence of kept coupons with the same probability for both the d=1 case and the case of $d\neq 1$ case, (7) translates into:

$$E(D_{m,n}^d) \le \frac{E(D_{m,n}^1)}{d} + mn(1 - 1/d),$$
 (8)

which is exactly the theorem statement.

Lemma 5: Function $f(i) = \frac{n}{d \cdot i} - \frac{1}{1 - (1 - \frac{i}{2})^d}$ is decreasing for $1 \le i \le n$.

Proof.

$$f'(i) = \frac{d(1 - \frac{i}{n})^{d-1}}{n(1 - (1 - \frac{i}{n})^d)^2} - \frac{n}{d \cdot i^2}$$

Let

$$g(x) = (1-x)^d + d \cdot x(1-x)^{\frac{d-1}{2}}.$$

So

$$g'(x) = -\frac{1}{2}d(1-x)^{\frac{d-3}{2}}\left(x+d\cdot x + 2(1-x)^{\frac{d+1}{2}} - 2\right)$$

Let

$$h(x) = x + d \cdot x + 2(1 - x)^{\frac{d+1}{2}} - 2.$$

So

$$h'(x) = 1 + d - (1+d)(1-x)^{\frac{d-1}{2}} \ge 0,$$

h(x) > h(0) = 0 for x > 0.

$$g'(x) = -\frac{1}{2}d(1-x)^{\frac{d-3}{2}}h(x) \le 0 \text{ for } 0 < x \le 1.$$

$$g(x) \le g(0) = 1 \text{ for } 0 < x \le 1.$$

$$1 - (1 - x)^d \ge d \cdot x(1 - x)^{\frac{d-1}{2}}$$
 for $0 < x < 1$.

$$\frac{1}{(1 - (1 - x)^d)^2} \le \frac{1}{d^2 \cdot x^2 (1 - x)^{d - 1}} \ \text{ for } \ 0 < x \le 1.$$

$$\frac{d(1-x)^{d-1}}{n(1-(1-x)^d)^2} \le \frac{1}{n \cdot d \cdot x^2} \text{ for } 0 < x \le 1.$$

$$\frac{d(1-\frac{i}{n})^{d-1}}{n(1-(1-\frac{i}{n})^d)^2} \le \frac{n}{d \cdot i^2} \text{ for } 1 \le i \le n.$$

$$f'(i) \le 0$$
 for $1 \le i \le n$.

$$\frac{n}{d \cdot i} - \frac{1}{1 - (1 - \frac{i}{n})^d} \ge \frac{1}{d} - 1$$
 for $1 \le i \le n$.

V. An Asymptotic Analysis $(n \to \infty)$

In this section, we will give an asymptotic analysis of the upper and lower bounds for $E\{D_{m,n}^d\}$ and see how it behaves asymptotically for fixed d and m as n goes to ∞ . We will begin with an asymptotic analysis through an exact expression for $E\{D_{1,n}^d\}$.

Theorem 6: When n is large enough and d > 1,

$$E[D_{1,n}^d] = n\left(\frac{\log n}{d} + \Theta(1)\right) \tag{9}$$

Proof.

$$E[D_{1,n}^d] = \sum_{i=0}^{n-1} \frac{1}{1 - \frac{\binom{i}{d}}{\binom{n}{d}}} = \sum_{i=0}^{n-1} \frac{1}{1 - \frac{i(i-1)\dots(i-d+1)}{n(n-1)\dots(n-d+1)}}$$

$$\geq d + \sum_{i=d}^{n-1} \frac{1}{1 - \left(\frac{i-d+1}{n-d+1}\right)^d}$$

$$= d + \sum_{i=1}^{n-d} \frac{1}{1 - \left(1 - \frac{i}{n-d+1}\right)^d}.$$

Since $(1-x)^d \ge 1 - dx$ for $1 \le x \le 1$,

$$E(D_{1,n}^d) \geq \sum_{i=1}^n \frac{n-d+1}{d \cdot i} = \frac{n-d+1}{nd} \sum_{i=0}^{n-1} \frac{n}{n-i}$$
$$= (1 - \frac{d-1}{n}) \frac{E(D_{1,n}^1)}{d} \to \frac{1}{d} E(D_{1,n}^1)$$

as $n \to \infty$.

$$E(D_{1,n}^d) = \sum_{i=0}^{n-1} \frac{1}{1 - \frac{i(i-1)\dots(i-d+1)}{n(n-1)\dots(n-d+1)}}$$

$$\leq \sum_{i=0}^{n-1} \frac{1}{1 - (\frac{i}{n})^d} = \sum_{i=1}^n \frac{1}{1 - (1 - \frac{i}{n})^d}$$

$$\leq \sum_{i=1}^n (\frac{n}{d \cdot i} - \frac{1}{d} + 1)$$

$$= \frac{1}{d} E(D_{1,n}^1) + n(1 - \frac{1}{d}).$$

Theorem 7: When m is fixed, then for any d > 1,

$$\lim_{n\to\infty}\frac{E(D^d_{m,n})}{(n\log(n)+n(m-1)\log\log n)/d}=1 \qquad (10)$$
 Proof. From the lower bound and upper bound for

 $E(D_{m,n}^d)$ in Section III and Section IV, we know

$$\lim_{n \to \infty} \frac{E(D_{m,n}^d)}{E(D_{m,n}^1)} = \frac{1}{d}.$$

Then the asymptotic expression emerges immediately by recalling the asymptotic expression for $E(D_{m,n}^1)$.

VI. A SATE-SPACE REPRESENTATION FOR THE GENERALIZED COUPON COLLECTOR PROBLEM

Before we present the result for $E(D^d_{mn})$ when n is large, we will study some numerical examples to gain more insight into the problem. For each $n_0, n_1, n_2, \cdots, n_m \geq 0$ satisfying $n_0 + n_1 + \cdots + n_m = n$, define $S_m = (n_0, n_1, \cdots, n_m)$ to be the state where the collector has collected n_i different coupons exactly i times $(0 \leq i \leq m)$. Hence, $E(D^d_{mn})$ is the expected number of runs for the coupon to go from state $(n, 0, \ldots, 0)$ to state $(0, \ldots, 0, n)$. The following diagram gives the state transition diagram for the case of n = 5, m = 2, d = 1. For the states with self-transitions,

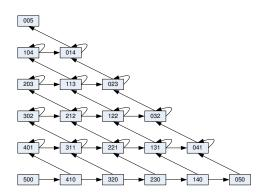


Fig. 1. State transition diagram for n=5, m=2, d=1. The nodes are labelled with the values n_0, n_1, n_2 .

notice that the number of self-transitions is a geometric random variable with a constant success probability. We are only interested in the expected number of runs beginning from state (5,0,0), and any path from state (5,0,0) to state (0,0,5) must pass through at exactly 10 states. This is because the states only record information about the desired coupons. So if we desire 2 copies of each of the 5 coupons, we must collect exactly 10 desired coupons. The extra collected coupons manifest as self-loops. In computing the expected number of runs, the primary task is computing the expected number of self-loops (which are the expectations of geometric random variables). Hence, this motivates us to represent our problem using a tree diagram as shown in Figure 2.

Figure 2 is different from Figure 1 in that the probabilities between states are normalized by the total probability of leaving that state. Let $X_{n_0n_1n_2}$ be the number

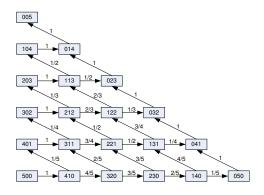


Fig. 2. Tree diagram for n=5, m=2, d=1. The nodes are labelled with the values n_0, n_1, n_2 .

of time steps the system is in state (n_0, n_1, n_2) when it visits the state (i.e. $X_{n_0n_1n_2} \ge 1$). Let p_{n_0,n_1,n_2} be the probability that the system visits state (n_0,n_1,n_2) . For our example, we have

$$E(D_{25}^{1})$$
= $p_{500}E(X_{500}) + p_{410}E(X_{410}) + \dots + p_{410}E(X_{050})$
+ $p_{401}E(X_{401}) + p_{311}E(X_{311}) + \dots + p_{311}E(X_{041})$
+ $p_{302}E(X_{302}) + p_{212}E(X_{212}) + \dots + p_{212}E(X_{032})$
+ $p_{203}E(X_{203}) + p_{113}E(X_{113}) + \dots + p_{113}E(X_{023})$
+ $p_{104}E(X_{104}) + p_{014}E(X_{014})$

where, $X_{500}=X_{410}=\ldots=1$, and $X_{401},X_{311},\ldots\sim G_1(1-\frac{1}{5}),\,X_{302},X_{212},\ldots\sim G_1(1-\frac{2}{5})$, etc., and $G_1(p)$ denotes a geometric distributed random variable with a success probability of p.

Similarly, let us consider $d \geq 1$. Recognizing that the waiting time on a specific state only depends on how many types of coupons the coupon collector has finished collecting, we let $X_{ni}^d \sim G_1(1-\frac{\binom{i}{d}}{\binom{n}{d}})$, where $d \leq i \leq n$, be the waiting time when the coupon collector has finished collecting, we can rewrite $E(D_{25}^d)$ as

$$E(D_{25}^d) = E(X_{50}^d)(p_{500} + p_{410} + \dots + p_{050})$$

$$= E(X_{51}^d)(p_{401} + p_{311} + \dots + p_{041})$$

$$= E(X_{52}^d)(p_{302} + p_{212} + \dots + p_{032})$$

$$= E(X_{53}^d)(p_{203} + p_{113} + \dots + p_{023})$$

$$= E(X_{54}^d)(p_{104} + p_{014})$$

Consider the tree diagram for n=5, m=2, d=2 in Figure 3. Let W_{ni}^d be the total weight on $E(X_{ni}^d)$ in the

previous expression. For d=1, we have $W^1_{54}=1.3055$, $W^1_{53}=1.4619,\ W^1_{52}=1.6700;$ while for $d=2,\ W^2_{54}=1.1256,\ W^2_{53}=1.2068,\ W^2_{52}=1.2916.$

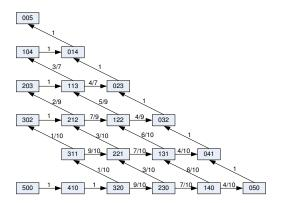


Fig. 3. Tree diagram for n=5, m=2, d=2. The nodes are labelled with the values n_0, n_1, n_2 .

VII. AN ALGORITHMIC APPROACH (FOR ANY FINITE n)

We now provide an algorithm to calculate $E(D_{m,n}^d)$. Define

$$N_m^d(S_m)$$

= starting from state S_m , the number of runs after which m completed sets of coupons have been collected, i.e.,the number of runs from state S_m to $(0, \dots, 0, n)$

Clearly,

$$N_m^d(n, 0, \dots, 0) = D_{m,n}^d,$$
 (11)

$$N_m^d(0, \cdots, 0, n) = 0,$$
 (12)

Suppose we are at state $S_m = (n_0, n_1, \dots, n_m)$. After one run, the transition probability from S_m to the following two states are as follows (w.p. is abbreviation for "with probability"):

$$\begin{cases} (n_0, n_1, \dots, n_m) & \text{w.p. } \frac{\binom{n_m}{d}}{\binom{n}{d}} \\ (n_0, \dots, n_i - 1, n_{i+1} + 1, \dots, n_m) & \text{w.p. } p_i \\ 0 < i < m \end{cases}$$

where
$$p_i = \left(\binom{\sum_{t=i}^m n_t}{d} - \binom{\sum_{t=i+1}^m n_t}{d} \right) / \binom{n}{d}$$
.

Therefore, we have the equations

$$E[N_m^d(n_0, \dots, n_m)]$$
= $1 + \binom{n_m}{d} / \binom{n}{d} \times E[N_m^d(n_0, \dots, n_m)]$
+ $\sum_{i=0}^{m-1} p_i E[N_m^d(n_0, \dots, n_i - 1, n_{i+1} + 1, \dots, n_m)].$

So

$$E[N_{m}^{d}(n_{0}, \cdots, n_{m})] = \frac{\binom{n}{d}}{\binom{n}{d} - \binom{n_{m}}{d}} \sum_{i=0}^{m-1} \left(\frac{\binom{\sum_{t=i}^{m} n_{t}}{d} - \binom{\sum_{t=i+1}^{m} n_{t}}{d}}{\binom{n}{d} - \binom{n_{m}}{d}}\right) \times E[N_{m}^{d}(n_{0}, \cdots, n_{i} - 1, n_{i+1} + 1, \cdots, n_{m})].$$
(13)

Define map $\Phi:\{(n_0,\cdots,n_m):n_0,n_1,\cdots,n_m\geq 0,n_0+n_1+\cdots+n_m=n\}\to\mathbb{N},$ where

$$\Phi(n_0, n_1, n_2, \cdots, n_m) = \sum_{i=0}^{m} (1+n)^{m-i} n_i.$$

Obviously, Φ is an injection and

$$\Phi(n,0,\cdots,0) = n \cdot (1+n)^m$$

$$\Phi(0,\cdots,0,n) = n.$$

Since

$$\Phi(n_0, \dots, n_m)
- \Phi(n_0, \dots, n_i - 1, n_{i+1} + 1, \dots, n_m)
= ((1+n)^{m-i}n_i + (1+n)^{m-i-1}n_{i+1})
- ((1+n)^{m-i}(n_i - 1) + (1+n)^{m-i-1}(n_{i+1} + 1))
= (1+n)^{m-i} - (1+n)^{m-i-1}
> 0,$$

by the equation (13), the expected number of runs from a state S only depends on the expected number of runs from states S^* 's with $\Phi(S^*) < \Phi(S)$. Therefore, we can order all the states (n_0, \cdots, n_m) according to the value of $\Phi(n_0, \cdots, n_m)$ and compute $E[N_m^d(n_0, \cdots, n_m)]$ one by one, from the starting state $(0, \cdots, 0, n)$ to the last state $(n, 0, \cdots, 0)$. The algorithm is described in Algorithm 1.

Since the number of non-negative integer solutions to the equation $n_0 + \cdots + n_m = n$ is $\binom{n+m}{n}$, the number of states is $\binom{n+m}{n}$, and the complexity of Algorithm 1 is $O(\binom{n+m}{n})$.

To conclude this section, we now use a simple example (n=6,m=2) to illustrate Algorithm 1. When

Algorithm 1 Calculating $E(D_{m,n}^d)$

$$\begin{array}{l} \text{for } n_0 = 0 \text{ to } n \\ \text{for } n_1 = 0 \text{ to } n - n_0 \\ \dots & \dots \\ \text{for } n_{m-1} = 0 \text{ to } n - \sum_{i=0}^{m-2} n_i \\ \text{do } n_m = n - \sum_{i=0}^{m-1} n_i \\ \text{if } n_m = n \\ \text{then } E[N_m^d(n_0, \cdots, n_m)] = 0 \\ \text{else } \text{use equation } 13 \text{ to compute} \\ E[N_m^d(n_0, \cdots, n_m)] \end{array}$$

m=2, each state has 3 parameters n_0 , n_1 , and n_2 . Since $n_0 + n_1 + n_2 = n$, we could draw the state transition diagram as in Figure 4. Algorithm 1 computes

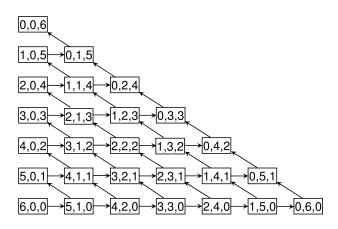


Fig. 4. State transition diagram for n = 6, m = 2. Self-loops are omitted. The nodes are labelled with the value of n_0, n_1, n_2 .

 $E[N_2^d(n_0, n_1, n_2)]$ for each state (n_0, n_1, n_2) by the order shown in Figure 2. This is right because

- The expected number of runs from any state only depends on the number of runs from its descents in Figure 1.
- The computation of $E[N_2^d(\cdots)]$ for any state is done after the computations for its descents by Figure 5.

The values of $E[N_2^d(n_0, n_1, n_2)]$ for each state (n_0, n_1, n_2) is shown in Figure 6.

VIII. NUMERICAL EXAMPLES

We now engage in numerical exercises to support results in the last two sections, i.e. correctness of Algorithm 1 and the derived upper and lower bounds on $E(D^d_{m,n})$.

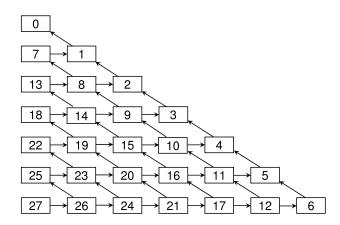


Fig. 5. State transition diagram for n = 6, m = 2. The nodes are labelled by the computation order. The highest node, which represents (0,0,6) is labelled 0 because $N_2^d(0,0,6)$ is known to be 0.

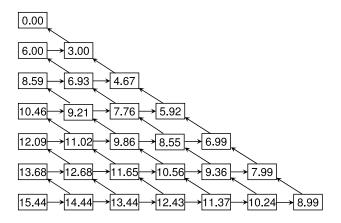


Fig. 6. State transition diagram for n=6, m=2. The nodes are labelled by $E[N_2^2(n_0, n_1, n_2)]$.

A. Algorithm

The results show that Algorithm 1 gives an expected delay consistent with the simulation results.

TABLE Im = 1, n = 100

d	1	2	3	4	5
Algorithm	518.74	292.93	220.06	184.79	164.27
Simulation	518.69	292.40	219.33	184.59	164.18

TABLE II m = 2, n = 100

d	1	2	3	4	5
Algorithm	728.81	418.69	327.02	286.75	264.84
Simulation	728.20	419.13	327.29	286.81	264.68

TABLE III m = 3, n = 100

d	1	2	3	4	5
Algorithm	910.87	531.34	428.75	386.97	364.86
Simulation	910.09	531.33	428.72	386.65	364.90

B. Asymptotic Results

Two cases are considered: (d=3,m=1) and (d=3,m=2). For each case, three lines are plotted. First, the lower bound from Theorem 2 is plotted. Second, the upper bound is from Theorem 3 is computed. Finally, both plots are compared against the result computed from the algorithm for n from 100 to 500. The results show that the upper bound and lower bound bound the expected collecting time very well. In fact, when m and d are fixed, the upper bound and lower bound will both scale as $\frac{1}{d}E(D_{m,n}^1)$ as $n\to\infty$.

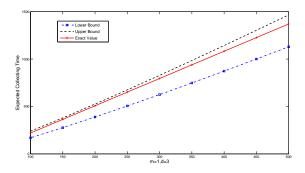


Fig. 7. Asymptotics for m = 1, d = 3.

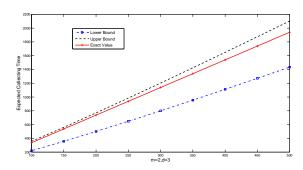


Fig. 8. Asymptotics for m = 2, d = 3.

IX. FUTURE WORK

There is much avenue for future work on this problem. First, one could attempt to get a closed form of expression for $E(D_{m,n}^d)$.

Second, one could attempt to improve Algorithm 1. Algorithm 1 has a runtime of $\binom{n+m}{n}$. To take advantage of this runtime requires constant time indexing. The direct approach is to index the states in an n-dimensional matrix of size $(n+1)^m + 1$. However, since there are a total of $\binom{n+m}{n}$ states, a large fraction of the matrix space is not required. Hence, it would be helpful to find an algorithm which carries out triangular indexing in constant time. This would reduce the memory requirements and increase the range of parameters over which the problem is computationally feasible. One could further observe that although there are $\binom{n+m}{n}$ states, only $\binom{n+m-1}{m-1}$ are actually needed at any time. So with constant time triangular indexing, one can reduce the memory requirements further although the gain from the second reduction is minimal.

ACKNOWLEDGMENT

The research is supported by NSF under CCF-0835706. The authors would like to thank the helpful discussions with Wuhan Desmond Cai on this project.

REFERENCES

- [1] Y. Azar, A. Broder, A. Karlin and E. Upfal, "Balanced Allocations," *SIAM Journal on Computing*, 29(1):180-200, 1999.
- [2] W. Feller. An Introduction to Probability Theory. New York, 1950.
- [3] D. Foata and D. Zeilberger, "The Collector's Brotherhood Problem Using the Newman-Shepp Symbolic Method," *Algebra Universalis*, 49(4):387-395, October 2003.
- [4] N. Kan, "Margtingale Approach to the Coupon Collection Problem," *Journal of Mathematical Siences*, 127(1):1737-1744, May 2005.
- [5] A. Myers and H. Wilf, "Some New Aspects of the Coupon-Collector's Problem," SIAM Journal on Discrete Mathematics, 17(1):1-17, 2003.
- [6] D. Newman and L. Shepp, "The Double Dixie Cup Problem," *The American Mathamatical Monthly*, 67(1):58-61, January 1960.
- [7] M. Sharif and B. Hassibi, "Delay Considerations for Opportunistic Scheduling in Broadcast Fading Channels," *IEEE Transactions on Wireless Communication*, 2006.
- [8] L. Holst, "Extreme Value Distributions for Random Coupon Collector and Birthday Problems," Extremes, 4:129-145,2001
- [9] P. Neal, "The generalised coupon collector problem," *Journal of Applied Probability*, 45(3): 621-629, 2008