Charge Symmetry Breaking in Parton Distribution Functions from Lattice QCD

R. Horsley,¹ Y. Nakamura,^{2,3} D. Pleiter,⁴ P.E.L. Rakow,⁵ G. Schierholz,⁶

H. Stüben,⁷ A.W. Thomas,⁸ F. Winter,^{1,2} R.D. Young,⁸ and J.M. Zanotti¹

(CSSM and QCDSF/UKQCD Collaborations)

¹School of Physics and Astronomy, University of Edinburgh, Edinburgh EH9 3JZ, UK

²Institut für Theoretische Physik, Universität Regensburg, 93040 Regensburg, Germany

³Center for Computational Sciences, University of Tsukuba, Tsukuba, Ibaraki 305-8577, Japan

⁴Deutsches Elektronen-Synchrotron DESY, 15738 Zeuthen, Germany

⁵ Theoretical Physics Division, Department of Mathematical Sciences,

University of Liverpool, Liverpool L69 3BX, UK

⁶Deutsches Elektronen-Synchrotron DESY, 22603 Hamburg, Germany

⁷Konrad-Zuse-Zentrum für Informationstechnik Berlin, 14195 Berlin, Germany

⁸CSSM, School of Physics and Chemistry, University of Adelaide, Adelaide SA 5005, Australia

By determining the quark momentum fractions of the octet baryons from $N_f = 2 + 1$ lattice simulations, we are able to predict the degree of charge symmetry violation in the parton distribution functions of the nucleon. This is of importance, not only as a probe of our understanding of the non-perturbative structure of the proton but also because such a violation constrains the accuracy of global fits to parton distribution functions and hence the accuracy with which, for example, cross sections at the LHC can be predicted. A violation of charge symmetry may also be critical in cases where symmetries are used to guide the search for physics beyond the Standard Model.

PACS numbers: 12.38.Gc, 14.20.Dh

Keywords: Nucleon, Quark Distribution Functions, Lattice, Charge Symmetry Breaking

Charge symmetry is related to the invariance of the QCD Hamiltonian under rotations about the 2-axis in isospace, turning u quarks to d and protons to neutrons. Extensive studies in nuclear systems have shown that it is an excellent symmetry [1], typically accurate to a fraction of a percent (e.g. $m_n - m_p \sim 0.1\%$). At the quark level it is, of course, very badly broken but this is hidden by dynamical chiral symmetry breaking. There has been extensive theoretical work on the effect of the u - d mass difference on parton distribution functions (PDFs), where charge symmetry (CS) implies [2, 3]:

$$u^{p}(x,Q^{2}) = d^{n}(x,Q^{2}), \quad d^{p}(x,Q^{2}) = u^{n}(x,Q^{2}).$$
 (1)

Within the MIT bag model, Sather [4] and Rodionov *et al.* [5] found that charge symmetry violation (CSV) in the singly represented valence sector, $\delta d(x) \equiv d^p(x) - u^n(x)$, could be as large as 5% in the intermediate to large range of Bjorken x. Furthermore, these authors also found that $\delta u(x) \equiv u^p(x) - d^n(x)$ was similar in magnitude but of opposite sign.

Only recently has a global analysis of PDFs allowed for CSV, with Martin *et al.* [6] finding a best fit that is remarkably close to the predictions of Ref. [5] for both the magnitude and shape of $\delta d(x)$ and $\delta u(x)$. Unfortunately, the errors on their result are currently too large to be of phenomenological use but at the larger end CSV could lead to considerable uncertainties in the predictions for some processes of interest at the LHC. The need for urgency in obtaining better constraints on CSV in PDFs has recently become apparent in connection with the search for physics beyond the Standard Model using neutrino deep-inelastic scattering. Indeed, the level of CSV predicted in Refs. [4, 5] would reduce the 3σ discrepancy with the Standard Model reported by the NuTeV collaboration [7] by at least one standard deviation [8, 9]. It was argued by Londergan and Thomas that for the second moments, which are relevant to the NuTeV measurement, namely $\langle x \delta d^-(x) \rangle$ and $\langle x \delta u^-(x) \rangle$ (where the superscript minus indicates a C-odd or valence distribution function), the results had very little model dependence [10]. Nevertheless, one would very much like to have a direct calculation within non-perturbative QCD, for which lattice QCD is the outstanding technique.

In this Letter we report the results of the first such calculation, where we deduce the CSV arising from the u-d mass difference by studying the second moments of the parton distribution functions as we vary the light (degenerate u, d) and strange quark masses in a $N_f = 2 + 1$ lattice simulation. The sign and magnitude of the effect which we find are consistent both with the estimates based on the MIT bag model [10] and with the best fit global determination of Ref. [6]. However, the uncertainties in this work are considerably smaller than those derived from the global analysis.

Because of valence quark normalisation, the first moments of $\delta u^-(x)$ and $\delta d^-(x)$ must vanish. Hence the second moment (which we label δq^-) is the first place where CSV can be visible in the valence quark distributions,

$$\delta u^{-} = \int_{0}^{1} dx \, x (u^{p-}(x) - d^{n-}(x)) = \langle x \rangle_{u^{-}}^{p} - \langle x \rangle_{d^{-}}^{n} , (2)$$

$$\delta d^{-} = \int_{0}^{1} dx \, x (d^{p-}(x) - u^{n-}(x)) = \langle x \rangle_{d^{-}}^{p} - \langle x \rangle_{u^{-}}^{n} . (3)$$

κ_l	κ_s	$m_{\pi} [{ m MeV}]$			$\langle x \rangle_s^{\Sigma} / \langle x \rangle_d^p$		
0.12083	0.12104	460(17)	401(15)	1.0263(51)	0.960(12)	0.993(23)	1.044(28)
0.12090	0.12090	423(15)	423(15)	1.0	1.0	1.0	1.0
0.12095	0.12080	395(14)	438(16)	0.9888(44)	1.0344(70)	1.010(25)	0.985(24)
0.12100	0.12070	360(13)	451(16)	0.9670(83)	1.059(14)	1.019(26)	0.953(29)
0.12104	0.12062	334(12)	463(17)	0.9631(94)	1.082(18)	1.037(29)	0.940(30)

TABLE I. Pion and kaon masses on $24^3 \times 48$ lattices with lattice spacing, a = 0.083(3) fm [12], where the error on the lattice spacing has been included in the errors for m_{π} and m_{K} . The last four columns contain our results for ratios of the hyperon quark momentum fractions.

As detailed below, these CSV momentum fractions are related to the hyperon moments by

$$\delta u^{-} \sim \langle x \rangle_{u^{-}}^{\Sigma} - \langle x \rangle_{s^{-}}^{\Xi} \tag{4}$$

$$\delta d^{-} \sim \langle x \rangle_{s^{-}}^{\Sigma} - \langle x \rangle_{u^{-}}^{\Xi} , \qquad (5)$$

in the limit where the strange and light quarks have almost equal mass.

In the numerical calculation of these moments, our gauge field configurations have been generated with $N_f =$ 2+1 flavours of dynamical fermions, using the Symanzik improved gluon action and nonperturbatively $\mathcal{O}(a)$ improved Wilson fermions [11]. The quark masses are chosen by first finding the SU(3)_{flavour}-symmetric point where flavour singlet quantities take on their physical values and then varying the individual quark masses while keeping the singlet quark mass $\overline{m}_q = (m_u + m_d + m_s)/3 =$ $(2m_l + m_s)/3$ constant [12]. Simulations are performed on lattice volumes of $24^3 \times 48$ with lattice spacing, a =0.083(3)fm. A summary of our dynamical configurations is given in Table I. More details regarding the tuning of our simulation parameters can be found in Ref. [12].

On the lattice, we compute moments of the quark distribution functions, q(x)

$$\langle x^{n-1} \rangle_q^B = \int_0^1 dx \, x^{n-1} (q^B(x) + (-1)^n \bar{q}^B(x)) , \quad (6)$$

where x is the fraction of the momentum of baryon B carried by the quarks, by calculating the matrix elements of local twist-2 operators

$$\langle B(\vec{p}) | [\mathcal{O}_q^{\{\mu_1 \dots \mu_n\}} - \operatorname{Tr}] | B(\vec{p}) \rangle = 2 \langle x^{n-1} \rangle_q^B [p^{\mu_1} \cdots p^{\mu_n} - \operatorname{Tr}],$$
(7)

where $\mathcal{O}_q^{\mu_1\dots\mu_n} = i^{n-1}\bar{q}\gamma^{\mu_1} \overset{\leftrightarrow}{D}^{\mu_2}\cdots \overset{\leftrightarrow}{D}^{\mu_n}q$.

In this paper we consider only the quark-line connected contributions to the second (n = 2) moment, $\langle x \rangle_q$, which means we only include the part of $\bar{q}^B(x)$ coming from quark-line connected backward moving quarks, the socalled Z-graphs. We use the standard local operator

$$\mathcal{O}_q^{\langle x \rangle} = \mathcal{O}_q^{44} - \frac{1}{3} \left(\mathcal{O}_q^{11} + \mathcal{O}_q^{22} + \mathcal{O}_q^{33} \right) \,. \tag{8}$$

The operators used for determining the quark momentum fractions need to be renormalised, preferably using a nonperturbative method such as RI'-MOM [13–15]. Here, we only require ratios of matrix elements and hence these renormalisation factors cancel.

The matrix element in Eq. (7) is obtained on the lattice by considering the ratio:

$$R(t,\tau,\vec{p}) = \frac{C_{3\text{pt}}(t,\tau,\vec{p})}{C_{2\text{pt}}(t,\vec{p})} = -\frac{E_{\vec{p}}^2 + \frac{1}{3}\vec{p}^2}{E_{\vec{p}}}\langle x \rangle , \quad (9)$$

where $C_{2\text{pt}}$ and $C_{3\text{pt}}$ are lattice two and three-point functions, respectively, with total momentum, \vec{p} , (in our simulation we consider only $\vec{p} = 0$). The operator $\mathcal{O}_q^{\langle x \rangle}$ from Eq. (8) is inserted into the three-point function, $C_{3\text{pt}}(t,\tau,\vec{p})$ at time, τ , between the baryon source located at time, t = 0, and sink at time, t.

At this stage, we point out that one caveat of our calculations is that the second (n = 2) moment as calculated on the lattice is a C-even moment, while we actually require the C-odd moments in Eqs. (2) and (3). Secondly, it is well known that lattice results for the second moment of the iso-vector nucleon PDFs, $\langle x \rangle_{u-d}$, do not agree well with experiment (see e.g. [16]). Based on chiral perturbation theory it is expected that finite size effects and chiral corrections are potentially large [17–20]. but this has so far not been confirmed by lattice calculations. This discrepancy may also be due to a mismatch of lattice nucleon matrix elements and perturbative Wilson coefficients. However, what concerns us here are ratios of moments of PDFs, in which such effects cancel out. For example, we find $\langle x \rangle_u^p / \langle x \rangle_d^p \approx 2.3$ in good agreement with $\langle x \rangle_{u^-}^p / \langle x \rangle_{d^-}^p = 2.40(6)$ found in [21]. We are also encouraged that lattice results for the ratio $\langle x \rangle_{(u-d)} / \langle x \rangle_{(\Delta u - \Delta d)}$ agree well with experiment [22].

We will present results for ratios of quark momentum fractions so that the renormalisation constants cancel and hence our results are scale and scheme independent. In Fig. 1 we present results for the ratio of the u(s)-quark momentum fraction of the $\Sigma(\Xi)$ baryon to the momentum fraction of the u in the proton. They are also given in Table I, as a function of m_{π}^2 , normalised with the centre-of-mass of the pseudoscalar meson octet, $X_{\pi} = \sqrt{(2m_K^2 + m_{\pi}^2)/3} = 411$ MeV. Here we see the strong effect of the decrease (increase) in the light (strange) quark momentum fractions as we approach the physical point. In particular, we see that the heavier strange quark in the Ξ^0 carries a larger momentum fraction than the up quark in the proton. We also notice that

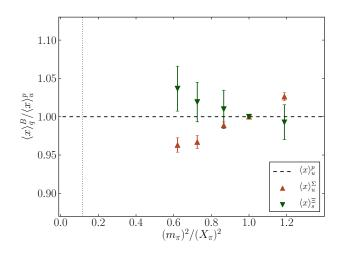


FIG. 1. Ratio of doubly represented quark momentum fractions, $\langle x \rangle_{u}^{\Sigma} / \langle x \rangle_{u}^{p}$ and $\langle x \rangle_{s}^{\Xi} / \langle x \rangle_{u}^{p}$ as a function of $m_{\pi}^{2} / X_{\pi}^{2}$, where we have determined X_{π} from the masses in Tab. I.

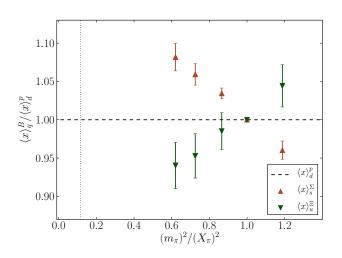


FIG. 2. Ratio of singly represented quark momentum fractions, $\langle x \rangle_s^{\Sigma} / \langle x \rangle_d^p$ and $\langle x \rangle_u^{\Xi} / \langle x \rangle_d^p$ as a function of m_{π}^2 / X_{π}^2 , where we have determined X_{π} from the masses in Tab. I.

the up quark in the Σ^+ has a smaller momentum fraction than the up quark in the proton. This is a purely environmental effect since the only difference between these two measurements is the mass of the spectator quark (sin Σ^+ , d in p). This implies that the momentum fraction of the strange quark in the Σ should be larger than that of the down quark in the proton, which is exactly what we see in Fig. 2.

To infer the level of CSV relavant to the nucleon, we only need to consider small perturbations about the charge symmetric point. For instance, we can write

$$\delta u = m_{\delta} \left(-\frac{\partial \langle x \rangle_{u}^{p}}{\partial m_{u}} + \frac{\partial \langle x \rangle_{u}^{p}}{\partial m_{d}} \right) + \mathcal{O}(m_{\delta}^{2}), \qquad (10)$$

where $m_{\delta} \equiv (m_d - m_u)$ and we have already made use of charge symmetry by equating $\partial \langle x \rangle_d^n / \partial m_d = \partial \langle x \rangle_u^p / \partial m_u$ and $\partial \langle x \rangle_d^n / \partial m_u = \partial \langle x \rangle_u^p / \partial m_d$. A similar expression holds for δd .

Near the SU(3)_{flavour} symmetric point, we note that the up quark in the proton is equivalent to an up quark in a Σ^+ or a strange quark in a Ξ^0 , which we describe collectively as the "doubly-represented" quark [23].

The local derivatives required for δu can be obtained by varying the masses of the up and down quarks independently. Within the present calculation, we note that the difference $\langle x \rangle_s^{\Xi} - \langle x \rangle_u^p$ measures precisely the variation of the doubly-represented quark matrix element with respect to the doubly-represented quark mass (while holding the singly-represented quark mass fixed). Similar variations allow us to evaluate the other required derivatives, where we write

$$\frac{\partial \langle x \rangle_{u}^{p}}{\partial m_{u}} \simeq \frac{\langle x \rangle_{s}^{\Xi^{0}} - \langle x \rangle_{u}^{p}}{m_{s} - m_{l}} , \quad \frac{\partial \langle x \rangle_{u}^{p}}{\partial m_{d}} \simeq \frac{\langle x \rangle_{u}^{\Sigma^{+}} - \langle x \rangle_{u}^{p}}{m_{s} - m_{l}} , (11)$$
$$\frac{\partial \langle x \rangle_{d}^{p}}{\partial m_{u}} \simeq \frac{\langle x \rangle_{u}^{\Xi^{0}} - \langle x \rangle_{d}^{p}}{m_{s} - m_{l}} , \quad \frac{\partial \langle x \rangle_{d}^{p}}{\partial m_{d}} \simeq \frac{\langle x \rangle_{s}^{\Sigma^{+}} - \langle x \rangle_{d}^{p}}{m_{s} - m_{l}} . (12)$$

With these expressions and Eq. (10), we obtain the relevant combinations for our determination of CSV in the nucleon

$$\delta u = m_{\delta} \frac{\langle x \rangle_{u}^{\Sigma^{+}} - \langle x \rangle_{s}^{\Xi^{0}}}{m_{s} - m_{l}}, \ \delta d = m_{\delta} \frac{\langle x \rangle_{s}^{\Sigma^{+}} - \langle x \rangle_{u}^{\Xi^{0}}}{m_{s} - m_{l}}.$$
(13)

By invoking the Gell-Mann–Oakes–Renner relation and normalising to the total nucleon isovector quark momentum fraction, we write

$$\frac{\delta u}{x\rangle_{u-d}^p} = \frac{m_\delta}{\overline{m}_q} \frac{(\langle x \rangle_u^{\Sigma^+} - \langle x \rangle_s^{\Xi^0}) / \langle x \rangle_{u-d}^p}{(m_K^2 - m_\pi^2) / X_\pi^2} , \qquad (14)$$

$$\frac{\delta d}{\langle x \rangle_{u-d}^p} = \frac{m_\delta}{\overline{m}_q} \frac{(\langle x \rangle_s^{\Sigma^+} - \langle x \rangle_u^{\Xi^0}) / \langle x \rangle_{u-d}^p}{(m_K^2 - m_\pi^2) / X_\pi^2} \,. \tag{15}$$

Written in this way, the fractional CSV terms are just the slopes of the curves shown in Fig. 3 (evaluated at the symmetry point) multiplied by the ratio $m_{\delta}/\overline{m}_q$. By fitting the slopes, we obtain

$$\frac{\delta u}{\langle x \rangle_{u-d}^p} = \frac{m_\delta}{\overline{m}_q} (-0.221 \pm 0.054) \tag{16}$$

$$\frac{\delta d}{\langle x \rangle_{u-d}^p} = \frac{m_\delta}{\overline{m}_q} (0.195 \pm 0.025) \tag{17}$$

Chiral perturbation theory yields the quark mass ratio $m_{\delta}/\overline{m}_q = 0.066(7)$ [24] and the isovector momentum fraction is experimentally determined to be $\langle x \rangle_{u-d}^p \simeq$ 0.158 at 4 GeV². Substituting these values into Eqs. (16) and (17) yields the first lattice QCD estimates of the CSV momentum fractions

$$\delta u = -0.0023(6), \quad \delta d = 0.0020(3).$$
 (18)

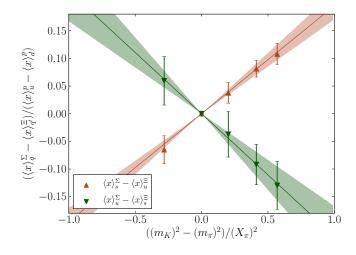


FIG. 3. The difference between the doubly and singly represented quarks in the Σ and Ξ as a function of the strange/light quark mass difference. We deduce δu and δd , respectively, from the slopes of these curves (c.f. Eqs. (16) and (17)).

The first observation we make is that these results are roughly equal in magnitude and have opposite sign. These values are slightly larger than, but within errors in agreement with, the phenomenological predictions of [5, 8], where within the MIT bag model (at a scale $Q^2 \simeq 4 \,\text{GeV}^2$) they found $\delta u^- = -0.0014$ and $\delta d^- = 0.0015$. They are also consistent with the bestfit values of the phenomenological analysis of MRST [6], $\delta u^- = -\delta d^- = -0.002^{+0.009}_{-0.006}$ (90% CL).

While our result gives a very clear indication of the sign and magnitude of the CSV in these moments, we add the usual caveats: a precise quantitative determination will require a detailed study of the finite-volume and discretisation effects as well as a controlled chiral extrapolation. We note that "disconnected" insertions have not yet been calculated, however since we have focussed on differences of baryons, these contributions should cancel. Lastly, we have estimated the CSV associated only with the u - d mass difference. It is important to also find a method to investigate the CSV induced by electromagnetic effects which is expected [6, 25] to be of a similar size.

In summary, we have performed the first lattice determinations of the quark momentum fractions of the hyperons, Σ and Ξ in $N_f = 2 + 1$ lattice QCD. By examining the SU(3)_{flavour}-breaking effects in these momentum fractions, we are able to extract the first QCD determination of the size and sign of charge-symmetry violations in the parton distribution functions in the nucleon, δu and δd . Although our lattice calculations are restricted to the second (n = 2) moment of the C-even quark distributions, our results for δu and δd are in excellent agreement with

earlier phenomenological calculations [5, 8]. ACKNOWLEDGEMENTS

The numerical calculations have been performed on the apeNEXT at NIC/DESY (Zeuthen, Germany), the IBM BlueGeneL at EPCC (Edinburgh, UK), the Blue-GeneP (JuGene) and the Nehalem Cluster (JuRoPa) at NIC (Jülich, Germany), and the SGI ICE 8200 at HLRN (Berlin-Hannover, Germany). We have made use of the Chroma software suite [26]. This work has been supported in part by the DFG (SFB/TR 55, Hadron Physics from Lattice QCD) and the EU under grants 238353 (ITN STRONGnet) and 227431 (HadronPhysics2). JZ is supported by STFC under contract number ST/F009658/1. This work was also supported by the University of Adelaide and the Australian Research Council through an Australian Laureate Fellowship (AWT).

- G. A. Miller, A. K. Opper, and E. J. Stephenson, Ann. Rev. Nucl. Part. Sci. 56, 253 (2006).
- [2] J. T. Londergan, J. C. Peng, and A. W. Thomas, Rev. Mod. Phys. 82, 2009 (2010).
- [3] J. T. Londergan and A. W. Thomas, Prog. Part. Nucl. Phys. 41, 49 (1998).
- [4] E. Sather, Phys. Lett. **B274**, 433 (1992).
- [5] E. N. Rodionov, A. W. Thomas, and J. T. Londergan, Mod. Phys. Lett. A9, 1799 (1994).
- [6] A. D. Martin et al., Eur. Phys. J. C35, 325 (2004).
- [7] G. P. Zeller et al. (NuTeV), Phys. Rev. Lett. 88, 091802 (2002).
- [8] J. T. Londergan and A. W. Thomas, Phys. Lett. B558, 132 (2003).
- [9] W. Bentz et al., Phys. Lett. **B693**, 462 (2010).
- [10] J. T. Londergan and A. W. Thomas, Phys. Rev. D67, 111901 (2003).
- [11] N. Cundy et al., Phys. Rev. **D79**, 094507 (2009).
- [12] W. Bietenholz et al., Phys. Lett. B690, 436 (2010).
- [13] G. Martinelli et al., Nucl. Phys. **B445**, 81 (1995).
- [14] M. Göckeler et al., Nucl. Phys. **B544**, 699 (1999).
- [15] M. Göckeler et al. (2010), arXiv:1010.1360.
- [16] P. Hägler, Phys.Rept. 490, 49 (2010).
- [17] W. Detmold et al., Phys. Rev. Lett. 87, 172001 (2001).
- [18] W. Detmold, W. Melnitchouk, and A. W. Thomas, Mod. Phys. Lett. A18, 2681 (2003).
- [19] W. Detmold and C. J. D. Lin, Phys. Rev. D71, 054510 (2005).
- [20] M. Dorati, T. A. Gail, and T. R. Hemmert, Nucl. Phys. A798, 96 (2008).
- [21] J. Blumlein, H. Bottcher, and A. Guffanti, Nucl.Phys. B774, 182 (2007).
- [22] Y. Aoki et al., Phys.Rev. D82, 014501 (2010).
- [23] D. B. Leinweber, Phys. Rev. D53, 5115 (1996).
- [24] H. Leutwyler, Phys. Lett. B378, 313 (1996).
- [25] M. Glück, E. Reya, and A. Vogt, Eur.Phys.J. C5, 461 (1998).
- [26] R. G. Edwards and B. Joo (SciDAC), Nucl. Phys. Proc. Suppl. 140, 832 (2005).