Asymmetries in $t\bar{t}$ production: LHC versus Tevatron

J. A. Aguilar-Saavedra, M. Pérez-Victoria Departamento de Física Teórica y del Cosmos and CAFPE, Universidad de Granada, E-18071 Granada, Spain

The measurement of a charge asymmetry in $t\bar{t}$ production at LHC would constitute more than an independent confirmation of the forward-backward asymmetry found at Tevatron. Indeed, both measurements together could be used to identify the source of the asymmetry. This is demonstrated for the case of new Z', W' vector bosons and colour-sextet and triplet scalars, exchanged in t, u channels respectively, and a very heavy axigluon in the s channel.

The top quark is singled out among the other quarks by its large mass and short lifetime, making the study of its production and decay properties specially clean. Furthermore, thanks to these particular features, it can be a sensitive probe of new physics beyond the Standard Model (SM). Actually, some observations at the Fermilab Tevatron might already be a hint of new physics. In particular, the CDF collaboration has measured a forward-backward (FB) asymmetry in top quark pair production at high $t\bar{t}$ invariant masses, $A_{\rm FB}=0.475\pm0.114$ for $m_{t\bar{t}}>450$ GeV [1], which is more than three standard deviations above the SM prediction.

On the other hand, the CMS Collaboration has recently presented the first measurement of a charge asymmetry in $t\bar{t}$ production at the CERN Large Hadron Collider (LHC), using 36 pb⁻¹ of data [2]. The reported value, $A_{\rm C} = 0.060 \pm 0.134 \; ({\rm stat}) \pm 0.026 \; ({\rm syst})$, still has a large statistical uncertainty but a far better precision will be possible in the near future with the luminosity being collected now. Systematic uncertainties are also expected to improve with a better knowledge of the detector, achievable with larger data samples. The experimental evidence of a charge asymmetry at LHC would provide an independent test of the excess observed at Tevatron. We recall here that the Tevatron asymmetry $A_{\rm FB}$ mentioned above is defined as the relative difference (normalised to the total number) between the number of events with $\cos \theta > 0$ and $\cos \theta < 0$, with θ the angle between the top quark and initial proton in the centre of mass frame. At LHC, the charge asymmetry $A_{\rm C}$ measured by the CMS Collaboration is the relative difference between events with $|\eta_t| - |\eta_{\bar{t}}| > 0$ and $|\eta_t| - |\eta_{\bar{t}}| < 0$, being η_t ($\eta_{\bar{t}}$) the pseudo-rapidity of the top (anti)quark, $\eta = -\log \tan \theta/2$, in the laboratory frame. This definition takes advantage of the larger average longitudinal boost of t quarks in pp collisions associated to a FB asymmetry at the parton level.

Many SM extensions have been proposed to accommodate the FB asymmetry measured by the CDF Collaboration. These models introduce new particles which can be exchanged in s, t or u channels in the processes $q\bar{q} \to t\bar{t}$, with q=u,d. While the presence of new schannel resonances in $t\bar{t}$ production could be eventually spotted by an examination of the $t\bar{t}$ invariant mass dis-

tribution with sufficient statistics (perhaps also requiring a centre of mass energy of 14 TeV), this is more difficult for new particles exchanged in t or u channels, as for example new Z', W' vector bosons in the former case, or colour-sextet and triplet scalars in the latter.

In this Letter we show that, combining the measurements of the charge asymmetry at LHC and the FB asymmetry at Tevatron, it will be possible to discriminate among the different models. To arrive at this conclusion, it is necessary to go beyond the usual analyses with a few selected benchmark points, and instead scan over all the allowed values of the couplings and masses. It is also crucial to impose existing constraints from experimental data, in order to bound their range of variation.

The most obvious and robust constraints on the $t\bar{t}$ asymmetries result from $t\bar{t}$ production itself. At Tevatron, the total cross section has been precisely measured, $\sigma = 7.50 \pm 0.48$ pb [3], which limits the possible size of new physics contributions. Total cross section measurements at LHC will not be so restrictive because $t\bar{t}$ production is dominated by gg fusion and the systematic and theoretical uncertainties leave more room for possible departures in $q\bar{q} \to t\bar{t}$. On the other hand, the $t\bar{t}$ cross section at high invariant masses (where the fraction of $q\bar{q}$ is larger) is sensitive to new physics and sets constraints on the masses and couplings of any new particles giving rise to the $t\bar{t}$ asymmetry [4]. Of course, there are additional restrictions on the extra particles, as for example the production of like-sign top pairs and dijets. They are not considered here because they can be evaded in specific models [5–7]. Furthermore, we do not attempt to reproduce the $t\bar{t}$ invariant mass distribution at Tevatron for the models considered, as this distribution is reasonably similar to the measured one [1] for most of the parameter space allowed by other constraints. This simplified analysis suffices for our purpose. Taking into account only the constraints from the Tevatron cross section and the LHC tail, we find that different SM extensions give predictions for the asymmetries corresponding to different, often disjoint regions in the $(A_{\rm FB}, A_{\rm C})$ plane, rendering model discrimination feasible. The inclusion of additional constraints will only shrink the allowed regions and strengthen our conclusions.

We are also conservative in the interpretation of the $t\bar{t}$

production limits. There are some discrepancies between different state-of-the-art predictions for the SM $t\bar{t}$ total cross section at Tevatron, with some results quite close to the measured one, for example $\sigma = 7.46^{+0.66}_{-0.80}$ pb [8], but also significantly smaller ones, $\sigma = 6.30 \pm 0.19^{+0.31}_{-0.23}$ [9]. While the former value requires small new physics contributions or large new amplitudes $A_{\text{new}} \sim -2A_{\text{SM}}$, the latter allows for moderate contributions to both the cross section and the asymmetry. We let the SM $t\bar{t}$ cross section be anywhere between these two values. Thus, taking into account the uncertainties in the theoretical predictions as well as in the experimental measurement, we require in our analysis that new physics contributions to $t\bar{t}$ production lie inside the interval [-0.8, 1.7] pb. For the LHC cross section at the high-mass tail, no dedicated analysis is available yet. Still, an examination of the invariant mass distributions that have been released [10] shows that large excesses over the SM prediction are already excluded. Following Refs. [4, 11] we take the cross section for $m_{t\bar{t}} > 1$ TeV as a constraint, requiring that its value is at most three times the SM prediction.

All possible vector bosons and scalars contributing to $q\bar{q} \to t\bar{t}$ have been classified in Ref. [4] according to their transformation properties under the SM gauge group $\mathrm{SU}(3)_C \times \mathrm{SU}(2)_L \times \mathrm{U}(1)_Y$. There are ten possible new vector bosons and eight types of scalars, but perhaps the most interesting extensions are new colour-singlet or octet vector bosons, and colour-triplet or sextet scalars. Their transformation properties and general interaction Lagrangians with the quarks are collected in Table I. We use standard notation with left-handed doublets q_{Li} and right-handed singlets u_{Ri} , d_{Ri} ; τ^I are the Pauli matrices, λ^a the Gell-Mann matrices normalised to $\mathrm{tr}(\lambda^a\lambda^b)=2\delta_{ab}$ and $\psi^c=C\bar{\psi}^T$, with C the charge conjugation matrix. The subindices a,b,c denote colour, and ε_{abc} is the totally antisymmetric tensor.

TABLE I. Some vector bosons and scalar representations mediating $q\bar{q} \to t\bar{t}.$

Label	Rep.	Interaction Lagrangian
\mathcal{B}_{μ}	$(1,1)_0$	$-\left(g_{ij}^{q}\bar{q}_{Li}\gamma^{\mu}q_{Lj}+g_{ij}^{u}\bar{u}_{Ri}\gamma^{\mu}u_{Rj}\right)$
		$+g^d_{ij}ar{d}_{Ri}\gamma^\mu d_{Rj}ig){\cal B}_\mu$
\mathcal{B}_{μ}^{1}	$(1,1)_1$	$-g_{ij}\bar{d}_{Ri}\gamma^{\mu}u_{Rj}\mathcal{B}_{\mu}^{1\dagger}+\mathrm{h.c.}$
\mathcal{G}_{μ}	$(8,1)_0$	$-\left(g_{ij}^q \bar{q}_{Li} \gamma^\mu \frac{\lambda^a}{2} q_{Lj} + g_{ij}^u \bar{u}_{Ri} \gamma^\mu \frac{\lambda^a}{2} u_{Rj}\right)$
		$+g_{ij}^{d}ar{d}_{Ri}\gamma^{\mu}rac{\lambda^{a}}{2}d_{Rj}\Big)\mathcal{G}_{\mu}^{a}$
ω^4	$(3,1)_{-\frac{4}{3}}$	$-g_{ij}\varepsilon_{abc}\bar{u}_{Rib}u_{Rjc}^{c}\omega^{4a\dagger}+\text{h.c.}$
Ω^4	$(\bar{6},1)_{-\frac{4}{3}}$	$-g_{ij}\frac{1}{2}\left[\bar{u}_{Ria}u_{Rjb}^{c}+\bar{u}_{Rib}u_{Rja}^{c}\right]\Omega^{4ab\dagger}+\text{h.c.}$

In our analysis we take five illustrative examples representing a large fraction of the models proposed in the literature to explain the $t\bar{t}$ asymmetry, which also involve the three possibilities of new particle exchange in the s,

t or u channels.

Flavour-violating Z' boson: A neutral vector boson \mathcal{B}_{μ} exchanged in the t channel in $u\bar{u} \to t\bar{t}$. We take its Z'tu couplings to be right-handed, $g^u_{13} \neq 0$, as preferred by B physics constraints. Our results are independent of this choice, however. For a real Z' boson the contribution to the FB and charge asymmetries is strongly constrained by the absence of like-sign top pair production [12]. However, the relation between tt and $t\bar{t}$ production can be evaded by placing the new boson in a complex representation of a flavour group [5].

W' boson: A charged boson \mathcal{B}^1_{μ} with right-handed couplings g_{13} exchanged in the t channel in $d\bar{d} \to t\bar{t}$. Charged bosons with left-handed couplings can also appear in $SU(2)_L$ triplets but this possibility is again disfavoured by B physics constraints.

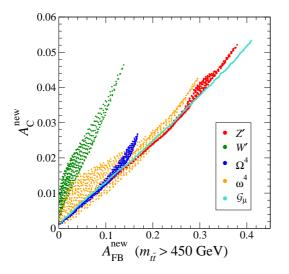
Axigluon: A colour octet vector \mathcal{G}_{μ} with axial couplings $g_{ii}^q = -g_{ii}^u = -g_{ii}^d$, produced in the s channel, $q\bar{q} \to t\bar{t}$. We consider this new particle to be heavy enough not to be produced on shell; otherwise its presence would be noticed by a bump in the $t\bar{t}$ invariant mass distribution and the discrimination from t-, u-channel resonances would be straightforward.

Colour-triplet scalar: A colour triplet ω^4 with flavour-violating tu couplings g_{13} , necessarily right-handed, exchanged in the u channel in $u\bar{u} \to t\bar{t}$. Notice that the antisymmetry in colour indices implies that diagonal couplings to uu, tt identically vanish.

Colour-sextet scalar: A colour sextet Ω^4 , also with right-handed flavour-violating tu couplings g_{13} , and exchanged in the u channel. In contrast with ω^4 , for the sextet there may be diagonal uu, tt couplings, albeit not related to the flavour-violating ones. They can potentially give rise to large (unobserved) tt signals unless suppressed by some flavour symmetry [7].

The predictions of these models for the asymmetries $A_{\rm FB}$ and $A_{\rm C}$ are found by performing a comprehensive scan over the allowed parameter space, with particle masses between 100 GeV and 10 TeV, except for the axigluon, which is assumed to be very heavy and its amplitude replaced by a four-fermion interaction [13–15]. The interval of the scan is adjusted as necessary to obtain a smooth variation of the predictions with the mass. The couplings are scanned uniformly in the range allowed by the Tevatron cross section limits. The total number of parameter space points sampled ranges between more than 2000 for the Z' boson to almost 10000 for ω^4 . The new physics contributions to the $t\bar{t}$ cross sections and asymmetries are calculated including the new particles and four-fermion interactions in the leading-order generator Protos [16].

The new physics contributions to $A_{\rm FB}$ (for $m_{t\bar{t}} > 450$ GeV) and $A_{\rm C}$ (inclusive) are presented in Fig. 1 (left), for the five models studied, taking into account the constraints on the $t\bar{t}$ cross section and tail mentioned above. We only show the regions where $A_{\rm FB}^{\rm new}$ is pos-



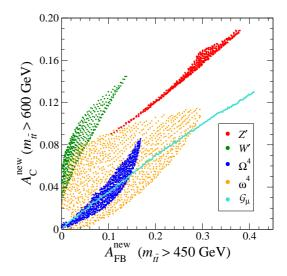


FIG. 1. Left: allowed regions for the new physics contributions to the FB asymmetry at Tevatron and the inclusive charge asymmetry at LHC. Right: the same, with the charge asymmetry for $m_{t\bar{t}} > 600$ GeV.

itive, as is the excess found by the CDF Collaboration. To a good approximation, the total asymmetries $A_{\mathrm{FB}},\,A_{\mathrm{C}}$ are obtained by summing the SM contributions, $A_{
m FB}^{
m SM} = 0.088 \pm 0.013$ [17], $A_{
m C}^{
m SM} = 0.0130 \pm 0.0011$ [18], to $A_{
m FB}^{
m new}$ and $A_{
m C}^{
m new}$, respectively. This plot exhibits a clear difference between a W' boson and the rest of models, due to the different $u\bar{u}$ and $d\bar{d}$ parton densities. At Tevatron $(p\bar{p} \text{ collider})$ both u,d from the proton and \bar{u},\bar{d} from the antiproton are valence quarks, so that dd is roughly 1/4smaller than $u\bar{u}$. At LHC (pp) both \bar{u}, d are sea quarks and dd is only 1/2 smaller than $u\bar{u}$. This enhancement of $d\bar{d}/u\bar{u}$ at LHC explains the slope twice larger for the W' allowed region. If the new physics contribution to the Tevatron asymmetry is sizeable, as suggested by the CDF measurement, $A_{\rm FB}^{\rm new} = 0.387 \pm 0.115,$ aW'boson could be distinguished from the rest of models by a measurement of $A_{\rm C}$ with a precision around 20%. This would require an improvement by almost a factor of two in the systematics, which seems reasonable having in mind that the first LHC measurement presented in [2] corresponds to a very small luminosity. In parallel, the precision of the Tevatron asymmetry would have to improve too, but this is also expected when the data collected are analysed. A measurement by the D0 Collaboration will be very helpful as well. We also observe that for the Z' boson there is a minimum $A_{\rm FB}$, which increases with the Z' mass, because the agreement with the Tevatron cross section requires a large cancellation between the negative interference terms and the quadratic one. This feature is not present for the rest of models.

Models contributing to the asymmetry in the $u\bar{u}$ process (an axigluon also has a smaller $d\bar{d}$ component) can be discriminated by the measurement of $A_{\rm C}$ in a larger invariant mass region, for example $m_{t\bar{t}} > 600$ GeV, for which the SM cross section is only six times smaller than

the total rate and statistics will be good. The result is shown in Fig. 1 (right). For a Z' boson exchanged in the t channel the asymmetry enhancement is much more pronounced than for the rest of models, and a measurement with a $\sim 20\%$ precision, together with an improvement of the Tevatron one, would distinguish this model from the rest (except for low $A_{\rm FB}^{\rm new}$). Moreover, although apparently the scalars and the axigluon cannot be disentangled, the fact is that model parameters giving close $(A_{\rm FB}^{\rm new}, A_{\rm C}^{\rm new})$ points in the left-hand plot correspond to different $A_{\rm C}^{\rm new}$ in the right-hand one. This can be understood by recalling that for light ω^4/Ω^4 scalars exchanged in u-channel the top quarks are preferrably produced in the direction of the initial antiquark. A positive $A_{\rm FB}$ at Tevatron can only be generated for scalar masses above few hundreds of GeV, so that the enhancement of the uchannel propagator in the backward direction is less pronounced. For this reason, $A_{\rm C}$ at LHC is small for large $m_{t\bar{t}}$ except when ω^4/Ω^4 are heavy and it even decreases with $m_{t\bar{t}}$ for light scalars and/or high $m_{t\bar{t}}$.

These arguments provide a strong motivation for the analysis of the $m_{t\bar{t}}$ dependence of the charge asymmetry at LHC. To demonstrate its relevance we select one point from Fig. 1 (left), $A_{\rm FB} \simeq 0.14$, $A_{\rm C} \simeq 0.0175$ and four models yielding these values: (i) a Z' with a mass $M=100~{\rm GeV}$, $g_{13}^u=0.437$; (ii) an axigluon with $C/\Lambda^2=0.37$ (see Ref. [4] for details on the effective operators); (iii) a colour sextet with $M=950~{\rm GeV}$, $g_{13}=1.29$; (iv) a colour triplet with $M=370~{\rm GeV}$, $g_{13}=0.872$. We plot in Fig. 2 the charge asymmetry as a function of the cut $m_{t\bar{t}}^{\rm min}$ on the $t\bar{t}$ invariant mass. The differences in the behaviour are striking and illustrate the general trend. In order to reproduce the same values for $A_{\rm FB}^{\rm new}$, $A_{\rm C}^{\rm new}$, the colour sextet and triplet must have different mass and coupling, because the interference with the SM has opposite sign [4,

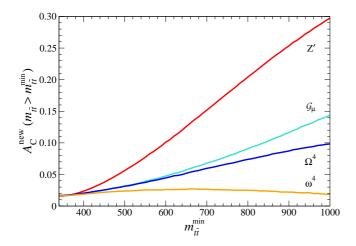


FIG. 2. Dependence of the charge asymmetry on the $m_{t\bar{t}}$ cut, for a point with $A_{\rm FB}^{\rm new} \simeq 0.14$, $A_{\rm C}^{\rm new} \simeq 0.017$ (inclusive).

6, 19]. But precisely the mass determines the variation of the asymmetry with $m_{t\bar{t}}^{\rm min}$. As we can see in Fig. 2, for the relatively light ω^4 the asymmetry does not grow with $m_{t\bar{t}}$ due to the effect of the u-channel propagator, while for the heavier Ω^4 it does. For heavy masses $M \gtrsim 1$ TeV the differences are smaller and to distinguish a heavy scalar from a heavy axigluon one may have to look also at more subtle observables, as for example the polarisation of the $t\bar{t}$ pair [20, 21].

It is worthwhile stressing again that the $t\bar{t}$ invariant mass distribution at Tevatron is not distorted too much in most of the parameter space left out by the other constraints we consider. Hence, Fig. 1 gives quite a realistic picture of the allowed regions for the new contributions to the asymmetries, which is a bonus of our analysis. For example, the masses for a new Z' boson satisfying our constraints and giving a positive asymmetry are $M_{Z'} \leq 310$ GeV, as studied in Ref. [23]. For a W' larger masses are possible but the invariant mass spectrum is reasonably similar [23]. For a very heavy axigluon the distributions were presented in Refs. [4], and are in agreement with data. Finally, results for ω^4 and Ω^4 have been given in Refs. [6, 7]. We note that the effect on the Tevatron invariant mass distribution for scalars of several TeV is similar to one presented in those references for the highmass points with $M \sim 1$ TeV (this remark also applies to W' bosons).

In summary, in this Letter we have investigated the relation between the $t\bar{t}$ asymmetries at Tevatron and LHC. If the excess found by the CDF Collaboration corresponds to new physics, the most robust probe to investigate its origin is the study of $t\bar{t}$ production at LHC, searching for a charge asymmetry and an enhanced $t\bar{t}$ tail. We have shown how the measurements of the Teva-

tron and LHC asymmetries can be used to identify the source of these excesses. The results presented here also provide a strong motivation for the detailed study of the $m_{t\bar{t}}$ dependence of the charge asymmetry at LHC, which will be possible thanks to the good statistics expected at this top quark factory.

This work has been partially supported by projects FPA2010-17915 (MICINN), FQM 101 and FQM 437 (Junta de Andalucía) and CERN/FP/116397/2010 (FCT).

- T. Aaltonen et al. [CDF Collaboration], arXiv:1101.0034 [hep-ex].
- [2] CMS Collaboration, note CMS PAS TOP-10-010.
- [3] T. Aaltonen et al. [CDF Collaboration], CDF note 9913.
- [4] J. A. Aguilar-Saavedra and M. Pérez-Victoria, JHEP 1105, 034 (2011).
- [5] S. Jung, A. Pierce and J. D. Wells, arXiv:1103.4835 [hep-ph].
- [6] Z. Ligeti, M. Schmaltz and G. M. Tavares arXiv:1103.2757 [hep-ph].
- [7] B. Grinstein, A. L. Kagan, M. Trott and J. Zupan, arXiv:1102.3374 [hep-ph].
- [8] U. Langenfeld, S. Moch and P. Uwer, Phys. Rev. D 80, 054009 (2009).
- [9] V. Ahrens, A. Ferroglia, M. Neubert, B. D. Pecjak and L. L. Yang, JHEP 1009, 097 (2010).
- [10] CMS Collaboration, note CMS PAS TOP-10-007; G. Aad et al. [ATLAS Collaboration], note ATLAS-CONF-2011-070.
- [11] C. Delaunay, O. Gedalia, Y. Hochberg, G. Perez and Y. Soreq, arXiv:1103.2297 [hep-ph].
- [12] J. A. Aguilar-Saavedra and M. Pérez-Victoria, arXiv:1104.1385 [hep-ph].
- [13] F. del Aguila, J. de Blas and M. Pérez-Victoria, JHEP 1009, 033 (2010).
- [14] J. A. Aguilar-Saavedra, Nucl. Phys. B 843, 638 (2011).
- [15] C. Degrande, J. M. Gerard, C. Grojean, F. Maltoni and G. Servant, JHEP 1103, 125 (2011).
- [16] J. A. Aguilar-Saavedra, Nucl. Phys. B 804, 160 (2008).
- [17] J. M. Campbell and R. K. Ellis, Phys. Rev. D 60 (1999) 113006.
- [18] P. Ferrario and G. Rodrigo, Phys. Rev. D 78, 094018 (2008).
- [19] A. Arhrib, R. Benbrik and C. H. Chen, Phys. Rev. D 82 (2010) 034034.
- [20] D. Choudhury, R. M. Godbole, S. D. Rindani and P. Saha, arXiv:1012.4750 [hep-ph].
- [21] D. Krohn, T. Liu, J. Shelton and L. T. Wang, arXiv:1105.3743 [hep-ph].
- [22] S. Jung, H. Murayama, A. Pierce and J. D. Wells, Phys. Rev. D 81 (2010) 015004.
- [23] M. I. Gresham, I. W. Kim and K. M. Zurek, arXiv:1103.3501 [hep-ph].