

CENTER FOR MACHINE PERCEPTION



CZECH TECHNICAL UNIVERSITY

A Distributed Mincut/Maxflow Algorithm Combining Path Augmentation and Push-Relabel

(Version 1.0)

Alexander Shekhovtsov Václav Hlaváč

 $she khole @fel.cvut.cz \\ hlavac @fel.cvut.cz \\$

Czech Technical University in Prague

K333-43/11, CTU-CMP-2011-03

October 23, 2018

RESEARCH REPORT

This work was supported bu EU projects FP7-ICT-247870 NIFTi and FP7-ICT-247525 HUMAVIPS and the Czech project 1M0567 CAK

Research Reports of CMP, Czech Technical University in Prague, No. 3, 2011

Published by

Center for Machine Perception, Department of Cybernetics Faculty of Electrical Engineering, Czech Technical University Technická 2, 166 27 Prague 6, Czech Republic fax +420 2 2435 7385, phone +420 2 2435 7637, www: http://cmp.felk.cvut.cz

Abstract

We develop a novel distributed algorithm for the minimum cut problem. We primarily aim at solving large sparse problems. Assuming vertices of the graph are partitioned into several regions, the algorithm performs path augmentations inside the regions and updates of the push-relabel style between the regions. The interaction between regions is considered expensive (regions are loaded into the memory one-by-one or located on separate machines in a network). The algorithm works in sweeps – passes over all regions. Let \mathcal{B} be the set of vertices incident to inter-region edges of the graph. We present a sequential and parallel versions of the algorithm which terminate in at most $2|\mathcal{B}|^2 + 1$ sweeps. The competing algorithm by Delong and Boykov uses push-relabel updates inside regions. In the case of a fixed partition we prove that this algorithm has a tight $O(n^2)$ bound on the number of sweeps, where n is the number of vertices. We tested sequential versions of the algorithms on instances of maxflow problems in computer vision. Experimentally, the number of sweeps required by the new algorithm is much lower than for the Delong and Boykov's variant. Large problems (up to 10^8 vertices and $6 \cdot 10^8$ edges) are solved using under 1GB of memory in about 10 sweeps.

Contents

1	Introduction	. 3
2	Mincut and Push-Relabel	. 5
3	Region Discharge Revisited	. 6
	3.1 Complexity of Sequential Push-Relabel Region Discharge	. 9
	3.2 Complexity of Parallel Push-Relabel Region Discharge	. 10
4	Augmented Path Region Discharge	. 11
	4.1 New Distance Function	. 11
	4.2 New Region Discharge	. 12
	4.3 Complexity of Sequential Augmented Path Region Discharge	. 15
	4.4 Complexity of Parallel Augmented Path Region Discharge	. 16
5	Implementation	. 17
	5.1 Heuristics	. 17
	5.2 Referenced Implementations	. 18
	5.3 S/P-ARD implementation	
	5.4 S/P-PRD implementation	. 19
6	Efficient Implementation of ARD	. 20
	6.1 Boundary Relabel Heuristic	
	6.2 Partial Discharges	
	6.3 Boundary Search Trees	
7	Experiments	
	7.1 General Dependences: Synthetic Problems	
	7.2 Sequential Competition	. 26
	7.3 Parallel Competition	
8	Region Reduction	. 32
9	Appendix A: Tightness of $O(n^2)$ bound for PRD	. 34
1() Appendix B: Relation to Dual Decomposition	. 35
11	Conclusion	. 37

"Needless to say, their version not only has its own real beauty, but is somewhat "sexy" running depth first search on the layered network constructed by (extended) breadth first search" –

Y. Dinitz, about Even and Itai's version of the maximum flow algorithm. Citation.

1 Introduction

Minimum *s-t* cut (MINCUT) is a classical combinatorial problem with applications in many areas of science and engineering. This research was motivated by wide use of MINCUT/MAXFLOW problems in computer vision, where large sparse instances need to be solved. In some cases an applied problem is formulated directly as a MINCUT. More often, however, MINCUT problems in computer vision originate from the energy minimization framework (maximum a posteriori solution in a Markov random field model). A large subclass of Energy minimization is formed by submodular problems, which reduce to MINCUT [18, 32]. Instances originating from submodular energies can be very large if the number of labels in the energy minimization is large. When the energy minimization is intractable, MINCUT is employed in relaxation and local search methods. The linear relaxation of pairwise energy minimization with two labels reduces to MINCUT [2, 23] as well as the relaxation of problems reformulated in two labels [21]. Expansion-move, swap-move [9] and fusion-move [29] algorithms formulate a local improvement step as a MINCUT problem.

Many applications of MINCUT in computer vision use graphs of a regular structure, with vertices arranged into an N-D grid and edges uniformly repeated (*e.g.* 3D segmentation models [5, 4, 3], 3D reconstruction models [28, 7, 27]). Because of this regular structure, the graph itself need not be stored in the memory, only the edge capacities, allowing relatively large instances to be solved by such a specialized implementation. However, in many cases, it is advantageous to have a non-regular structure (*e.g.* using an adaptive tetrahedral volume in 3D reconstruction [26, 19]). Such applications would benefit from a large-scale generic MINCUT solver.

The previous research mostly focused on speeding up MINCUT by parallel computations. The following important distinction is to be made: the *parallel* computational model assumes that there are several computation units which share the same memory, whereas the *distributed* computational model assumes that the computation units have their own separate memory and exchanging the information between them is expensive. A distributed algorithm has therefore to divide the computation and the problem data between the units and keep the communication rate low. We will consider distributed algorithms, operating in the following two practical usage modes:

- Sequential (or *streaming*) mode, which uses a single computer with a limited memory and a disk storage, reading, processing and writing back a part of data at a time. Since it is easier for analysis and implementation, this mode will be the main focus of this work.
- Parallel mode, in which the units are computers in a network. We show that sequential algorithms we consider admit full parallelization and prove the correctness and termination of the parallel versions. We also propose their experimental evaluation and comparison to two other state-of-the-art methods.

To represent the cost of information exchange between the units, we use a special related measure of complexity. We call a *sweep* the event when all units of a distributed algorithm recalculate their data once. The number of sweeps is roughly proportional to the amount of communication in the parallel mode or disk operations in the streaming mode.

Previous Work. A variant of path augmentation algorithm was shown in [6] to have the best performance on computer vision problems among sequential solvers. There were several proposals how to parallelize it. Partially distributed implementation [30] augments paths within disjoint regions first and then merges regions hierarchically. In the end, it still requires finding augmenting paths in the whole problem. Therefore it cannot be used to solve a large problem by distributing it over several computers or by using a limited memory and a disk storage. For the shared memory model there was reported [30] a near-linear speed-up with up to 4 CPUs for 2D and 3D segmentation problems.

A distributed algorithm was obtained in [34] using dual decomposition approach. The subproblems are MINCUT instances on the parts of the graph (regions) and the master problem is solved using the subgradient method. This approach requires solving MINCUT subproblems with real valued capacities and does not have a polynomial bound on the number of iterations. The integer algorithm proposed in [34] is not guaranteed to terminate. Our experiments (Sect. 7.3) showed that it did not terminate on some of the instances in 1000 sweeps. In Sect. 10 we relate dual variables in this method to flows.

The push-relabel algorithm [17] performs many local atomic operations, which makes it a good choice for a parallel or distributed implementation. A distributed version [14] runs in $O(n^2)$ time using O(n) processors and $O(n^2\sqrt{m})$ messages. However, it is crucial to implement gap relabel and global relabel heuristics for good practical performance [10]. The global relabel heuristic can be parallelized [1], but it is difficult to distribute. We should note however, that in the experiments with computer vision problems we made, the global relabel heuristic was not essential. Delong and Boykov [11] proposed a coarser granulation of push-relabel, associating a subset of vertices (a region) to each processor. Push and relabel operations inside a region are decoupled from the rest of the graph. This allows to process several non-interacting regions in parallel or run in a limited memory, processing few regions at a time. The gap and relabel heuristics, restricted to the regions [11] are powerful and distributed at the same time.

Contribution. We revisit the algorithm of Delong and Boykov [11] in the case of a fixed partition into regions. We study a sequential variant and a novel parallel variant of their algorithm, which allows computation on neighboring interacting regions to run concurrently using a conflict resolution similar to the asynchronous parallel push-relabel [14]. We prove that both variants have a tight $O(n^2)$ bound on the number of sweeps. We then construct a new algorithm, which works with the same partition of the graph into regions but is guided by a different distance function than push-relabel.

Given a fixed partition into regions, we introduce a distance function which counts the number of region boundaries crossed by a path to the sink. Intuitively, it corresponds to the amount of costly operations – network communications or loads-unloads of the regions in the streaming mode. The algorithm maintains a labeling, which is a lower bound on the distance function. Within a region, we first augment paths to the sink and then paths to the boundary nodes of the region in the order of their increasing labels. Thus the flow is pushed out of the region in the direction given by the distance estimate. We present a sequential and parallel versions of the algorithm which terminate in at most $2|\mathcal{B}|^2 + 1$ sweeps, where \mathcal{B} is the set of all boundary nodes (incident to inter-region edges).

Other Related Work. The following works do not consider a distributed implementation but are relevant to our design. Partial Augment-Relabel algorithm (PAR) [15] in each step augments a path of length k. It may be viewed as a lazy variant of push-relabel, where actual pushes are delayed until it is known that a sequence of k pushes can be executed. The algorithm [16] incorporates the notion of a length function and a valid labeling w.r.t. this length. It can be seen that the labeling maintained by our algorithm corresponds to the length function assigning 1 to boundary edges and 0 to intra-region edges. In [16] this generalized labeling is used in the context of blocking flow algorithm but not within push-relabel.

2 Mincut and Push-Relabel

We will be solving MINCUT problem by finding a maximum preflow¹. In this section, we give basic definitions and introduce the push-relabel framework [17].

By a *network* we call the tuple G = (V, E, s, t, c, e), where V is a set of vertices; $E \subset V \times V$, thus (V, E) is a directed graph; $s, t \in V$, $s \neq t$, are *source* and *sink*, respectively; $c: E \to \mathbb{N}_0$ is a capacity function; and $e: V \setminus \{s, t\} \to \mathbb{N}_0$ is an *excess* function. Excess can be equivalently represented as additional edges from the source, but we prefer this explicit form. For convenience we let $e(s) = \infty$ and e(t) = 0. We also denote n = |V| and m = |E|.

For $X, Y \subset V$ we will denote $(X, Y) = E \cap (X \times Y)$. For $C \subset V$ such that $s \in C, t \notin C$, the set of edges (C, \overline{C}) , with $\overline{C} = V \setminus C$ is called an *s*-*t* cut. The MINCUT problem is

$$\min\Big\{\sum_{(u,v)\in(C,\bar{C})}c(u,v)+\sum_{v\in\bar{C}}e(v)\Big|C\subset V,\ s\in C,\ t\in\bar{C}\Big\}.$$
(1)

The objective is called the *cost* of the cut. Without a loss of generality, we assume that E is symmetric – if not, the missing edges are added and assigned zero capacity.

A preflow in G is a function $f: E \to \mathbb{Z}$ satisfying the following constraints:

$$f(u,v) \le c(u,v) \quad \forall (u,v) \in E \quad (\text{capacity constraint}),$$
 (2a)

$$f(u,v) = -f(u,v) \quad \forall (u,v) \in E \quad (antisymmetry),$$
 (2b)

$$e(v) + \sum_{u \mid (u,v) \in E} f(u,v) \ge 0 \quad \forall v \in V \quad (\text{preflow constraint}).$$
 (2c)

A residual network w.r.t. preflow f is a network $G_f = (V, E, s, t, c_f, e_f)$ with the capacity and excess functions given by

$$c_f = c - f, \tag{3a}$$

$$e_f(v) = e(v) + \sum_{u \mid (u,v) \in E} f(u,v), \quad \forall v \in V \setminus \{t\}.$$
(3b)

¹A maximum preflow can be completed to a maximum flow using flow decomposition, in $O(m \log m)$ time. Because we are primarily interested in the minimum cut, we do not consider this step or whether it can be distributed.

By constraints (2) it is $c_f \ge 0$ and $e_f \ge 0$. The costs of all *s*-*t* cuts differ in *G* and G_f by a constant called the *flow value*, $|f| = \sum_{u \mid (u,t) \in E} f(u,t)$. Network G_f is thus up to a constant *equivalent* to

network G and |f| is a trivial lower bound on the cost of a cut. Dual to MINCUT is the problem of maximizing this lower bound, *i.e.* finding a maximum preflow:

$$\max_{f} |f| \quad \text{s.t. constraints (2).} \tag{4}$$

We say that $w \in V$ is *reachable* from $v \in V$ in network G if there is a path (possibly of length 0) from v to w composed of edges with strictly positive capacities. This relation is denoted by $v \to w$. If w is not reachable from v we write $v \to w$. For any $X, Y \subset V$, we write $X \to Y$ if there exist $x \in X, y \in Y$ such that $x \to y$. Otherwise we write $X \to Y$.

A preflow f is maximum iff $\{v \mid e(v) > 0\} \not\rightarrow t$ in G_f . In that case the cut (\overline{T}, T) with $T = \{v \in V \mid v \rightarrow t \text{ in } G_f\}$ has value 0 in G_f . Because all cuts are non-negative it is a minimum cut.

A Distance function $d^* \colon V \to \mathbb{N}_0$ in G assigns to $v \in V$ the length of the shortest path from v to t, or n if no such path exists. A shortest path cannot have loops, thus its length is not greater than n-1. Let us denote $d^{\infty} = n$.

A labeling $d: V \to \{0, \ldots, d^{\infty}\}$ is valid in G if d(t) = 0 and $d(u) \leq d(v) + 1$ for all $(u, v) \in E$ such that c(u, v) > 0. Any valid labeling is a lower bound on the distance d^* in G. Not every lower bound is a valid labeling. A vertex v is called *active* w.r.t. (f, d) if $e_f(v) > 0$ and $d(v) < d^{\infty}$. All algorithms in this paper will use the following common initialization.

Procedure Init

1 f := preflow saturating all ({s}, V) edges; $G := G_f; f := 0;$

2 $d := 0, d(s) := d^{\infty};$

The generic push-relabel algorithm [17] starts with Init and applies the following Push and Relabel operations while possible:

- Push(u, v) is applicable if u is active and $c_f(u, v) > 0$ and d(u) = d(v) + 1. The operation increases f(u, v) by Δ and decreases f(v, u) by Δ , where $\Delta = \min(e_f(u), c_f(u, v))$.
- Relabel(u) is applicable if u is active and $\forall v \mid (u, v) \in E$, $c_f(u, v) > 0$ it is $d(u) \leq d(v)$. It sets $d(u) := \min (d^{\infty}, \min\{d(v) + 1 \mid (u, v) \in E, c_f(u, v) > 0\})$.

If u is active then either Push or Relabel operation is applicable to u. The algorithm preserves validity of labeling and stops when there are no active nodes. Then for any u such that $e_f(u) > 0$, we have $d(u) = d^{\infty}$ and therefore $d^*(u) = d^{\infty}$ and $u \nleftrightarrow t$ in G_f , so f is a maximum preflow.

3 Region Discharge Revisited

We now review the approach of Delong and Boykov [11] and reformulate it for the case of a fixed graph partition. We then describe generic sequential and parallel algorithms which can be applied with both push-relabel and augmenting path approaches.

Delong and Boykov [11] introduce the following operation. The discharge of a region $R \subset V \setminus \{s, t\}$ applies Push and Relabel to $v \in R$ until there are no active vertices left in R. This

localizes computations to R and its *boundary*, defined as

$$B^{R} = \{ w \mid \exists u \in R \ (u, w) \in E, w \notin R, \ w \neq s, t \}.$$

$$(5)$$

When a **Push** is applied to an edge $(v, w) \in (R, B^R)$, the flow is sent out of the region. We say that two regions $R_1, R_2 \subset V \setminus \{s, t\}$ interact if $(R_1, R_2) \neq \emptyset$. Discharges of non-interacting regions can be performed in parallel since the computations in them do not share the data. The algorithm proposed in [11] repeats the following steps until there are no active vertices in V:

1. Select several non-interacting regions, containing active vertices.

2. Discharge the selected regions in parallel, applying region-gap and region-relabel heuristics.

3. Apply global gap heuristic.

All heuristics (global-gap, region-gap, region-relabel) serve to improve the distance estimate. They are very important in practice, but do not affect theoretical properties and will be discussed in Section 5, devoted to the implementation.

While the regions in [11] are selected dynamically in each iteration trying to divide the work evenly between CPUs and cover the most of the active nodes, we restrict ourselves to a fixed collection of regions $(R_k)_{k=1}^K$ forming a partition of $V \setminus \{s, t\}$ and let each region-discharge to work on its own separate subnetwork. We define a region network $G^R = (V^R, E^R, s, t, c^R, e^R)$, where $V^R = R \cup B^R \cup \{s, t\}; E^R = (R \cup \{s, t\}, R \cup \{s, t\}) \cup (R, B^R) \cup (B^R, R); c^R(u, v) = c(u, v)$ if $(u, v) \in E^R \setminus (B^R, R)$ and 0 otherwise; $e^R = e|_{R \cup \{s, t\}}$ (the restriction of function e to its subdomain $R \cup \{s, t\}$). This network is illustrated in Fig. 1(b). Note that the capacities of edges coming from

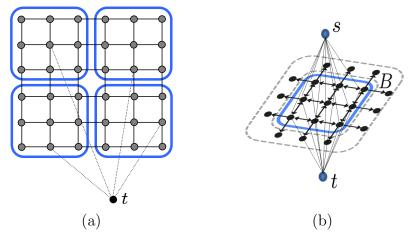


Figure 1: (a) Partition of a network into 4 regions. (b) Region Network

the boundary, (B^R, R) , are set to zero. Indeed, these edges belong to a neighboring region network. The region discharge operation of [11], which we refer to as Push-relabel Region Discharge (PRD), can now be defined as follows.

Procedure $(f, d) = PRD(G^R, d)$	
/* assume $d\colon V^R o \{0,\ldots,d^\infty\}$ valid in G^R	*/
1 while $\exists v \in R \text{ active } \mathbf{do}$	
2 apply Push or Relabel to v	/* changes f and d */
\mathbf{a} apply region gap heuristic (Section 5)	/* optional */

Generic Region Discharge Algorithms. We now define generic sequential Alg. 1 and parallel Alg. 2, which use a black-box Discharge function as a subroutine. The sequential algorithm takes regions one-by-one from the partition and applies the Discharge operation to them. For non-interacting regions, their Discharge operations are independent and can be executed in parallel. The sequential algorithm can be implemented as several phases, where in each phase a subset of non-interacting regions from the partition is taken and processed in parallel. The number of phases required in a general case will correspond to the minimal coloring of the region interaction graph. Instead, our parallel algorithm calls Discharge for all regions concurrently and then resolves conflicts in the flow similarly to the asynchronous parallel push-relabel [17]. A conflict occurs if two interacting regions increase their labels on the vertices of a boundary edge (u, v) simultaneously and try pushing flow over it. In such a case, we accept the labels, but do not allow the flow to cross the boundary in one of the directions.

In the case Discharge is PRD the sequential and parallel algorithms are implementing the pushrelabel approach and will be referred to as S-PRD and P-PRD respectively. S-PRD is a sequential variant of [11] and P-PRD is a novel variant, based on results of [17] and [11].

Al	gorithm 1: Sequential Region Discharge		
1 I:	nit		
2 W	while there are active vertices do		/* a sweep */
3	for $k = 1, \ldots K$ do		
4	Construct G^{R_k} from G		
5	$(f',d') := \texttt{Discharge}(G^{R_k},d _{V^{R_k}})$		
6	$G := G_{f'}$		/* apply f^\prime to G */
7	$d _{R_k} := d' _{R_k}$		<pre>/* update labels */</pre>
8	$_$ apply global gap heuristic (Section 5)		<pre>/* optional */</pre>
Al	gorithm 2: Parallel Region Discharge		
1 I:	nit		
2 W	while there are active vertices do		/* a sweep */
3	$(f'_k,d'_k):= \texttt{Discharge}(G^{R_k},d _{V^{R_k}}) \hspace{0.2cm} orall k$		/* in parallel */
4	$d' _{R_k} := d'_k _{R_k} \; orall k$		/* fuse labels */
5	$\alpha(u,v) := \llbracket d'(u) \le d'(v) + 1 \rrbracket \ \forall (u,v) \in (\mathcal{B}, \mathcal{B})$		/* valid pairs */
	/* fuse flow		*/
6	$f'(u,v) := \begin{cases} \alpha(v,u)f'_k(u,v) + \alpha(u,v)f'_j(u,v) \\ f'_k(u,v) \end{cases}$	if $(u, v) \in (R_k, R_j)$ if $(u, v) \in (R_k, R_j)$	
7	$G := G_{f'}$	$\Pi(w,v) \subset (W_k,W_k)$	/* apply f^\prime to G */
8	d := d'		<pre>/* update labels */</pre>
9	_ global gap heuristic (Section 5)		<pre>/* optional */</pre>

We prove below that both S-PRD and P-PRD terminate with a valid labeling in at most $2n^2$ sweeps. Parallel variants of push-relabel [13] have the same bound on the number of sweeps. However, they perform much simpler sweeps, processing every node only once, compared to S/P-PRD. A natural question is whether the $O(n^2)$ bound is not too loose for S/P-PRD. In Appendix A we give an example of a graph, its partition into two regions and a sequence of valid Push and **Relabel** operations, implementing S/P-PRD which takes $O(n^2)$ sweeps to terminate. The set of inter-region edges in this example is also constant, which shows that a better bound in terms of these characteristics is not possible.

3.1 Complexity of Sequential Push-Relabel Region Discharge

Our proof follows the main idea of the similar result for parallel push-relabel in [13]. The main difference is that we try to keep **Discharge** operation as abstract as possible. Indeed, it will be seen that proofs of termination of other variants follow the same pattern, using several important properties of the **Discharge** operation, abstracted from the respective algorithm. Unfortunately, to this end we do not have a unified proof, so we will analyze all cases separately.

Statement 1 (Properties of PRD).Let $(f', d') = PRD(G^R, d)$, then1. there are no active nodes in R w.r.t. (f', d')2. $d' \ge d; d'|_{B^R} = d|_{B^R}$ 3. d' is valid in $G^R_{f'}$ 4. $f'(u, v) > 0 \Rightarrow d'(u) > d(v), \forall (u, v) \in E^R$ Proof.1. Optimality. This is the stopping condition of PRD.

2,3. Labeling validity and monotony: labels are never decreased and the Push operation preserves labeling validity [17]. Labels not in R are not modified.

4. Flow direction: let f'(u, v) > 0, then there was a push operation from u to v in some step. Let \tilde{d} be the labeling on this step. We have $\tilde{d}(u) = \tilde{d}(v) + 1$. Because labels never decrease, $d'(u) > \tilde{d}(u) > \tilde{d}(v) > d(v)$.

These properties are sufficient to prove correctness and the complexity bound of S-PRD. They are abstract from the sequence of Push and Relabel operation done by PRD and for a given pair (f', d') they are easy to verify. For correctness of S-PRD we need to verify that it maintains a labeling, which is globally valid.

Statement 2. Let d be a valid labeling in G. Let f' be a preflow in G^R and d' a labeling in $G^R_{f'}$ satisfying properties 2 and 3 of Statement 1. Extend f' to E by letting $f'|_{E \setminus E^R} = 0$ and extend d' to V by letting $d'|_{V \setminus R} = d$. Then d' is valid in $G_{f'}$.

Proof. We have that d' is valid in $G_{f'}^R$. For edges $(u, v) \in (V \setminus R, V \setminus R)$ labeling d' coincides with d and f'(u, v) = 0. It remains to verify validity on edges $(v, u) \in (B^R, R)$ in the case $c_f^R(v, u) = 0$ and $c_f(v, u) > 0$. (These are the incoming boundary edges which are zeroed in the network G^R). Because $0 = c_f^R(v, u) = c^R(v, u) - f(v, u) = -f(v, u)$, we have $c_f(v, u) = c(v, u)$. Since d was valid in $G, d(v) \leq d(u) + 1$. The new labeling d' satisfies $d'(u) \geq d(u)$ and d'(v) = d(v). It follows that $d'(v) = d(v) \leq d(u) + 1 \leq d'(u) + 1$. Hence d' is valid in $G_{f'}$.

We can now state the termination.

Theorem 1. Sequential PRD terminates in at most $2n^2$ sweeps.

Proof. • Value of d does not exceed n for every node.

- Because there are n nodes, d can be increased at most n^2 times.
- Let $\Phi = \max\{d(v) \mid v \in V, v \text{ is active in } G\}$. This value may go up and down during the algorithm, but the total number of times it can change is bounded.

1. Each sweep the increase of Φ is no more than the total increase of d.

Let us consider a discharge of region R_k . Let (f', d') be the flow and labeling computed by the discharge. Let f' be extended to E by setting $f'|_{E \setminus E^R} = 0$ and d' be extended to V by setting $d'|_{V \setminus R} = d|_{V \setminus R}$. Let $G' = G_{f'}$ and Φ' be the new function after applying the discharge. We need to show that

$$\Phi' - \Phi \le \sum_{v \in R_k} [d'(v) - d(v)] \tag{6}$$

Let the maximum in the definition of Φ' be achieved at a node v, so $\Phi' = d'(v)$. Then either $v \notin R_k \cup B^{R_k}$, in which case $\Phi' \leq \Phi$ (because the label and the excess of v in G and G' are the same), or $v \in R_k \cup B^{R_k}$ and there exists a path $(v_0, v_1, \ldots, v_l), v_l = v, v_0, \ldots, v_{l-1} \in R_k$, such that $f'(v_{i-1}, v_i) > 0, i = 1 \ldots l$ and v_0 is active in G. We have $\Phi \geq d(v_0)$, therefore

$$\Phi' - \Phi \leq d'(v_l) - d(v_0) = \sum_{i=1}^{l} [d'(v_i) - d'(v_{i-1})] + [d'(v_0) - d(v_0)]$$

$$\stackrel{(a)}{\leq} \sum_{i=0}^{l} [d'(v_i) - d(v_i)] \qquad (7)$$

$$\stackrel{(b)}{\leq} \sum_{v \in R_k \cup B^{R_k}} [d'(v) - d(v)] \stackrel{(c)}{=} \sum_{v \in R_k} [d'(v) - d(v)],$$

where inequality (a) is due to the flow direction property (statement 1.4) which implies $d'(v_{i-1}) > d(v_i)$, the inequality (b) is due to monotony property (statement 1.2) and to $v_i \subset R_k \cup B^{R_k}$; and the equality (c) is due to $d'|_{B^{R_k}} = d|_{B^{R_k}}$. Summing over all regions, which are disjoint, we obtain the claim.

2. If d has not increased during a sweep (d' = d) then Φ decreases at least by 1. Indeed, let us consider the set of vertices having the label greater or equal to the label of the highest active node, $H = \{v \mid d(v) \ge \Phi\}$. These vertices do not receive flow during all discharge operations due to the flow direction property. After discharging R_k , there are no active vertices in $R_k \cap H$ (statement 1.1). Therefore, there are no active vertices in H after the full sweep.

In the worst case, Φ can increase by one n^2 times and decrease by one n^2 times. In at most $2n^2$ sweeps there is no active excess.

Once the algorithm terminated with network G, equivalent to the initial one, we have that labeling d is valid in G and there are no active vertices. Hence the cut (\overline{T}, T) , with $T = \{v \mid v \to t \text{ in } G\}$ is a minimum cut.

3.2 Complexity of Parallel Push-Relabel Region Discharge

Let us show that the following properties hold for a sweep of P-PRD.

Statement 3. Let d be a valid labeling in the beginning of a sweep of P-PRD. Then the pair of fused flow and labeling (f', d') satisfies:

(labeling monotony)

1. $d' \ge d;$

2. d' is valid in $G_{f'}$;(labeling validity)3. $f'(u,v) > 0 \Rightarrow d'(u) > d(v), \forall (u,v) \in E$;(flow direction)

Proof. 1. We have $d'_{R^k} \ge d|_{R^k}$ for all k.

2. We have to prove validity for the boundary edges, where the flow and the labeling are fused from different regions. It is sufficient to study the two regions case. Denote the regions R_1 and R_2 . The situation is completely symmetric w.r.t. orientation of a boundary edge (u, v). Let $u \in R_1$ and $v \in R_2$. Let only $d'(v) \leq d'(u) + 1$ be satisfied and not $d'(u) \leq d'(v) + 1$. By the construction in step 5 of Alg. 2 flow f_2 is canceled and $f'(u, v) = f'_1(u, v) \geq 0$. Suppose $c_{f'_1}(u, v) > 0$, then we have that $d'_1(u) \leq d'_1(v) + 1$, because d'_1 is valid in $G_{f'_1}^{R_1}$. It follows that $d'(u) = d'_1(u) \leq d'_1(v) + 1 = d(v) + 1 \leq d'_2(v) + 1 = d'(v) + 1$, where we also used labeling monotonicity property. The inequality $d'(u) \leq d'(v) + 1$ is a contradiction, therefore it must be that $c_{f'}(u, v) = 0$. The labeling d' is valid on (u, v) in this case. Note that inequalities $d'(v) \leq d'(u) + 1$ and $d'(u) \leq d'(v) + 1$ cannot be violated simultaneously. In the remaining case, when both are satisfied, the labeling is valid for arbitrary flow on (u, v), so no flow is canceled.

3. If f'(u,v) > 0 then $f'_k(u,v) > 0$ and there was a push operation from u to v in the discharge of region $R_k \ni u$. Let \tilde{d}_k be the labeling in G^R_k on this step. We have $d'(u) \ge \tilde{d}_k(u) = \tilde{d}_k(v) + 1 \ge d(v) + 1 > d(v)$.

Theorem 2. Parallel PRD terminates in at most $2n^2$ sweeps.

Proof. As before, total increase of d is at most n^2 . Let us verify that if d has increased during a sweep, then increase in Φ is no more than total increase of d. Consider the pair (f', d') of fused flow and labeling, constructed by Parallel PRD in a sweep. As shown above, this pair satisfies properties 2-4 of statement 1 for region $R = V \setminus \{s, t\}$ and may be considered as a single Discharge operation on this region. Part 1 of the proof of Theorem 1 can be applied, considering region R and (f', d') on it.

If d has not increased during a sweep (d' = d) then no relabel operation has occurred and $\alpha(u, v) = 1$ for all $(u, v) \in \mathcal{B}$. Moreover, for each $(u, v) \in (R_k, R_j)$ either $f'_k(u, v) = 0$ or $f'_j(u, v) = 0$ so no flow is canceled by α or by the opposite flow on the fusing step. Let $H = \{v \mid d(v) \geq \Phi\}$. These vertices do not receive flow during all elementary push operations. After the sweep, all active vertices which were in H are discharged. Because there is no active vertices with label Φ or above left, it is $\Phi' < \Phi$. By the same argument as in Theorem 1, the algorithm will terminate in at most $2n^2$ sweeps.

4 Augmented Path Region Discharge

We will now use the same setup of the problem distribution, but replace the discharge operation and the labeling function.

4.1 New Distance Function

Let the boundary w.r.t. partition $(R_k)_{k=1}^K$ be the set $\mathcal{B} = \bigcup_k B^{R_k}$. The region distance $d^{*\mathcal{B}}(u)$ in G is the minimal number of inter-region edges contained in a path from u to t, or $|\mathcal{B}|$ if no such

path exists:

$$d^{*\mathcal{B}}(u) = \begin{cases} \min_{P = ((u,u_1),\dots,(u_r,t))} |P \cap (\mathcal{B},\mathcal{B})| & \text{if } u \to t, \\ |\mathcal{B}| & \text{if } u \not \to t. \end{cases}$$
(8)

This distance corresponds well to the number of region discharge operations required to transfer the excess to the sink (see Figure 2(a)).

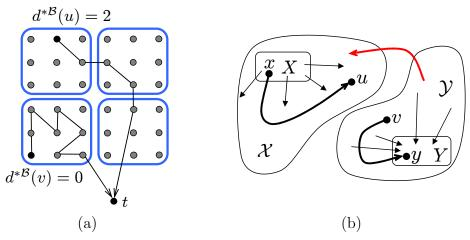


Figure 2: (a) Illustration of region distance. (b) Illustration of Lemma 1: augmentation on pathes from x to u or from v to y preserves $X \rightarrow Y$, but not the augmentation on the red path.

Statement 4. If $u \to t$ then $d^{*\mathcal{B}}(u) < |\mathcal{B}|$.

Proof. Let P be a path from u to t given as a sequence of edges. If P contains a loop then it can be removed from P and $|P \cap (\mathcal{B}, \mathcal{B})|$ will not increase. A path without loops goes through each vertex at most once. For $\mathcal{B} \subset V$ there is at most $|\mathcal{B}| - 1$ edges in the path which have both endpoints in \mathcal{B} .

We now let $d^{\infty} = |\mathcal{B}|$ and redefine a valid labeling w.r.t. to the new distance. A labeling $d: V \to \{0, \ldots, d^{\infty}\}$ is valid in G if d(t) = 0 and for all $(u, v) \in E$ such that c(u, v) > 0:

$$d(u) \le d(v) + 1 \qquad \qquad \text{if } (u, v) \in (\mathcal{B}, \mathcal{B}), \tag{9}$$

$$d(u) \le d(v) \qquad \qquad \text{if } (u, v) \notin (\mathcal{B}, \mathcal{B}). \tag{10}$$

Statement 5. A valid labeling d is a lower bound on d^{*B} .

Proof. If $u \nleftrightarrow t$ then $d(u) \leq d^{*\mathcal{B}}$. Otherwise, let $P = ((u, v_1), \ldots, (v_l, t))$ be a shortest path w.r.t. $d^{*\mathcal{B}}$, *i.e.* $d^{*\mathcal{B}}(u) = |P \cap (\mathcal{B}, \mathcal{B})|$. Applying the validity property to each edge in this path, we have $d(u) \leq d(t) + |P \cap (\mathcal{B}, \mathcal{B})| = d^{*\mathcal{B}}(u)$.

4.2 New Region Discharge

In this subsection, reachability relations " \rightarrow ", " \rightarrow ", residual paths, and labeling validity will be understood in the region network G^R or its residual G_f^R .

The new **Discharge** operation, called Augmented Path Region Discharge (ARD), works as follows. It first pushes excess to the sink along augmenting paths inside the network G^R . When it is no longer possible, it continues to augment paths to nodes in the region boundary, B^R , in

the order of their increasing labels. This is represented by the sequence of nested sets $T_0 = \{t\}$, $T_1 = \{t\} \cup \{v \in B^R \mid d(v) = 0\}, \ldots, T_{d^{\infty}} = \{t\} \cup \{v \in B^R \mid d(v) < d^{\infty}\}$. Set T_k is the destination of augmentations in stage k. As we prove below, in stage k > 0 residual paths may exist only to the set $T_k \setminus T_{k-1} = \{v \mid d(v) = k - 1\}$.

Procedure $ARD(G^R, d)$						
/* assume $d: V^R \to \{0, \dots$	$,d^{\infty}\}$ valid in G^R	*/				
1 for $k = 0, 1,, d^{\infty}$ do	/* stage k */					
2 $ T_k = \{t\} \cup \{v \in B^R \mid d(v \in B^R)\}$						
3 Augment $(R, T_k);$, <u>-</u>					
/* Region-relabel		*/				
$4 \ d(u) := \begin{cases} \min\{k \mid u \to T_k\} \\ d^{\infty} \\ d(u) \end{cases}$	$u \in R, u \to T_{d^{\infty}},$					
4 $d(u) := \begin{cases} d^{\infty} \end{cases}$	$u \in R, u \nrightarrow T_{d^{\infty}},$					
d(u)	$u \in B^R$.					
Procedure Augment (X,Y)						
1 while there exist a path (v_0)	$(v_1,\ldots,v_l), c_f(v_{i-1},v_i) > 0, e_f(v_0) >$	$0, v_0 \in X, v_l \in Y \mathbf{do}$				
2 Laugment $\Delta = \min(e_f(v_0), \min_i c_f(v_{i-1}, v_i))$ units along the path.						

The labels on the boundary, $d|_{B^R}$, remain fixed during the algorithm and the labels $d|_R$ inside the region do not participate in augmentations and therefore are updated only in the end.

We claim that ARD terminates with no active nodes inside the region, preserves validity and monotonicity of the labeling, and pushes flow from higher labels to lower labels w.r.t. the new labeling. These properties will be required to prove finite termination and correctness of S-ARD. Before we prove them (Statement 9) we need the following intermediate results:

- Properties of the network G_f^R maintained by the algorithm (Statement 6, Corollaries 1 and 2).
- Properties of valid labellings in the network G_f^R (Statement 7).
- Properties of the labeling constructed by region-relabel (line 4 of ARD) in the network G_f^R (Statement 8).

Lemma 1. Let $X, Y \,\subset V^R, X \cap Y = \emptyset, X \not\rightarrow Y$. Then $X \not\rightarrow Y$ is preserved after i) augmenting a path (x, \ldots, v) with $x \in X$ and $v \in V^R$; ii) augmenting a path (v, \ldots, y) with $y \in Y$ and $v \in V^R$. *Proof.* (See Figure 2(b)). Let \mathcal{X} be the set of vertices reachable from X. Let \mathcal{Y} be the set of vertices from which Y is reachable. Clearly $\mathcal{X} \cap \mathcal{Y} = \emptyset$, otherwise $X \to Y$. We have that $(\mathcal{X}, \overline{\mathcal{X}})$ is a cut separating X and Y and having all edge capacities zero. Any residual path starting in X or ending in Y cannot cross the cut its augmentation change the edges of the cut. Hence, X and Y will stay separated.

Statement 6. Let $v \in V^R$ and $v \not\rightarrow T_a$ in G_f in the beginning of stage k_0 , where $a, k_0 \in \{0, 1, \ldots, d^\infty\}$. Then $v \not\rightarrow T_a$ holds until the end of the algorithm.

Proof. We need to show that $v \nleftrightarrow T_a$ is not affected by augmentations performed by the algorithm. If $k_0 \leq a$, we first prove $v \nleftrightarrow T_a$ holds during stages $k_0 \leq k \leq a$. Consider augmentation of a path $(u_0, u_1, \ldots, u_l), u_0 \in R, u_l \in T_k \subset T_a, e_f(u_0) > 0$. Assume $v \nleftrightarrow T_a$ before augmentation.

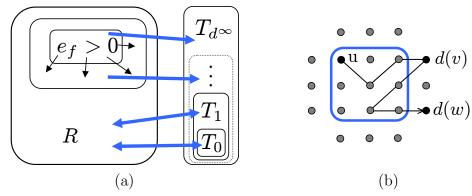


Figure 3: (a) Reachability relations in the network G_f^R at the end of stage 1 of ARD: $\{v | e_f(v) > 0\} \not\rightarrow T_1; T_{d^{\infty}} \setminus T_1 \not\rightarrow R$. (b) Example of a path which may exist in the network G_f^R , by Corollary 2 it must be $d(v) \leq d(w)$.

By Lemma 1 with $X = \{v\}$, $Y = T_a$ (noting that $X \nleftrightarrow Y$ and the augmenting path ends in Y), after the augmentation $v \nleftrightarrow T_a$. By induction, it holds till the end of stage a and hence in the beginning of stage a + 1.

We can assume now that $k_0 > a$. Let $A = \{u \in R \mid e_f(u) > 0\}$. At the end of stage $k_0 - 1$ we have $A \nleftrightarrow T_{k_0-1} \supset T_a$ by construction. Consider augmentation in stage k_0 on a path $(u_0, u_1 \ldots, u_l), u_0 \in R, u_l \in T_{k_0}, e_f(u_0) > 0$. By construction, $u_0 \in A$. Assume $\{v\} \cup A \nleftrightarrow T_a$ before augmentation. Apply Lemma 1 with $X = \{v\} \cup A, Y = T_a$ (we have $X \nleftrightarrow Y$ and $u_0 \in A \subset X$). After augmentation it is $X \nleftrightarrow T_a$. By induction, $X \nleftrightarrow T_a$ till the end of stage k_0 . By induction on stages, $v \nleftrightarrow T_a$ until the end of the algorithm.

Corollary 1. If $w \in B^R$ then $w \not\rightarrow T_{d(w)}$ throughout the algorithm.

Proof. At initialization, it is fulfilled by construction of G^R due to $c^R(B^R, R) = 0$. It holds then during the algorithm by Statement 6.

In particular, we have $B^R \not\rightarrow t$ during the algorithm.

Corollary 2. Let $(u, v_1 \dots v_l, w)$ be a residual path in G_f^R from $u \in R$ to $w \in B^R$ and let $v_r \in B^R$ for some r. Then $d(v_r) \leq d(w)$.

Proof. We have $v_r \not\rightarrow T_{v_r}$. Suppose $d(w) < d(v_r)$, then $w \in T_{v_r}$ and because $v_r \rightarrow w$ it is $v_r \rightarrow T_{v_r}$ which is a contradiction.

The properties of the network G_f^R established by Statement 6 and Corollary 2 are illustrated in Figure 3.

Statement 7. Let d be a valid labeling, $d(u) \ge 1$, $u \in R$. Then $u \not\rightarrow T_{d(u)-1}$.

Proof. Suppose $u \to T_0$. Then there exist a residual path $(u, v_1 \dots v_l, t), v_i \in R$ (by Corollary 1 it cannot happen that $v_i \in B^R$). By validity of d we have $d(u) \leq d(v_1) \leq \dots \leq d(v_l) \leq d(t) = 0$, which is a contradiction.

Suppose d(u) > 1 and $u \to T_{d(u)-1}$. Because $u \to T_0$, it must be that $u \to w$, $w \in B^R$ and d(w) < d(u) - 1. Let $(v_0 \dots v_l)$ be a residual path with $v_0 = u$ and $v_l = w$. Let r be the minimal number such that $v_r \in B^R$. By validity of d we have $d(u) \le d(v_1) \le \dots \le d(v_{r-1}) \le d(v_r) + 1$. By corollary 2 we have $d(v_r) \le d(w)$, hence $d(u) \le d(w) + 1$ which is a contradiction.

Statement 8. For d computed on line 4 and any $u \in R$ it holds:

1. d is valid;

2. $u \not\rightarrow T_a \Leftrightarrow d(u) \ge a+1.$

Proof. 1. Let $(u, v) \in E^R$ and c(u, v) > 0. Clearly $u \to v$. Consider four cases:

- case $u \in R$, $v \in B^R$: Then $u \to T_{d(v)+1}$, hence $d(u) \le d(v) + 1$.
- case $u \in R$, $v \in R$: If $v \nleftrightarrow T_{d^{\infty}}$ then $d(v) = d^{\infty}$ and $d(u) \leq d(v)$. If $v \to T_{d^{\infty}}$, then $d(v) = \min\{k \mid v \to T_k\}$. Let k = d(v), then $v \to T_k$ and $u \to T_k$, therefore $d(u) \leq k = d(v)$.
- case $u \in B^R$, $v \in R$: By Corollary 1, $u \nleftrightarrow T_{d(u)}$. Because $u \to v$, it is $v \nleftrightarrow T_{d(u)}$, therefore $d(v) \ge d(u) + 1$ and $d(u) \le d(v) 1 \le d(v) + 1$.
- case when u = t or v = t is trivial.
- 2. The " \Leftarrow " direction follows by Statement 7 applied to d, which is a valid labeling. The " \Rightarrow " direction: we have $u \not\rightarrow T_a$ and $d(u) \ge \min\{k \mid u \rightarrow T_k\} = \min\{k > a \mid u \rightarrow T_k\} \ge a+1$. \Box

Statement 9 (Properties of ARD). Let d be a valid labeling in G^R . The output (f', d') of ARD satisfies:

- 1. There are no active vertices in R w.r.t. (f', d'); (optimality)
 - (labeling monotonicity)

2. $d' \ge d, d'|_{B^R} = d|_{B^R};$ 3. d' is valid in $G^R_{f'};$

(labeling validity)

4. f' is a sum of path flows, where each path is from a vertex $u \in R$ to a vertex $v \in \{t\} \cup B^R$ and it is d'(u) > d(v) if $v \in B^R$. (flow direction)

- *Proof.* 1. In the last stage, the algorithm augments all paths to $T_{d^{\infty}}$. After this augmentation a vertex $u \in R$ either has excess 0 or there is no residual path to $T_{d^{\infty}}$ and hence $d'(u) = d^{\infty}$ by construction.
 - 2. For d(u) = 0, we trivially have $d'(u) \ge d(u)$. Let d(u) = a + 1 > 0. By Statement 7, $u \nleftrightarrow T_a$ in G^R and it holds also in G_f^R by Statement 6. From Statement 8.2, we conclude that $d'(u) \ge a + 1 = d(u)$. The equality $d'|_{B^R} = d|_{B^R}$ is by construction.
 - 3. Proven by Statement 8.1.
 - 4. Consider a path from u to $v \in B^R$, augmented in stage k > 0. It follows that k = d(v) + 1. At the beginning of stage k it is $u \not\rightarrow T_{k-1}$. By Statement 6, this is preserved till the end of the algorithm. By Statement 8.2, $d'(u) \ge k = d(v) + 1 > d(v)$.

Algorithm 1 and 2 for Discharge being ARD will be referred to as S-ARD and P-ARD, respectively.

4.3 Complexity of Sequential Augmented Path Region Discharge

Statement 2 holds for S-ARD as well, so S-ARD maintains a valid labeling.

Theorem 3. S-ARD terminates in at most $2|\mathcal{B}|^2 + 1$ sweeps.

Proof. The value of d(v) does not exceed $|\mathcal{B}|$ and d is non-decreasing. The total increase of $d|_{\mathcal{B}}$ during the algorithm is at most $|\mathcal{B}|^2$.

After the first sweep, active vertices are only in \mathcal{B} . Indeed, discharging region R_k makes all vertices $v \in R_k$ inactive and only vertices in \mathcal{B} may become active. So by the end of the sweep, all vertices $V \setminus \mathcal{B}$ are inactive.

Let us introduce the quantity

$$\Phi = \max\{d(v) \mid v \in \mathcal{B}, v \text{ is active in } G\}.$$
(11)

We will prove the following two cases for each sweep but the first one:

1. If $d|_{\mathcal{B}}$ is increased then the increase in Φ is no more than total increase in $d|_{\mathcal{B}}$. Consider discharge of R_k . Let Φ be the value before ARD on R_k and Φ' the value after. Let $\Phi' = d'(v)$. It must be that v is active in G'. If $v \notin V^{R_k}$, then d(v) = d'(v) and $e(v) = e_{f'}(v)$ so $\Phi \geq d(v) = \Phi'$.

Let $v \in V^{R_k}$. After the discharge, vertices in R_k are inactive, so $v \in B^{R_k}$ and it is d'(v) = d(v). If v was active in G then $\Phi \ge d(v)$ and we have $\Phi' - \Phi \le d'(v) - d(v) = 0$. If v was not active in G, there must exist an augmenting path from a vertex v_0 to v such that $v_0 \in R_k \cap \mathcal{B}$ was active in G. For this path, the flow direction property implies $d'(v_0) \ge d(v)$. We now have $\Phi' - \Phi \le d'(v) - d(v_0) = d(v) - d(v_0) \le d'(v_0) - d(v_0) \le \sum_{v \in R_k \cap \mathcal{B}} [d'(v) - d(v)]$. Summing over all regions, we get the result.

2. If $d|_{\mathcal{B}}$ is not increased then Φ is decreased at least by 1. We have d' = d. Let us consider the set of vertices having the highest active label or above, $H = \{v \mid d(v) \geq \Phi\}$. These vertices do not receive flow during all discharge operations due to the flow direction property. After the discharge of R_k there are no active vertices left in $R_k \cap H$ (property 9.1). After the full sweep, there are no active vertices in H.

In the worst case, starting from sweep 2, Φ can increase by one $|\mathcal{B}|^2$ times and decrease by one $|\mathcal{B}^2|$ times. In at most $2|\mathcal{B}|^2 + 1$ sweeps, there are no active vertices left. \Box

On termination we have that the labeling is valid and there are no active vertices in G.

4.4 Complexity of Parallel Augmented Path Region Discharge

Statement 10 (Properties of Parallel ARD). Let d be a valid labeling in the beginning of a sweep of P-ARD. Then the pair of fused flow and labeling (f', d') satisfies:

1. Vertices in $V \setminus \mathcal{B}$ are not active in $G_{f'}$.

(optimality) (labeling monotony)

3. d' is valid;

2. $d' \geq d;$

(labeling validity)

4. f' is the sum of path flows, where each path is from a vertex $u \in V$ to a vertex $v \in \mathcal{B}$, satisfying $d'(u) \ge d(v)$. (weak flow direction)

- *Proof.* 1. For each k there are no active vertices in R_k w.r.t. (f'_k, d'_k) . The fused preflow f' may differ from f'_k only on the boundary edges $(u, v) \in (\mathcal{B}, \mathcal{B})$. So there are no active vertices in $V \setminus \mathcal{B}$ w.r.t. (f', d').
 - 2. By construction.
 - 3. Same as in P-PRD.
 - 4. Consider the augmentation of a path from $u \in R_k$ to $v \in B^{R_k}$ during ARD on G^{R_k} and canceling of the flow on the last edge during the flow fusion step. Let the last edge of the path be (w, v). We need to prove that $d'(u) \ge d(w)$. Let \tilde{d} be the labeling in G_k^R right before augmentation, as if it was computed by region-relabel. Because \tilde{d} is valid it must be that $\tilde{d}(w) \le \tilde{d}(v) + 1$. We have $d'_k(u) > d(v) \ge \tilde{d}(v) \ge \tilde{d}(w) 1 \ge d(w) 1$. So $d'(u) \ge d(w)$.

Theorem 4. Parallel algorithm 2 with ARD terminates in $2|\mathcal{B}|^2 + 1$ sweeps.

Proof. As before, total increase of $d|_{\mathcal{B}}$ is at most $|\mathcal{B}|^2$.

After the first sweep, active vertices are only in \mathcal{B} by Statement 10.1.

- For each sweep after the first one:
 - If $d|_{\mathcal{B}}$ is increased then increase in Φ is no more than the total increase of $d|_{\mathcal{B}}$.

Let Φ' be the value in the network $G' = G_{f'}$. Let $\Phi' = d'(v)$. It must be that v is active in G' and $v \in \mathcal{B}$.

If v was active in G then $\Phi \ge d(v)$ and we have $\Phi' - \Phi \le d'(v) - d(v)$.

If v was not active in G then there must exist a path flow in f' from a vertex v_0 to v such that $v_0 \in \mathcal{B}$ was active in G. For this path, the weak flow direction property implies $d'(v_0) \geq d(v)$. We have $\Phi' - \Phi \leq d'(v) - d(v_0) = d'(v) - d(v) + d(v) - d(v_0) \leq d'(v) - d(v) + d'(v_0) - d(v_0) \leq \sum_{v \in \mathcal{B}} [d'(v) - d(v)].$

• If $d|_{\mathcal{B}}$ is not increased then Φ is decreased at least by 1.

In this case, f' satisfies the strong flow direction property and the proof of Theorem 3 applies.

After total of $2|\mathcal{B}|^2 + 1$ sweeps, there are no active vertices left.

5 Implementation

In this section we first discuss heuristics commonly used in the push-relabel framework. They are essential for the practical performance of the algorithms. We then describe our base implementations of S-ARD/S-PRD and the solvers they rely on. In the next section we describe an efficient implementation of ARD, which is more sophisticated but has a much better practical performance.

5.1 Heuristics

Region-relabel heuristic computes labels $d|_R$ of the region vertices, given the distance estimate on the boundary, $d|_{B^R}$. There is a slight difference between PRD and ARD variants (using distance d^* and $d^{*\beta}$, resp.), displayed by the corresponding if conditions.

Algorithm 3: Region-relabel $(G^R, d _{B^R})$					
1 $d(t) := 0; O := \{t\}; d _R := d^{\infty}; d^{\text{current}} := 0;$	/*	init	*/		
2 if ARD then $d _{B^R} := d _{B^R} + 1;$ /*	(for	ARD)	*/		
/* O is a list of open vertices, having the current label $d^{ m current}$ */					
3 $d^{\max} := \max\{d(w) \mid w \in B^R, d(w) < d^{\infty}\};$					
4 while $O \neq \emptyset$ or $d^{\text{current}} < d^{\max} \operatorname{do}$					
/* if O is empty raise $d^{ ext{current}}$ to the next seed			*/		
5 if $O = \emptyset$ then $d^{\text{current}} := \min\{d(w) \mid w \in B^R, d(w) > d^{\text{current}}, d(w) < d^{\infty}\};$					
<pre>/* add seeds to the open set</pre>			*/		
$6 O := O \cup \{ w \in B^R d(w) = d^{\text{current}} \};$					
/* find unlabeled vertices from which O can be reached			*/		
7 $O := \{ u \in R \mid (u, v) \in E^R, v \in O, c(u, v) > 0, d(u) = d^{\infty} \};$					
s if <i>PRD</i> then $d^{\text{current}} \leftarrow d^{\text{current}} + 1$; /*	(for	PRD)	*/		
9 $d _O := d^{\text{current}};$ /*]	label	them	*/		
10 if ARD then $d _{B^R} := d _{B^R} - 1;$ /*	(for	ARD)	*/		

In the implementation, the set of boundary vertices is sorted in advance, so the algorithm runs in $O(|E^R| + |V^R| + |B^R| \log |B^R|)$ time and uses $O(|V^R|)$ space. The resulting labeling d' is valid

and satisfies $d' \geq d$ for arbitrary valid d.

Global gap heuristic. Let us briefly explain the global gap heuristic [10]. It is a sufficient condition to identify that the sink is unreachable from a set of nodes. Let there be no nodes with label g > 0: $\forall v \in V \ d(v) \neq g$, and let d(u) > g. For a valid labeling d, it follows that there is no node v for which c(u, v) > 0 and d(v) < g. Assuming there is, we will have $d(u) \leq d(v) + 1 \leq g$, which is a contradiction. Therefore the sink is unreachable from all nodes $\{u \mid d(u) > g\}$ and their labels may be set to d^{∞} .

Region gap heuristic [11] detects if there is no nodes inside region R having label g > 0. Such nodes can be connected to the sink in the whole network only through one of the boundary nodes, so they may be relabeled up to the closest boundary label. Here is the algorithm²:

Algorithm 4: Region-gap (G^R, d, g)

/* Input: region network G^R , labeling d, gap $g: \forall v \in R \ d(v) \neq g$ */
1 $d^{\text{next}} := \min\{d(w) \mid w \in B^R, d(w) > g\};$ 2 for $v \in R$ such that $g < d(v) < d^{\text{next}}$ do
3 $\lfloor d(v) := d^{\text{next}} + 1$

If no boundary vertex is above the gap, then $d^{\text{next}} = d^{\infty}$ in step 1 and all nodes above the gap are disconnected from the sink in the network G. Interestingly, this sufficient condition does not imply a global gap. In PRD, we detect the gap efficiently after each node relabel operation, by discovering an empty bucket (see below).

5.2 Referenced Implementations

Boykov-Kolmogorov (BK). The reference augmenting path implementation [6]. There is only a trivial $O(mn^2|C|)$ complexity bound known for this algorithm³, where C is the minimum cut value.

Highest level Push-Relabel (HIPR). is reference push-relabel implementation [10] (v3.6, http://www.avglab.com/andrew/soft.html). This implementation has two stages: finding the maximum preflow / minimum cut and upgrading the maximum preflow to a maximum flow. Only the first stage was executed and benchmarked. We tested two variants with frequency of the global relabel heuristic equal to 0.5 (the default value in HIPR v3.6) and equal to 0. These variants will be denoted HIPR0.5 and HIPR0 respectively. HIPR0 executes only one global update at the beginning. Global updates are essential for difficult problems. However, HIPR0 was always faster than HIPR0.5 in our experiments with real test instances. This is a good indication that global relabel and region-relabel heuristics are not essential for PRD as well. The worst case complexity is $O(n^2\sqrt{m})$.

5.3 S/P-ARD implementation

The basic implementation of ARD simply invokes BK solver as follows. On stage 0 we compute the maximum flow on the G^R by BK, augmenting pathes from source to the sink. On the stage

 $^{^{2}}$ Region-gap-relabel in [11, fig. 10] seems to contain an error: only nodes above the gap should be processed in step 3.

³The worst-case complexity of breads-first search shortest path augmentation algorithm is just O(m|C|). Tree adaptation step, introduced in [6] to speed-up the search, does not have a good bound and introduces additional $O(n^2)$ factor.

k, infinite capacities are added from the boundary nodes having label k - 1 to the sink, using the possibility of dynamic changes in BK. The flow augmentation to the sink is then continued, reusing the search trees. The relabel procedure is implemented as Alg. 3. In the beginning of next discharge we clear the infinite link from boundary to the sink and continue as above. Some part of the sink search tree, linked through the boundary nodes, get destroyed, but the larger part of it and the source search tree are reused. A more efficient implementation is described in Sect 6. It includes additional heuristics and maintenance of separate boundary search trees.

S-ARD. In the streaming mode we keep only one region in the memory at a time. After a region is processed by ARD all the internal data structures have to be saved to the disk and cleared from memory until the region is discharged next time. We manage this by allocating all the region's data into a fixed page in the memory, which can be saved and loaded, preserving the pointers. By doing the load/unload manually (rather than relying on the system swapping mechanism), we can accurately measure the pure time needed for computation (CPU) and the amount of disk I/O. We also can use 32bit pointers with larger problems.

When the sequential algorithm 1 terminates, it has found an optimal preflow. However, we still need to do some extra work to find an optimal cut. On termination the labeling d is only a lower bound on the distance to the sink. Therefore if $d(v) = d^{\infty}$ we are sure that $v \nleftrightarrow t$ in G and hence v must be in the source set, but if $d(v) < d^{\infty}$ it is still possible that $v \nleftrightarrow t$ in G. Therefore we execute several extra sweeps, performing only region-relabel and gap heuristic, until labels stop changing. In practice it takes from 0 to 2 extra sweeps.

A region with no active vertices is skipped. The global gap heuristic is executed after each region discharge. Because it is based on labels of boundary nodes only, it is sufficient to maintain a label histogram with $|\mathcal{B}|$ bins to implement it. S-ARD uses $O(|\mathcal{B}| + |(\mathcal{B}, \mathcal{B})|)$ "shared" memory and $O(|V^R + E^R|)$ "region" memory, to which regions are loaded one at a time.

To solve large problems, which do not fit in the memory, we have to create region graphs without ever loading the full problem. We implemented a tool called **splitter**, which reads the problem from a file and writes edges corresponding to the same region to the region's separate "part" file. Only the boundary edges (linking different regions) are withheld to the memory.

P-ARD. We implemented this algorithm for a shared-memory system using OpenMP language extension. All regions are kept in memory, the discharges are executed concurrently in separate threads, while the gap heuristic and messages exchange are executed synchronously by the master thread.

5.4 S/P-PRD implementation

To solve region discharge subproblems in PRD in the highest label first fashion we designed a special reimplementation of HIPR, which will be denoted **HPR**. We intended to use the original HIPR implementation to make sure that PRD relies on the state-of-the art core solver. It was not possible directly. A subproblem in PRD is given by a region network with fixed distance labels on the boundary (let us call them *seeds*). Distance labels in PRD may go up to n in the worst case. The same applies to region subproblems as well. Therefore, keeping an array of buckets corresponding to possible labels (like in HIPR), would not be efficient. It would require O(|V|) memory and an increased complexity. However, because a region has only $|V^R|$ nodes, there are no more than $|V^R|$ distinct labels at any time. This allows to keep buckets as a doubly-linked list with at most $|V^R|$ entries. Highest label selection rule and the region-gap heuristic can then

be implemented efficiently with just a small overhead. We tried to keep other details similar to HIPR (current arc data structure, etc.). HPR with arbitrary seeds has the worst case complexity $O(|V^R|^2 \sqrt{|E^R|})$ and uses $O(|V^R| + |V^E|)$ space. When the whole problem is taken as a single region then HPR should be equivalent to HIPR0. Though the running time on the real instances can be somewhat different.

S-PRD. Our reimplementation of Delong and Boykov [11] for an arbitrary graph and a fixed partition, using HPR as a core solver. It uses the same memory model, paging mechanism and the splitter tool as S-ARD. The region discharge is always warm-started. We found it inefficient to run the region-relabel after every discharge. In the current experiments, we run it once at the beginning and then only when a global gap is discovered. To detect a global gap, we keep a histogram of all labels, O(n) memory, and update it after each region discharge (in $O(|V^R|)$) time). In practice, this O(n) memory is not a serious limitation – labels are usually well below n. If they are not then we should consider a weaker gap heuristic with a smaller number of bins. Applying the gap (raising the corresponding nodes to d^{∞}) for all regions is delayed until they are loaded. So we keep the track of the best global gap detected for every region. Similar to how the sequential algorithm 1 represents both S-ARD and P-ARD, it constitutes a piece of generic code in our implementation, where the respective discharge procedure and gap heuristics are plugged.

P-PRD. Implementation of parallel **PRD** for shared-memory system with OpenMP.

6 Efficient Implementation of ARD

The basic implementation of S-ARD, as described in the previous section, worked reasonably fast (comparable to BK) on simple problems like 2D stereo and 2D random segmentation (Sec. 7.1). However, on some 3D problems the performance was unexpectedly bad. For example, to solve LB07-bunny-1rg instance (Sec. 7.2) the basic implementation required 32 minutes of CPU time. In this section we describe an efficient implementation which is more robust and is comparable in speed with BK on all tested instances. In particular, to solve LB07-bunny-1rg it takes only 15 seconds of CPU time. The problem why the basic implementation is so slow is in the nature of the algorithm: sometimes it has to augment the flow to the boundary, without knowing of whether it is a useful work or not. If the particular boundary was selected wrongly the work is wasted. This happens in LB07-bunny-1rg instance, where the data seeds are sparse. The huge work is performed on pushing the flow around in the first few iterations, before a reasonable labeling is established. We introduce two heuristics how to overcome this problem: the boundary-relabel heuristic and partial discharges. An additional speed-up is obtained by dynamically maintaining boundary search trees and the current labeling.

6.1 Boundary Relabel Heuristic

We would like to have a better distance estimate, but we cannot run a global relabel because implementing it in a distributed fashion would take several full sweeps, which would be too wasteful. Instead, we go for the following cheaper lower bound. Our implementation keeps all the boundary edges (including their flow and distance labels of the adjacent vertices) in the shared memory. Fig. 4(a) illustrates this boundary information. We want to improve the labels by analyzing only this boundary part of the graph, not looking inside the regions. Since we don't know how the vertices are connected inside the regions, we have to assume that every boundary vertex might be connected to any other within the region, except of the following case. If u and v are in the same region R and d(u) > d(v) then we know for sure that $u \not\rightarrow v$ in R. It follows from validity of labeling d. We now can calculate a lower bound on the distance $d^{*\mathcal{B}}$ in G assuming that all the rest of the nodes are potentially connected within the regions.

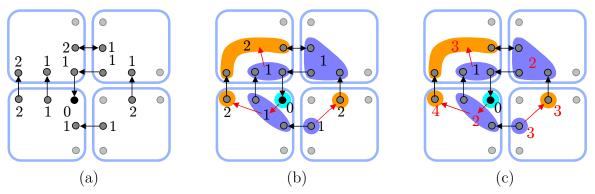


Figure 4: Boundary relabel heuristic: (a) Boundary vertices of the network and a valid labeling. Directed arcs correspond to non-zero residual capacities. Vertices without numbers have label d^{∞} and do not participate in the construction. (b) Vertices having the same label are grouped together within each region and arcs of zero length (of red color) are added from a group to the next label's group. It is guaranteed that *e.g.* vertices with label 1 are not reachable from vertices with label 2 within the region, hence there is no arc $2\rightarrow 1$. Black arcs have the unit length. (c) The distance in the auxiliary graph is a valid labeling and a lower bound on the distance in the original network.

If d(v) = d(u) we have to assume that $v \to u$ and $u \to v$ in R, therefore the new lower bound for u and v will coincide. Hence we group vertices having the same label within a region together as shown in Fig. 4(b). In the case d(v) < d(u) we know that $u \to v$ but have to assume $v \to u$ in R. We thus add a directed arc of length zero from the group of v to the group of u (Fig. 4(b)). Let $d_1 < d_2 < d_3$ be labels of groups within one region. There is no need to create an arc $d_1 \to d_3$, because two arcs $d_1 \to d_2$ and $d_2 \to d_3$ of length zero are an equivalent representation. Therefore it is sufficient to connect only groups having consequent labels. Let us denote thus constructed graph \overline{G} . We can calculate the distance to nodes with label 0 in \overline{G} by running Dijkstra's algorithm in \overline{G} . Let this distance be denoted d'. We then update the labels as

$$d(u) := \max\{d(u), d'(u)\}.$$
(12)

We have to prove the following two points:

- 1. d' is a valid labeling;
- 2. If d and d' are valid labellings, then $\max(d, d')$ is a valid.
- *Proof.* 1. Let c(u, v) > 0. Let u and v be in the same region. It must be that $d(u) \le d(v)$. Therefore either u and v are in the same group or there is an arc of length zero from group of u to group of v. In any case it must be $d'(u) \le d'(v)$. If u and v are in different regions, there is an arc of length 1 from group of u to group of v and therefore $d'(u) \le d'(v) + 1$.
 - 2. Let l(u, v) = 1 if $(u, v) \in (\mathcal{B}, \mathcal{B})$ and l(u, v) = 0 otherwise. We have to prove that if c(u, v) > 0 then

$$\max\{d(u), d'(u)\} \le \max\{d(v), d'(v)\} + l(u, v).$$
(13)

Let $\max\{d(u), d'(u)\} = d(u)$. From validity of d we have $d(u) \le d(v) + l(u, v)$. If $d(v) \ge d'(v)$, then $\max\{d(v), d'(v)\} = d(v)$ and (13) holds. If d(v) < d'(v), then $d(u) \le d(v) + l(u, v) < d'(v) + l(u, v)$ and (13) holds again.

The complexity of this algorithm is $O(|(\mathcal{B}, \mathcal{B})|)$. It is relatively inexpensive and can be run after each sweep.

6.2 Partial Discharges

Another heuristic which proved very efficient was simply to postpone path augmentations to higher boundary vertices to further sweeps. In combination with boundary-relabel this allows to save a lot of unnecessary work. More precisely, on sweep s the algorithm ARD is allowed to execute only stages up to s. This way, in sweep 0 only paths to the sink are augmented and not any path to the boundary. Nodes which cannot reach the sink (but can potentially reach the boundary) get label 1. These initial labels may already be improved by boundary-relabel. In sweep 1 paths to the boundary with label 0 are allowed to be augmented and so on.

6.3 Boundary Search Trees

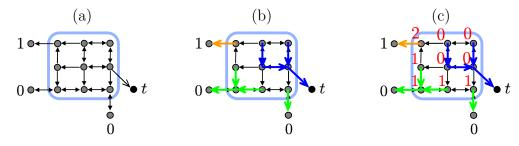


Figure 5: Search trees. (a) A region with some residual arcs. The region has only 3 boundary nodes, for simplicity. (b) Search trees of the sink and boundary nodes: vertex v is in the tree with the lowest possible label of the root. The sink is assigned a special label -1. The source search tree is empty in this example. (c) Labels of the inner vertices are determined as the tree's root label+1.

We now redesign the algorithm so that not only the sink and source search trees are maintained but also the search trees of boundary nodes. This allows to save computation when the labeling of many boundary nodes remains constant during the consequent sweeps, but only a small fraction is changed. Additionally, knowing the search tree for each inner vertex of the region determines its actual label, so the region-relabel procedure becomes obsolete. The design of the search tree data structures, their updates and other detail are the same as in [22], only few changes to the implementation are necessary. For each vertex $v \in R$ we introduce a mark $\tilde{d}(v)$ which corresponds to the root label of its tree or is set to a special *free* mark if v is not in any tree. For each tree we keep a list of open vertices (called active in [22]). A vertex is *open* if it is not blocked by the vertices of the trees with the same or lower root label. The trees may grow only at the open vertices.

Figure 5 shows the correspondence between search trees and the labels. The sink search tree is assigned label -1. In the stage 0 of ARD we grow the sink tree and augment all found paths if it touches the source search tree. Vertices, which are added to the sink tree are marked with label $\tilde{d} = -1$. In stage k + 1 of ARD we grow trees with root at a boundary vertices w with label d(w) = k, all vertices added to the tree are marked with $\tilde{d} = k$. When the tree touches the source search tree, the found path is augmented. If the tree touches a vertex u with label $\tilde{d}(u) < k$, it means that u is already in the search tree with a lower root and no action is taken. It cannot happen that during growth of a search tree with root label k a vertex is reached with label $\tilde{d} > k$, this would contradict to properties of ARD. The actual label of a vertex v at any time is determined as $\tilde{d}(v) + 1$ if $v \in R$ and d(v) if $v \in B^R$.

Let us now consider the situation when region R has build some search trees and the label of a boundary vertex w is risen from d(w) to d'(w) (as a result of update from the neighboring region or one of the heuristics). All the vertices in the search tree starting from w were previously marked with d(w) and have to be declared as free vertices or adopted to any other valid tree with root label d(w). The adaptation is performed by the same mechanism as in BK. The situation when a preflow is injected from the neighboring region and (a part of) a search tree becomes disconnected is also handled by the orphan adaptation mechanism.

The combination of the above improvements allows S-ARD to run in about the same time as BK on all tested vision instance (Sect. 7.2), sometimes being even significantly faster (154 s. vs. 245 s. on BL06-gargoyle-lrg).

7 Experiments

All experiments are conducted on a system with Intel Core 2 Quad CPU@2.66Hz, 4GB memory, Windows XP 32bit and Microsoft VC compiler. There is 3 series of experiments:

- Synthetic experiments, where we observe general dependencies of the algorithms, with some statistical significance, *i.e.* not being biased to a particular problem instance. It also serves as an empirical validation, as thousands of instances are solved. Here, the basic implementation of S-ARD was used.
- Sequential competition. We study sequential versions of the algorithms, running them on real vision instances. Only a single core of the CPU is utilized. We fix the region partition and study how much disk I/O it would take to solve each problem when only one region can be loaded in the memory at a time. In this and the next experiment we used the efficient implementation of ARD. Note, in [33] we reported worse results with the earlier implementation.
- Parallel competition. Parallel algorithms are tested on the instances which can fully fit in 2GB of memory. All 4 cores of the CPU are allowed to be used. We compare our algorithms with two other state-of-the-art distributed implementations.

7.1 General Dependences: Synthetic Problems

We generated simple synthetic problems to validate the algorithms. The network is constructed as a 2D grid with a regular connectivity structure. Figure 6(a) shows an example of such a network. The edges are added to the nodes at the following relative displacements (0,1), (1,0), (1,2), (2,1), (1,3), (3,1), (2,3), (3,2), (0,2), (2,0), (2,2), (3,3), (3,4), (4,2). By *connectivity* we mean the number of edges incident to a node far enough from the boundary. Adding pairs (0,1), (1,0) results in connectivity 4 and so on. Each node is given an integer excess/deficit distributed uniformly in the interval $[-500\ 500]$. A positive number means a source link and a negative number a sink link. All

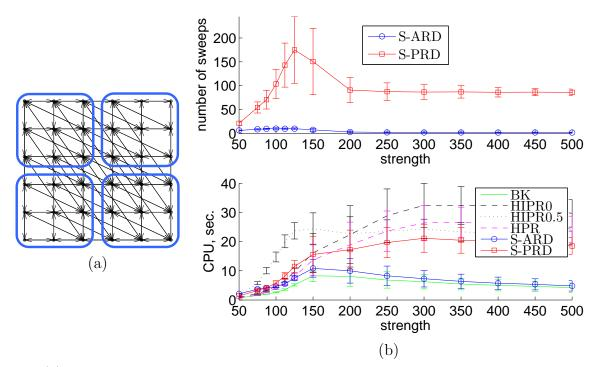


Figure 6: (a) Example of a synthetic problem: a network of the size 6×6 , connectivity 8, partitioned into 4 regions. The source and sink are not shown. (b) Dependence on the interaction strength, for size 1000×1000 , connectivity 8 and 4 regions. Plots show mean values and intervals containing 70% of the samples.

edges in the graph are assigned a constant capacity, called *strength*. The network is partitioned into regions by slicing it in s equal parts in both dimensions. Thus we have 4 parameters: the number of nodes, the connectivity, the strength and the number of regions. We generate 100 instances for each value of the parameters.

Let us first look at the dependence on the strength shown in Figure 6(b). Problems with small strength are easy, because they are very local – long augmentation paths do not occur. For problems with large strength long paths needs to be augmented. However, finding them is easy because bottlenecks are unlikely. Therefore BK and S-ARD have a maximum in the computation time somewhere in the middle. It is more difficult to transfer the flow over long distances for push-relabel algorithms. This is where the global relabel heuristic becomes efficient and HIPR0.5 outperforms HIPR0. The region-relabel heuristic of S-PRD allows it to outperform other push-relabel variants.

In general, we think all such random 2D networks are too easy. Nevertheless, they are useful and instructive to show basic dependences. We now select the "difficult" point for BK with the strength 150 and study other dependencies:

- The number of regions (Figure 7). For this problem family both the number of sweeps and the computation time grows slowly with the number of regions.
- The problem size (Figure 8). Computation efforts of all algorithms grow proportionally. However, the number of sweeps shows different asymptotes. It is almost constant for S-ARD but grows significantly for S-PRD.

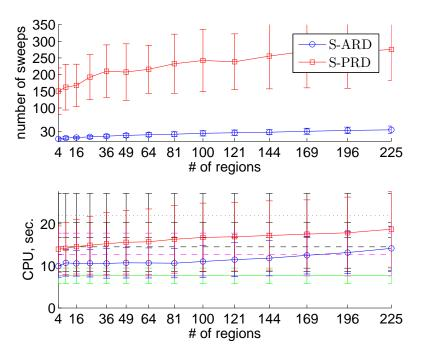


Figure 7: Dependence on the number of regions, for size 1000×1000 , connectivity 8, strength 150.

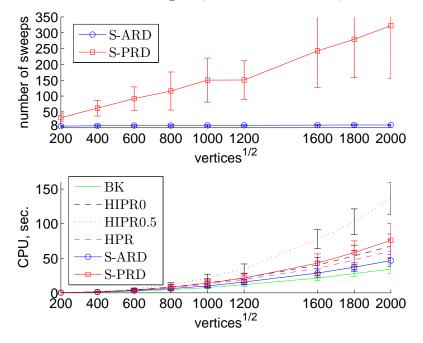


Figure 8: Dependence on the problem size, for connectivity 8, strength 150, 4 regions.

- Workload (Figure 7.1). This plot shows how much time each of the algorithms spends performing different parts of computation. Note that the problems are solved on a single

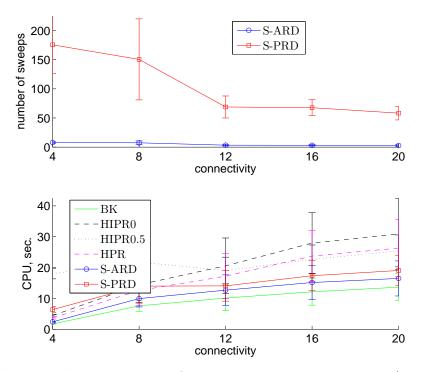


Figure 9: Dependence on the connectivity, for size 1000×1000 , strength = $(150 \cdot 8)$ /connectivity, 4 regions.

computer with all regions kept in memory, therefor the time on sending messages should be understood as updates of dynamic data structure of the region w.r.t. the new labeling and flow on the boundary. For S-PRD more sweeps are needed, so the total time spent in messages and gap heuristic is increased. Additionally, the gap heuristic has to take into account all nodes, unlike only the boundary nodes in S-ARD.

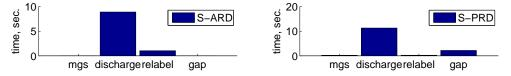


Figure 10: Workload distribution, for size 1000×1000 , connectivity 8, 4 regions, strength 150. msg – passing the messages (updating flow and labels on the boundary), discharge – work done by the core solver (BK for S-ARD and HPR for S-PRD), relabel – the region-relabel operation, gap – the global gap heuristic.

7.2 Sequential Competition

We tested our algorithms on the MAXFLOW problem instances published by the Computer Vision Research Group at the University of Western Ontario⁴. The data consist of typical max-flow problems in computer vision, graphics, and biomedical image analysis. **Stereo** instances are sequences of subproblems (arising in the expansion move algorithm) for which the total time

⁴ http://vision.csd.uwo.ca/maxflow-data/

should be reported. There are two models: BVZ [8], in which the graph is a 4-connected 2D grid, and KZ2 [24], in which there are additional long-range links. **Multiview** 3D reconstruction models LB06 [28] and BL06 [7]. Graphs of these problems are cellular complexes subdividing the space into 3D cubes and each cube into 24 smaller cells. **Surface** fitting instances LB07 [27] are 6-connected 3D grid graphs. And finally, there is a collection of volumetric **segmentation** instances BJ01 [5], BF06 [4], BK03 [3] with 6-connected and 26-connected 3D grid graphs.

To test our streaming algorithms, we used the **regulargrid** hint available in the definition of the problems to select the regions by slicing the problem into 4 parts in each dimension – into 16 regions for 2D BVZ grids and into 64 regions for 3D segmentation instances. Problems KZ2 do not have such a hint (they are not regular grids), so we sliced them into 16 pieces just by the node number. The same we did for the multiview LB06 instances. Though they have a **size** hint, we failed to interpret the node layout correctly (the separator set, \mathcal{B} , was unexpectedly large when trying to slice along the dimensions). So we sliced them purely by the node number.

One of the problems we faced is pairing the arcs which are reverse of each other. While in stereo, surface and multiview problems, the reverse arcs are consequent in the files, and can be easily paired, in 3D segmentation they are not. For a generic algorithm, not being aware of the problem's regularity structure, it is actually a non-trivial problem requiring at least the memory to read all of the arcs first. Because our goal is a relative comparison, we did not pair the arcs in 3D segmentation. This means we kept twice as many arcs than necessary for those problems. In Table 1 this is seen, *e.g.* for babyface.n26c100, which is 26-connected, but we construct a multigraph (has parallel arcs) with average node degree of 49. For some other instances, however, this is not visible, because there could be many zero arcs, *e.g.* liver.n26c10 which is a 26-connected grid too, but has the average node degree of 10.4 with unpaired arcs. The comparison among different methods is correct, since all of them are given exactly the same multigraph.

The results are presented in Table 1. We did measure the time of disk I/O, however it depends on the hard drive performance, other concurrently running processes as well as on system file caching (has effect for small problems) and therefore we report only bytes written/loaded. Note that disk I/O is not proportional to the number of sweeps, because some regions may be inactive during a sweep and thus skipped. For HIPR we do not monitor the memory usage. It is slightly higher than that of HPR, because of keeping initial arc capacities.

For verification of solvers, we compared the flow values to the ground truth solution provided in the dataset. Additionally, we saved the cut output from each solver and checked its cost independently. Verifying the cost of the cut is relatively easy: the cut can be kept in memory and the edges can be processed form the DIMACS problem definition file on-line. An independent check of (pre-)flow feasibility would be necessary for full verification of a solver. However, it requires storing the full graph in memory and was not implemented.

Table 1. Sequential Competition. CPU – the time spent purely for computation, excluding the time for parsing, construction and disk I/O. The total time to solve the problem is not shown. K – number of regions. RAM – memory taken by the solver; for BK in the case it exceeds 2GB limit, the expected required memory; for streaming solvers the sum of shared and region memory. I/O – total bytes read or written to the disk.

	problem	BK	HIPR0	HIPR0.5	HPR	, ,	S-ARD			S-PRD	
name	$n(10^{6}) m/n$	CPU	CPU	CPU	CPU	CPU	sweeps	K	CPU	sweeps	K
size		RAM	RAM	RAM	RAM	RAM		I/O	RAM		I/O
										Continued	on next page

Table 1 – continued	from	previous	page
---------------------	------	----------	------

[Table			om previous	page				
	1.0	0.00	9.0		stered		C	10		90	10
BVZ-sawtooth(20) 0.2	4.0	0.68s	3.0s	7.7s	3.8s	0.63s	6	16	3.7s	32	16
434×380, 14MB		14MB			17MB	0.3 + 0.9 MB	_		0.8 + 1.1 MB		0.7GB
BVZ-tsukuba(16) 0.1	4.0	0.36s	1.9s	4.9s	2.6s	0.35s	5	16	2.1s	29	16
384×288, 8.6MB		9.7MB			11MB	0.2 + 0.6 MB		71 MB	0.5 + 0.8 MB		373MB
BVZ-venus(22) 0.2	4.0	1.2s	5.7s	15s	6.2s	1.1s	6	16	6.6s	36	16
$434 \times 383, 14MB$		15 MB			17MB	0.3 + 0.9 MB			0.8 + 1.1 MB		$0.9 \mathrm{GB}$
KZ2-sawtooth(20) 0.3	5.8	1.8s	7.1s	22s	6.1s	2.2s	6	16	7.4s	23	16
38MB		33MB			36MB	1.2 + 2.0 MB			1.8 + 2.5 MB		1.2 GB
KZ2-tsukuba (16) 0.2	5.9	1.1s	5.3s	20s	4.4s	1.4s	6	16	5.9s	18	16
26MB		23MB			25MB	$1.1{+}1.4MB$		186 MB	1.4 + 1.7 MB		$0.7 \mathrm{GB}$
KZ2-venus (22) 0.3	5.8	2.8s	13s	39s	10s	3.4s	8	16	14s	36	16
38MB		34MB			37MB	1.2 + 2.1 MB		$330 \mathrm{MB}$	1.9 + 2.5 MB		1.8GB
					multivi	ew					
BL06-camel-lrg 18.9	4.0	81s				63s	11	16	308s	418	16
$100 \times 75 \times 105 \times 24$, 2.0GB		1.6 GB				19 + 103 MB		28 GB	86 + 122 MB		0.6 TB
BL06-camel-med 9.7	4.0	25s	29s	77s	59s	20s	12	16	118s	227	16
$80 \times 60 \times 84 \times 24$, 1.0GB		$0.8 \mathrm{GB}$			1.0GB	31 + 53 MB		16GB	46 + 63 MB		225 GB
BL06-camel-sml 1.2	4.0	0.98s	1.5s	6.3s	1.8s	0.96s	9	16	4.2s	47	16
$40 \times 30 \times 42 \times 24$, 115MB		106MB			124MB	8.0 + 7.0 MB		1.4 GB	6.9 + 8.2 MB		9.1GB
BL06-gargoyle-lrg 17.2	4.0	245s			91s	154s	21	16	318s	354	16
$80 \times 112 \times 80 \times 24$, 1.8GB	-	1.5GB			1.7GB	23 + 95 MB		35GB	82+112MB		0.8TB
BL06-gargoyle-med 8.8	4.0	115s	17s	58s	37s	73s	16	16	143s	340	16
$64 \times 90 \times 64 \times 24$, 0.9GB	110	0.8GB	110	000	0.9GB	37 + 50 MB	10	14GB	44 + 58 MB	010	235GB
BL06-gargoyle-sml 1.1	4.0	6.1s	1.2s	3.0s	1.7s	3.9s	10	16	4.4s	55	16
$32 \times 45 \times 32 \times 24$, 106MB	1.0	97MB	1.20	0.05		9.3+6.6MB	10		6.9 + 7.7 MB	00	9.4GB
		OTHE			surfac			1.001	0.0 1.11111		0.10D
LB07-bunny-lrg 49.5	6.0				Surfac	15s	6	64	416s	43	64
$401 \times 396 \times 312, 6.6 \text{GB}$	0.0	5.7GB				130 + 87 MB	0	49GB	226+99MB	40	276GB
LB07-bunny-med 6.3	6.0	1.6s	20s	41s	26s	2.1s	10	49GD 64	16s	27	64
6	0.0	0.7GB	208	418	20s 0.8GB	$^{2.18}_{33+12MB}$	10	6.5GB	43+863MB	21	0.0MB
$202 \times 199 \times 157$, 0.8GB	FO		0.80%	1.0		0.32s	9	0.5GD 64		10	64
LB07-bunny-sml 0.8	5.9	0.17s	0.80s	1.8s	1.1s		9		0.86s	19	
$102 \times 100 \times 79, 94 MB$		95 MB			101MB	8.2 + 1.6 MB		$0.8 \mathrm{GB}$	7.9+1.9MB		2.0GB
1: 00.10 4.0	10.4	C 4	10	10	segm		10	<u>C 4</u>	20	155	64
liver.n26c10 4.2	10.4	6.4s	18s	18s	34s	14s	13	64	39s	157	64
170×170×144, 2.1GB		0.8GB	24	00	0.7GB	36+12MB	1 5	13GB	30+13MB	0.0	82GB
liver.n26c100 4.2	11.1	12s	26s	28s	39s	24s	15	64	35s	98	64
170×170×144, 2.1GB		0.8GB			0.7GB	38+13MB		16GB	30 + 14 MB		66GB
liver.n6c10 4.2	9.8	7.2s	17s	25s	40s	14s	16	64	36s	151	64
170×170×144, 498MB	10 5	0.7GB	2.0	2.1	0.7GB	33+12MB		15GB	28+13MB	0.4	79GB
liver.n6c100 4.2	10.5	15s	30s	34s	44s	19s	17	64	32s	94	64
$170 \times 170 \times 144, 512 MB$		$0.8 \mathrm{GB}$			$0.7 \mathrm{GB}$	35 + 12 MB		14GB	29 + 13 MB		70GB
babyface.n26c10 5.1	47.3					179s	.,0		222s		
$250 \times 250 \times 81$, 2.5GB							38	64		169	64
		$3.7 \mathrm{GB}$				156 + 56 MB		$102 \mathrm{GB}$	173 + 58 MB		0.6 TB
babyface.n26c100 5.1	49.0					156 + 56 MB 231 s	44	102GB 64	$\begin{array}{c} 173{+}58\mathrm{MB}\\ 262\mathrm{s} \end{array}$	169 116	0.6TB 64
babyface.n $26c100$ 5.1 $250 \times 250 \times 81$, 2.7GB		3.8GB				156+56MB 231s 156+56MB	44	102GB 64 115GB	173+58MB 262s 180+57MB	116	$\begin{array}{c} 0.6\mathrm{TB} \\ 64 \\ 0.6\mathrm{TB} \end{array}$
$\begin{array}{ll} babyface.n26c100 & 5.1 \\ 250 \times 250 \times 81, & 2.7 \text{GB} \\ babyface.n6c10 & 5.1 \end{array}$	49.0 11.1	3.8GB 6.8s	38s	51s	68s	156+56MB 231s 156+56MB 20s		102GB 64 115GB 64	173+58MB 262s 180+57MB 100s		$0.6{ m TB} \\ 64 \\ 0.6{ m TB} \\ 64 \\ 64$
babyface.n26c100 5.1 250×250×81, 2.7GB babyface.n6c10 5.1 250×250×81, 0.6GB		3.8GB 6.8s 1.0GB	38s	51s	$0.9 \mathrm{GB}$	156+56MB 231s 156+56MB 20s 22+16MB	44 17	102GB 64 115GB 64 19GB	173+58MB 262s 180+57MB 100s 37+17MB	116	$0.6 ext{TB} \\ 64 \\ 0.6 ext{TB} \\ 64 \\ 261 ext{GB}$
babyface.n26c100 5.1 250×250×81, 2.7GB 5.1 babyface.n6c10 5.1 250×250×81, 0.6GB 5.1 babyface.n6c100 5.1		3.8GB 6.8s 1.0GB 13s	38s 71s	51s 65s		156+56MB 231s 156+56MB 20s 22+16MB 24s	44	102GB 64 115GB 64 19GB 64	173+58MB 262s 180+57MB 100s	116	$0.6 { m TB}$ 64 $0.6 { m TB}$ 64 $261 { m GB}$ 64
babyface.n26c100 5.1 250×250×81, 2.7GB babyface.n6c10 5.1 250×250×81, 0.6GB	11.1	3.8GB 6.8s 1.0GB			$0.9 \mathrm{GB}$	156+56MB 231s 156+56MB 20s 22+16MB	44 17	102GB 64 115GB 64 19GB	173+58MB 262s 180+57MB 100s 37+17MB	116 275	$0.6 ext{TB} \\ 64 \\ 0.6 ext{TB} \\ 64 \\ 261 ext{GB}$
babyface.n26c100 5.1 250×250×81, 2.7GB 5.1 babyface.n6c10 5.1 250×250×81, 0.6GB 5.1 babyface.n6c100 5.1	11.1 11.5	3.8GB 6.8s 1.0GB 13s			0.9GB 87s	156+56MB 231s 156+56MB 20s 22+16MB 24s	44 17	102GB 64 115GB 64 19GB 64	173+58MB 262s 180+57MB 100s 37+17MB 74s	116 275	$0.6 { m TB}$ 64 $0.6 { m TB}$ 64 $261 { m GB}$ 64
$\begin{array}{llllllllllllllllllllllllllllllllllll$	11.1 11.5	3.8GB 6.8s 1.0GB 13s			0.9GB 87s	156+56MB 231s 156+56MB 20s 22+16MB 24s 22+16MB	44 17 19	102GB 64 115GB 64 19GB 64 18GB	173+58MB 262s 180+57MB 100s 37+17MB 74s 37+17MB	116 275 191	$0.6 { m TB}$ 64 $0.6 { m TB}$ 64 $261 { m GB}$ 64 $189 { m GB}$
$\begin{array}{llllllllllllllllllllllllllllllllllll$	11.1 11.5	3.8GB 6.8s 1.0GB 13s 1.0GB			0.9GB 87s	156+56MB 231s 156+56MB 20s 22+16MB 24s 22+16MB 128s	44 17 19	102GB 64 115GB 64 19GB 64 18GB 64	173+58MB 262s 180+57MB 100s 37+17MB 74s 37+17MB 224s 195+86MB 269s	116 275 191	0.6 TB 64 0.6 TB 64 261 GB 64 189 GB 64
$\begin{array}{llllllllllllllllllllllllllllllllllll$	11.1 11.5 31.5	3.8GB 6.8s 1.0GB 13s 1.0GB			0.9GB 87s	156+56MB 231s 156+56MB 20s 22+16MB 24s 22+16MB 128s 153+83MB	44 17 19 17	102GB 64 115GB 64 19GB 64 18GB 64 84GB	173+58MB 262s 180+57MB 100s 37+17MB 74s 37+17MB 224s 195+86MB	116 275 191 109	0.6 TB 64 0.6 TB 64 261 GB 64 189 GB 64 0.8 TB
$\begin{array}{llllllllllllllllllllllllllllllllllll$	11.1 11.5 31.5	3.8GB 6.8s 1.0GB 13s 1.0GB 6.2GB			0.9GB 87s	156+56MB 231s 156+56MB 20s 22+16MB 24s 22+16MB 128s 153+83MB 174s	44 17 19 17	102GB 64 115GB 64 19GB 64 18GB 64 84GB 64	173+58MB 262s 180+57MB 100s 37+17MB 74s 37+17MB 224s 195+86MB 269s	116 275 191 109	0.6 TB 64 0.6 TB 64 261 GB 64 189 GB 64 0.8 TB 64
$\begin{array}{llllllllllllllllllllllllllllllllllll$	11.1 11.5 31.5 31.6	3.8GB 6.8s 1.0GB 13s 1.0GB 6.2GB			0.9GB 87s	156+56MB 231s 156+56MB 20s 22+16MB 24s 22+16MB 128s 153+83MB 174s 153+83MB	44 17 19 17 21	102GB 64 115GB 64 19GB 64 18GB 64 84GB 64 90GB	173+58MB 262s 180+57MB 100s 37+17MB 74s 37+17MB 224s 195+86MB 269s 196+86MB	116 275 191 109 129	0.6 TB 64 0.6 TB 64 261 GB 64 189 GB 64 0.8 TB 64 0.8 TB
$\begin{array}{llllllllllllllllllllllllllllllllllll$	11.1 11.5 31.5 31.6	3.8GB 6.8s 1.0GB 13s 1.0GB 6.2GB 6.3GB			0.9GB 87s	156+56MB 231s 156+56MB 20s 22+16MB 22+16MB 128s 153+83MB 174s 153+83MB 36s	44 17 19 17 21	102GB 64 115GB 64 19GB 64 18GB 64 84GB 64 90GB 64	173+58MB 262s 180+57MB 100s 37+17MB 74s 37+17MB 224s 195+86MB 269s 196+86MB 119s	116 275 191 109 129	0.6TB 64 0.6TB 64 261GB 64 189GB 64 0.8TB 64 0.8TB 64
$\begin{array}{llllllllllllllllllllllllllllllllllll$	11.1 11.5 31.5 31.6 11.6	3.8GB 6.8s 1.0GB 13s 1.0GB 6.2GB 6.3GB 2.5GB			0.9GB 87s	156+56MB 231s 156+56MB 20s 22+16MB 24s 22+16MB 128s 152+83MB 174s 153+83MB 36s 34+36MB 49s	44 17 19 17 21 13	102GB 64 115GB 64 19GB 64 18GB 64 84GB 64 90GB 64 91GB 64 31GB	173+58MB 262s 180+57MB 100s 37+17MB 74s 37+17MB 224s 195+86MB 269s 196+86MB 119s 77+39MB 121s	 116 275 191 109 129 161 	$\begin{array}{c} 0.6 \mathrm{TB} \\ 64 \\ 0.6 \mathrm{TB} \\ 64 \\ 261 \mathrm{GB} \\ 64 \\ 189 \mathrm{GB} \\ 64 \\ 0.8 \mathrm{TB} \\ 64 \\ 0.8 \mathrm{TB} \\ 64 \\ 372 \mathrm{GB} \\ 64 \\ \end{array}$
$\begin{array}{llllllllllllllllllllllllllllllllllll$	11.1 11.5 31.5 31.6 11.6	3.8GB 6.8s 1.0GB 13s 1.0GB 6.2GB 6.3GB			0.9GB 87s	156+56MB 231s 156+56MB 20s 22+16MB 24s 128s 152+83MB 153+83MB 153+83MB 36s 34+36MB	44 17 19 17 21 13	102GB 64 115GB 64 19GB 64 18GB 64 84GB 64 90GB 64 31GB	173+58MB 262s 180+57MB 100s 37+17MB 74s 37+17MB 224s 195+86MB 269s 196+86MB 119s 77+39MB	 116 275 191 109 129 161 	$\begin{array}{c} 0.6 \mathrm{TB} \\ 64 \\ 0.6 \mathrm{TB} \\ 64 \\ 261 \mathrm{GB} \\ 64 \\ 189 \mathrm{GB} \\ 64 \\ 0.8 \mathrm{TB} \\ 64 \\ 0.8 \mathrm{TB} \\ 64 \\ 372 \mathrm{GB} \end{array}$
$\begin{array}{llllllllllllllllllllllllllllllllllll$	11.1 11.5 31.5 31.6 11.6 11.7	3.8GB 6.8s 1.0GB 13s 1.0GB 6.2GB 6.3GB 2.5GB 2.5GB			0.9GB 87s	156+56MB 231s 20s 22+16MB 24s 22+16MB 128s 152+83MB 174s 153+83MB 36s 34+36MB 49s 34+36MB 25s	44 17 19 17 21 13 20	102GB 64 115GB 64 19GB 64 18GB 64 84GB 64 90GB 64 31GB 64 36GB 64	173+58MB 262s 180+57MB 37+17MB 37+17MB 224s 195+86MB 269s 196+86MB 119s 77+39MB 121s 77+39MB 96s	116 275 191 109 129 161 165	$\begin{array}{c} 0.6 \mathrm{TB} \\ 64 \\ 0.6 \mathrm{TB} \\ 64 \\ 261 \mathrm{GB} \\ 64 \\ 189 \mathrm{GB} \\ 64 \\ 0.8 \mathrm{TB} \\ 64 \\ 0.8 \mathrm{TB} \\ 64 \\ 372 \mathrm{GB} \\ 64 \\ 354 \mathrm{GB} \end{array}$
$\begin{array}{llllllllllllllllllllllllllllllllllll$	 11.1 11.5 31.5 31.6 11.6 11.7 32.3 	3.8GB 6.8s 1.0GB 13s 1.0GB 6.2GB 6.3GB 2.5GB			0.9GB 87s	156+56MB 231s 20s 22+16MB 24s 22+16MB 128s 152+83MB 174s 153+83MB 36s 34+36MB 49s 34+36MB 25s 122+61MB	44 17 19 17 21 13 20	102GB 64 115GB 64 19GB 64 18GB 64 84GB 64 90GB 64 31GB 64 31GB 64 36GB 64 35GB	173+58MB 262s 180+57MB 37+17MB 74s 37+17MB 224s 195+86MB 269s 196+86MB 119s 77+39MB 121s 77+39MB 121s 77+39MB 96s	 116 275 191 109 129 161 165 148 	$\begin{array}{c} 0.6 \mathrm{TB} \\ 64 \\ 0.6 \mathrm{TB} \\ 64 \\ 261 \mathrm{GB} \\ 64 \\ 189 \mathrm{GB} \\ 64 \\ 0.8 \mathrm{TB} \\ 64 \\ 0.8 \mathrm{TB} \\ 64 \\ 372 \mathrm{GB} \\ 64 \\ 354 \mathrm{GB} \\ 64 \\ 470 \mathrm{GB} \end{array}$
$\begin{array}{llllllllllllllllllllllllllllllllllll$	11.1 11.5 31.5 31.6 11.6 11.7	3.8GB 6.8s 1.0GB 13s 1.0GB 6.2GB 6.3GB 2.5GB 2.5GB 4.0GB			0.9GB 87s	156+56MB 231s 20s 22+16MB 24s 22+16MB 128s 152+83MB 174s 153+83MB 36s 34+36MB 49s 34+36MB 25s 122+61MB 29s	44 17 19 17 21 13 20 12	102GB 64 115GB 64 19GB 64 18GB 64 84GB 64 30GB 64 31GB 64 36GB 64 35GB	173+58MB 262s 180+57MB 37+17MB 74s 37+17MB 224s 195+86MB 269s 196+86MB 119s 77+39MB 121s 77+39MB 96s 147+63MB 68s	116 275 191 109 129 161 165	0.6TB 64 0.6TB 64 261GB 64 189GB 64 0.8TB 64 0.8TB 64 372GB 64 372GB 64 354GB 64 470GB 64
$\begin{array}{llllllllllllllllllllllllllllllllllll$	11.1 11.5 31.5 31.6 11.6 11.7 32.3 32.4	3.8GB 6.8s 1.0GB 13s 1.0GB 6.2GB 6.3GB 2.5GB 2.5GB 4.0GB 4.0GB	71s	65s	0.9GB 87s 0.9GB	156+56MB 231s 20s 22+16MB 24s 22+16MB 128s 153+83MB 174s 153+83MB 36s 34+36MB 49s 34+36MB 25s 122+61MB 29s 122+61MB	44 17 19 17 21 13 20 12 14	102GB 64 115GB 64 19GB 64 18GB 64 84GB 64 30GB 64 31GB 64 35GB 64 35GB	173+58MB 262s 180+57MB 37+17MB 74s 37+17MB 224s 195+86MB 195+86MB 195+86MB 195 77+39MB 121s 77+39MB 121s 77+39MB 121s 77+39MB 145 147+63MB	 116 275 191 109 129 161 165 148 124 	0.6TB 64 0.6TB 64 261GB 64 189GB 64 0.8TB 64 0.8TB 64 372GB 64 354GB 64 470GB 64 321GB
$\begin{array}{llllllllllllllllllllllllllllllllllll$	 11.1 11.5 31.5 31.6 11.6 11.7 32.3 	3.8GB 6.8s 1.0GB 13s 1.0GB 6.2GB 6.3GB 2.5GB 2.5GB 4.0GB			0.9GB 87s	156+56MB 231s 20s 22+16MB 24s 22+16MB 128s 152+83MB 174s 153+83MB 36s 34+36MB 49s 34+36MB 25s 122+61MB 29s	44 17 19 17 21 13 20 12	102GB 64 115GB 64 19GB 64 18GB 64 84GB 64 30GB 64 31GB 64 36GB 64 35GB	173+58MB 262s 180+57MB 37+17MB 74s 37+17MB 224s 195+86MB 269s 196+86MB 119s 77+39MB 121s 77+39MB 96s 147+63MB 68s	 116 275 191 109 129 161 165 148 	0.6TB 64 0.6TB 64 261GB 64 189GB 64 0.8TB 64 0.8TB 64 372GB 64 372GB 64 354GB 64 470GB 64

bone.n6c100 7.8 11.6	9.1s 9.1s	s 22s	14s	8.7s	10	64	23s	65	64
$256 \times 256 \times 119$, 1.0GB	$1.6 \mathrm{GB}$		$1.5 \mathrm{GB}$	62 + 23 MB		$13 \mathrm{GB}$	52+25MB		104 GB
bone_subx.n6c100 3.9 11.8	7.1s $6.3s$	s 12s	6.4s	5.5s	12	64	9.4s	42	64
$128 \times 256 \times 119, 495 MB$	0.8 GB		$0.7 \mathrm{GB}$	39 + 12 MB		$7.1 \mathrm{GB}$	29+13MB		42GB
bone_subxy.n26c100 1.9 32.2	5.9s $3.9s$	6.1s	4.6s	7.3s	13	64	8.7s	33	64
$128 \times 128 \times 119$, 1.0GB	1.0 GB		$0.8 \mathrm{GB}$	92 + 851 MB		$0.0 \mathrm{MB}$	50 + 16 MB		39 GB
abdomen_long.n6c10 144.4 11.8				179s	11			> 35	
$512 \times 512 \times 551$, 19GB	29 GB			410 + 403 MB		$196 \mathrm{GB}$			>1TB
abdomen_short.n6c10 144.4 11.8				82s	11				
$512 \times 512 \times 551$, 19GB	29 GB			410 + 403 MB		$138 \mathrm{GB}$			

Table 1 – continued from previous page

Our new algorithms computed flow values for all problems matching those provided in the dataset, except for the following cases:

- LB07-bunny-lrg: no ground truth solution available (we found flow/cut of cost 15537565).
- babyfacen26c10 and babyfacen26c100: we found higher flow values than those which were provided in the dataset (we found flow/cut of cost 180946 and 1990729 resp.).

The latter problems appear to be the most difficult for S-ARD in terms of both time and number of sweeps. Despite this, S-ARD requires much fewer sweeps, and consequently much less disk I/O operations than the push-relabel variant. This means that in the streaming mode, where read and write operations take a lot of time, S-ARD is clearly superior. Additionally, we observe that the time it spends for computation is comparable to that of BK, sometimes even significantly smaller.

Next, we studied the dependency of computation time and number of sweeps on the number of regions in the partition. We selected 3 representative instances of different problems and solved them using partitions into different number of regions. The results are presented in the Fig. 11. The instance BL06-gargoyle-sml was partitioned by the node number and the rest two problems were partitioned in 3D according to their grid sizes using variable number of slices in each dimension. These results shows that the computation time required is stable over a large range of partitions and the number of sweeps does not grow rapidly. Therefore, the partition for S-ARD can be selected to meet other requirements: memory consumption, number of computation units, *etc.* We should note however, that with refining the partition the amount of shared memory grows proportionally to the number of boundary edges. In the limit of single-vertex regions the algorithm will turn into a very inefficient implementation of pure push-relabel.

7.3 Parallel Competition

In this section we test parallel versions of our algorithms and compare them with two stateof-the-art methods. The experiments are conducted on the same machine as above (Intel Core 2 Quad CPU@2.66Hz) but allowing the use of all 4 CPUs. The goal is to see how the distributed algorithms perform in the simplified setting when they are run not in the network but on a single machine. For P-ARD/PRD we expect that the total required work would increase compared to the sequential versions because the discharges are executed concurrently. The relative speed-up therefore would be sublinear even if we managed to distribute the work between CPUs evenly. The tests are conducted on small and medium size problems (taking under 2GB of memory). For P-ARD and P-PRD we use the same partition into regions as in Table 1. For other solvers, discussed next, we tried to meet better their requirements.

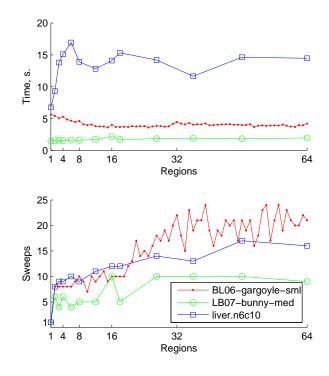


Figure 11: Dependence on the number of regions for the representative instances of multiview, stereo and segmentation. Top: CPU time used. Bottom: number of sweeps.

DD. The dual decomposition method⁵ [34]. The algorithm for the integer maxflow/mincut problem presented in [34] is a heuristic which has no guarantees. In particular, it is not guaranteed to terminate. The actual implementation uses additional randomization helping to "guess" the last bit of the solution. With this randomization switched off the algorithm did not terminate in 1000 iterations on a simple example of 4 nodes. The algorithm does not scale well with the number of regions in the partition, it performs better with fewer regions. We tested it with partitions into 2 regions and 4 regions (denoted **DDx2** and **DDx4** resp.). Naturally, with 2 regions it can utilize only 2 CPUs. To our surprise, the algorithm terminated on all of the stereo problems in a small number of iterations. However, on larger problems partitioned into 4 regions it exceeded its internal bound of iterations (1000) in many cases and returned without optima flow/cut. In such a case it provides only an approximate solution to the problem. Whether such a solution is of practical value is beyond us.

RPR. A recently published implementation of Region Push Relabel [11] by Sameh Khamis (v1.01, http://vision.csd.uwo.ca/code/). For RPR we constructed partition of the problem into smaller "blocks". Because regions in RPR are composed dynamically out of blocks (default is 8 blocks per region) we partitioned 2D problems into $64 = 8^2$ blocks and 3D problems into $512 = 8^3$ blocks. This partitioning was also empirically faster than a coarser one. The parameter **DischargesPerBlock** was set by recommendation of authors to 500 for small problems (stereo) and to 15000 for big problems. The implementation is specialized for regular grids, therefore

 $^{^5 \}rm Multi-threaded\ maxflow\ library\ http://www.maths.lth.se/matematiklth/personal/petter/cppmaxflow.php$

multiview and KZ2 problems which do not have **regulargrid** hint cannot be solved by this method. Because of the fixed graph layout in RPR, arcs which are reverse of each other are automatically grouped together, so RPR computes on a reduced graph compared to other methods. Let us also note that because of the dynamic regions, RPR is not fully suitable to run in a distributed system.

The method [30] (parallel, but not distributed) would probably be the fastest one in this competition (as could be estimated from the results reported in [30]), however the implementation is not publicly available.

problem	BK [6]	DDx2	[34]	DDx4	[34]	P-AF	RD	P-P	RD	RPR	, [11]
	time				time sweeps						
				stereo							
BVZ-sawtooth(20)	0.68s	0.52s	7	0.37s	11	0.30s	7	2.4s	31	4.8s	274
BVZ-tsukuba(16)	0.36s	0.28s	6	0.20s	8	0.17s	5	1.5s	33	2.1s	197
BVZ-venus(22)	1.2s	0.84s	7	0.59s	9	0.50s	7	4.9s	36	8.0s	466
KZ2-sawtooth(20)	1.8s	1.2s	11	0.91s	16	0.96s	6	4.9s	23		
KZ2-tsukuba(16)	1.1s	0.67s	7	0.52s	11	0.70s	8	4.9s	22		
KZ2-venus(22)	2.8s	1.9s	7	1.3s	12	1.5s	10	10s	39		
	1		r	nultivie	w					1	
BL06-camel-med	25s	18s	221	13s	260	8.7s	14	81s	322		
BL06-camel-sml	0.98s	0.63s	11	0.49s	27	0.49s	10	2.5s	70		
BL06-gargoyle-lrg	245s	120s	517	mem		58s	23	mem			
BL06-gargoyle-med	115s	59s	20	38s	50	27s	21	79s	219		
BL06-gargoyle-sml	6.1s	3.0s	19	1.9s	19	1.6s	10	2.4s	52		
				surface							
LB07-bunny-med	1.6s	1.3s	11	1.1s	11	1.3s	13	12s	35	37s	349
LB07-bunny-sml	0.17s	0.12s	11	0.12s	11	0.21s	8	0.58s	21	3.5s	99
				\mathbf{segm}							
liver.n6c10	7.2s	X 7.6s	1000	X 22s	1000	8.9s	23	23s	164	5.1s	1298
liver.n6c100	15s	17s	31	X 21s	1000	12s	17	23s	102	7.3s	1722
babyface.n6c10	6.8s	8.8s	61	X 24s	1000	12s	22	61s	135	17s	4399
babyface.n6c100	13s	16s	338	X 20s	1000	17s	23	61s	179	22s	4833
bone.n6c10	7.7s	5.2s	22	X 8.2s	1000	4.9s	17	16s	182	6.3s	918
bone.n6c100	9.1s	5.3s	12	4.1s	17	6.2s	13	14s	70	7.9s	1070
bone_subx.n6c100	7.1s	6.3s	24	5.2s	34	3.9s	17	5.8s	48	1.5s	747
bone_subxy.n26c100	5.9s	3.4s	11	3.2s	12	5.8s	16	6.0s	37	hang	

Table 2.	Parallel	Competition
Table 2.	1 araner	Competition

The results are summarized in table 2. The time reported is the wall clock time passed in the calculation phase, not including any time for graph construction. The number of sweeps for DD has the same meaning as for P-ARD/PRD, it is the number of times all regions are synchronously processed. RPR however is asynchronous and uses dynamic regions. For it we define sweeps = block_discharges/number_of_blocks.

Comparing to Table 1, we see that P-ARD on 4 CPUs is about 1.5 - 2.5 times faster than S-ARD. The speed-up over BK varies from 0.8 on livern6c10 to more than 4 on gargoyle.

We see that DD gets lucky some times and solves the problem really quickly, but often it fails to terminate. We also observe that our variant of P-PRD (based on highest first selections rule) is a relatively slow, but robust distributed method. RPR, which is based on FIFO selection rule, is competitive on the 3D segmentation problems but is slow on other problems, despite its compile-time optimization for the particular graph structure. It is also uses relatively higher number of blocks, The version we tested always returned the correct flow value but often a wrong (non-optimal) cut. Additionally, for 26 connected bone_subxy.n26c100 it failed to terminated within 1 hour.

8 Region Reduction

Some vertices become disconnected from the sink in the course of the studied algorithms. If they are still reachable from the source, they must belong to the source set of any optimal cut. Such vertices do not participate in further computations and the problem can be reduced by excluding them. Unfortunately, the opposite case, when a vertex must be strictly in the sink set is not discovered until the very end of the algorithm.

The following algorithm attempts to identify as many nodes as possible for a given region. It is based on the following simple consideration: if a node is disconnected from the sink in G^R as well as from the region boundary, B^R , then it is disconnected from the sink in G; if a node is not reachable from the source in G^R as well as from B^R then it is not reachable from the source in G.

Let us say that a node v is a strong source node (resp. a strong sink node) if for any optimal cut (C, \overline{C}) $v \in C$ (resp. $v \in \overline{C}$). Similarly, v will be called a *weak source node* (resp. *weak sink node*), if there exist an optimal cut (C, \overline{C}) such that $v \in C$ (resp. $v \in \overline{C}$).

Kovtun [25] suggested to solve two auxiliary problems, modifying network G^R by adding infinite capacity links from the boundary nodes to the sink and in the second problem adding infinite capacity links from the source to the boundary nodes. In the first case, if v is a strong source node in the modified network G^R , it is also a strong source node in G. Similarly, the second auxiliary problem allows to identify strong sink nodes in G. It requires solving a maxflow problem on G^R twice. We improve this construction by reformulating it as the following algorithm finding a single flow in G^R .

Algorithm 5: Region Reduction (G^R, B^R)	
/* Input: network G^R , boundary B^R	*/
1 Augment (s,t) ;	
2 $B^S := \{ v \mid v \in B^R, s \to v \};$	<pre>/* source boundary set */</pre>
3 $B^T := \{ v \mid v \in B^R, v \to t \};$	<pre>/* sink boundary set */</pre>
4 Augment $(s, B^S);$	
5 Augment $(B^T,t);$	
6 foreach $v \in R$ do	
7 if $s \to v$ then v is strong source node;	
s if $v \to t$ then v is strong sink node;	
9 otherwise	
10 if $v \not\rightarrow B^R$ then v is weak source node;	
11 if $B \not\rightarrow v^R$ then v is weak sink node	

Statement 11. Sets B^S and B^T constructed in step 2 are disjoint.

Proof. We have $s \nleftrightarrow t$ after step 1, hence there cannot exist simultaneously a path from s to v and a path from v to t.

After step 1 the network G^R is split into two disconnected networks: with nodes reachable from s and nodes from which t is reachable. Therefore any augmentations occurring in steps 4 and 5 act on their respective subnetworks and can be carried independently of each other. On the

output of Alg. 5 we have: $s \nleftrightarrow B^R \cup \{t\}$ and $B^R \cup \{s\} \nleftrightarrow t$. The classification of nodes is shown in Fig. 12.

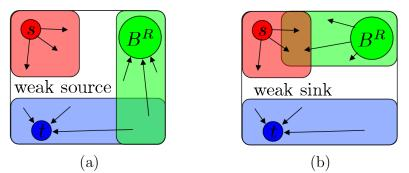


Figure 12: Classification of nodes in V^R build by Alg. 5. Nodes reachable from s are strong source nodes. Nodes from which t is reachable are strong sink nodes. The remaining nodes can be classified as weak source (a) if they cannot reach boundary, or as weak sink (b) if they are not reachable from the boundary. Some nodes are both: weak source and weak sink, this means they can be on both sides of an optimal cut (but not independently).

Augmenting on (s, t) in step 1 and on (s, B^S) in the step 4 is the same work as done in ARD (where (s, B^S) paths are augmented in the order of labels of B^S). This is not a coincidence, these algorithms are very much related. However, the augmentation on (B^T, t) in step 5 cannot be executed during ARD. It would destroy validity of the labeling. It may only be executed during the first sweep of S-ARD, as an initialization. Otherwise, we may consider Algorithm 5 as a general preprocessing.

If v is a weak source node, it follows that it is not a strong sink node. In the preflow pushing algorithms we find the cut (\overline{T}, T) , where T is the set of all strong sink nodes in G. We consider that v is *decided* if it is a strong sink or a weak source node.

BVZ-sawtooth(20)	80.0%	LB07-bunny-sml	15.6%	bone.n26c100	6.9%	bone_subxyz.n6c100	6.6%
BVZ-tsukuba(16)	72.8%	liver.n26c10	7.1%	bone.n6c10	8.8%	bone_subxyz_subx.n26c10	7.9%
BVZ-venus(22)	70.2%	liver.n26c100	5.3%	bone.n6c100	7.0%	bone_subxyz_subx.n26c100	6.6%
KZ2-sawtooth(20)	85.0%	liver.n6c10	7.2%	bone_subx.n26c10	6.6%	bone_subxyz_subx.n6c10	8.2%
KZ2-tsukuba(16)	69.9%	liver.n6c100	5.3%	bone_subx.n26c100	6.6%	bone_subxyz_subx.n6c100	6.6%
KZ2-venus (22)	75.8%	babyface.n26c10	29.3%	bone_subx.n6c10	6.3%	bone_subxyz_subxy.n26c10	11.3%
BL06-camel-lrg	2.0%	babyface.n26c100	30.9%	bone_subx.n6c100	6.3%	bone_subxyz_subxy.n26c100	9.5%
BL06-camel-med	2.3%	babyface.n6c10	35.4%	bone_subxy.n26c10	6.6%	bone_subxyz_subxy.n6c10	12.7%
BL06-camel-sml	4.6%	babyface.n6c100	33.7%	bone_subxy.n26c100	6.6%	bone_subxyz_subxy.n6c100	9.3%
BL06-gargoyle-lrg	6.0%	adhead.n26c10	0.3%	bone_subxy.n6c10	6.4%	abdomen_long.n6c10	1.7%
BL06-gargoyle-med	2.4%	adhead.n26c100	0.3%	bone_subxy.n6c100	6.3%	abdomen_short.n6c10	6.3%
BL06-gargoyle-sml	9.8%	adhead.n6c10	0.2%	bone_subxyz.n26c10	6.6%		
LB07-bunny-lrg	11.4%	adhead.n6c100	0.1%	bone_subxyz.n26c100	6.6%		
LB07-bunny-med	13.1%	bone.n26c10	8.7%	bone_subxyz.n6c10	6.6%		

Table 3: Percentage of nodes which can be decided by preprocessing. The problems are partitioned into regions the same way as in Table 1. For stereo problems the average number over subproblems is shown.

Table 3 gives the percentage of how many vertices are decided (and hence can be excluded from the problem) by Algorithm 5 for computer vision problems. It is seen that in stereo problems, a large percent of vertices is decided. These problems are rather local and potentially can be fully solved by using Algorithm 5 several times in overlapping windows. In contrast, only a small fraction can be decided locally for the other problems.

9 Appendix A: Tightness of $O(n^2)$ bound for PRD.

Here we give an example of a network, its partition into regions and a sequence of valid push and relabel operations, implementing PRD, such that sequential region discharge requires $O(n^2)$ sweeps. Because there is only one active node at any time, it also applies to parallel PRD.

We start by an auxiliary example, in which the preflow is transferred from a vertex to a boundary vertex with a higher label. In this example some inner vertices of a region are relabeled, but not the boundary vertices. Therefore the total number of sweeps cannot be bounded by the number of relabellings of the boundary vertices only.

Example 1. Consider a network of 6 regular nodes in Figure 13. Assume all edges have infinite capacity, so only non-saturating pushes occur. There are two regions $R_1 = \{1, 2, 3, 4, 5\}$ and $R_2 = \{6\}$. Figure 13 shows a sequence of valid push and relabel operations. We see that some nodes were raised due to relabel, but the net effect is that flow excess from node 1 was transferred to node 6, which has a higher label. Moreover none of the boundary nodes (nodes 1,5,6) were relabeled.

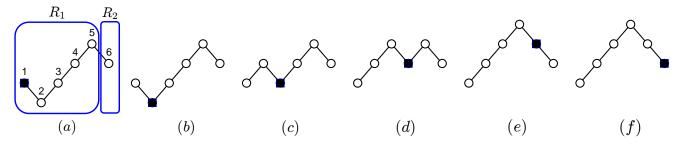


Figure 13: Steps of Example 1. Node's height correspond to its label. Black box shows the node with excess. The source node and think node are not shown. (a) (b) flow excess is pushed to node 2; (c) node 2 is relabeled, so that two pushes are available and excess is pushed to node 3; (d-f) similar.

Example 2. Consider the network in Figure 14. The first step corresponds to a sequence of push and relabel operations (same as in Figure 13) applied to the chain (1, 2a, 3a, 4a, 5, 6). Each next step starts with the excess at node 1. Chains are selected in turn in the order a, b, c. It can be verified from the figure that each step is a valid possible outcome of PRD applied first to R_1 and then to R_2 . The last configuration repeats the first one with all labels raised by 2, so exactly the same loop may be repeated many times.

It is seen that nodes 1, 5, 6 are relabeled only during pushes on paths a and b and never during pushes on path c. If there were more paths like path c, it would take many iterations (= number of region discharge operations) before boundary vertices are risen. Let there be k paths in the graph (d, e...), handled exactly the same way as path c. The number of nodes in the graph is n = O(k). It will take O(n) region discharge operations to perform each loop, raising all nodes by 2. Therefore until node 1 reaches the maximal label it will take $O(n^2)$ steps.

Because there is only one active node at any time, this example is independent of the rule used

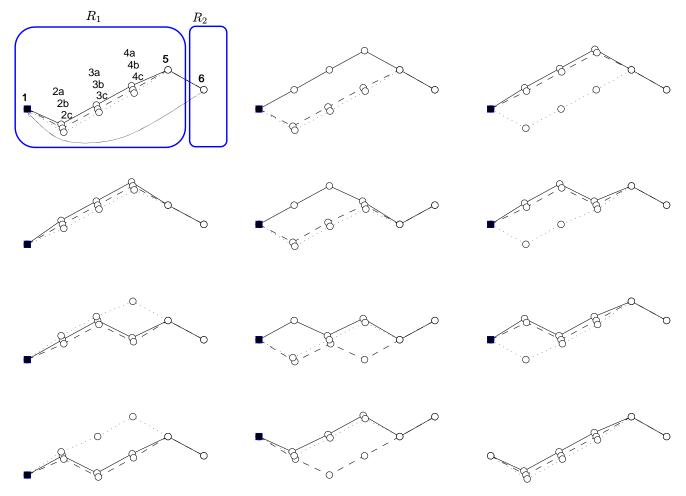


Figure 14: Steps of Example 2. Top left: a network with several chains of nodes like in Example 1. Nodes 1,5,6 are common for all chains but there are separate copies of nodes 2,3,4 denoted by letters. In addition, there is a reverse arc from node 6 to node 1. From left to right, top to bottom: one step of transferring a flow from node 1 to node 6 using one of the chains and then pushing it through the arc (6,1), relabeling 6 when necessary.

to select the active node (highest label selection rule or FIFO rule). Also, noting that the number of boundary nodes is 3, we see that our S-ARD algorithm will terminate in a constant number of sweeps for arbitrary k.

10 Appendix B: Relation to Dual Decomposition

In our approach we partition the set of vertices into regions and couple the regions by sending the flow through the inter-region edges. In the dual decomposition for MINCUT [34] detailed below, a separator set of the graph is selected, each subproblem gets a copy of the separator set and the coupling is achieved via the constraint that the cut of the separator set must be consistent across the copies. We now show how the dual variables in [34] can be interpreted as flow, thus relating approach [34] to ours.

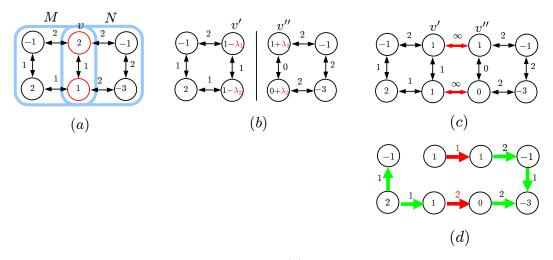


Figure 15: Interpretation of dual decomposition. (a) Example of a network with denoted capacities. Terminal capacities are shown in circles, where "+" denotes s-link and "-" denotes t-link. $M \cap N$ is a separator set. (b) The network is decomposed into two networks holding copies of the separator set. The associated capacities are divided (not necessarily evenly) between two copies. The variable λ_1 is the Lagrangian multiplier of the constraint $x_v = y_v$. (c) Introducing edges of infinite capacity enforces the same constraint, that v' and v'' are necessarily in the same cut set of any optimal cut. (d) A maximum flow in the network (c), the flow value on the red edges corresponds to the optimal value of dual variables λ .

Decomposition of the MINCUT problem into two parts is formulated in [34] as follows. Let $M, N \subset V$ are such that $M \cup N = V$, $\{s, t\} \subset M \cap N$ and there are no edges in E from $M \setminus N$ to $N \setminus M$ and vice-versa. Let $x: M \to \{0, 1\}$ and $y: N \to \{0, 1\}$ be the indicator variables of the cut set, where 0 corresponds to the source set. Then MINCUT problem can be reformulated as:

$$\min_{x,y} C^{M}(x) + C^{N}(y),
s.t. \begin{cases} x_{s} = x_{s} = 0, \\ x_{t} = y_{t} = 1, \\ x_{i} = y_{i}, \quad \forall i \in M \cap N, \end{cases}$$
(14)

where

$$C^{M}(x) = \sum_{(i,j)\in E^{M}} c^{M}(i,j)(1-x_{i})x_{i},$$
(15a)

$$C^{N}(y) = \sum_{(i,j)\in E^{N}} c^{N}(i,j)(1-y_{i})y_{i};$$
(15b)

$$c^{M}(i,j) + c^{N}(i,j) = c(i,j),$$
(16a)

$$c^{M}(i,j) = 0 \quad \forall i,j \in N \backslash M,$$
(16b)

 $c^{N}(i,j) = 0 \quad \forall i,j \in M \backslash N,$ (16c)

 $E^M = (M, M) = (M \times M) \cap E$ and $E^N = (N, N)$. The minimization over x and y decouples once the constraint $x_i = y_i$ is absent. The dual decomposition approach is to solve the dual problem:

$$\max_{\lambda} \left[\min_{\substack{x_s=0\\x_t=1}} \left(C_M(x) + \sum_{i \in M \cup N} \lambda_i (1-x_s) x_i \right) + \min_{\substack{x_s=0\\x_t=1}} \left(C_N(y) - \sum_{i \in M \cup N} \lambda_i (1-y_s) y_i \right) \right].$$
(17)

We observe that dual variables λ correspond to flow on the artificial edges of infinite capacity between variable x_i and y_i like it is explained in Fig. 15. For a problem with integer capacities there exist an integer optimal flow. This observation provides an alternative proof of [34, Theorem 2], stating that there exist an integer optimal λ .

The algorithm we introduced could be applied to such a decomposition by running it on the extended graph (c.f. Fig. 15(c)), where vertices of the separator set are duplicated and linked by additional edges of infinite capacity. It could be observed, however, that this construction does not allow to reduce the number of boundary vertices or the number of inter-region edges, while the size of the regions increases. Therefore it is not beneficial with our approach.

11 Conclusion

We developed a new algorithm for MINCUT problem on sparse graphs, which combines augmenting paths and push-relabel approaches. The main result of this work is the worst case complexity guarantee of $O(|\mathcal{B}|^2)$ sweeps for the sequential and parallel variants of the algorithm (S/P-ARD). We also gave a novel parallel version of the region push-relabel algorithm of [11], an improved algorithm for local problem reduction (Sect. 8) and a number of auxiliary results.

Both is theory and practice (randomized tests) S-ARD has a better asymptote in the number of sweeps than the push-relabel variant. Experiments on real instances showed that when run on a single CPU and the whole problem fits into memory, S-ARD is comparable in speed with the non-distributed BK implementation, being even significantly faster in some cases. When only one region is loaded into memory at a time, S-ARD used much fewer disk I/O than S-PRD. We also demonstrated that the running time and the number of sweeps are very stable with respect to the partition of the problem into up to 64 regions. In the parallel mode, using 4 CPUs, P-ARD achieves a relative speedup of about 1.5 - 2.5 times over S-ARD and uses just slightly larger number of sweeps. P-ARD compares favorably to other parallel algorithms, being a robust method suitable for a use in a distributed system.

Our algorithms are implemented for generic graphs. Clearly, it is possible to specialize the implementation for grid graphs, which would reduce the memory consumption and might reduce the computation time as well.

A practically useful mode could be actually a combination of parallel and sequential, when several regions are loaded into the memory at once and processed in parallel. There are several particularly interesting combinations of algorithm parallelization and hardware, which may be exploited: 1) parallel on several CPUs, 2) parallel on several network computers, 3) sequential, using Solid State Drive, 4) sequential, using GPU for solving region discharge.

There is the following simple way how to allow region overlaps in our framework. Consider a sequential algorithm, which is allowed to keep 2 regions in memory at a time. It can then load pairs of regions (1, 2), (2, 3), (3, 4)..., and alternate between the regions is a pair until both are

discharged. With PRD this is efficiently equivalent to discharging twice larger regions with a 1/2 overlap and may significantly decrease the number of sweeps required. In the case of a 3D grid, it would take 8 times more regions to allow overlaps in all dimensions. However, to meet the same memory limit, the regions have to be 8 times smaller. It has to be verified experimentally whether it is beneficial. The RPR implementation of [11] uses exactly this strategy, a dynamic region is composed out of a number of smaller blocks and blocks are discharged until the whole region is not discharged. It is likely that with this approach we could further reduce the disk I/O in the case of the streaming solver.

References

- R. Anderson and J. C. Setubal. A parallel implementation of the push-relabel algorithm for the maximum flow problem. J. Parallel Distrib. Comput., 29(1), 1995.
- [2] E. Boros, P. L. Hammer, and X. Sun. Network flows and minimization of quadratic pseudo-Boolean functions. Technical Report RRR 17-1991, RUTCOR, May 1991.
- [3] Y. Boykov. Computing geodesics and minimal surfaces via graph cuts. In ICCV, 2003. 3, 27
- [4] Y. Boykov and G. Funka-Lea. Graph cuts and efficient N-D image segmentation. Int. J. Comput. Vision, 70, 2006. 3, 27
- [5] Y. Boykov and M.-P. Jolly. Interactive graph cuts for optimal boundary & region segmentation of objects in N-D images. In *ICCV*, 2001. 3, 27
- Y. Boykov and V. Kolmogorov. An experimental comparison of min-cut/max-flow algorithms for energy minimization in vision. In *PAMI*, volume 26, 2004. 4, 18, 31
- [7] Y. Boykov and V. Lempitsky. From photohulls to photoflux optimization. In *BMVC*, 2006. 3, 27
- [8] Y. Boykov, O. Veksler, and R. Zabih. Markov random fields with efficient approximations. In CVPR, 1998.
 27
- [9] Y. Boykov, O. Veksler, and R. Zabih. Fast approximate energy minimization via graph cuts. In *ICCV*, 1999. 3
- [10] B. V. Cherkassky and A. V. Goldberg. On implementing push-relabel method for the maximum flow problem. Technical report, 1994. 4, 18
- [11] A. Delong and Y. Boykov. A scalable graph-cut algorithm for N-D grids. In CVPR, 2008. 4, 6, 7, 8, 18, 20, 30, 31, 37, 38
- [12] A. Delong and Y. Boykov. Globally optimal segmentation of multi-region objects. In *ICCV*, 2009.
- [13] A. Goldberg. Efficient graph algorithms for sequential and parallel computers. PhD thesis, Massachusetts Institute of Technology, 1987. 8, 9
- [14] A. V. Goldberg. Processor-efficient implementation of a maximum flow algorithm. Inf. Process. Lett., 38(4), 1991. 4
- [15] A. V. Goldberg. The partial augment-relabel algorithm for the maximum flow problem. In Proceedings of the 16th annual European symposium on Algorithms, 2008. 5
- [16] A. V. Goldberg and S. Rao. Beyond the flow decomposition barrier. J. ACM, 1998. 5
- [17] A. V. Goldberg and R. E. Tarjan. A new approach to the maximum flow problem. Journal of the ACM, 35, 1988. 4, 5, 6, 8, 9
- [18] H. Ishikawa. Exact optimization for Markov random fields with convex priors. PAMI, 25(10), 2003. 3
- [19] M. Jancosek and T. Pajdla. Robust, accurate and weakly-supported-surfaces preserving multi-vew reconstruction. In CVPR, 2011. 3
- [20] O. Juan and Y. Boykov. Active graph cuts. In CVPR, 2006.
- [21] P. Kohli, A. Shekhovtsov, C. Rother, V. Kolmogorov, and P. Torr. On partial optimality in multi-label MRFs. In *ICML*, 2008. 3
- [22] V. Kolmogorov. Graph based algorithms for scene reconstruction from two or more views. PhD thesis, Ithaca, NY, USA, 2004. AAI3114475. 22
- [23] V. Kolmogorov and C. Rother. Minimizing non-submodular functions with graph cuts a review. PAMI, accepted 2007. 3

- [24] V. Kolmogorov and R. Zabih. Computing visual correspondence with occlusions via graph cuts. In ICCV, 2001. 27
- [25] I. Kovtun. Image segmentation based on sufficient conditions of optimality in NP-complete classes of structural labelling problem. PhD thesis, 2004. In Ukrainian. 32
- [26] P. Labatut, J.-P. Pons, and R. Keriven. Robust and efficient surface reconstruction from range data. Computer Graphics Forum, 2009. 3
- [27] V. Lempitsky and Y. Boykov. Global optimization for shape fitting. In CVPR, 2007. 3, 27
- [28] V. Lempitsky, Y. Boykov, D. Ivanov, and D. Ivanov. Oriented visibility for multiview reconstruction. In ECCV, 2006. 3, 27
- [29] V. Lempitsky, C. Rother, S. Roth, and A. Blake. Fusion moves for markov random field optimization. PAMI, 2010. 3
- [30] J. Liu and J. Sun. Parallel graph-cuts by adaptive bottom-up merging. In CVPR, 2010. 4, 31
- [31] J. Liu, J. Sun, and H.-Y. Shum. Paint selection. ACM Trans. Graph., 2009.
- [32] D. Schlesinger and B. Flach. Transforming an arbitrary minsum problem into a binary one. Research report, Dresden University of Technology, April 2006. 3
- [33] A. Shekhovtsov and V. Hlavac. A distributed mincut/maxflow algorithm combining path augmentation and push-relabel. In Proceedings of the 8th International Conference on Energy Minimization Methods in Computer Vision and Pattern Recognition (EMMCVPR), Lecture Notes in Computer Science, page 14. Springer, July 2011. 23
- [34] P. Strandmark and F. Kahl. Parallel and distributed graph cuts by dual decomposition. In CVPR, 2010. 4, 30, 31, 35, 36, 37