Polymer Field-Theory Simulations on Graphics Processing Units

Kris T. Delaney*

Materials Research Laboratory, University of California, Santa Barbara, CA 93106-5121, USA

Glenn H. Fredrickson[†]

Departments of Materials and Chemical Engineering,
University of California, Santa Barbara, CA 93106-5050, USA

(Dated: August 31, 2018)

We report the first CUDA $^{\rm TM}$ graphics-processing-unit (GPU) implementation of the polymer field-theoretic simulation framework for determining fully fluctuating expectation values of equilibrium properties for periodic and select aperiodic polymer systems. Our implementation is suitable both for self-consistent field theory (mean-field) solutions of the field equations, and for fully fluctuating simulations using the complex Langevin approach. Running on NVIDIA $^{\textcircled{\tiny B}}$ Tesla T20 series GPUs, we find double-precision speedups of up to $30\times$ compared to single-core serial calculations on a recent reference CPU, while single-precision calculations proceed up to $60\times$ faster than those on the single CPU core. Due to intensive communications overhead, an MPI implementation running on 64 CPU cores remains two times slower than a single GPU.

Keywords: Field-theoretic Simulations; SCFT; Polymer Theory; CUDA; GPU

I. INTRODUCTION

Computational physics has long been a consumer of advanced computational resources and a driver for the development of cutting-edge hardware. Rapid strides in development continue today, and recent installations of publicly hosted research supercomputers have begun breaking the petaFLOP barrier. However, since single-core CPUs hit the power wall over the last decade, exploiting modern resources in the physical sciences, which tend to deliver problems that are almost uniquely both bandwidth and compute limited, requires increasing levels of software sophistication with multiple layers of carefully designed parallelism.

A recent flurry of activity has taken place in the use of graphics processing units (GPUs) for generalpurpose computing. These devices are inherently massively parallel, with modern GPUs containing hundreds of light-weight cores. Single GPUs have recently passed the teraFLOP barrier in total throughput for singleprecision arithmetic. The field that began with manually packaging non-graphical computations into the language of graphical operations has matured with the release of general programming frameworks such as NVIDIA's CUDA and OpenCL. The development of these general programming frameworks, combined with the recent inclusion of hardware double-precision operations, has made targeting GPUs an increasingly attractive endeavor for computational scientists, both as low-heat, low-expense desktop-size cluster replacements, and as high-performance co-processors in distributed cluster architectures. This activity is reflected in the recent uptick of publications reporting implementations and performance metrics of GPU simulation codes in fields as diverse as electronic structure theory[1], computational fluid dynamics[2, 3], molecular dynamics[4], and electromagnetic simulations[5, 6].

Polymer statistical field theory has proven to be a powerful theoretical construct for both analytical and numerical computations on a wide range of equilibrium polymer systems[7]. Field theories of homogeneous systems have been combined with powerful analytical techniques. such as the renormalization group, to elucidate important and fundamental phenomena such as the excluded volume effect[8]. Models of inhomogeneous systems, such as phase separated polymer alloys and block copolymers, have largely succumbed to numerical self-consistent field theory (SCFT), which is a computer simulation methodology based on a mean-field approximation to the underlying field theory model[9, 10]. At the frontier of the field are "field-theoretic simulations" (FTS), which attempt to stochastically sample the unapproximated (and complex valued) field theory, thereby enabling the study of fluctuation phenomena in both homogeneous and inhomogeneous polymer systems[7, 11, 12].

In this article, we present details of a GPU implementation of the polymer field theory framework, including beyond-mean-field simulations, and report favorable runtimes compared to the same code running both in serial and in parallel on CPUs. We have taken care to report benchmark timings together with precise models of the hardware involved. There are limited reports of GPU implementations of other polymer field theory simulation methods in the literature. Gao and coworkers[13] recently reported a self-consistent field theory implementation specifically for semi-flexible block copolymers in two dimensions, with an observed $5.3\times$ speedup over their CPU code. Wright and Wickham demonstrated a peak $30\times$ speedup on GPUs for a simple Landau-Brazovskii type free-energy model of diffusive polymer dynamics[14].

^{*} kdelaney@mrl.ucsb.edu

[†] ghf@mrl.ucsb.edu

The analytic and real-valued free-energy model used in the latter avoids the expensive propagator calculations that are the hallmark of SCFT and the more involved FTS simulations. To our knowledge, there has been no prior report in the literature on a GPU implementation of a field-theoretic polymer simulation.

We note a recent critical review[15] of reported GPU code speedups by Lee et al. While reports of GPU codes running high-throughput tasks $100\times$ to $1000\times$ faster than their CPU counterparts are not uncommon, Lee et al. attribute such favorable timings to comparisons between carefully optimized GPU code and less welloptimized CPU code. For a wide range of commonly used core algorithms, they report comparisons of carefully optimized GPU and CPU code, with the latter exploiting all of the avenues for on-chip vectorization, effective use of large on-chip caches, and appropriate reorganizations of memory access patterns. They find that CPU code can typically match the runtimes of GPU code to within an order of magnitude, if particular attention is spent optimizing both codes. Thus, we have taken care to ensure that our CPU code, which shares much of the code base with the GPU implementation, is aggressively optimized. In particular, we do exploit on-chip vectorization in our CPU code, through the use of handcoded streaming SIMD extensions 3 (SSE3) instructions for arithmetic on contiguous vectors of complex numbers, and through shared-memory parallelism with OpenMP for exploitation of multi-core architectures. We demonstrate in Sec. V that with such careful optimizations, our runtimes on both CPU and GPU are easily dominated by the Fourier transformation steps that are handled by high-performance fast Fourier transform (FFT) libraries. This dominance is not entirely surprising, since multidimensional FFTs are not trivially parallelizable and are the only component of our calculation that does not scale linearly with system size.

II. THEORETICAL APPROACH

A comprehensive discussion of the theoretical foundations of our approach can be found elsewhere [7]. Here we summarize the most important expressions that underpin our numerical scheme.

We begin by specifying a particle-based model, with the relevant degrees of freedom corresponding to positions of statistical segments of the polymer chains. Interactions between statistical segments are characterized by short-ranged intra-molecular interactions (e.g., Gaussian stretching, backbone stiffness, ...), and short- or long-ranged intermolecular interactions (e.g., excluded-volume interaction, Flory-like contact potentials, electrostatic interactions, ...). We limit the remainder of our discussion, though not necessarily our simulation code, to fully flexible Gaussian chains that interact only through contact potentials. In order to decouple interactions between statistical segments, we introduce auxiliary fluctu-

ating fields through a Hubbard-Stratonovich transformation and integrate out the then independent particle degrees of freedom. The resulting canonical partition function is typically of the form

$$\mathcal{Z}_{C} = \mathcal{Z}_{0} \prod_{j} \int \mathcal{D}\omega_{j} \exp\left(-H\left[\{\omega\}\right]\right), \tag{1}$$

where \mathcal{Z}_0 is some field-independent constant, $\omega_j\left(\vec{x}\right)$ are the set of auxiliary "chemical potential" fields introduced to decouple interactions, $\int \mathcal{D}\omega_i$ denotes a functional integral over such a field, and H is a complex-valued energy functional that contains model-dependent interactions. Other statistical ensembles are readily derived.

The energy functional, H, usually contains both explicit and implicit dependences on the fields. For example, the Edwards model of homopolymers in an implicit solvent[16], which has a single chemical potential field, may be written as

$$H[\omega] = \frac{B}{2} \int d\vec{x} \left[\omega(\vec{x})\right]^2 - C\tilde{V} \ln Q[i\omega], \qquad (2)$$

where B is a measure of the excluded volume interaction, C is the number of polymer chains per unit volume, \tilde{V} is the system volume in units of the free-polymer radius of gyration, R_g , and Q is the normalized partition function discussed below. Similarly, the well-studied case of an incompressible melt of diblock copolymer consisting of connected blocks of incompatible "A" and "B" segments can be written in terms of "pressure" and "exchange" fields as [7, 17]

$$H\left[\omega_{+},\omega_{-}\right] = C \int d\vec{x} \left[\frac{\omega_{-}^{2}}{\chi_{AB}N} - i\omega_{+} \right] - C\tilde{V} \ln Q\left[\omega_{A},\omega_{B}\right],$$
(3)

where χ_{AB} is the Flory contact interaction between statistical segments of "A" and "B", and N is the total number of statistical segments in the copolymer chain. The chemical potential fields ω_A and ω_B are the fields felt by "A" and "B" segments respectively, and they are related to the pressure and exchange fields (ω_+ and ω_-) through the mappings $\omega_A = i\omega_+ - \omega_-$, $\omega_B = i\omega_+ + \omega_-$.

Both of these model Hamiltonian functionals contain implicit non-linear and non-local dependencies on the chemical potential fields through the normalized partition function, Q, which is derived from the statistical ensemble of a single polymer chain interacting with the specified chemical potential field(s). All details of polymer architecture are embedded within the Q functional. While the present discussion is limited to fully flexible and monodisperse linear homopolymer or diblock copolymer chains, the method, and indeed our simulation code, is easily extended to more complex architectures such as symmetric and fully asymmetric multiblock copolymers, branched and star polymer chains, and grafted copolymers, by simply substituting the appropriate form of Q and introducing fields to decouple any extra interactions.

The intensive part of our simulation method is the determination of the normalized partition function, $Q[\{\omega\}]$,

for a fully specified set of chemical potential fields. We write Q in terms of a Feynman-Kac-like propagator, q, as

$$Q\left[\omega\right] = \frac{1}{\tilde{V}} \int d\vec{x} \, q\left(\vec{x}, s = 1; \left[\left\{\omega\right\}\right]\right),\tag{4}$$

where s is the polymer backbone contour variable, which has been normalized by N, the length of the polymer, so that the chain contour length is 1. q (and, for asymmetric chains that are not invariant to reversal of the contour direction, its conjugate q^{\dagger}) is determined from a modified diffusion equation

$$\partial_{s}q\left(\vec{x},s;\left[\omega\right]\right) = \left[\nabla^{2} - \omega\left(\vec{x};s\right)\right]q\left(\vec{x},s;\left[\omega\right]\right). \tag{5}$$

The s dependence of the chemical potential field, ω , is a feature of copolymers that arises from different species segments responding to different fields. The most common initial condition for Eq. 5 is $q(\vec{x}, s = 0) = 1$; $q^{\dagger}(\vec{x}, s = 1) = 1$.

With the expression for Q formalized, we turn our attention to the functional integrals over fields in the canonical partition function, Eq. 1. For many systems that are dense and far from phase transitions, the functional integrals are dominated by saddle-point field configurations

$$\mathcal{Z}_C \approx \mathcal{Z}_0 \exp\left(-H\left[\left\{\omega^\star\right\}\right]\right).$$
 (6)

The self-consistent-field (SCFT) approach then reduces to finding the stationary, saddle-point field configurations, ω^* , for which the negative of the Hamiltonian functional, -H, is real and large. A necessary condition for such a field configuration is for the Hamiltonian to be stationary in the sense that its functional derivative with respect to any of the fields is zero:

$$\left. \frac{\delta H}{\delta \omega} \right|_{\omega^*} = 0. \tag{7}$$

For example, in the case of the incompressible diblock copolymer melt (Eq. 3), the mean-field equations are

$$\frac{\delta H}{\delta \omega_{+}}\Big|_{\omega_{+}^{\star}} = 0 = i \frac{C}{\rho_{0}} \left(\rho_{A}\left(\vec{x}\right) + \rho_{B}\left(\vec{x}\right) - \rho_{0}\right),$$

$$\frac{\delta H}{\delta \omega_{-}}\Big|_{\omega_{+}^{\star}} = 0 = \frac{2C}{\chi_{AB}N} \omega_{-}^{\star}\left(\vec{x}\right) + \frac{C}{\rho_{0}} \left(\rho_{B}\left(\vec{x}\right) - \rho_{A}\left(\vec{x}\right)\right),$$

where ρ_0 is the spatially averaged segment density, and ρ_A and ρ_B are spatially resolved segment densities of "A" and "B" components, which emerge from the functional derivatives of the normalized partition function, Q, with respect to pressure and exchange fields:

$$\rho_{A}\left(\vec{x}\right) = \frac{\rho_{0}}{Q} \int_{0}^{f_{A}} ds \, q\left(\vec{x}, s\right) q^{\dagger}\left(\vec{x}, 1 - s\right),$$

$$\rho_{B}\left(\vec{x}\right) = \frac{\rho_{0}}{Q} \int_{f_{A}}^{1} ds \, q\left(\vec{x}, s\right) q^{\dagger}\left(\vec{x}, 1 - s\right), \tag{8}$$

and f_A is the fraction of the copolymer chain that is composed of "A" segments. The first mean-field equation enforces local incompressibility of the melt, while the second encourages phase separation of the components — which must be balanced against the loss of chain conformational and translational entropy.

Due to the complex nature of the field theory, care must be taken to ensure that the stationary field configurations satisfying the mean-field equations have the correct saddle-point character, in that they correspond to local maxima for "pressure-like" fields that enter the Hamiltonian as $i\omega$, and to local minima for other fields.

In order to search for the mean-field configuration in an efficient and stable way, we use a dynamical relaxation scheme with appropriate Wick rotations applied to pressure-like fields. To move beyond the mean-field approximation (SCFT) and affect full FTS simulations, we stochastically sample field configurations around the saddle-point using the complex Langevin (CL) scheme[18, 19]. This scheme ameliorates the sign problem deriving from the complex "probability distribution" (exp (-H)) that leads to a critical loss of efficiency in Monte Carlo schemes. The numerical aspects of these methods will be detailed in the following section.

III. ALGORITHMS

With a model, and therefore a field-based Hamiltonian, defined, field-theoretic simulations require a two-step iterative approach. The outer loop involves updating field configurations, either in search of a saddle-point configuration (dynamical relaxation), or through stochastic exploration of the functional integrals (complex Langevin). These types of simulation differ only in that the latter contains a stochastic driving term in the equation of motion of the fields:

$$\frac{\partial \omega}{\partial t} = -\lambda \frac{\delta H}{\delta \omega} + \eta \left(\vec{x}, t \right), \tag{9}$$

where it is understood that here the fields, ω , are not Wick rotated, and where the final term is omitted for mean-field SCFT calculations. The stochastic driving, η , is a real, Gaussian noise that is decorrelated in both space and time, and is defined by its first and second moments, which are selected to reproduce the correct time-averaged distribution using the fluctuation-dissipation theorem: $\langle \eta \left(\vec{x}, t \right) \rangle = 0$ and $\langle \eta \left(\vec{x}, t \right) \eta \left(\vec{x}', t' \right) \rangle = 2\lambda \delta \left(\vec{x} - \vec{x}' \right) \delta \left(t - t' \right)$.

In order to solve for the time evolution of the chemical potential fields with discrete time stepping of the equation of motion (Eq. 9), we employ recently developed stable and accurate integration schemes. For SCFT calculations, the most important numerical consideration is a wide stability window for large time steps. Stable numerical schemes admit large time steps and therefore the rapid advancement of the fields to a saddlepoint configuration, while details of the trajectory taken

are less important. For this task, we have found the SIS method introduced by Ceniceros and Fredrickson[20] to be very efficient. In this approach, the linearized response of the density fields appearing in $\delta H/\delta \omega$ are treated semi-implicitly to confer large gains in stability over standard forward-Euler propagation. CL simulations, on the other hand, require accurate discretization schemes for time stepping in order to compute reliable time-averaged equilibrium quantities. Achieving accurate time propagation for simulations in which fluctuations are large $(\eta \sim \delta H/\delta \omega)$ is not trivial. For this task, the recently introduced exponential time differencing (ETD) algorithm[21, 22], which incorporates the linearized force into an integrating factor, has proven to be accurate and efficient. Still, with even the most efficient algorithms, the emphasis on time-step accuracy, and the requirement to collect stochastic averages of operators, necessitates that CL calculations in the strong fluctuation limit usually require one to two orders of magnitude more runtime than SCFT calculations, making fluctuating field-theoretic simulations an ideal candidate for acceleration with GPUs.

To further formalize the discrete field-update algorithms, we discuss in detail only the example of a first-order semi-implicit scheme[23], which reduces to SIS in the limit of zero noise. The final discretized time-stepping expressions in reciprocal space are:

$$\hat{\omega}^{t+\Delta t,\vec{k}} = \hat{\omega}^{t,\vec{k}} - \lambda \Delta t \left[\frac{\delta H \left[\hat{\omega}^t \right]}{\delta \hat{\omega}^{t,\vec{k}}} + L \left(\frac{\delta H \left[\left\{ \hat{\omega}^{t+\Delta t} \right\} \right]}{\delta \hat{\omega}^{t+\Delta t,\vec{k}}} \right) \right] + \lambda \Delta t L \left(\frac{\delta H \left[\left\{ \hat{\omega}^t \right\} \right]}{\delta \hat{\omega}^{t,\vec{k}}} \right) + \mathcal{F} \left(\bar{\eta}^{\vec{x},t} \right), \tag{10}$$

where L implies taking the linear part of the force which, in the weak inhomogeneity limit, is typically of the form

 $\Delta \rho \approx g \star \omega$, where g is a Debye function that depends on the polymer architecture. \mathcal{F} is the discrete Fourier transform, and $\bar{\eta}$ is the discretized Gaussian noise, which has variance $\left\langle \bar{\eta}^{\vec{x},t}\bar{\eta}^{\vec{x}',t'}\right\rangle = 2\lambda\Delta t \delta_{t,t'}\delta_{\vec{x},\vec{x}'}/\Delta V$. Treating the linear part of the force semi-implicitly leads to an effective wavevector-dependent time step:

$$\hat{\omega}^{\vec{k},t+\Delta t} = \hat{\omega}^{\vec{k},t} - \frac{\lambda \Delta t}{1 + \lambda \Delta t \hat{q}^{\vec{k}}} \frac{\delta H\left[\hat{\omega}^t\right]}{\delta \hat{\omega}^{\vec{k},t}} + \hat{\eta}^{\vec{k},t}. \tag{11}$$

Any explicitly linear terms in the force expression are handled fully implicitly in the time-stepping algorithm, which further modifies the latter expression. We note here that field updates are entirely local in reciprocal space, even accounting for the linearization terms, so that the time propagation is insensitive to the choice of simulation boundary conditions for conditions compatible with plane wave and Fourier bases. We also note that the field update equations are order-M (linear scaling with grid dimension, M), local, and trivially parallelizable over the Fourier spatial modes.

Within the inner loop of a field-theoretic simulation, the modified diffusion equation (Eq. 5) for the chain propagators, q, must be solved for the static field configurations so that the normalized partition functions and spatially resolved segment densities are available. For this task, we have found pseudo-spectral[24, 25] methods based on operator splitting to be the most efficient schemes. Specifically, we use an extension to the original pseudo-spectral approach that cancels the lowest order error using Richardson extrapolation, leading to a scheme that is globally fourth-order accurate in the step size of the discretized contour variable, $\Delta s[26]$. The discrete solution for a single contour step may be written

$$q(\vec{x}, s + \Delta s; [\omega]) = -\frac{1}{3} \left[e^{(-\omega(\vec{x})\Delta s/2)} e^{(\nabla^2 \Delta s)} e^{(-\omega(\vec{x})\Delta s/2)} - 4e^{(-\omega(\vec{x})\Delta s/4)} e^{(\nabla^2 \Delta s/2)} e^{(-\omega(\vec{x})\Delta s/2)} e^{(\nabla^2 \Delta s/2)} e^{(-\omega(\vec{x})\Delta s/4)} \right] q(\vec{x}, s; [\omega]) + \mathcal{O}(\Delta s^5),$$
 (12)

where the application of the diffusion operator, $\exp\left(\nabla^2\Delta s/2\right)$, occurs in Fourier space by forward and reverse fast Fourier transform (FFT) operations on the propagator. Since the chemical potential field acts locally in real space, and the diffusion operator acts locally in Fourier space, both operators are diagonal in the relevant representation, which makes evaluation of the exponentiated operators a numerically simple task. As we will show elsewhere [27], this scheme offers the best performance of our available methods, as measured by the wall-clock time taken to reduce the contour discretization error to an arbitrary pre-specified level [28]. Since the modified diffusion equation is semi-local, boundary conditions must be specified. Pseudo-spectral schemes

can be easily developed for Dirichlet, Neumann and periodic boundary conditions by using discrete sine, cosine or Fourier transforms respectively. A Chebyshev-based pseudo-spectral approach is available for more general types of boundary conditions[29].

IV. STRUCTURE OF THE FIELD-THEORETIC SIMULATION CODE

Our polymer field-theory code was written in C++ with strict object-oriented design principles and type templating. Data is private and strictly encapsulated within each class, while an exposed public interface facil-

itates manipulation. This strategy allows a strong separation between the internal representation of any data structures and the operations that can be conducted on that data, which guarantees that the code for running on GPUs, with its inaccessible memory spaces, or another parallel architecture, requires relatively few changes.

Inheritance is employed throughout the code to expose a common interface for objects of classes derived from a common parent, e.g., the chain propagators for homopolymers, diblock copolymers, asymmetric multiblock polymers and other architectures are used identically after their creation. This feature provides a flexible framework for tackling a large body of field-theory problems.

Our class hierarchy can be broadly divided into lowlevel and high-level classes. Within the low-level partition are classes that represent device-dependent functionality, such as an FFTvector container for manipulating all functions of a single spatial variable that are subject to periodic boundary conditions. Through inheritance, these classes are targeted to run on a variety of platforms with highly optimized code for GPUs, and for CPUs exploiting OpenMP (shared memory) and/or MPI (distributed memory) parallelism. The low-level classes also include overloaded arithmetic operators to give a simple programming model for manipulating fundamental objects within the high-level classes. However, for optimal efficiency, we avoid binary operators (*, +, ...), which necessitate creation of temporary objects. Such a requirement imposes a high operational overhead when temporary objects can be tens or hundreds of megabytes in size, and we therefore take care to restructure all steps of our algorithms using only compound assignment operations (*=, +=, ...) and minimal object copies.

The high-level partition of our code includes classes that define the components of various simulation types, including solving for the chain propagator, computing the normalized partition function and segment density, and stepping the discretized equation of motion with various "plug-in" field updater algorithms. Since the code implementing rules of arithmetic are contained entirely within the low-level partition, the code in the high-level partition is ignorant of the details of the simulation platform. Simulations running on a GPU, serial CPU, or parallel CPUs have identical high-level code, as do simulations employing single- or double-precision floating-point arithmetic.

Developing code within the high-level partition can lead to the introduction of inefficient practices. We avoid this problem with careful code design and profiling, ensuring that our code is FFT dominated on all platforms, and providing for a fair comparison between the runtimes for simulations running on GPU or CPU. For example, to achieve maximum throughput in solving the discretized diffusion equation, all exponentiated field operators used in the pseudo-spectral operator-splitting scheme (Eq. 12) are pre-computed when the propagator initial conditions are set. Furthermore, specifically for the diffusion op-

erator, pre-computation may occur just once per simulation provided the set of plane waves does not change (i.e., in the absence of variable-cell methods, which we do not consider in the present work). Similarly, the linear and linearized force coefficients for the field time stepping (Eq. 10) are computed only once per simulation.

A. Serial and Parallel CPU Implementation

Our simulation code is parallelised over plane waves or real-space collocation grid points. For implementing the FTS framework, three distinct parallel patterns appear: Fourier transformations, direct vector operations, and reduction operations.

Fourier transformations, which are required to solve the modified diffusion equation pseudo-spectrally, and to make SIS and ETD field updates local, are handled in CPU-targetted code by the freely available FFTW library[30], which has serial and both SIMD and MIMD parallel execution capabilities. We follow established conventions for data distribution with FFTW. We compiled the FFTW library with SSE extensions, and thoroughly tested the performance of the library with respect to various compiler optimizations for each target platform. For simulations running in parallel, three different strategies are available: shared-memory parallelism with OpenMP[33], distributed-memory parallelism with explicit message passing using MPI, and a combination of the two. With a dual-parallel execution model, it is important to be sure that CPU cores do not become oversubscribed by the launch of more threads than there are available cores.

Direct vector operations, used for example to apply exponentiated operators in the pseudo-spectral scheme, or to time-step fields once "forces" are fully determined, are trivially parallelisable, requiring no thread or process cooperation.

Reduction operations are used throughout our code to perform spatial integrations (e.g., in evaluating the normalized partition function, Eq. 4, or operators such as the energy functional, Eqns. 2 and 3), or for evaluating any type of norm of a field or function. We implement reduction operations within MPI using MPI_Allreduce operations, and within OpenMP using private variables for thread-level block reductions, followed by atomic updates of a shared result variable.

We use version 12 of the Intel C++ compiler wrapped with OpenMPI for compiling our CPU-target code.

B. General-Purpose Computing on Graphics Processing Units

GPU architectures are optimized for high throughput computing rather than peak single-thread performance. They consist of a collection of symmetric multiprocessing units, each of which has a number of thread processors with distinct arithmetic logic units. For example, NVIDIA T20 series has 14 multiprocessors with 32 cores per processor, for a total of 448 cores. GPU cores are relatively lightweight with simple instruction sets, and the hardware lacks many performance aids present in modern CPUs, such as multiple pipelines and large on-chip caches. However, thread support is implemented in hardware, so that thread creation, destruction, switching and synchronization are low-overhead operations.

In principle, code can be written to target simultaneous GPU and CPU execution with load sharing. However, in most cases this would inevitably require explicit data transfer through the PCI-express bus, which imposes a high penalty for simulation codes handling large data sets. For field theoretic simulations, we have yet to find any performance benefit in such load sharing.

While modern GPUs have a large store of shared device-level DRAM (3–6 GB on NVIDIA Tesla T20 series), memory accesses are relatively slow with high latency. This dictates a powerful strategy for achieving high performance: the GPU should be overloaded with threads. Threads that are delayed due to memory latency are switched out by a scheduler in favor of those that are ready to run. The switching overhead is negligible, so in this way the memory latency can be "hidden" by overloading the GPU.

Threads are launched in groups, called blocks, of size determined by code implementation. Efficient thread communication occurs only within blocks by individual threads loading and storing of data in a small reserve of on-chip shared memory. The shared memory is usually very limited, typically less than 64 KB, but accesses are very fast. Hence, in addition to being used for thread cooperation, the shared memory space can be used as a temporary store of data fetched from global device memory, to avoid subsequent repeat reads, and an important aspect of code optimization is the careful use of this limited resource. The blocking of threads imposes an important constraint for translating algorithms into GPU code: the order of block execution is undefined due to dynamic thread scheduling, so that cooperation between threads in different blocks is difficult and inefficient. For best performance and robust code, the computation should not depend on the order in which blocks are executed.

At any given snapshot in time, threads will be running in multiples of the warp size (32), regardless of the block size. Threads that are executing the same instructions concurrently will benefit with improved performance, as will threads that read neighboring memory addresses in device memory. Hence, minimizing thread "divergence", in terms of executed instructions and memory access patterns, yields optimal computational throughput.

The general programming frameworks for GPUs that have recently been developed, CUDA and OpenCL, provide a small set of extensions to existing programming languages. Host (CPU) code is compiled and executed as before, but extensions are included for orchestrating the launch of GPU "kernels" from the host code. With

the release of these frameworks, GPU programming is significantly simplified, and the development of efficient code can be achieved by noting the small set of considerations listed above.

C. CUDA implementation of Field-Theoretic Simulations

Given the design and optimization constraints outlined in the previous section, two crucial design principles emerge. Efficient GPU use requires many threads to hide memory latency, each of which may be created and destroyed for the sole purpose of executing a single arithmetic operation on a single element of data. Furthermore, data transfers between host system memory and GPU device memory should be infrequent. For these reasons, our field-theoretic code is fundamentally designed to permanently store all quantities on the GPU device memory. Transfers of data to host system memory only occur for the infrequent output of instantaneous operator values and density-field snapshots. In addition, where possible, each thread during the execution of GPU kernels handles only a single plane-wave coefficient or realspace collocation sample of a function.

For the parallel patterns discussed in Sec. IV A, we have written efficient CUDA kernels for parallelising the operations over individual spatial samples. The exception is the Fourier transformations, which are handled by an efficient library, cuFFT, included with the CUDA software development kit. Thread computations within this library are by far the dominant part of our simulation runtime.

Complex Langevin calculations require generation of the Gaussian noise data for every field update (see Eq. 10). The normally distributed noise can be generated with thread-wise parallelism on the GPU using the CUDA "CURAND" library. The net result on runtimes is an overall $\sim 10\%$ increase in performance for CL simulations, compared with running the simulation on the GPU but generating the Gaussian noise in serial on the CPU.

Considering the vastly increased, but still limited. global memory size of 3-6 GB of DRAM available on modern GPUs, a brief analysis of the memory costs of an FTS calculation is in order. Taking the example of a diblock copolymer melt that contains only a single distinct forward-chain propagator, we assume 100 contour steps (Δs) are required to achieve well-converged results for Eq. 12. [34] Assuming all spatially dependent functions are resolved with 128 plane waves in each of three spatial dimensions, corresponding to a large calculation, a single function of space represented with 128-bit doubleprecision complex numbers requires 32 MB of storage. Thus, the chain propagator requires $\sim 3\,\mathrm{GB}$ of data. Upon introduction of the conjugate propagator, which is the same size, we already exceed the storage available on the largest GPUs. Each field and exponentiated operator, of which there are relatively few, also requires 32 MB. To save memory, we do not store q and q^{\dagger} separately, but rather the quantity $q(s) q^{\dagger} (1-s)$. This quantity is computed and stored on-the-fly during the diffusion computation, so that the individual forward and conjugate propagators are never required to be stored individually. Provided the propagators are only used to calculate the partition function and the density field, this quantity is all that is required, which allows for a 50% reduction in memory cost. (Note that other properties, such as the osmotic pressure or stress tensor, are more complicated functionals of the chain propagators, and this memorysaving measure cannot be employed when such quantities are required). With this choice, almost all present simulations of interest can fit comfortably into 6 GB of global storage. However, for the rare case that the GPU device memory is exhausted, we have implemented the option to move the quantity $q(s) q^{\dagger} (1-s)$ into host system memory as it is being computed. This saves $\gtrsim 95\%$ of the memory cost of a typical calculation, at the expense of some performance loss.

V. RESULTS AND BENCHMARKING

For our performance testing, we compare code runtimes on late-model CPUs and GPUs deployed in the knot cluster at the California Nanosystems Institute at the University of California, Santa Barbara. The CPUs used in our tests were Intel[®] six-core XeonTM E5650 processors clocked at 2.66 GHz. Each node of the cluster has two such six-core CPUs installed on the motherboard, for a total shared-memory parallel capacity of 12 cores. 115 nodes are connected in parallel using fast Infiniband interconnects (MT26438 from Mellanox Technologies) for a total parallel capacity of 1380 cores.

For the tests conducted purely with MPI-level parallelism, MPI processes can execute concurrently either on cores within the same CPU/node, or on CPU cores located in different nodes. In either case the parallel cooperation proceeds through explicit message passing, regardless of whether the cooperating cores have access to a common shared memory pool. For MPI computations involving more than 12 processes, the simulation inevitably must execute on multiple nodes with message passing through the Infiniband interconnects, but with few processes we find that it is advantageous to run on a single node. This indicates that competition between the MPI processes for memory bandwidth provides less of a overhead than message passing between nodes. In contrast, with OpenMP parallelism execution threads may only cooperate through a shared memory pool (typically 24 gigabytes on knot) and such simulations are therefore limited to 12 cores the knot cluster. Finally, for mixed OpenMP+MPI parallelism, we exploit shared-memory cooperation within a node and explicit message passing for cooperation between nodes. In this case, each node handles two MPI process (one for each multi-core CPU), which are responsible for orchestrating branching and merging of multiple OpenMP threads (up to the maximum of 12 per node).

The GPUs used in our tests were NVIDIA Tesla C2050 boards based on the Fermi architecture with 3GB global DRAM. We turn off the error-correcting code (ECC) feature on the global memory storage of the GPU, leading to faster memory transactions. We observe an overall 10% performance boost with ECC turned off. Unless otherwise stated, all of our timings are for simulations using double-precision arithmetic.

Fig. 1 shows timing data for self-consistent field calculations of the lamellar (LAM) phase of an incompressible melt of diblock copolymer. For this case, the calculations were run either on a single CPU core (serial execution, albeit with some on-core vectorization in the form of SSE instructions) or a single GPU (threaded parallel execution). Panel (a) shows absolute timing data with respect to the total number of plane waves used to represent the field for 1D, 2D and 3D simulations. The GPU timings are clearly significantly shorter than simulations running on a single CPU core for all but the smallest of calculations, which suffer performance penalties due to not being able to overload the GPU with sufficient threads to hide memory latency. The GPU simulations require $\lesssim 1 \text{ sec.}$ for a single field update, even for more than one million plane waves. We also find that the GPU and CPU performance does not depend significantly on the dimensionality of space.

Fig. 1(b) shows the relative speedup of the GPU code over the serially executed CPU code, defined as $T_{\rm CPU1}/T_{\rm GPU}$. The performance gap widens with increasing simulation size, and the peak speedup we observe is greater than 30×. Our largest calculation was a 3D simulation with 128 plane waves per dimension, for a total of 2,097,152 spatial degrees of freedom. Larger simulations are possible, but they become increasingly challenging from the perspective of obtaining accurate timing statistics for single-core serial CPU references due to the long runtimes involved.

To demonstrate that the favorable GPU scaling we observed in the previous tests does not derive from a fortuitous benefit of phases such as LAM with translational invariance in two of the spatial dimensions, we reran benchmarking tests on the gyroid phase of the incompressible diblock copolymer melt[31]. This phase, shown in Fig. 2, has no unrestricted translational invariance and cannot be represented in fewer than three spatial dimensions. The results shown in Fig. 3 expose a similar $> 20 \times$ peak speedup over a single CPU core as found for simulations in the LAM phase. In this case, we also compare to parallel CPU simulations conducted both with shared-memory (OpenMP) parallelism, and with distributed-memory (MPI) parallelism. We note that when all MPI processes are launched on a single shared-memory node when possible, the performance of our MPI implementation is comparable to that of our OpenMP implementation, indicating a low overhead of

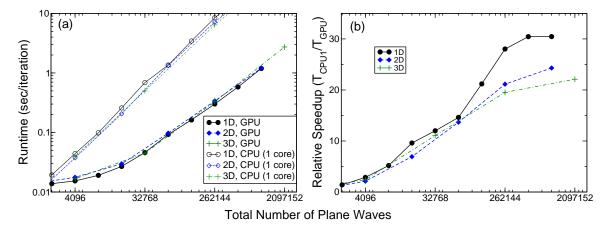


FIG. 1. (Color online) Benchmarking data for SCFT calculation of LAM phase in 1D, 2D, and 3D. In all simulations $f_A = 0.5$ and $\chi_{AB}N = 14.0$ in a cubic cell with side length $10.89\,R_g$, and fields were initially seeded with decorrelated random noise. (a) Absolute timings in seconds per field update (propagator calculation + field stepping). The CPU code is executed in serial on a single CPU core with on-core SSE vectorizations enabled. Our GPU code can perform one full field update in $\sim 1\,\mathrm{sec}$. for even very large basis sets corresponding to 128^3 plane waves. (b) Relative speedup of GPU run over a single CPU core. All timings are averaged over three runs, with each simulation 1000 field updates in length. Lines are a guide to the eye, and are not indicative of runtime or scaling for non-power-two simulation grids. See body text for hardware details.

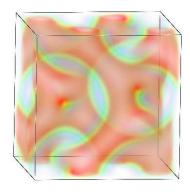


FIG. 2. (Color online) Volumetric plot of the minority-component density of a diblock copolymer melt in the in the gyroid phase. The chosen Flory interaction parameter is, $\chi_{AB}N=14.4$, and minority block fraction is $f_A=0.4$. The simulation domain is of size 8.82 Rg in each dimension. Timings for this simulation are shown in Fig. 3.

explicit message passing in this limit. Presumably a result of the high communications overhead of the transposing steps taken in distributed-memory implementations of multi-dimensional FFTs, we find an MPI performance that saturates at $\sim 10\times$ speedup even for 64 CPUs. The result is that a single GPU outperforms even one hundred CPUs cooperating via MPI (not shown) for our FFT-dominated method.

As discussed in Sec. IVC, for the rare simulations that exceed the GPU global shared memory capacity

we have implemented the option to stage the quantity $q(s) q^{\dagger} (1-s)$ on-the-fly into host memory following each contour step in solving the discretized modified diffusion equation, Eq. 12. Subsequently, the density fields are calculated in serial on a single CPU core through integrations over the contour variable (e.g., Eq. 8). With this option, the memory allocation on the GPU is limited to a small number of individual fields and operators, while the much larger s-dependent propagators are never stored locally. While this option typically saves more than 95% of the memory, depending on the underlying model, it also incurs some performance penalty both due to loss of parallelism on performing the contour integrals to evaluate the density, and from the cost of transferring gigabytes of data to host memory during the diffusion contour stepping. Fig. 4 shows the performance loss from this memory-saving option, which amounts to approximately 50% loss of the peak acceleration obtained from running entirely on a GPU.

Due to the reliance of our simulation code on type templating, switching arithmetic from double-precision (64-bit floating point numbers) to single-precision (32-bit floats) is a simple task. Before the launch of the Fermi architecture, NVIDIA GPUs did not have hardware support for double-precision arithmetic, and even the latest hardware suffers a FLOP throughput reduction of a factor of two when performing double-precision arithmetic. Hence, the ability to run calculations in single precision is desirable both to support older hardware, and to further improve performance. While single-precision arithmetic carries an associated increase in numerical error, which may accumulate during the solution of our nonlinear differential equations, the advanced stable algorithms that we use sufficiently suppresses serious error

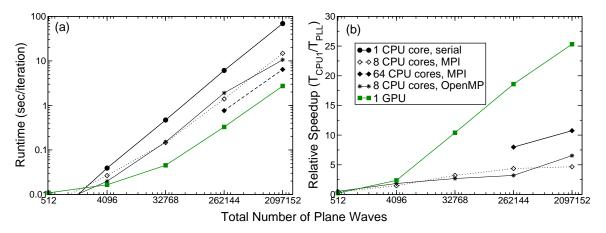


FIG. 3. (Color online) 3D SCFT simulation of the cubic gyroid phase of an incompressible diblock copolymer melt. In all simulations, $f_A = 0.4$, $\chi_{AB}N = 14.4$ and the simulation cell is a cube with side $8.82\,\mathrm{Rg^{-1}}$. (a) Absolute timings in seconds per field iteration (diffusion + field stepping). (b) Relative speedup of GPU and parallel CPU implementations over a single CPU. T_{PLL} refers to the timing on any of the parallel platforms, including GPU. All timings are averaged over three runs, with each simulation 1000 field updates in length. Lines are a guide to the eye, and are not indicative of runtime or scaling for non-power-two simulation grids. See body text for hardware details.

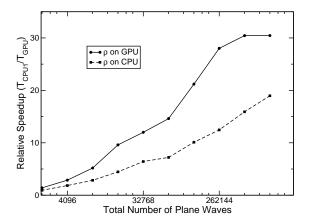


FIG. 4. GPU calculation speedup over a single CPU core for the 1D LAM phase shown in Fig. 1. Comparison of full simulation conducted on the GPU to a calculation in which the density is calculated using the CPU. The latter option significantly saves GPU device memory with some performance loss due to data transfer overhead and loss of parallelism.

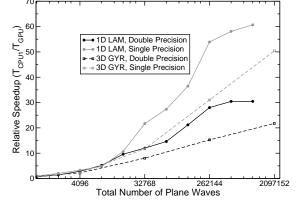


FIG. 5. Relative speedup of GPU calculations conduction with single-precision floating-point arithmetic (32 bits per float) proceed approximately two times faster than those using double precision. The reference timings are single-core serial CPU calculations using double-precision arithmetic. Numerical and model details of the LAM and GYR phase calculations shown here are the same of those used in Figures 1 and 3 respectively.

accumulation and consequent destabilization. The utility of single-precision arithmetic in SCFT simulations is obvious for rapidly evolving to the saddle point solution of the mean-field equations. Further refinement with double-precision processing can be performed if desired once the field iteration has converged in single precision. The runtime speedup for LAM and GYR phases using single-precision arithmetic on a Tesla C2050 GPU are shown in Fig. 5, with the reference runtime being the double-precision timings for serial CPU execution. We note that the CPU-only execution is not significantly accelerated when running with single-precision arithmetic,

despite the use of SSE3 instructions.

Fig. 6 shows a comparison of serial, MPI and GPU runs of a complex Langevin simulation of the cubic gyroid phase for relatively strong field fluctuations (determined[12] for the model of interest by the chain-density parameter C=50). For this case, we plot the dynamical trace of the real part of the Hamiltonian operator. Once equilibration of the CL such trajectories has been achieved, time averages correspond to weighted averages over field configurations, and therefore to expectation values of the averaged operator. Note that

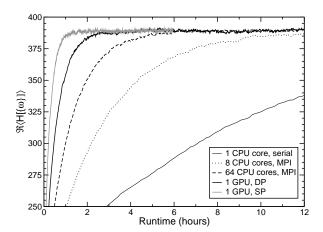


FIG. 6. CL dynamical trajectory of $\Re \langle H \rangle$ plotted against wall-clock runtime for the simulation of a single cubic unit cell of the gyroid phase of an incompressible diblock copolymer melt. The simulation parameters are the same as for the mean-field calculations of the same phase shown in Fig. 3. For this example, we choose to represent fields with a grid of 64^3 plane waves. The relative strength of fluctuations is determined by C, which we set to 50 for this simulation. Operator values were saved after every 100 field updates. Single-precision (SP) GPU calculations progress approximately two times faster than double precision (DP) equivalents.

while the average of the Hamiltonian operator, $\langle H \rangle$, is loosely linked to the Helmholtz free energy[32], these quantities are not equal because $\langle H \rangle$ does not include all entropic contributions from field fluctuations. However, this quantity remains a useful measure of equilibration of the CL trajectory. Achieving fast equilibration of CL trajectories for large 3D simulations is a major challenge, and one that is only partially resolved by improved algorithms such as ETD. Fig. 6 demonstrates that the 20–30× performance gain provided by running on GPUs has a significant impact on the our ability to quickly move through the warmup stage of our simulations, with warmup achieved more than two times faster than 64 MPI processes running on 64 CPU cores. Singleprecision arithmetic can be used to further accelerate the warmup process by an additional factor of two. In the example shown, the operator averages in single- and doubleprecision match to with statistical error, though even if this were not the case, the equilibriated simulation could be continued accurately by switching to double precision after the warmup stage. Note that the simulation cell used in this example is the smallest possible for the cubic gyroid phase, and fully capturing the effects of spatially decorrelated fluctuations may require larger simulation cells, which can require days to reach equilibrium with traditional MPI codes.

Finally, we analyze the flat profile of serial single-core CPU and GPU runtimes shown in Fig. 7(a) and (b) respectively for the gyroid calculations presented in Fig. 3. The profile data demonstrates that the GPU runtime

is dominated by fast Fourier transformation operations, with approximately 70% of runtime consumed by this single activity. The remaining largest consumers of runtime are element-by-element products of field data for complex-complex multiplies (Z*Z) or complex-real multiplies (Z * D). These three operations collectively account for > 90% of runtime on all simulation sizes. The latter two, involving multiplies within CUDA kernels, are strongly bandwidth limited because multiple read/write operations are required for each arithmetic operation. We note that the design strategy of restricting all data to the GPU device memory, and not utilizing the host storage, results in less than 5% of runtime being spent on CPU code and memory copies. We find similar profile data for our CPU-executed code, with the exception that FFT costs reduce to only $\sim 50\%$ for the smallest of system sizes.

VI. CONCLUSIONS

We have demonstrated that field-theoretic simulations running on a recent model graphics processing unit can progress up to sixty times faster than those running in serial on a single core of a recent model CPU. This enhanced performance was observed in simulations conducted in the mean-field (SCFT) limiting case, as well as in complex Langevin simulations of the fully fluctuating field theory. Due to the intensive communications overhead associated with fast Fourier transforms, the same code running on CPUs in parallel, either with shared or distributed memory strategies, saturates with approximately ten times speedup over a serial calculation. Hence, a single GPU currently provides the highest throughput capacity for difficult field-theory problems, even when compared to the largest CPU-based clusters. The performance gains that we observe make fully fluctuating, large-scale 3D simulations of complex phases much more tractable. Since GPU technology is evolving rapidly, and compute throughput is increasing significantly with each generation, we anticipate that future hardware developments or enhancements to the CUDA numerical libraries will provide further significant "dropin" gains in performance with little or no extra code development.

While our peak GPU performance is very favorable, we note that small calculations do not benefit from running on a GPU. In such cases, it is not possible to provide sufficient threads to hide memory latency. We find the break-even point to be somewhere between 512 and 2048 total plane waves, which is a smaller basis size than is required for almost any problem of interest involving large simulation cells.

Strategies for further improvements in performance could include sharing the computation load between CPU and GPU, identifying strategies for exploitation of asynchronous GPU kernels, and adding additional levels of parallelism so that calculations can run simultaneously

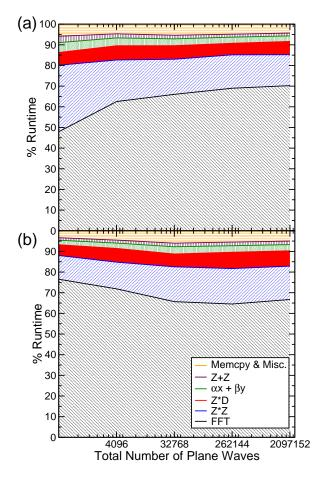


FIG. 7. (Color Online) Flat profiles showing the breakdown of serial single-core CPU (panel 'a') and GPU (panel 'b') runtimes for the different activities performed during an SCFT simulation of the gyroid phase, for which absolute timings were reported Fig. 3. The activities are: Fast Fourier transformations ("FFT"); complex-complex vector multiplies, used in field operator application ("Z*Z"); complex-real vector multiplies, used in application of the Laplacian operator in reciprocal space ("Z*D"); the sum of two scaled vectors, used in Richardson extrapolation of the operator-split diffusion equation (" $\alpha x + \beta y$ "); and summation of two complex vectors, used in contour integration to obtain species density fields and in evolving the field equation of motion ("Z*Z"). The remaining runtime is consumed by memory copies and miscellaneous CPU-code execution.

on multiple GPUs. However, due to slow memory transfers and high communications overhead, it is unclear whether these strategies would provide significant further gains in performance.

ACKNOWLEDGMENTS

KTD was supported by the National Science Foundation SOLAR program (CHE-1035292) and GHF received support from NSF award DMR-0904499. This work was partially supported by the MRSEC Program of the National Science Foundation under Award No. DMR 1121053 and made use of the California Nanosystems Institute Computing Facility with resources provided by NSF award CNS-0960316. We thank Paul Weakliem of the CNSI Computing Facility for hardware support and fruitful discussions.

^[1] K. P. Esler, J. Kim, and D. M. Ceperley, Computing in Science and Engineering (2011), in press.

^[2] A. Corrigan, F. Camelli, R. Löhner, and J. Wallin, in 19th AIAA Computational Fluid Dynamics Conference (2009), AIAA 2009-4001.

^[3] D. Göddeke, S. H. Buijssen, H. Wobker, and S. Turek, in High Performance Computing & Simulation 2009, edited by W. W. Smari and J. P. McIntire (2009), pp. 12–21.

^[4] J. A. Anderson, C. D. Lorenz, and A. Travesset, J. Comp. Phys. 227, 5342 (2008).

^[5] A. Balevic, L. Rockstroh, A. Tausendfreund, S. Patzelt, G. Goch, and S. Simon, in *Proceedings of the 2008 11th IEEE International Conference on Computational Science and Engineering* (IEEE Computer Society, Washington, DC, USA, 2008), pp. 327–334.

^[6] A. Klöckner, T. Warburton, J. Bridge, and J. S. Hesthaven, J. Comput. Phys. 228, 7863 (2009).

^[7] G. H. Fredrickson, *The Equilibrium Theory of Inhomogeneous Polymers* (Oxford University Press, 2006).

^[8] K. Freed, Renormalization Group Theory of Macro-

- molecules (Wiley, New York, 1987).
- [9] F. Schmid, J. Phys.: Cond. Matt. 10, 8105 (1998).
- [10] M. Matsen, J. Phys.: Cond. Matt. 14, R21 (2002).
- [11] G. H. Fredrickson, V. Ganesan, and F. Drolet, Macromolecules 35, 16 (2002).
- [12] V. Ganesan and G. H. Fredrickson, Europhys. Lett. 55, 814 (2001).
- [13] J. Gao, W. Song, P. Tang, and Y. Yang, Soft Matter 7, 5208 (2011).
- [14] I. Wright and R. A. Wickham, J. Phys.: Conference Series 256, 012008 (2010).
- [15] V. W. Lee, C. Kim, J. Chhugani, M. Deisher, D. Kim, A. D. Nguyen, N. Satish, M. Smelyanskiy, S. Chennupaty, P. Hammarlund, et al., SIGARCH Comput. Archit. News 38, 451 (2010).
- [16] S. F. Edwards, Proc. Phys. Soc. 85, 613 (1965).
- [17] M. Matsen and M. Schick, Phys. Rev. Lett. 72, 2660 (1994).
- [18] J. R. Klauder, J. Phys. A. 16, L317 (1983).
- [19] G. Parisi, Phys. Lett. B **131**, 393 (1983).
- [20] H. D. Ceniceros and G. H. Fredrickson, Multiscale Model. Simul. 2, 452 (2004).
- [21] M. C. Villet and G. H. Fredrickson, J. Chem. Phys. 132, 034109 (2010), ISSN 1089-7690.
- [22] M. C. Villet, C. J. García-Cervera, and G. H. Fredrickson (2012), unpublished.
- [23] E. M. Lennon, G. O. Mohler, H. D. Ceniceros, C. J. García-Cervera, and G. H. Fredrickson, Multiscale

- Model. Simul. 6, 1347 (2008).
- [24] K. O. Rasmussen and G. Kalosakas, J. Polym. Sci. Polym. Phys. 40, 1777 (2002).
- [25] G. Tzeremes, K. O. Rasmussen, T. Lookman, and A. Sax-ena, Phys. Rev. E 65, 041806 (2002).
- [26] A. Ranjan, J. Qin, and D. C. Morse, Macromolecules 36, 8184 (2003).
- [27] D. Audus, K. T. Delaney, and G. H. Fredrickson (2011), unpublished.
- [28] P. Stasiak and M. Matsen, Eur. Phys. J. E 34, 110 (2011).
- [29] S.-M. Hur, C. J. García-Cervera, and G. H. Fredrickson, Submitted to Macromolecules (2011).
- [30] M. Frigo and S. G. Johnson, Proceedings of the IEEE 93, 216231 (2005).
- [31] E. W. Cochran, C. J. García-Cervera, and G. H. Fredrickson, Macromolecules 39, 2449 (2006), erratum: p. 4264.
- [32] E. M. Lennon, K. Katsov, and G. H. Fredrickson, Phys. Rev. Lett. 101, 138302 (2008).
- [33] We note that pthreads are also supported in FFTW, but we restrict our benchmarking reports to OpenMP because the non-FFT components of our simulation code are parallelized with OpenMP.
- [34] The specific number of contour samples required will depend on the roughness of the field. SCFT calculations with a high $\chi_{AB}N$ parameter, and CL calculations in general, usually require increased contour resolution.