The Third Open Answer Set Programming Competition

FRANCESCO CALIMERI, GIOVAMBATTISTA IANNI, FRANCESCO RICCA

Dipartimento di Matematica

Università della Calabria, Italy (e-mail: {calimeri,ianni,ricca}@mat.unical.it)

submitted 24 August 2011; revised 12 January 2012; accepted 4 June 2012

Abstract

Answer Set Programming (ASP) is a well-established paradigm of declarative programming in close relationship with other declarative formalisms such as SAT Modulo Theories, Constraint Handling Rules, FO(.), PDDL and many others. Since its first informal editions, ASP systems have been compared in the now well-established ASP Competition. The Third (Open) ASP Competition, as the sequel to the ASP Competitions Series held at the University of Potsdam in Germany (2006-2007) and at the University of Leuven in Belgium in 2009, took place at the University of Calabria (Italy) in the first half of 2011. Participants competed on a pre-selected collection of benchmark problems, taken from a variety of domains as well as real world applications.

The Competition ran on two tracks: the Model and Solve (M&S) Track, based on an open problem encoding, and open language, and open to any kind of system based on a declarative specification paradigm; and the System Track, run on the basis of fixed, public problem encodings, written in a standard ASP language. This paper discusses the format of the Competition and the rationale behind it, then reports the results for both tracks. Comparison with the second ASP competition and state-of-the-art solutions for some of the benchmark domains is eventually discussed.

KEYWORDS: Answer Set Programming, Logic Programming, Declarative languages, Artificial Intelligence Competitions

1 Introduction

Answer Set Programming (ASP) is a declarative approach to computer programming stemming roots in the area of nonmonotonic reasoning and logic programming (Gelfond and Lifschitz 1991; Niemelä 1999; Marek and Truszczyński 1999). The main advantage of ASP¹ is its high declarative nature combined with a relatively high expressive power (Dantsin et al. 2001). After some pioneering work (Bell et al. 1994; Subrahmanian et al. 1995), nowadays there are a number of systems that support ASP and its variants (Anger et al. 2005; Dal Palù et al. 2009; Gebser et al. 2007; Janhunen and Niemelä 2004; Lefèvre and Nicolas 2009b; Leone et al. 2006; Lierler and Maratea 2004; Lin and Zhao 2004; Simons et al. 2002). The availability of some efficient systems

¹ For introductory material on ASP, the reader might refer to (Baral 2003; Eiter et al. 2009).

make ASP a powerful tool for developing advanced applications in several fields, ranging from Artificial Intelligence (Balduccini et al. 2001; Baral and Gelfond 2000; Baral and Uyan 2001; Friedrich and Ivanchenko 2008; Franconi et al. 2001; Nogueira et al. 2001; Wasp 2003) to Information Integration (Leone et al. 2005; Marileo and Bertossi 2010), Knowledge Management (Baral 2003; Bardadym 1996; Grasso et al. 2009), Bioinformatics (Palopoli et al. 2005; Dovier 2011; Gebser et al. 2011), and has stimulated some interest also in industry (Grasso et al. 2010; Ricca et al. 2010).

ASP systems are evaluated in the now well-established ASP Competitions, that started with two informal trials at ASP Dagstuhl meetings in 2002 and 2005. The present competition, held at the University of Calabria (Italy), is the third official edition, since the rules of the contest were formalized and implemented in the first two "official" ASP Competitions (Gebser et al. 2007; Denecker et al. 2009). Besides comparing ASP systems with each other, one of the goals of the competition is to benchmark similar systems and declarative paradigms close in spirit to ASP. To this end, the Third ASP Competition featured two tracks: the Model and Solve Competition Track (M&S Track from now on), based on an open problem encoding, open language basis, and open to any system based on a declarative specification paradigm; and the System Competition Track, based on a fixed problem encodings, written in a standard ASP language. The M&S Competition Track essentially follows the direction of the previous ASP Competition; the System Competition Track (System Track from now on) was conceived in order to compare participant systems on the basis of fixed input language and fixed conditions.

A preliminary work reporting results of the System Track appeared in Calimeri et al. 2011b; this paper extends that work in the following respects:

- detailed results of the System Track, which now include non-participant systems such as parallel solvers and some latecomers.
- description of the problem categories, including those appearing in the M&S Track only;
- discussion of the rationale and the rules of the M&S Track, presentation of competitors and results of the Track;
- a number of comparisons; namely, we show:
 - how the winner of the Second ASP Competition performed on this edition's benchmarks;
 - whenever applicable, how participants to this edition performed on the former Competition benchmarks;
 - for systems to which this is applicable, whether and how performance changed when switching from the System Track settings to the more liberal settings of the M&S competition;
 - for a selection of benchmarks, how the participants performed against some known state-of-the-art solutions; these ranged from specialized algorithms/systems to tailored ad-hoc solutions based on constraint programming and/or SAT.

The remainder of the paper is structured as follows: in Section 2 we discuss the

Competition rationale, the subsequent format and regulations for both Tracks, and we briefly overview the standard language adopted in the System Track; Section 3 illustrates the classes of declarative languages participating in the M&S Track and the classes of evaluation techniques adopted (particularly focusing on the System Track), and presents the participants in the Competition; in Section 4 we illustrate the scoring criteria, the benchmark suite and other competition settings; Section 5 reports and discusses the actual results of the Competition; in Section 6 we report details about comparisons of participants with a number of yardstick problem solutions and/or systems; conclusions are eventually drawn in Section 7. An electronic appendix details the above whenever appropriate.

2 Competition Format

In this Section we describe the Competition format for the System and M&S Track, thoroughly discussing motivations and purposes that led to the choices made: the two tracks differ in regulations and design principles. It must be observed that the System Track resembles competitions of neighboring communities in spirit, and is indeed played on a fixed input language, with fixed input problem specifications. However, both tracks introduce specific aspects related to the ASP philosophy. As a main difference, note that competitions close to the ASP community (e.g. SAT, CASC, IPC) are run on a set of couples (i, S), for i an input instance and Sa participant solver. Instead, the ASP competition has problem specifications as a further variable. ASP Competitions can be seen as played on a set of triples (i, p, S): here, i is an input instance, p a problem specification, and S a solver. Depending on track regulations, i, p and S are subject to specific constraints.

System Track Format. The regulations of the System Track were conceived taking into account two main guidelines. As a first remark, it must be observed that ASP is still missing a *standard* high-level input language, in contrast with other similar declarative paradigms.² It was thus important to play on the grounds of a common language, despite restriction to commonly acknowledged constructs only. As a second guideline, it has been taken into account that the outcome of the System Track should give a fairly objective measure of what one can expect when switching from one system to another, while keeping all other conditions fixed, such as the problem encoding and solver settings. In accordance with the above, the System Track was held on the basis of the following rules.

- 1. The Track was open to systems able to parse input written in a fixed language format, called ASP-Core;
- 2. For each benchmark problem, the organizers chose a fixed ASP-Core specification: each system had to use this specification compulsorily for solving the problem at hand;

² These range from the Satisfiability Modulo Theories SMT-LIB format (smt-lib-web 2011), the Planning Domain Definition Language (PDDL) (Gerevini and Long 2005), the TPTP format used in the CASC Automated Theorem Proving System Competitions (CADE-ATP 2011), to the Constraint Handling Rules (CHR) family (CHR 2004).

F. Calimeri, G. Ianni and F. Ricca

3. Syntactic special-purpose solving techniques, e.g. recognizing a problem from file names, predicates name etc., were forbidden.

The detailed rules and the definition of "syntactic technique" are reported in Appendix B.

The language ASP-Core. ASP-Core is a rule-based language its syntax stemming from plain Datalog and Prolog: it is a conservative extension to the nonground case of the *Core* language adopted in the First ASP Competition; it complies with the core language draft specified at LPNMR 2004 (ASP-Draft 2004), and refers to the language specified in the seminal paper (Gelfond and Lifschitz 1991). Its reduced set of constructs is nowadays common for ASP parsers and can be supported by any existing system with very minor implementation effort.³ ASP-Core features disjunction in the rule heads, both strong and negation-as-failure (NAF) negation in rule bodies, as well as nonground rules. A detailed overview of ASP-Core is reported in Appendix A; the full ASP-Core language specification can be found in (Calimeri et al. 2011a).

Model and Solve Track Format. The regulations of the M&S Track take into account the experience coming from the previous ASP Competitions. As driving principles in the design of the M&S Track regulations we can list: encouraging the development of new expressive declarative constructs and/or new modeling paradigms; fostering the exchange of ideas between communities in close relationships with ASP; and, stimulating the development of new ad-hoc solving methods, and refined problem specifications and heuristics, on a per benchmark domain basis. In the light of the above, the M&S Track was held under the following rules:

- 1. the competition organizers made a set of problem specifications public, together with a set of test instances, these latter expressed in a common instance input format;
- 2. for each problem, teams were allowed to submit a specific solution bundle, based on a solver (or a combination of solvers) of choice, and a problem encoding;
- 3. any submitted solution bundle was required to be mainly based on a declarative specification language.

3 Participants

In this section we present the participants in the competition, categorized by the adopted modeling paradigms and their evaluation techniques.

4

³ During competition activities, we also developed a larger language proposal, called ASP-RfC (Request for Comments), including aggregates and other widely used, but not yet standardized, language features.

3.1 System Track

The participants in the System Track were only ASP-Based systems. The traditional approach to ASP program evaluation follows an instance processing work-flow composed of a grounding module, generating a propositional theory, coupled with a subsequent propositional solver module. There have been other attempts deviating from this customary approach (Dal Palù et al. 2009; Lefèvre and Nicolas 2009a; Lefèvre and Nicolas 2009b); nonetheless all the participants adopted the canonical "ground & solve" strategy. In order to deal with nonvariable-free programs, all solvers eventually relied on the grounder **Gringo** (Gebser et al. 2007). In detail, the System Track had eleven official participants and five noncompeting systems. These can be classified according to the employed evaluation strategy as follows:

Native ASP: featuring custom propositional search techniques that are based on backtracking algorithms tailored for dealing with logic programs. To this class belong: clasp (Gebser et al. 2009), claspD (Drescher et al. 2008), claspfolio (Gebser et al. 2011), Aclasp (Aclasp 2011), SMODELS (Simons et al. 2002), IDP (Wittocx et al. 2008), and the non-competing clasp-mt (Ellguth et al. 2009). clasp features techniques from the area of boolean constraint solving, and its primary algorithm relies on conflict-driven nogood learning. claspD is an extension of clasp that is able to solve unrestricted disjunctive logic programs, while claspfolio exploits machine-learning techniques in order to choose the best-suited configuration of clasp to process the given input program; Aclasp (non-participant system) is a variant of clasp employing a different restart strategy; clasp-mt is a multi-threaded version of clasp. IDP is a finite model generator for extended first-order logic theories. Finally, SMODELS, one of the first robust ASP systems that have been made available to the community, was included in the competition for comparison purposes, given its historical importance.

SAT-Based: employing translation techniques –e.g., completion (Fages 1994), loop formulas (Lee and Lifschitz 2003; Lin and Zhao 2004), nonclausal constraints (Lierler 2008)– to enforce correspondence between answer sets and satisfying assignments of SAT formulas so that state-of-the-art SAT solvers can be used for computing answer sets. To this class belong: CMODELS (Lierler and Maratea 2004), SUP (Lierler 2008) and three variants of LP2SAT (Janhunen 2006): (LP2GMINISAT, LP2LMINISAT and LP2MINISAT). In detail, CMODELS can handle disjunctive logic programs and exploits a SAT solver as a search engine for enumerating models, and also verifying model minimality whenever needed; SUP makes use of nonclausal constraints, and can be seen as a combination of the computational ideas behind CMODELS and SMODELS; the LP2SAT family of solvers, where the trailing g and l account for the presence of variants of the basic strategy, employed MINISAT (Eén and Sörensson 2003).

Difference Logic-based: exploiting a translation (Janhunen et al. 2009) from ASP propositional programs to Difference Logic (DL) theories (Nieuwenhuis and Oliveras 2005) to perform the computation of answer sets via Satisfiability Modulo Theories (Nieuwenhuis et al. 2006)

solvers. To this class belongs LP2DIFFZ3 and its three non-competing variants, namely: LP2DIFFGZ3, LP2DIFFLZ3, and LP2DIFFLGZ3. The LP2DIFF solver family (Janhunen et al. 2009) translates ground ASP programs into the QF_IDL dialect (difference logic over integers) of the SMT library (smt-lib-web 2011); the trailing g, l and lg letters account for different variants of the basic translation technique. The LP2DIFF family had Z3 (de Moura and Bjørner 2008), as underlying SMT solver.

3.2 M&S Track

The M&S Competition Track was held on an open problem encoding, open language basis. Thus participants adopted several different declarative paradigms, which roughly belong to the following families of languages: *ASP-based*, adopting ASP (Gelfond and Lifschitz 1991) (and variants) as modeling language; *FO(.)based*, employing FO(ID) (Denecker and Ternovska 2008); *CLP-based*, using logic programming as declarative middle-ware language for reasoning on constraint satisfaction problems (Jaffar and Lassez 1987); and, *Planning-based*, adopting PDDL (Planning Domain Definition Language) as modeling language (PDDL 3.1 2008), respectively. In detail, six teams participated to the M&S Track:

Potassco: The Potassco team from the University of Potsdam, Germany (Gebser et al. 2007) submitted a heterogenous ASP-based solution bundle. Depending on the benchmark problem, Potassco employed Gringo (Gebser et al. 2007) coupled with either clasp (Gebser et al. 2009) or claspD (Drescher et al. 2008), and Clingcon, which is an answer set solver for constraint logic programs, built upon the Clingo system and the CSP solver Gecode (GECODE 2011), embedding and extending Gringo for grounding.

Aclasp: The team exploited the same ASP-based solutions provided by the Potassco team, and participated only in a number of selected problem domains. The solver of choice was Aclasp (Aclasp 2011), a modified version of clasp that features a different restart-strategy, depending on the average decision-level on which conflicts occurred. The grounder of choice was Gringo.

IDP: The IDP (Wittocx et al. 2008) team, from the Knowledge Representation and Reasoning (KRR) research group of K.U.Leuven, Belgium, proposed FO(.)-based solutions. In particular, problem solutions were formulated in the FO(.) input language, and the problem instances were solved by MINISATID (Mariën et al. 2008) on top of the the grounder GIDL (Wittocx et al. 2008). A preprocessing script was used to rewrite ASP instances into FO(.) structures.

EZCSP: EZCSP is an Eastman Kodak Company and University of Kentucky joint team. The team is interested in evaluating and comparing ASP and hybrid languages on challenging industrial-sized domains. EZCSP (Balduccini 2009c) is also the name of both the CLP-based modeling language, featuring a lightweight integration between ASP and Constraint Programming (CP), and the solver employed

by this team. The EZCSP system supports the free combination of different ASP and CP solvers which can be selected as sub-solvers, according to the features of the target domain. In particular, the team exploited the following ASP solvers depending on the benchmark at hand: clasp, iClingo and ASPM (Balduccini 2009a). Moreover, in cases where CP constraints were used, the team selected B-Prolog as solver.

BPSolver: This team adopted a CLP-based modeling language and exploited the B-Prolog system (Zhou 2011) for implementing solutions. BPSolver employed either pure Prolog, tabling techniques (Chen and Warren 1996), or CLP(FD) (Hentenryck 1989) depending on the problem at hand. In particular, apart from a few problems that required only plain Prolog, all the provided solutions were based on either CLP(FD) or tabling.

Fast Downward: This is an international multiple research institutions joint team that proposed some planning-based solutions. Benchmark domains were statically modeled as planning domains, and problem instances were automatically translated from ASP to PDDL. The submitted solutions were based on Fast Downward (Helmert 2006), a planning system developed in the automated planning community. The team restricted its participation to benchmarks that could be easily seen as planning problems and exploited a number of different configurations/heuristics of Fast Downward.

4 Competition Settings

We now briefly describe the scoring methodology of choice, the selected benchmarks and other practical settings in what the competition was run. A detailed description of general settings, the scoring criteria and the selected benchmark suite can be respectively found in Appendices B, C and D.

Scoring System. The scoring framework is a refinement of the one adopted in the first and second ASP Competitions. In these former editions, scoring rules were mainly based on a weighted sum of the number of instances solved within a given time-bound; in this edition, the scoring framework has been extended by awarding additional points to systems performing well in terms of evaluation time. For search and query problems, each system on benchmark problem P was awarded the score $S(P) = S_{solve}(P) + S_{time}(P)$. S_{solve} and S_{time} could range from 0 to 50 each: while S_{solve} is linearly dependent on the number of instances solved in the allotted time, S_{time} contains a logarithmic dependence on participants' running times, thus making less significant time differences in the same order of magnitude. As for optimization problems, the S_{solve} quota was replaced with a scoring formula taking into account also the solution quality, in particular, the closer to the optimal cost, the better exponentially.

Benchmark suite. There were a total of 35 selected benchmark domains, mainly classified according to the computational complexity of the related problem, in *Polynomial*, *NP*, and *Beyond-NP* ones, where this latter category was split into Σ_2^P and *Optimization*. The benchmark suite included planning domains, temporal and spatial scheduling problems, combinatory puzzles, a few graph problems, and a number of applicative domains taken from the database, information extraction and molecular biology field. According to their type, problems were also classified into *Search*, *Query* and *Optimization* ones.

Software and Hardware Settings. The Competition took place on servers featuring a 4-core Intel Xeon CPU X3430 running at 2.4 Ghz, with 4 GiB of physical RAM. All the systems where benchmarked with just one out of four processors enabled, with the exception of the parallel solver clasp-mt, and were allowed to use up to 3 GiB of user memory. The allowed execution time for each problem's instance was set at 600 seconds.

5 Results and Discussion

The final competition results are reported in Figures 1 and 2, for System and M&S Track, respectively. The detailed results for each considered benchmark problem, and cactus plots detailing the number of instances solved and the corresponding time, on a per participant basis, are reported in Appendix F (note that timed out instances are not drawn). Full competition figures, detailed on a per instance basis, together with executable packages and declarative specifications submitted by participants, are available on the competition web site (Calimeri et al. 2010).

5.1 System Track Results

Polynomial Problems. Grounding modules are mainly assessed while dealing with problems from this category, with the notable exception of two problems, for which, although known to be solvable in polynomial time, we chose their natural declarative encoding, making use of disjunction. In the case of these last two problems, the "combined" ability of grounder and propositional solver modules was tested. The aim was to measure whether, and to what extent, a participant system could be able to converge on a polynomial evaluation strategy when fed with such a natural encoding. All the participant systems employed Gringo (v.3.0.3) as the grounding module: however, we noticed some systematic performance differences, owing to the different command line options fed to Gringo by participants. The winner of the category is clasp, with 213 points, as shown in Figure 1. Interestingly, Figure 5(a) of Appendix F shows a sharp difference between a group of easy and hard instances: notably, these latter enforced a bigger memory footprint when evaluated; indeed, it is worth mentioning that the main cause of failure in this category was out of memory, rather than time-out. Instances were in fact relatively large, usually.

NP Problems. The results of this category show how claspfolio (609 points) slightly outperformed clasp and IDP (597 points), these latter having a slightly better time score (227 versus 224 of claspfolio).

Beyond-NP Problems. Only the two systems claspD and CMODELS were able to deal with the two problems in this category, with claspD solving and gaining points on both problems, and CMODELS behaving well on MINIMALDIAGNOSIS only.

Overall Results. Figure 1 shows claspD as the overall winner, with 861 points: 560 points were awarded for the instance score, corresponding to a total of 112 instances solved out of 200. claspfolio and clasp follow with a respective grandtotal of 818 and 810. It is worth noting that claspD is the only system, together with CMODELS, capable of dealing with the two Beyond-NP problems included in the benchmark suite, this giving to claspD a clear advantage in terms of score.

Non-competing Systems. After the official competition run, we additionally ran five non-competing systems, including: the parallel system clasp-mt, and a number of solvers which did not meet the final official deadline. We included here also those systems in order to give a wider picture of the state of the art in ASP solving.

Noncompeting systems are reported in italics in Figure 1, and their behavior is plotted in Figures 5-8 of Appendix F, with the winner of the System Track used as a yardstick. Note that noncompeting executables were mostly variants of the executables presented by the Potassco and the Aalto teams. None of them performed clearly better than the "official" participating versions. The best sequential non-competing system was Aclasp, with a score of 780 points, which would have reached the fifth absolute position in the final classification, see Figure 1.

A special mention goes to the parallel system clasp-mt, the only system that ran on a machine with four CPUs enabled. clasp-mt is a comparatively young system and (although it was disqualified from some domains⁴) it is clearly the best performer in NP totalizing 629 points in this category corresponding to 29 points more than the best sequential system (claspfolio).

This result confirms the importance of investing in parallel solving techniques for exploiting the nowadays-diffused parallel hardware.

5.2 M&S Track Results

Polynomial Problems. The winner in the category (see Figure 2) is the Potassco team. It is worth mentioning that the runner-up BPsolver, which for this category presented solutions based on predicate tabling, was the absolute winner in three out of the seven problem domains. This suggests that top-down evaluation techniques might pay off, especially for polynomial problems.

 $^{^4}$ The overall score for a problem P is set to zero if the system produces an incorrect answer for some instance P. See Appendix C for more details.

NP Problems. The category shows the Potassco team as winner with 1463 points, closely followed by EZCSP (1406 points), which was notably the best performing team on REVERSEFOLDING and PACKING. Also, BPsolver was by far the fastest system in six domains out of nineteen, although its performance was fluctuating (e.g. in SOLITAIRE and GRAPHCOLOURING) and it was disqualified in a couple of domains.⁵ The very good performance of IDP on GRAPHCOLOURING is also worth mentioning.

Beyond-NP Problems. Only two teams submitted solutions for the two problems in this category, with the Potassco team being the clear winner in both domains.

Optimization Problems. In this category the two clasp-based solution bundles (Potassco and Aclasp) outperformed the rest of participants, with IDP being the first nonclasp-based system in the category. As in the NP category, BPsolver was the best team in a couple of domains.

Overall Results. Figure 2 shows the Potassco solution bundle as the clear winner of the M&S Track (see Figure F 2). The results detailed per benchmark (see Appendix F, Figure F 4) show that all the teams were best performers in one ore more domains with very encouraging results.

A special remark must be made concerning the *fastdownward* team, coming from the planning community. It competed in only a few number of domains, mostly corresponding to planning problems, totalizing 433 points. Given the small number of problems which *fastdownward* participated in, a clear comparison cannot be drawn: however, it can be noted that *fastdownward* performed quite well on HY-DRAULICLEAKING and HYDRAULICPLANNING. In other domains, the relatively low performance can be explained considering that some of the problems where specified more in the form of knowledge representation problems, with some common restrictions specific to ASP.

The solutions proposed by all participants were very heterogenous, ranging from purely declarative to the usage of Prolog in a nearly procedural style. Among the lessons learned, it is worth observing the fact that purely declarative solutions very often paid off in terms of efficiency, and outperformed comparatively more tweaked approaches to problem solving.

6 Further Analysis

In this section a number of additional analyses are reported, with the aim of giving a clearer and more complete picture of the state of the art in ASP solving and declarative programming. In particular: we compared the winning solution bundles⁶

⁵ For the sake of scientific comparison, Figure F 4 reports also scores obtained by bpsolver on a late submission for HANOITOWERS, fixing the faulty solution submitted within the deadline. Grand totals include this latter score.

⁶ As "solution bundle" we mean here the combination of ad-hoc tuned solver binaries together with ad-hoc encodings, as they were submitted in the second ASP competion.

System		Overa	u		Р			NP		Bnd-NP			
	Score	Inst	Time	Score	Inst	Time	Score	Inst	Time	Score	Inst	Time	
claspd	861	560	301	206	145	61	552	355	197	103	60	43	
claspfolio	818	535	283	209	150	59	609	385	224	0	0	0	
clasp	810	520	290	213	150	63	597	370	227	0	0	0	
idp	781	500	281	184	130	54	597	370	227	0	0	0	
aclasp	780	510	270	191	135	56	589	375	214	0	0	0	
claspmt	766	485	281	137	100	37	629	385	244	0	0	0	
cmodels	766	510	256	184	130	54	510	335	175	72	45	27	
lp2diffz3	572	405	167	178	135	43	394	270	124	0	0	0	
sup	541	380	161	195	140	55	346	240	106	0	0	0	
lp2sat2gminisat	495	365	130	185	140	45	310	225	85	0	0	0	
lp2diffgz3	495	360	135	178	135	43	317	225	92	0	0	0	
lp2sat2minisat	481	355	126	179	135	44	302	220	82	0	0	0	
lp2sat2lminisat	472	350	122	171	130	41	301	220	81	0	0	0	
lp2difflz3	471	345	126	179	135	44	292	210	82	0	0	0	
lp2difflgz3	470	345	125	178	135	43	292	210	82	0	0	0	
smodels	449	295	154	180	130	50	269	165	104	0	0	0	

Fig. 1. System Track - Results by Categories

System		Overal	1		Р			NP		E	Bnd-N	Р		Opt	
	Score	Inst	Time	Score	Inst	Time	Score	Inst	Time	Score	Inst	Time	Score	Inst / Opt	Time
potassco	2413	1432	981	497	290	207	1463	848	615	110	60	50	343	234	109
bpsolver	1970*	1111*	859*	459	253	206	1218*	654*	564*	86	43	43	207	161	46
aclasp	1935	1140	795	404	240	164	1206	680	526	0	0	0	325	220	105
ezcsp	1760	993	767	320	173	147	1406	786	620	0	0	0	34	34	0
idp	1436	918	518	175	117	58	1121	680	441	0	0	0	140	121	19
fastdownward	432*	254*	178*	181	100	81	170*	107*	63*	0	0	0	81	47	34

Fig. 2. M&S Track - Results by Categories

submitted to the former ASP Competition with the updated ones submitted also to the Third ASP Competition, so that two years of advances in the state of the art are outlined; we measured the distance in performance among ASP-based solutions and some specialized ad-hoc solutions available in the literature, for some specific benchmark problems considered in the current competition; and, eventually, we assessed the impact of fine-tuning of systems/solutions by comparing specialized executables and problem encodings submitted to the M&S Track with a good-performing default-setting ASP system of the System Track. The outcomes are summarized in Figure 3. A grey strip highlights the lines corresponding to "yardstick" systems which competitors have been compared to. *Total* scores are computed according to the rules of this Competition; *Solved-score*, which roughly corresponds to the score computed according to past Competition rules, is obtained by subtracting the score corresponding to the time quota from the Total score introduced in this competition (see Appendix C for more insights). The results are discussed in detail in the following. The State-of-the-art after Two-years of Improvements. In order to assess possible improvements over former participants in the Second ASP Competition, we selected some significant problems appearing both in the Third and Second edition of the Competition with same specification. This set of problems counts a polynomial problem (GRAMMAR-BASED INFORMATION EXTRACTION), a NP problem (GRAPHCOLORING), and two optimization problems (FASTFOODOPTIMIZA-TION and MAXIMALCLIQUE). On these benchmarks, we ran the solution bundles submitted by the winners of the 2nd ASP Competition (the Potassco team) alongside all the solution bundles of the current participants to the M&S Track. The instance families used for this test were composed of both the instances used in the 2nd ASP Competition.

The state of the art in the last two years has been clearly pushed forward, as witnessed by the results reported in the four leftmost sections of Figure 3 (corresponding to the above-mentioned problems). Indeed, the new solution bundles based on clasp (indicated by *Potassco* in Figure 3) outperformed in all considered benchmarks the ones (indicated by *clasp'09* in Figure 3) submitted to the Second ASP competition. Note also that, other current solution bundles (i.e., bpsolver, Aclasp, IDP) were often able to outperform *clasp'09*, and are generally comparable to *Potassco* even beating it on the GRAMMAR-BASED INFORMATION EXTRACTION and GRAPHCOLORING problems.

Participants vs Ad-hoc Solutions. Participants in the Competition were based on declarative formalisms, and were essentially conceived as "general-purpose" solvers. For a selection of benchmark domains, we compared participants in the M&S Track with specialized ad-hoc solutions, not necessarily based on declarative specifications, with the aim of figuring out what a user might expect to pay in order to enjoy the flexibility of a declarative system.

Maximal Clique. MAXIMALCLIQUE is a graph problem with a longstanding history of research towards efficient evaluation algorithms. It was one of the problems investigated in the early Second DIMACS Implementation Challenge (Johnson and Trick 1996), and research continued on the topic later on (Gibbons et al. 1996; Bomze et al. 1999; Gutin 2004). In the Competition, the problem was specified as finding the maximum cardinality clique on a given graph (Calimeri et al. 2010) and most of the instances were taken from BHOSLIB (Xu 2004).

We compared participants in the M&S Track with Cliquer (Niskanen 2003). Cliquer is an up-to-date implementation of an exact branch-and-bound algorithm, which is expected to perform well while dealing with several classes of graphs including sparse, random graphs and graphs with certain combinatorial properties (Östergård 2002).

Cliquer is based on an exact algorithm: in this respect we found it the more natural choice for comparison with participants in the ASP Competition, all of which are based on exhaustive search algorithms. A comparison with other existing approximate algorithms (Boppana and Halldórsson 1992; Feige 2005) would have been expectedly unbalanced in favor of these latter. Our findings show that, in the setting of the competition, *Potassco* and Aclasp have comparable performance with Cliquer, while IDP performed quite close to them.

Crossing Minimization in layered graphs. Minimizing crossings in layered graphs is an important problem having relevant impact e.g., in the context of VLSI layout optimization. The problem has been studied thoroughly, and valuable algorithms have been proposed for solving it, among which (Jünger et al. 1997; Healy and Kuusik 1999; Mutzel 2000) and (Gange et al. 2010). The instances considered for the Competition were taken from the graphviz repository (Graphviz 2011).

We ran the two ad-hoc solutions proposed in (Gange et al. 2010) over the M&S Track instance family and compared results with outcomes of participants in the M&S competition. The two solutions were, respectively, based on a translation to SAT and to Mixed Integer Programming. The former was run using MINISAT+ (Eén and Sörensson 2006) as solver, while the latter used CPlex 12.0 (CPLEX 2011). Both solvers were run using default settings.

The comparison shows a big gap between participants in the competition and the two yardsticks, which both perform much better.

Reachability. This polynomial problem is a distinctive representative of problems that can be naturally specified using recursion in plain logic programming, lending itself to comparison with other logic programming-based systems.

We compared the outcomes of participants in the M&S Track with XSB 3.2 (XSB 2011), one of the reference systems of the OpenRuleBench initiative. Open-RuleBench (Fodor et al. 2011) is aimed at comparing rule-based systems both from the Deductive Database area, Prolog-based and oriented to RDF triples.

All the three participants submitting a solution to the REACHABILITY problem outperformed XSB, especially in terms of time performance. However, it must be stated that the scoring system of the ASP Competition purposely does not exclude loading and indexing steps when measuring execution times, differently from the setting of OpenRuleBench; furthermore, XSB was run with its *off-the-shelf* configuration, except for attribute indexing and tabling appropriately enabled. Indeed, BPsolver depends here on the same technology as XSB (tabling and top down), but fine-tuned to the problem.

The Effects of Fine-tuning. Recall that the setting of the System Track prevented all participants from developing domain-dependent solutions and, on the contrary, the M&S Track allowed the submission of fine-tuned encodings and the static selection of systems parameters/heuristics.

In order to assess the impact of fine-tuning, we selected the clasp version as yardstick that participated in the System Track, labelled *clasp (sysTrack)* in Figure 3; then we ran it over P and NP problems which were in common between the System Track and the M&S Track problem suites.⁷ *clasp (sysTrack)* was run using the fixed

 $^{^7}$ The Hydraulic Planning benchmark has been excluded since its specification was different in the M&S Track.

Grammar-based Ie	Total	Solved-score	Graph Coloring	Total	Solved-score	Fastfood Opt.	Total	Opt-score	Max Clique	Total	Opt-score	Crossing Minim.	Total	Opt-score	Reachability	Total	Solved-score	Overall VS SysTrack	Total	Solved-score
																		Potassco	1139	
																		bpsolver	1050	567
bpsolver	98											,			bpsolver		50	ezcsp	933	
aclasp	85		idp	66	47	Potassco	83	50	Potassco	64	41				Potassco	87	50	aclasp	896	530
Potassco	85	50	Potassco	51	37	aclasp	83	50	aclasp	64	41				idp	76	50	idp	879	550
clasp'09	80	50	clasp'09	38	27	clasp'09	77	50	clasp'09	64	41	CPLEX 12	83	50	XSB 3.2	65	40	clasp (sysTrack)	669	420
									Cliquer 2.1	62	35	minisat+	52	37						
			aclasp	28	20	idp	64	48	idp	58	38	Potassco	17	15						
			ezcsp	23	13	bpsolver	48	35	bpsolver	50	36	idp	13	13						
			bpsolver	15	10							aclasp	13	13						
												bpsolver	13							
-																				
			Compar	risor	ı aga	inst forme	r AS	P Co	ompetition w	inne	er ai	nd ad-hoc so	olver	s				Comparison a System Track		

Fig. 3. Comparisons with State-of-the-art Solutions and other Yardsticks

ASP-Core encodings and the settings of the System Track, but over the different (and larger) instance sets coming from the M&S Track. These choices ensured a comparison more targeted to the assessment of the impact of tuning: indeed, (i) the clasp (sysTrack) executable is the "naked"⁸ solver of choice in almost all the solution bundles submitted by the Potassco team, the winner of the M&S Track; (ii) clasp (sysTrack) is the winner of the System Track in the P category, and runner-up in the NP category (in both it performed better than the overall winner claspD); (iii) there is no significant difference between the solutions presented by the Potassco team in both the System and the M&S Track for BeyondNP problems.

The obtained results are reported in Figure 3, rightmost side, and, as expected, confirm the importance of fine-tuning and customized encodings. Indeed, "tuned" solution bundles outperformed the fixed configuration of *clasp (sysTrack)*. This clearly indicates the need for further developing new optimization techniques and self-tuning methods (e.g., on the line of (Gebser et al. 2011)), and to further extend the basic standard language, in order to make efficient ASP solutions within reach of users that are not expert in the system's internals and/or specific features.

7 Concluding remarks

Much effort has been spent in the last 20 years by the ASP community, and outstanding results have been achieved since the first seminal papers; ASP and ASP system can be nowadays profitably exploited in many application settings, not only thanks to the declarative and expressive power of the formalism, but also thanks to continuously improving performances. Even a two-year horizon indicates that things are getting better and better. In addition, it is interesting to note that, despite the difference between the specifically tailored solutions and the one with

⁸ In the sense that it does not feature any parameter tuning technique.

factory settings being significant, the current state-of-the-art ASP implementations are offering a good experience to application developers, given the nice declarative approach of the formalism and the mature, robust, and currently well-performing available systems.

Nevertheless, there is still much room for improvements. For instance, the comparison with some ad-hoc solvers confirmed that the performance is not a tout-court weak point anymore, but the gap with respect to some others suggests that they might be further improved. The main issue, however, still remains the lack of a sufficiently broad and standard language.

Acknowledgments. All of us feel honored by the invitation of the Università della Calabria as host institution on the part of the ASP Competition Steering Committee. We want to thank all the members of the Computer Science Group at the Dipartimento di Matematica of Università della Calabria for their invaluable collaboration, which made this event possible, and especially: Mario Alviano, Onofrio Febbraro, Maria Carmela Santoro and Marco Sirianni. We thank Nicola Leone, as the Director of the Dipartimento di Matematica of Università della Calabria, who provided us with all the means, in the form of human and technical resources, and animated earlier discussions we carried out together. A special thanks goes to all the members of the ASP and CLP communities which authored problem domains, and to participating teams, whose continuous feedback significantly helped in improving competition rules and benchmark specifications. We thank Graeme Gange and Peter Stuckey for providing us ad-hoc solutions for the CROSSINGMINIMIZA-TION problem originally benchmarked in (Gange et al. 2010). A special mention goes to Jim Delgrande and Wolfgang Faber, for their support as LPNMR-11 conference chairs and editors of the proceedings featuring the preliminary report of the Competition. We wish also to thank the anonymous reviewers for their fruitful comments and suggestions, that significantly helped to improve the work.

References

 $A clasp \ 2011. \ A clasp \ Sources. \ \texttt{https://potassco.svn.sourceforge.net/svnroot/potassco/branches/adaptive-restarts, adaptive-restarts, ad$

- ANGER, C., GEBSER, M., LINKE, T., NEUMANN, A., AND SCHAUB, T. 2005. The nomore++ Approach to Answer Set Solving. In LPAR 2005. LNCS 3835., 95–109.
- ASP-Draft 2004. Core language for ASP solver competitions. Steer. committee meeting at LPNMR 2004. https://www.mat.unical.it/aspcomp2011/files/Corelang2004.pdf.
- BALDUCCINI, M. 2009a. A General Method to Solve Complex Problems by Combining Multiple Answer Set Programs. In ASPOCP Workshop at ICLP 2009).
- BALDUCCINI, M. 2009c. Representing constraint satisfaction problems in answer set programming. In ASPOCP Workshop at ICLP 2009.
- BALDUCCINI, M., GELFOND, M., WATSON, R., AND NOGEIRA, M. 2001. The USA-Advisor: A Case Study in Answer Set Planning. In LPNMR 2001. LNCS 2173. 439–442.
- BANCILHON, F., MAIER, D., SAGIV, Y., AND ULLMAN, J. D. 1986. Magic Sets and Other Strange Ways to Implement Logic Programs. In PODS 1986. 1–15.
- BARAL, C. 2003. Knowledge Representation, Reasoning and Declarative Problem Solving. CUP.

- BARAL, C. AND GELFOND, M. 2000. Reasoning Agents in Dynamic Domains. In Logic-Based Artificial Intelligence 257–279.
- BARAL, C. AND UYAN, C. 2001. Declarative Specification and Solution of Combinatorial Auctions Using Logic Programming. In LPNMR 2001. LNAI 2173. 186–199.
- BARDADYM, V. A. 1996. Computer-Aided School and University Timetabling: The New Wave. In Practice and Theory of Automated Timetabling. LNCS, vol. 1153. 22–45.
- BELL, C., NERODE, A., NG, R. T., AND SUBRAHMANIAN, V. 1994. Mixed Integer Programming Methods for Computing Nonmonotonic Deductive Databases. JACM 41, 1178–1215.
- BEN-ELIYAHU-ZOHARY, R. AND PALOPOLI, L. 1997. Reasoning with Minimal Models: Efficient Algorithms and Applications. *AI* 96, 421–449.
- BOMZE, I. M., BUDINICH, M., PARDALOS, P. M., AND PELILLO, M. 1999. The Maximum Clique Problem. In *Handbook of Combinatorial Optimization*. Kluwer, 1–74.
- BOPPANA, R. AND HALLDÓRSSON, M. M. 1992. Approximating Maximum Independent Sets by Excluding Subgraphs. *BIT 32*, 180–196.
- CADE-ATP 2011. The CADE ATP System Competition. http://www.cs.miami.edu/~tptp/CASC.
- CADOLI, M., EITER, T., AND GOTTLOB, G. 1997. Default Logic as a Query Language. IEEE TKDE 9, 3 (), 448–463.
- CALIMERI, F., IANNI, G., AND RICCA, F. 2011. 3rd ASP Competition, File and language formats. http://www.mat.unical.it/aspcomp2011/files/LanguageSpecifications.pdf.
- CALIMERI, F., IANNI, G., RICCA, F. et al. 2011. The Third Answer Set Programming Competition: Preliminary Report of the System Competition Track. In *LPNMR 2011. LNCS 6645.* 388–403.
- CALIMERI, F., IANNI, G., RICCA, F. et al. 2010. The Third Answer Set Programming Competition homepage. http://www.mat.unical.it/aspcomp2011/.
- CHEN, W. AND WARREN, D. S. 1996. Tabled evaluation with delaying for general logic programs. *Journal of The ACM* 43, 20–74.
- CHR 2004. Constraint Handling Rules. Since 2004. http://dtai.cs.kuleuven.be/CHR/.
- CPLEX 2011. IBM ILOG CPLEX. http://www-01.ibm.com/software/integration/optimization/cplex-optimizer/.
- DAL PALÙ, A., DOVIER, A., PONTELLI, E., AND ROSSI, G. 2009. GASP: Answer set programming with lazy grounding. FI 96, 3, 297–322.
- DANTSIN, E., EITER, T., GOTTLOB, G., AND VORONKOV, A. 2001. Complexity and Expressive Power of Logic Programming. *ACM Computing Surveys* 33, 3, 374–425.
- DAO-TRAN, M., EITER, T., FINK, M., AND KRENNWALLNER, T. 2010. Distributed Nonmonotonic Multi-Context Systems. In KR 2010. AAAI Press, 60–70.
- DE MOURA, L. M. AND BJØRNER, N. 2008. Z3: An Efficient SMT Solver. In TACAS. LNCS 4963. 337–340.
- DENECKER, M. AND TERNOVSKA, E. 2008. A logic of nonmonotone inductive definitions. ACM TOCL 9, 14:1–14:52.
- DENECKER, M., VENNEKENS, J., BOND, S., GEBSER, M., AND TRUSZCZYNSKI, M. 2009. The Second Answer Set Programming Competition. In *LPNMR 2009*. LNCS 5753. 637–654.
- DOVIER, A. 2011. Recent constraint/logic programming based advances in the solution of the protein folding problem. *Intelligenza Artificiale* 5, 1, 113–117.
- DRESCHER, C., GEBSER, M., GROTE, T., KAUFMANN, B., KÖNIG, A., OSTROWSKI, M., AND SCHAUB, T. 2008. Conflict-Driven Disjunctive Answer Set Solving. In *KR 2008*. AAAI Press, 422–432.

- EÉN, N. AND SÖRENSSON, N. 2003. An Extensible SAT-solver. In SAT. LNCS 2919. 502–518.
- EÉN, N. AND SÖRENSSON, N. 2006. Translating Pseudo-Boolean Constraints Into Sat. Journal on Satisfiability, Boolean Modeling and Computation 2, 1–26.
- EITER, T., IANNI, G., AND KRENNWALLNER, T. 2009. Answer Set Programming: A Primer. In *Reasoning Web.* LNCS 5689. 40–110.
- ELLGUTH, E., GEBSER, M., GUSOWSKI, M., KAMINSKI, R., KAUFMANN, B., LISKE, S., SCHAUB, T., SCHNEIDENBACH, L., AND SCHNOR, B. 2009. A simple distributed conflictdriven answer set solver. In *LPNMR 2009.* LNAI 5753. 490–495.
- FABER, W., LEONE, N., AND PFEIFER, G. 2004. Recursive aggregates in disjunctive logic programs: Semantics and complexity. In *JELIA 2004*. LNAI 3229. 200–212.
- FAGES, F. 1994. Consistency of Clark's Completion and Existence of Stable Models. Journal of Methods of Logic in Computer Science 1, 1, 51–60.
- FALKNER, A., HASELBÖCK, A., AND SCHENNER, G. 2010. Modeling Technical Product Configuration Problems. In ECAI 2010 Workshop on Configuration. 40–46.
- FEIGE, U. 2005. Approximating Maximum Clique by Removing Subgraphs. SIAM Journal on Discrete Mathematics 18, 219–225.
- FODOR, P., LIANG, S., AND KIFER, M. 2011. OpenRuleBench: Report 2011. Computing, 1–14.
- FRANCONI, E., PALMA, A. L., LEONE, N., et al. 2001. Census Data Repair: a Challenging Application of Disjunctive Logic Programming. In LPAR 2001. LNCS 2250. 561–578.
- FRIEDRICH, G. AND IVANCHENKO, V. 2008. Diagnosis from first principles for workflow executions. Tech. rep., ISBI research group, Alpen-Adria-Universität Klagenfurt.

http://proserver3-iwas.uni-klu.ac.at/download_area/Technical-Reports/technical_report_2008_02.pdf.

- GANGE, G., STUCKEY, P. J., AND MARRIOTT, K. 2010. Optimal k-Level Planarization and Crossing Minimization. In *Graph Drawing*. LNCS, vol. 6502. 238–249.
- GARCIA-MOLINA, H., ULLMAN, J. D., AND WIDOM, J. 2000. Database System Implementation. Prentice Hall.
- GEBSER, M., KAMINSKI, R., KAUFMANN, B., SCHAUB, T., SCHNEIDER, M. T., AND ZILLER, S. 2011. A portfolio solver for answer set programming: Preliminary report. In LPNMR 2011. LNCS 6645. 352–357.
- GEBSER, M., KAUFMANN, B., KAMINSKI, R., OSTROWSKI, M., SCHAUB, T., AND SCHNEI-DER, M. since 2007. Potassco, the Potsdam Answer Set Solving Collection - Homepage. http://potassco.sourceforge.net/.
- GEBSER, M., KAUFMANN, B., NEUMANN, A., AND SCHAUB, T. 2007. Conflict-driven answer set solving. In *IJCAI 2007.* 386–392.
- GEBSER, M., KAUFMANN, B., AND SCHAUB, T. 2009. The conflict-driven answer set solver *clasp*: Progress report. In *LPNMR 2009.* LNCS 5753. 509–514.
- GEBSER, M., LIU, L., NAMASIVAYAM, G., NEUMANN, A., SCHAUB, T., AND TRUSZCZYŃSKI, M. 2007. The first answer set programming system competition. In LPNMR 2007. LNCS 4483. 3–17.
- GEBSER, M., SCHAUB, T., AND THIELE, S. GrinGo : A New Grounder for Answer Set Programming. In *LPNMR 2007*. LNCS 4483. 266–271.
- GEBSER, M., SCHAUB, T., THIELE, S., AND VEBER, P. 2011. Detecting inconsistencies in large biological networks with answer set programming. *TPLP* 11, 323–360.
- GECODE 2011. GECODE An open, free, efficient constraint solving toolkit Homepage. http://www.gecode.org/.
- GELFOND, M. AND LIFSCHITZ, V. 1991. Classical Negation in Logic Programs and Disjunctive Databases. NGC 9, 365–385.

- GEREVINI, A. AND LONG, D. 2005. Plan constraints and preferences in PDDL3 the language of the fifth international planning competition. Tech. rep. http://cs-www.cs.yale.edu/homes/dvm/papers/pddl-ipc5.pdf.
- GIBBONS, L. E., HEARN, D. W., PARDALOS, P. M., AND RAMANA, M. V. 1996. Continuous Characterizations of the Maximum Clique Problem. *Math. of Oper. Research* 22, 754–768.
- Graphviz 2011. Graphviz Graph Visualization Software. http://www.graphviz.org/.
- GRASSO, G., IIRITANO, S., LEONE, N., AND RICCA, F. 2009. Some DLV Applications for Knowledge Management. In LPNMR 2009. LNCS 5753. 591–597.
- GRASSO, G., LEONE, N., MANNA, M., AND RICCA, F. 2010. Lecture Notes in AI (LNAI), vol. 6565. Chapter ASP at Work: Spin-off and Applications of the DLV System.
- GUSFIELD, D. AND IRVING, R. W. 1989. The stable marriage problem: structure and algorithms. MIT Press, Cambridge, MA, USA.
- GUTIN, G. 2004. Independent Sets And Cliques. Handbook of graph theory, 389.
- HEALY, P. AND KUUSIK, A. 1999. The Vertex-Exchange Graph: A New Concept for Multi-level Crossing Minimisation. In *Graph Drawing* LNCS 1731. 205–216.
- HELMERT, M. 2006. The Fast Downward Planning System. JAIR (JAIR) 26, 191-246.
- HENTENRYCK, P. V. 1989. Constraint satisfaction in logic programming. Logic programming. MIT Press.
- JAFFAR, J. AND LASSEZ, J. 1987. Constraint logic programming. In POPL 1987. 111–119.
- JANHUNEN, T. 2006. Some (in)translatability results for normal logic programs and propositional theories. Journal of Applied Non-Classical Logics 16, 1-2, 35–86.
- JANHUNEN, T. AND NIEMELÄ, I. 2004. Gnt a solver for disjunctive logic programs. In LPNMR 2004. LNAI 2923. 331–335.
- JANHUNEN, T., NIEMELÄ, I., AND SEVALNEV, M. 2009. Computing Stable Models via Reductions to Difference Logic. In LPNMR 2009. LNCS 5753. 142–154.
- JOHNSON, D. AND TRICK, M. 1996. Cliques, coloring, and satisfiability: second DIMACS implementation challenge, 11-13, 1993. DIMACS series in discrete mathematics and theoretical computer science. American Mathematical Society.
- JÜNGER, M., LEE, E. K., MUTZEL, P., AND ODENTHAL, T. 1997. A polyhedral approach to the multi-layer crossing minimization problem. In *International Symposium on Graph Drawing.* LNCS 1353. 13–24.
- LEE, J. AND LIFSCHITZ, V. 2003. Loop Formulas for Disjunctive Logic Programs. In ICLP 2003. 451–465.
- LEFÈVRE, C. AND NICOLAS, P. 2009a. A First Order Forward Chaining Approach for Answer Set Computing. In LPNMR 2009. LNCS 5753. 196–208.
- LEFÈVRE, C. AND NICOLAS, P. 2009b. The first version of a new asp solver : Asperix. In *LPNMR 2009.* LNCS 5753. 522–527.
- LEONE, N., GOTTLOB, G., ROSATI, R., EITER, T., et al. 2005. The INFOMIX System for Advanced Integration of Incomplete and Inconsistent Data. In SIGMOD 2005. 915–917.
- LEONE, N., PFEIFER, G., FABER, W., et al. 2006. The DLV System for Knowledge Representation and Reasoning. ACM TOCL 7, 3 (July), 499–562.
- LIERLER, Y. 2008. Abstract Answer Set Solvers. In ICLP 2008, LNCS 5366. 377–391.
- LIERLER, Y. AND MARATEA, M. 2004. Cmodels-2: SAT-based Answer Set Solver Enhanced to Non-tight Programs. In LPNMR 2004. LNAI 2923. 346–350.
- LIN, F. AND ZHAO, Y. 2004. ASSAT: Computing Answer Sets of a Logic Program by SAT Solvers. Artificial Intelligence 157, 1–2, 115–137.

- MAREK, V. W. AND TRUSZCZYŃSKI, M. 1999. Stable Models and an Alternative Logic Programming Paradigm. In *The Logic Programming Paradigm – A 25-Year Perspective*, K. R. Apt, V. W. Marek, M. Truszczyński, and D. S. Warren, Eds. Springer Verlag, 375–398.
- MARIËN, M., WITTOCX, J., DENECKER, M., AND BRUYNOOGHE, M. 2008. SAT(ID): Satisfiability of Propositional Logic Extended with Inductive Definitions. In SAT 2008, LNCS 4996. 211–224.
- MARILEO, M. C. AND BERTOSSI, L. E. 2010. The consistency extractor system: Answer set programs for consistent query answering in databases. *DKE 69*, 6, 545–572.
- MUTZEL, P. 2000. An Alternative Method to Crossing Minimization on Hierarchical Graphs. SIAM Journal on Optimization 11, 1065–1080.
- NIEMELÄ, I. 1999. Logic Programming with Stable Model Semantics as Constraint Programming Paradigm. Annals of Mathematics and Artificial Intelligence 25, 3–4, 241– 273.
- NIEUWENHUIS, R. AND OLIVERAS, A. 2005. DPLL(T) with Exhaustive Theory Propagation and Its Application to Difference Logic. In CAV 2005. LNCS 3576. 321–334.
- NIEUWENHUIS, R., OLIVERAS, A., AND TINELLI, C. 2006. Solving SAT and SAT Modulo Theories: From an abstract Davis–Putnam–Logemann–Loveland procedure to DPLL(T). Journal of The ACM 53, 937–977.
- NISKANEN, S. since 2003. Cliquer Homepage. http://users.tkk.fi/pat/cliquer.html.
- NOGUEIRA, M., BALDUCCINI, M., GELFOND, M., et al. 2001 An A-Prolog Decision Support System for the Space Shuttle. In PADL 2001. LNCS 1990. 169–183.
- ÖSTERGÅRD, P. R. J. 2002. A fast algorithm for the maximum clique problem. *Discrete* Applied Mathematics 120, 1–3, 197–207.
- PALOPOLI, L., ROMBO, S. E., AND TERRACINA, G. 2005. Flexible Pattern Discovery with (Extended) Disjunctive Logic Programming. In *ISMIS 2005.* 504–513.
- PAPADIMITRIOU, C. H. 1994. Computational Complexity. Addison-Wesley.
- PDDL 3.1 2008. Changes in PDDL 3.1. http://ipc.informatik.uni-freiburg.de/PddlExtension.
- RICCA, F., DIMASI, A., GRASSO, G., IELPA, S. M., IIRITANO, S., MANNA, M., AND LEONE, N. 2010. A Logic-Based System for e-Tourism. *FI* 105, 1-2, 35–55.
- SIMONS, P., NIEMELÄ, I., AND SOININEN, T. 2002. Extending and Implementing the Stable Model Semantics. AI 138, 181–234.
- SMT-LIB-WEB. 2011. The Satisfiability Modulo Theories Library. http://www.smtlib.org/.
- SUBRAHMANIAN, V., NAU, D., AND VAGO, C. 1995. WFS + Branch and Bound = Stable Models. *IEEE TKDE 7*, 3 (June), 362–377.
- WASP. Wasp showcase. Since 2003. http://www.kr.tuwien.ac.at/research/projects/WASP/showcase.html.
- WITTOCX, J., MARIËN, M., AND DENECKER, M. 2008. GidL: A grounder for FO+. In NMR 2008.
- WITTOCX, J., MARIËN, M., AND DENECKER, M. 2008. The IDP system: a model expansion system for an extension of classical logic. In *Logic and Search (LaSh 2008)*. 153–165.
- XSB. 2011. The Home of XSB. http://xsb.sourceforge.net/.
- XU, K. since 2004. BHOSLIB: Benchmarks with hidden optimum solutions for graph problems. http://www.nlsde.buaa.edu.cn/~kexu/benchmarks/graph-benchmarks.htm.
- ZHOU, N.-F. 2011. The language features and architecture of B-Prolog. arXiv:1103.0812v1. Submitted to *TPLP Special Issue on Prolog Systems*.

Appendix A ASP-Core Syntax and Semantics overview

In the following, an overview of both the main constructs and the semantics of the ASP-Core language is reported. The full ASP-Core language specification can be found in (Calimeri et al. 2011a).

A.1 ASP-Core Syntax

For the sake of readability, the language specification is hereafter given according to the traditional mathematical notation. A lexical matching table from the following notation to the actual raw input format prescribed for participants is provided in (Calimeri et al. 2011a).

Terms, constants, variables. Terms are either *constants* or *variables.* Constants can be either *symbolic constants* (strings starting with lower case letter), *strings* (quoted sequences of characters), or integers. Variables are denoted as strings starting with an upper case letter. As a syntactic shortcut, the special variable "_" is a placeholder for a fresh variable name in the context at hand.

Atoms and Literals. An atom is of the form $p(X_1, \ldots, X_n)$, where p is a predicate name, X_1, \ldots, X_n are terms, and $n \ (n \ge 0)$ is the fixed arity associated to p^9 . A classical literal is either of the form a (positive classical literal) or -a (negative classical literal), for a being an atom. A naf-literal is either a positive naf-literal a or a negative naf-literal **not** a, for a being a classical literal.

Rules. An ASP-Core program P is a a finite set of rules. A rule r is of the form

 $a_1 \vee \cdots \vee a_n \leftarrow b_1, \ldots, b_k,$ **not** $n_1, \ldots,$ **not** n_m .

where $n, k, m \ge 0$, and at least one of n, k is greater than 0; $a_1, \ldots, a_n, b_1, \ldots, b_k$, and n_1, \ldots, n_m are classical literals. $a_1 \lor \cdots \lor a_n$ constitutes the head of r, whereas b_1, \ldots, b_k , **not** n_1, \ldots , **not** n_m is the body of r. As usual, whenever k = m = 0, we omit the " \leftarrow " sign. r is a fact if n = 1, k = m = 0, while r is a constraint if n = 0.

Rules written in ASP-Core are assumed to be *safe*. A rule r is safe if all its variables occur in at least one positive naf-literal in the body of r. A program P is safe if all its rules are safe. A program (a rule, a literal, an atom) is said to be *ground* (or *propositional*) if it contains no variables.

Ground Queries. A program P can be coupled with a ground query in the form q?, where q is a ground naf-literal.

A.2 ASP-Core Semantics

The semantics of ASP-Core, based on (Gelfond and Lifschitz 1991), exploits the traditional notion of the Herbrand interpretation.

⁹ The atom referring to a predicate p of arity 0, can be stated either in the form p() or p.

Herbrand universe. Given a program P, the Herbrand universe of P, denoted by U_P , is the set of all constants occurring in P. The Herbrand base of P, denoted by B_P , is the set of all ground naf-literals obtainable from the atoms of P by replacing variables with elements from U_P .

Ground programs and Interpretations. A ground instance of a rule r is obtained replacing each variable of r by an element from U_P . Given a program P, we define the instantiation (grounding) grnd(P) of P as the set of all ground instances of its rules. Given a ground program P, an interpretation I for P is a subset of B_P . A consistent interpretation is such that $\{a, -a\} \not\subseteq I$ for any ground atom a. In the following, we only deal with consistent interpretations.

Satisfaction. A positive naf-literal l = a (resp., a naf-literal l = not a), for predicate atom a, is true with respect to an interpretation I if $a \in I$ (resp., $a \notin I$); it is false otherwise. Given a ground rule r, we say that r is satisfied with respect to an interpretation I if some atom appearing in the head of r is true with respect to I or some naf-literal appearing in the body of r is false with respect to I.

Models. Given a ground program P, we say that a consistent interpretation I is a model of P iff all rules in grnd(P) are satisfied w.r.t. I. A model M is minimal if there is no model N for P such that $N \subset M$.

Gelfond-Lifschitz reduct and Answer Sets. The Gelfond-Lifschitz reduct (Gelfond and Lifschitz 1991) of a program P with respect to an interpretation I is the positive ground program P^{I} obtained from grnd(P) by: (i) deleting all rules with a negative naf-literal false w.r.t. I; (ii) deleting all negative naf-literals from the remaining rules. $I \subseteq B_{P}$ is an answer set for P iff I is a minimal model for P^{I} . The set of all answer sets for P is denoted by AS(P).

Semantics of ground queries. Let P be a program and q? be a query, q? is true iff for all $A \in AS(P)$ it holds that $q \in A$. Basically, the semantics of queries corresponds to *cautious reasoning*, since a query is true if the corresponding atom is true in all answer sets of P.

Appendix B Detailed Competition Settings



Fig. B1. Competition Setting

The competition settings for the two tracks are depicted in Figure B1. The problems collected into the official problem suite (see Appendix D), were grouped into two different suites, one per each track. The problems belonging to the System Track suite were nearly a proper subset of the ones featured in the M&S Track. In both tracks, for each problem P, a number of instances I_{P_1}, \ldots, I_{P_N} were selected.¹⁰ For any problem P included into the System Track a corresponding fixed declarative specification, written in ASP-Core, E_P was also given.

A team T participating in the System Track had to provide a unique executable system S_T . A team participating in the M&S Track, instead, had to produce a possibly-different execution bundle $SystemBox_{T,P}$ for any problem P in the M&S Track suite. For each problem P, the participants were fed iteratively with all instances I_{P_i} of P (in the case of the System Track each instance was fed together with the corresponding problem encoding E_P).

The submitted executables were challenged to produce either a witness solution, denoted by W_i^P , or to report that no solution exists within a predefined amount of allowed time. The expected output format that is determined by the type of the problem (search, query, optimization) is reported in (Calimeri et al. 2011a). Participants were made aware, fairly in advance, of fixed encodings (in the case of the System Track), while they were provided only a small set of corresponding training instances. Official instances were kept secret until the actual start of the competition. Scores were awarded according to the competition scoring system (see Section 4 and Appendix C).

Definition of "syntactic special purpose technique". The committee classified as forbidden in the System Track: the switch of internal solver options depending either on command-line filenames, predicate and variable names, and "signature" techniques aimed at recognizing a particular benchmark problem, such as counting the number of rules, constraints, predicates and atoms in a given encoding. In order to discourage the adoption of forbidden techniques, the organizing committee reserved the right to introduce syntactic means for scrambling program encodings, such as file, predicate and variable random renaming. Furthermore, the committee reserved the right to replace official program encodings arbitrarily with equivalent syntactically-changed versions.

It is worth noting that, on the other hand, the semantic recognition of the program structure was allowed, and even encouraged. Allowed semantic recognition techniques explicitly included: (i) recognition of the class the problem encoding belongs to (e.g., stratified, positive, etc.), with possible consequent switch-on of onpurpose evaluation techniques; (ii) recognition of general rule and program structures (e.g., common un-stratified even and odd-cycles, common join patterns within a rule body, etc.), provided that these techniques were general and not specific of a given problem selected for the competition.

¹⁰ For problems appearing in both tracks, the instances selected for the M&S Track and those selected for the System Track were not necessarily the same.

Detailed Software and Hardware Settings. The Competition took place on a battery of four servers, featuring a 4-core Intel Xeon CPU X3430 running at 2.4 Ghz, with 4 GiB of physical RAM and PAE enabled.

The operating system of choice was Linux Debian Lenny (32bit), equipped with the C/C++ compiler GCC 4.3 and common scripting/development tools. Competitors were allowed to install their own compilers/libraries in local home directories, and to prepare system binaries for the specific Competition hardware settings. All the systems were benchmarked with just one out of four processors enabled, with the exception of the parallel solver clasp-mt that could exploit all the available core/processors. Each process spawned by a participant system had access to the usual Linux process memory space (slightly less than 3GiB user space + 1GiB kernel space). The total memory allocated by all the child processes created was however constrained to a total of 3 GiB (1 GiB = 2^{30} bytes). The memory footprint of participant systems was controlled by using the Benchmark Tool Run.¹¹ This tool is not able to detect short memory spikes (within 100 milliseconds) or, in some corner cases, memory overflow is detected with short delay: however, we pragmatically assumed the tool as the official reference.

Detection of Incorrect Answers. Each benchmark domain P was equipped with a checker program C_P taking as input values a witness A and an instance I, and answering "true" in case A is a valid witness for I w.r.t problem P. The collection of checkers underwent thorough assessment and then was pragmatically assumed to be correct.

Suppose that a system S is faulty for instance I of problem P; then, there were two possible scenarios in which incorrect answers needed detection and subsequent disqualification for a given system:

- S produced an answer A, and A was not a correct solution (either because I was actually unsatisfiable or A was wrong at all). This scenario was detected by checking the output of $C_P(A, I)$;
- S answered that the instance was not satisfiable, but actually I had some witness. In this case, we checked whether a second system S' produced a solution A' for which $C_P(A', I)$ was true.

Concerning optimization problems, checkers produced also the cost C of the given witness. This latter value was considered when computing scores and for assessing answers of systems. Note that cases of general failure (e.g. out of memory, other abrupt system failures) were not subject of disqualification on a given benchmark. As a last remark, note that in the setting of the System Track, where problem encodings were fixed, a single stability checker for answer sets could replace our collection of checkers. We preferred to exploit already available checker modules, which were also used for assessing the correctness of fixed official encodings set for the System Track. This enabled us to detect some early errors in fixed encodings: however, our lesson learned suggests that a general stability checker should be placed side-by-side to specific benchmark checkers.

Other settings. The committee kept its neutral position and did not disclose any material submitted by participants until the end of the competition: however, participants were allowed to share their own work willingly at any moment. The above choice was taken in order to prefer scientific collaboration between teams over a strict competitive setting. All participants were asked to agree that any kind of submitted material (system binaries, scripts, problems encodings, etc.) was to be made public after the competition, so to guarantee transparency and reproducibility. None of the members of the organizing committee submitted a system to the Competition, in order to play the role of neutral referee properly and guarantee an unbiased benchmark selection and rule definition process.

Appendix C Detailed scoring regulations

C.1 Principles

The main factors that were taken into account in the scoring framework are illustrated next.

- 1. Benchmarks with many instances should not dominate the overall score of a category. Thus, the overall score for a given problem P was normalized with respect to the number N of selected instances for P.
- 2. Nonsound solvers and encodings were strongly discouraged. Thus, if system S produced an incorrect answer for an instance of a problem P then S is disqualified from P and the *overall score* achieved by S for problem P is invalidated (i.e., is set to zero).
- 3. A system managing to solve a given problem instance sets a clear gap over all systems not able to do so. Thus, a flat reward for each instance I of a problem P was given to a system S that correctly solved I within the allotted time.
- 4. Concerning time performance, human beings are generally more receptive to the logarithm of the changes of a value, rather than to the changes themselves; this is especially the case when considering evaluation times. Indeed, different systems with time performances being in the same order of magnitude are perceived as comparatively similar, in terms of both raw time performance and quality; furthermore, a system is generally perceived as clearly *fast*, when its solving times are orders of magnitude below the maximum allowed time. Keeping this in mind, and analogously to what has been done in SAT competitions,¹² a logarithmically weighted bonus was awarded to faster systems depending on the time needed for solving each instance.
- 5. In the case of optimization problems, scoring should depend also on the quality of the provided solution. Thus, bonus points were rewarded to systems able to find better solutions. Also, we wanted to take into account the fact that small

¹² See, for instance, the log based scoring formulas at http://www.satcompetition.org/2009/spec2009.html.

improvements in the quality of a solution are usually obtained at the price of much stronger computational efforts: thus the bonus for a better quality solution has been given on an exponential weighting basis.

C.2 Scoring Rules

The final score obtained by a system S in a track T consisted of the sum over the scores obtained by S in all benchmarks selected for T. In particular, a system could get a maximum of 100 points for each given benchmark problem P considered for T. The overall score of a system on a problem P counting N instances, hereafter denoted by S(P), was computed according to the following formulas that depend on whether P is a search, query or optimization problem.

Wrong Answers. In the case where S produced an output detected as incorrect¹³ for at least one instance of P, then S was disqualified from P and S(P) was set to zero (i.e., S(P) = 0 in case of incorrect output); otherwise, the following formulas were applied for computing S(P).

Search and Query Problems. In case of both search and query problems the score S(P) was computed by the sum

$$S(P) = S_{solve}(P) + S_{time}(P)$$

where S_{solve} and $S_{time}(P)$ take into account the number of instances solved by S in P and the corresponding running times, respectively; in particular

$$S_{solve}(P) = \alpha \frac{N_S}{N}$$
; $S_{time}(P) = \frac{100 - \alpha}{N} \sum_{i=1}^{N} \left(1 - \left(\frac{\log(t_i + 1)}{\log(t_{out} + 1)} \right) \right)$

for N_S being the number of instances solved by P within the time limit, t_{out} is the

 13 Incorrect answers were determined as specified in Appendix B

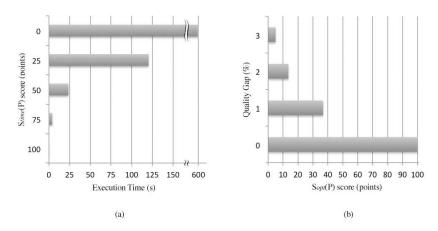


Fig. C1. Scoring Functions Exemplified (one instance, 100 pts max, $t_{out} = 600$).

maximum allowed time, t_i the time spent by S while solving instance i, and α a percentage factor balancing the impact of $S_{solve}(P)$ and $S_{time}(P)$ on the overall score. Both $S_{solve}(P)$ and $S_{time}(P)$ were rounded to the nearest integer.

Note that $S_{time}(P)$ was specified in order to take into account the "perceived" performance of a system (as discussed in C.1). Figure C1(a) gives an intuitive idea about how S_{time} distributes a maximum score of 100 points considering a single instance and $t_{out} = 600$. Note that half of the maximum score (50 points) is given to performance below 24 seconds about, and significant differences in scoring correspond to differences of orders of magnitude in time performance.

Optimization Problems. As in the previous edition, the score of a system S in the case of optimization problems depends on whether \mathcal{S} was able to find a solution or not, and in the former case, the score depends on the quality of the given solutions. In addition, as in the case of decision problems, time performance is taken into account. We assumed the cost function associated with optimization problems must be minimized (the lower, the better), and it had 0 as its lowest bound.

The overall score of a system for an optimization problem P is given by the sum

$$S(P) = S_{opt}(P) + S_{time}(P)$$

where $S_{time}(P)$ is defined as for search problems, and $S_{opt}(P)$ takes into account the quality of the solution found. In particular, for each problem P, system S is rewarded of a number of points defined as

$$S_{opt}(P) = \alpha \cdot \sum_{i=1}^{N} S_{opt}^{i}$$

where, as before, α is a percentage factor balancing the impact of $S_{opt}(P)$ and $S_{time}(P)$ on the overall score, and S^i_{opt} is computed by properly summing, for each instance i of P, one or more of these rewards:

- 1. $\frac{1}{N}$ points, if the system correctly recognizes an unsatisfiable instance;
- 2. $\frac{1}{4N}$ points, if the system produces a correct witness; 3. $\frac{1}{4N}$ points, if the system correctly recognizes an optimum solution and outputs
- 4. $\frac{1}{2N} \cdot e^{M-Q}$ points, where Q denotes the quality of the solution produced by the system and M denotes the quality of the best answer produced by any system for the current instance, for M conventionally set to 100, and Q normalized accordingly.

Taking into account that an incorrect answer causes the whole benchmark to pay no points, three scenarios may come out: timeout, unsatisfiable instance, or solution produced. Note thus that points of groups (1), (2) and (3-4-5) cannot be rewarded for the same instance.

The intuitive impact of the above "quality" score $S_{opt}(P)$ can be seen in Figure C1(b), in which the quality of a given solution, expressed in percentage distance from the optimal solution, is associated with the corresponding value of S_{opt} (suppose a maximum of 100 points, $\alpha = 100$, and one single instance per benchmark).

Note that a system producing a solution with a quality gap of 1% with respect to the best solution gets only 35 points (over 100) and the quality score quota rapidly decreases (it is basically 0 for quality gap > 4%), so that small differences in the quality of a solution determine a strong difference in scoring according to considerations made in C.1.

In the present competition, for each problem domain we set $t_{out} = 600$ seconds and $\alpha = 50$; N has been set to 10 for the System Track, while it varied from problem to problem for the M&S Track, reaching up to 15 instances per single benchmark problem.

Appendix D Benchmark Suite

Benchmark problems were collected, selected and refined during the *Call for Problems* stage. The whole procedure led to the selection of 35 problems, which constituted the M&S Track problem suite. Taking into account what already discussed in Section 2, twenty problems out of the ones constituting the M&S Track were selected for composing the System Track suite: these had a natural and declarative ASP-Core encoding. Benchmark problems were classified according to their type into three categories: *Search problems*, requiring to find a solution (a *witness*) for the problem instance at hand, or to notify the non-existence of a solution; *Query problems*, consisting in checking whether a ground fact is contained in all the witnesses of the problem instance at hand (same as performing cautious reasoning on a given logic program); and, *Optimization problems*, i.e. a search problem in which a cost function associated to witnesses had to be minimized. The System Track did not contain optimization problems.

Problems were further classified according to their computational complexity in three categories:¹⁴ Polynomial, NP and Beyond NP problems, these latter with the two subcategories composed of Σ_2^P problems and optimization problems. In the following, we break down the benchmark suite according complexity categories and discuss some interesting aspects. The complete list of problems included in the competition benchmark suite, together with detailed problem descriptions, and full benchmark data, is available on the Competition web site (Calimeri et al. 2010).

Polynomial Problems. We classified in this category problems which are known to be solvable in polynomial time in the size of the input data (data complexity). In the Competition suite such problems were usually characterized by the huge size of instance data and, thus, they were a natural test-bench for the impact of memory consumption on performance. It is worth disclaiming that the competition aim was not to compare ASP systems against technologies (database etc.) better tailored to solving this category of problems; nonetheless, several practical real-world applications, which competitors should be able to cope with, fall into this category.

 $^{^{14}}$ The reader can refer to (Papa dimitriou 1994) for the definition of basic computational classes here in mentioned.

Note also that polynomial problems are usually entirely solved by participants' grounder modules, with little or no effort required by subsequent solving stages: indeed, grounders are the technology that mainly underwent assessment while dealing with polynomial problems. There were seven polynomial problems included in the benchmark suite, six of which were selected for the System Track suite.

Four of the above six were specified in a fragment of ASP-Core (i.e., stratified logic programs) with polynomial data complexity; a notable exception was made by the problems STABLEMARRIAGE and PARTNERUNITSPOLYNOMIAL –which are also known to be solvable in polynomial time (Gusfield and Irving 1989; Falkner et al. 2010)–for which we chose their natural declarative encoding, making usage of disjunction. Note that, in the case of these last two problems, the "combined" ability of grounder and propositional solver modules was tested. The aim was to measure whether, and to what extent, a participant system could be able to converge on a polynomial evaluation strategy when fed with such a natural encoding.

As further remark, note that the polynomial problem REACHABILITY was expressed in terms of a query problem, in which it was asked whether two given nodes were reachable in a given graph: this is a typical setting in which one can test systems on their search space tailoring techniques (such as *magic sets*) (Bancilhon et al. 1986). The polynomial problem participating to the M&S Track only was COMPANY-CONTROLS, given its natural modeling in term of a logic program with aggregates (Faber et al. 2004), these latter not included in the ASP-Core specifications.

NP Problems. We classified in this category NP-complete problems or, more precisely, their corresponding FNP versions. These problems constituted the "core" category, in which to test the attitude of a system in efficiently dealing with problems expressed with the "Guess and Check" methodology (Leone et al. 2006).

Among the selected NP problems there were ten puzzle problems, six of which inspired by or taken from planning domains; two classical graph problems; six, both temporal and spatial, resource allocation problems; and, three problems related to applicative and academic settings, namely: WEIGHT-ASSIGNMENTTREE (Garcia-Molina et al. 2000) which was concerned with the problem of finding the best join ordering in a conjunctive query; REVERSEFOLDING which was aimed at mimicking the protein folding problem in a simplified setting (Dovier 2011); and, MULTICONTEXTSYSTEMQUERYING, the unique problem considered in the System Track only, which was a query problem originating from reasoning tasks in Multi-Context Systems (Dao-Tran et al. 2010). Notably, this latter problem had an ASP-**Core** encoding producing several logic submodules, each of which with independent answer sets. The ability to handle both cross-products of answer sets and early constraint firing efficiently were herein assessed.

Beyond NP/ Σ_2^P . The category consisted of problems whose decision version was Σ_2^P -complete. Since a significant fraction of current ASP systems cannot properly handle this class of problems, only two benchmarks were selected, namely STRATE-GICCOMPANIES and MINIMALDIAGNOSIS. The former is a traditional Σ_2^P problem coming from (Cadoli et al. 1997), while the latter originates from an application in

molecular biology (Gebser et al. 2011). As far as the System Track is concerned, Σ_2^P problems have an ASP encoding making unrestricted usage of disjunction in rule heads.

Beyond NP/*Optimization.* These are all the problems with an explicit formulation given in terms of a cost function with respect to each witness has to be minimized. The above categorization does not imply a given problem stays outside $(F)\Sigma_2^P$, although this has been generally the case for this edition of the competition. The selected problems were of heterogenous provenance, including classic graph problems and sequential optimization planning problems. No benchmark from this category was present in the System Track benchmark suite.

Appendix E System Versions

As described in Section 3, the participants submitted original systems and solution bundles possibly relying on different (sub)systems.

In some cases, systems were provided as custom versions compiled on purpose for the Competition; in some other cases, the executables came from the official release sources, but have been built on the competition machines, and hence might differ from the ones officially distributed. We explicitly report here the exact versions, whenever applicable, if explicitly stated by the participants; it is worth remembering that, for the sake of reproducibility, all systems and solution bundles, together with encodings, instances, scripts, and everything else needed for the actual re-execution of the competition, is available on on the competition web site (Calimeri et al. 2010), where more details on systems and teams can be found, as well.

System

Related Systems/Subsystems

System	Related Systems/Subsystems
• clasp (v 2.0.0-RC2)	• Gringo (v.3.0.3)
• claspD (v $1.1.1$)	• Gringo (v.3.0.3)
• claspfolio (v $1.0.0$)	• Gringo (v.3.0.3)
• IDP (custom)	• Gringo (v.3.0.3), MINISATID (v. 2.5.0)
• CMODELS (v 3.81)	• Gringo (v.3.0.3), MINISAT v 2.0-beta
• SUP (v 0.4)	• Gringo (v.3.0.3)
• LP2GMINISAT, LP2LMINISAT, LP2MINISAT	• Gringo (v. 3.0.3), SMODELS (v. 2.34), lpcat (v. 1.18), lp2normal (v. 1.11), igen (v. 1.7), lp2lp2 (v. 1.17), LP2SAT (v 1.15), MINISAT (v. 1.14), interpret (v. 1.7)
• lp2diffz3	• Gringo (v. 3.0.3), SMODELS (v. 2.34), lpcat (v. 1.18), l2diff (v. 1.27), z3 (v. 2.11), interpret (v. 1.7)
• Smodels (v. 2.34)	• Gringo (v.3.0.3)
Team	System/Subsistems exploited
• Aclasp	• clasp (custom), Gringo (v.3.0.4)
• BPSolver	• B-Prolog (v. 7.1),
• EZCSP	• ezcsp (v. 1.6.20b26), iClingo (v. 3.0.3), clasp, ASPM, B-Prolog, MKAtoms (v. 2.10), Gringo (v. 3.0.3)
• Fast Downward	• Fast Downward (custom)
• IDP	• Gidl v. 1.6.12, MiniSatID (v. 2.5.0)
• Potassco	• clasp (v 2.0.0-RC2), claspD (v 1.1.1), Gringo (v.3.0.3), Clingcon (v. 0.1.2)

Appendix F Detailed result tables for Section 5

We report here detailed figures of the competition.

All the graphs plot a number representing a number of instances (horizontal axis) against the time (expressed in seconds) needed by each solution bundle to solve them (vertical axis): the slower a line grows, the more efficient the corresponding solution bundle performed. Note that not all the participants solved the same number of instances within the maximum allotted time.

In figure F3 and F4 participants are ordered by *Final score* (i.e., $\sum_P S(P)$); for each participant, three rows report for each problem *P*: (*i*) the *Score*, (*ii*) the

Instance quota (i.e., $\sum_{P} S_{solve}(P)$ or $\sum_{P} S_{opt}(P)$ for optimization problems), (*iii*) the Time quota (i.e., $\sum_{P} S_{time}(P)$).

For each category, the best performance among official participants is reported in bold face. In all tables, an asterisk ('*') indicates that the system/team has been disqualified for the corresponding benchmark problem.

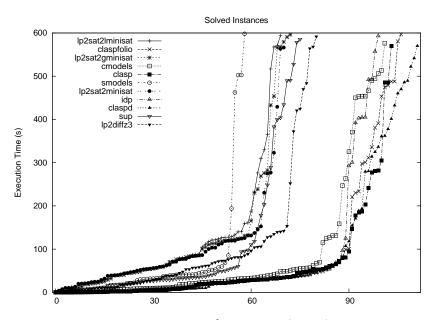


Fig. F1. *System Track*: Overall Results [Exec. time (y-axis), Solved Instances (x-axis)]

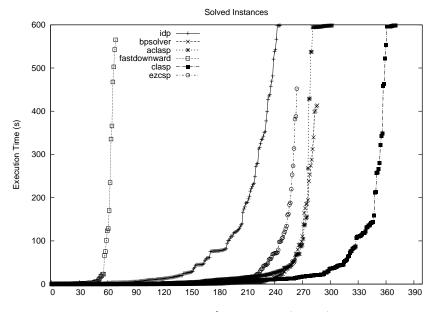


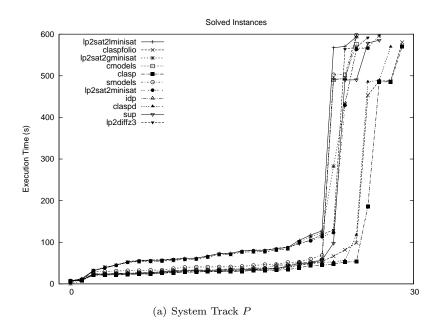
Fig. F 2. $M \mathscr{CS}$ Track: Overall Results [Exec. time (y-axis), Solved Instances (x-axis)]

					I	P			1					N	P						Bnd	I-NP
System		FINAL SCORE	Reachability	Grammar-Based IE	HydraulicLeaking	HydraulicPlanning	StableMarriage	PartnerUnitsPolynomial	SokobanDecision	KnightTour	DisjunctiveScheduling	PackingProblem	Labyrinth	MCS Querying	Numberlink	HanoiTower	GraphColouring	Solitaire	Weight-AssignmentTree	MazeGeneration	StrategicCompanies	MinimalDiagnosis
claspd	Score Inst	861 560	36 25	72 50	10 10	75 50	-	13 10	68 45	68 40	30 25	-	65 45	75 50	69 40	31 25	19 10	11 10	20 15	96 50	12 10	91 50
	Time	301	11	22	0	25	. 92	3	23	28	5		20	25	29	6	9	1	5	46	2	41
claspfolio	Score	818	35	72	10	74	5	13	66	65	37	-	63	75	64	47	55	21	21	95	-	-
	Inst Time	535 283	25 10	50 22	10 0	50 24	5 0	10 3	45	35 30	25 12	-	40 23	50 25	35 29	35 12	40 15	15 6	15 6	50 45	-	-
clasp	Score	810	36	72	10	75	6	14	78	63	38	-	78	75	65	39	23	21	21	96	÷.	-
	Inst Time	520 290	25 11	50 22	10 0	50 25	5	10 4	50 28	35 28	25 13	-	50 28	50 25	35 30	30 9	15 8	15 6	15 6	50 46	-	-
									-												_	
idp	Score Inst	781 500	29 20	71 50	10 10	74 50	-	-	64 45	74 45	38 25	- 40 - 12	52 30	75 50	70 40	65 45	18	38 25	8 5	95 50	4	-
	Time	281	9	21	0	24	-	-	19	29	13	-	22	25	30	20	8	13	3	45	-	-
aclasp	Score	780	30	72	-	69	6	14	75	63	38	- 2 0	73	75	69	37	25	19	21	94	-	-
1	Inst	510	20	50		50	5	10	50	35	25		50	50	40	30	15	15	15	50	-	-
	Time	270	10	22	-	19	1	4	25	28	13	8	23	25	29	7	10	4	6	44	-	-
claspmt	Score	766	36	72	10	*	6	13	73	90	37		74	75	73	51	31	31	*	94	-	-
	Inst Time	485 281	25 11	50 22	10 0	*	5	10 3	50 23	50 40	25 12	-	45 29	50 25	40	35 16	20 11	20 11	*	50 44	-	-
								3			4	-						1.				
cmodels	Score Inst	766 510	29 20	71 50	10 10	74 50	-	-	67 45	56 30	21 20	-	62 45	75 50	30 20	51 35	29 20	18 15	6 5	95 50	-	72 45
	Time	256	9	21	0	24	-	-	22	26	1	-	17	25	10	16	9	3	1	45	-	27
lp2diffz3	Score	572	35	66	10	67	-	- 1	42	55	-	-	-	70	45	47	27	25	-	83	-	-
ipzunizo	Inst	405	25	50	10	50	-	-	30	35	-	-	-	50	30	35	20	20	-	50	-	-
	Time	167	10	16	0	17	-	-	12	20	-	-	-	20	15	12	7	5	-	33	-	-
sup	Score	541	29	71	10	74	27	11	52	40	37	20	58	72	100	31	16	15	25	-	6	- 1
	Inst	380	20	50	10	50	- 81	10	35	25	25	8	40	50	-	25	10	10	20	8	8	з
	Time	161	9	21	0	24	-	1	17	15	12	5	18	22	-	6	6	5	5	-	-	-
lp2sat2gmsat		495	30	66	10	68	-	11	36	10	32	- = 0	46	71	22	47	17	29	*	-	-	-
	Inst Time	365 130	20 10	50 16	10 0	50 18	-	10	30	5	25 7	-	35	50 21	15 7	35 12	10	20 9	*	-	-	-
							_				_		_	-			- 20					
lp2diffgz3	Score Inst	495 360	35 25	66 50	10 10	67 50	-	-	40 30	49 30	-	-	-	71 50	32 20	4 7 35	27 20	25 20	-	26 20	-	-
	Time	135	10	16	0	17			10	19	-	-	-	21	12	12	7	5	-	6	-	-
lp2sat2msat	Score	481	30	66	10	68	-	5	39	-	32	-	52	71	15	47	17	29	*	- 1	-	-
7	Inst	355	20	50	10	50	-	5	30	-	25	-	40	50	10	35	10	20	*	-	-	-
	Time	126	10	16	0	18	-	0	9	-	7	-	12	21	5	12	7	9	*	-	-	-
lp2sat2lmsat		472	28	66	10	67	-	-	35	-	32	-	53	71	17	47	17	29	*	-	-	-
	Inst	350	20	50	10	50	ē.,	-	30		25	<i>.</i>	40	50 21	10	35	10	20	*	-	-	-
	Time	122	8	16	0	17			5	-	7	-	13		7	12	7	9	1	-	-	-
lp2difflz3	Score	471	35	66 50	10	68	- 27		41	44		- 20		71	37	47	27	25	-	- 4	4	
	Inst Time	345 126	25 10	50 16	10 0	50 18	-	-	30	30 14	-	-	-	50 21	25 12	35 12	20	20 5	-	-	-	-
lp2difflgz3	Score	470	35	66	10	67	-	-	40	44	-	-	-	71	38	47	27	25	-	-	-	- 1
	Inst	345	25	50	10	50	-		30	30	-	<u>е</u> .,	- 2	50	25	35	20	20	-	-	-	-
	Time	125	10	16	0	17	-	-	10	14	-	8	÷.	21	13	12	7	5	-	-	-	-
smodels	Score	449	28	70	10	72	-	-	-	55	36	-	9	53	27	•	-	-	-	89	-	-
	Inst	295	20	50	10	50		-	-	30	25	-	5	35	20	-	-	-	-	50	-	-
	Time	154	8	20	0	22	- 92	- ¥	-	25	11		4	18	7	-	-	-	-	39	-	-

Fig. F 3. System Track - Overall Results

	onbuoinuuvnu	990		990		000	
	enquisioner MaximalOlismixeM	13 36 13 36 13 36 0 0	<u>6</u>	18 36 18 36 0 0	+ + -	3 2 3 2 0 (
	Тотодгарћу		7 39 3 0		34 34 0		
Opt	SokobanOptimization	8 87 50 37	8 70 337	85 85 35 35	1.1.1	<u>n – n</u>	81 47 34
	FastfoodOptimization	83 50 33	48 35 13	83 50 33	1 1 1	64 48 16	ar ar r
	CompanyControlsOptimize	87 50 37		87 50 37	1 1 1		1 1 1
	CrossingMininiZation	37 35 2	13 13 0	16 16 0	1 1 1	13 13 0	1 1 1
Bnd-NP	zizong si Ulsmini M	99 50 49	86 43 43	$\mathbf{x} \neq \mathbf{x}$	1 1 1	1.1.1	1.1.1
Bnd	StrategicCompanies	11	2 2 X	$x \neq x$	1.1.1	1 I. I.	тт
	Tangram	99 50	98 50 48	99 50 49	95 50 45	94 50 44	a e e
	IncrementalScheduling	85 47 38	76 40 36	1 1 1	77 40 37	30 20	ас н. н.
	MazeGeneration	97 50 47	49 37 12	95 50 45	96 50 46	73 50 23	1 1 I
	997TromngizzA-trigioW	56 13	97 50 47	x x x	96 50 46	83 50 33	1 C C
	PartnerUnits	79 50 29	2.2.2	77 50 27	65 50 15	33 30 3	<u>т</u> г с
	Solitaire	73 40 33	28 8	73 40 33	50 30 20	71 40 31	63 35 28
	gninuoloOdqsrD	51 37 14	15 5	28 20 8	23 13 10	66 47 19	a i i
	AirportPickup	тсс	93 50 43	x x x	81 50 31	ϵ ϵ	10 3
	219297800201880020128800	98 50	100 50	98 50 48	99 50 49	93 47 46	а к с
NP	HanoiTower	81 50 31	94 * 47* 47*	77 50 27	27 23 4	74 50 24	2 7 4
	ReverseFolding	77 47 30	1.1.7	63 23	86 47 39	i i i	т т т
	Numberlink	72 37 35	73 37 36	72 37 35	70 33 33	99 50 49	т т т
	Labyrinth	71 47 24	72 32	68 43 25	69 43 26	42 27 15	a e e
	PackingProblem	81 50 31	82 39	83 50 33	99 50 49	17 13 4	л к т
	BnilubadoSevitonujeiU	67 50 17	92 50 42	1 I I	26 13 13	15 13 2	т с с
	TuoTtdginX	97 50 47	97 50 47	97 50 47	75 40 35	95 50 45	S 0
	SokobanDecision	85 50 35	60 30	83 50 33	81 50 31	69 43 26	65* 37* 28*
	FastfoodOptimalityCheck	97 50 47	92 50 42	97 50 47	97 50 47	76 50 26	31 R R
	GeneralizedSlitherlink	97 50 47	* * *	96 50 46	94 50 44	91 50 41	1 1 1
	PartnerUnitsPolynomial	38 23 15	1 1 1	39 23 16	35 23 12	27 17 10	<u>.</u>
	StableMarriage	25 17 8	5 m 2	25 17 8	87 50 37	72 50 22	1.1.
	gninnelqoiluenbyH	50 100	50 50	100 50	99 50		94 50
Ь	HydraulicLeaking	78 50 28	100 50	76 50 26	99 50 49		87 50 37
	Grammar-Based IE	80 30	96 50	80 50	1 1 1	1.1.1	1.1.1
	sloutinoDynaqmoD	89 39	68 50	84 50 34	1.1	1.1	
	Reachability	87 50 37	90 50	1 1 1	1.1.1	7 6 50 26	<u>y</u> 2 e
	EINAL SCORE	2413 1432 981	1970* 1111* 859*	1935 1140 795	1760 993 767	1436 918 518	432* 254* 178*
		Score Inst / Opt Time	Score Inst / Opt Time	Score Inst / Opt Time	Score Inst / Opt Time	Score Inst / Opt Time	fastdownward Score Inst / Opt Time
	System	Ins	Ins	Ins	Ins	Ins	Ins
		potassco	bpsolver	sp	4		down
		pot	pbs	aclasp	ezcsb	idp	fast

Fig. F 4. M&S Track - Overall Results



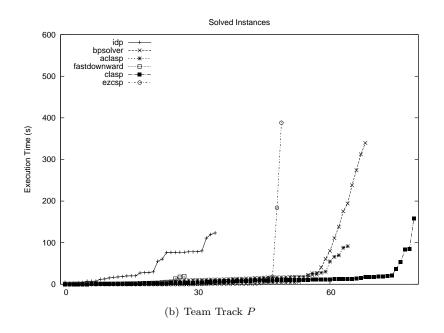
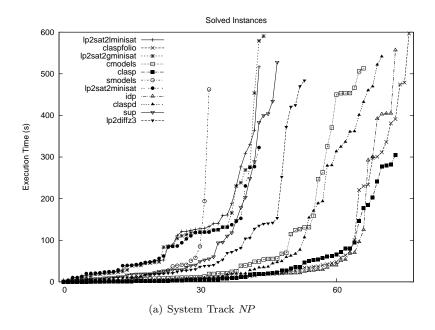


Fig. F 5. Results in Detail: Execution time (y-axis), Solved Instances (x-axis).



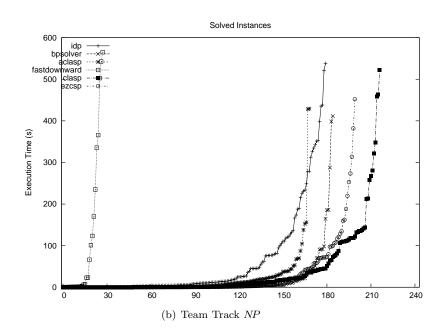


Fig. F 6. Results in Detail: Execution time (y-axis), Solved Instances (x-axis).

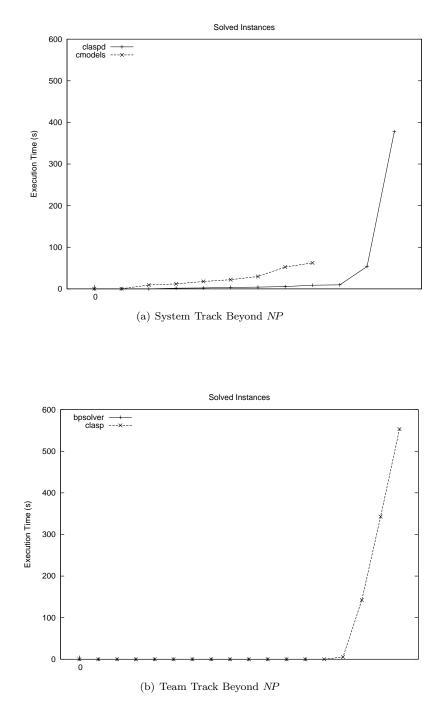
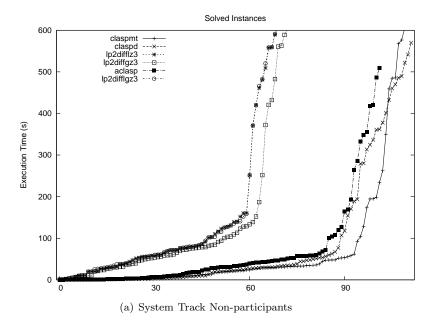


Fig. F7. Results in Detail: Execution time (y-axis), Solved Instances (x-axis).



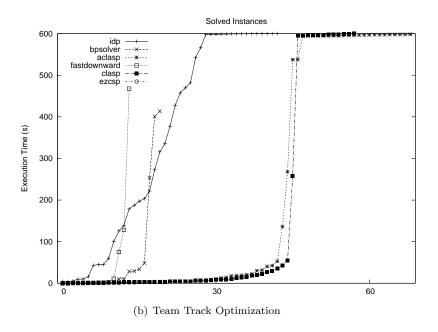


Fig. F8. Results in Detail: Execution time (y-axis), Solved Instances (x-axis).