Theory for charge and orbital density-wave states in manganite $La_{0.5}Sr_{1.5}MnO_4$

Zi-Jian Yao,¹ Wei-Qiang Chen,^{2,1} Jin-Hua Gao,³ Hong-Min Jiang,^{4,1} and Fu-Chun Zhang¹

¹Department of Physics and Center of Theoretical and Computational Physics,

The University of Hong Kong, Hong Kong, China

²Department of Physics, South University of Science and Technology of China, Shenzhen 518055, China

Department of Physics, Huazhong University of Science and Technology, Wuhan 430074, China

⁴Department of Physics, Hangzhou Normal University, Hangzhou 310036, China

We investigate the high temperature phase of layered manganites, and demonstrate that the charge-orbital phase transition without magnetic order in La_{0.5}Sr_{1.5}MnO₄ can be understood in terms of the density wave instability. The orbital ordering is found to be induced by the nesting between segments of Fermi surface with different orbital characters. The simultaneous charge and orbital orderings are elaborated with a mean field theory. The ordered orbitals are shown to be $d_{x^2-y^2} \pm d_{3z^2-r^2}$.

I. INTRODUCTION

The manganese oxides are prototype materials for the rich physics of the interplay among spin, charge, and orbital degrees of freedom, which has been an important issue in correlated electron systems $^{1-3}$. Though intensive theoretical studies on the phase transitions of manganites have been carried out, most of them concentrate on the ground state, where the kinetic energy is subject to the static spin order hence the orbital and charge ordering may $emerge^{4-7}$. Nevertheless, in the singlelayered perovskite $La_{0.5}Sr_{1.5}MnO_4$, which we will focus on this paper, the spin and charge-orbital phase transitions are separated. With decreasing temperature, before the antiferromagnetic spin ordering that emerges at $T = T_N \approx 110$ K⁸, a charge-orbital ordering phase transition emerges at $T = T_{co} \approx 220$ K⁸⁻¹⁰. The charge density has a checkerboard distribution, and the orbital has an ordered wave vector $(\pi/2, \pi/2)$. Another observation which may put doubt on the relevance between magnetic order and charge/orbital orderings is that although similar charge/orbital orderings are experimentally observed in single layer and bilayer manganites, the intralayer magnetic ordering is antiferromagnetic for the former but ferromagnetic for the latter. To understand such phenomenon, it would be important to investigate the mechanism of charge and orbital ordering in the absence of spin order.

The physics of manganites is usually described by the strong coupling approaches. For undoped manganite LaSrMnO₄, the high temperature orbital ordering could be achieved from the strong coupling approach¹¹. And for the half-doped La_{0.5}Sr_{1.5}MnO₄, the low temperature phase transition has been studied previously¹². But various angle-resolved photoemission spectroscopy (ARPES) experiments on different layered manganites suggest an essential connection between the Fermi surface (FS) nesting and the charge/orbital ordering in this family of materials. La_{1-x}Sr_{1+x}MnO₄ is insulating for all Sr concentrations x. However, the remnant FS of La_{0.5}Sr_{1.5}MnO₄, which is about 190 meV below the chemical potential, has been probed by ARPES¹³.

The observed fermiology consists of a large hole-like FS around (π,π) and a very small electron pocket around (0,0). The segment of the hole-like FS is quite flat, which may induce good FS nesting and lead to charge and orbital orderings¹³. There are other ARPES experiments that also indicate nesting-induced charge/orbital ordering. In an early ARPES measurement of the bilayer manganite $La_{1.2}Sr_{1.8}Mn_2O_7^{14}$, the nesting wavevector $(0.6\pi, 0)$ is found to be consistent with the modulation vector observed by x-ray and neutron experiments¹⁵. Another very recent ARPES measurement on bilayer manganite $(La_{1-z}Pr_z)_{1,2}Sr_{1,8}Mn_2O_7$ shows addition evidence of the FS nesting induced ordering, where the observed FSs are almost straight lines, and the nesting wave vectors $(\pi/2, 0)$ is confirmed as a modulation vector above the ferromagnetic transition temperature by elastic high energy x-ray diffraction measurement¹⁶. It will be beneficial to understand the underlying physics of the observed relation between the features of FS and charge/orbital orderings by investigating the high temperature charge-orbital phase transition from the weakcoupling approach.

In this paper, we focus on the high temperature chargeorbital phase transition of single-layer La_{0.5}Sr_{1.5}MnO₄. We propose that the basic physics of the high temperature phase and its phase transition may be understood in the large Hund's coupling limit, where the electronic structure is described by two-fold Mn-3d e_g -orbital electrons, whose spins are confined to be parallel to the local t_{2g} spins². The transition to the charge and orbital ordered states is driven by FS nesting and the interactions between e_g electrons, and can be examined by using mean field approximations. Our theory explains the simultaneous orbital and charge orderings in the singlelayered La_{0.5}Sr_{1.5}MnO₄. The theory may also be applied to understand the experiments of the bilayer compounds La_{1.2}Sr_{1.8}Mn₂O₇^{14,17} and (La_{1-z}Pr_z)_{1.2}Sr_{1.8}Mn₂O₇¹⁶.

II. MODEL HAMILTONIAN

We first consider the full interaction Hamiltonian, which is given by

$$\mathcal{H}_{I} = U \sum_{i\alpha} n_{i\alpha\uparrow} n_{i\alpha\downarrow} + (U' - \frac{1}{2}J) \sum_{i} n_{i1} n_{i2}$$
$$- 2J \sum_{i} \vec{s}_{i1} \cdot \vec{s}_{i2} + J \sum_{i} c^{\dagger}_{i1\uparrow} c^{\dagger}_{i1\downarrow} c_{i2\downarrow} c_{i2\uparrow}$$
$$- J \sum_{i\alpha} \vec{s}_{i\alpha} \cdot \vec{S}_{i} + V \sum_{\langle ij \rangle} (n_{i1} + n_{i2})(n_{j1} + n_{j2}),$$

where U, U' are on-site intra- and inter- orbital direct Coulomb repulsive interactions, respectively, and J > 0the exchange Coulomb interaction or the Hund's rule coupling. By symmetry, U = U' + 2J. V is the nearestneighbor (NN) site Coulomb interaction. $\vec{s}_{i\alpha}$ is the spin of an electron of orbital α at site i. We denote $\alpha = 1$ for $d_{x^2-y^2}$ orbital and $\alpha = 2$ for $d_{3r^2-z^2}$ orbital. \vec{S}_i is the spin- $\frac{3}{2}$ of three localized t_{2g} electrons at site i, and $n_{i\alpha} = n_{i\alpha\uparrow} + n_{i\alpha\downarrow}$ is the total electron number operator for a given orbital. In our model, the inter-orbital Coulomb repulsion between e_g and t_{2g} electrons is a constant, which can be absorbed into the chemical potential.

In the large Hund's coupling limit, where U, U', J are much larger than the kinetic energy term H_0 below, we shall assume, however, $U^\prime-J$ to be comparable with the kinetic energy, and may even be treated as a perturbation from a technical point of view. We may argue for this limit that in a metallic phase, the Coulomb interaction U' has a good screening, while the Hund's coupling J is not screened, so that U' - J could be small. In this limit, we follow Ref. 2 to assume that $\vec{s}_{i\alpha}$ is parallel to \vec{S}_i , and doubly occupied e_q electrons on the same site is allowed because it costs an energy of U' - J. Since the local spin degrees of freedom of e_a electrons are frozen, the e_g electrons behave like spinless fermions. Note that the spin degrees of freedom of the e_q electron is frozen only locally, and the spins at different Mn sites, hence the spins of e_q electrons at different sites, may have different polarizations. H_I in the large Hund's coupling limit then takes the form,

$$H_I = U_0 \sum_{i} n_{i1} n_{i2} + V \sum_{\langle ij \rangle} (n_{i1} + n_{i2})(n_{j1} + n_{j2}), \quad (1)$$

with $U_0 = U' - J$, and the spin polarization of the e_g electrons is implied.

The kinetic energy term of the e_g electrons can be described by a NN hopping matrix of the two e_g -orbitals. The single particle part of the Hamiltonian reads,

$$H_0 = -\sum_{\langle ij\rangle,\alpha,\beta} t^{\alpha,\beta}_{i\sigma_i,j\sigma_j} (c^{\dagger}_{i\alpha\sigma_i}c_{j\beta\sigma_j} + H.c.), \qquad (2)$$

where σ_i is the spin orientation of the t_{2g} electrons at site *i*. The hopping integrals between the two sites depend on the relative spin orientation of the two spins². In the

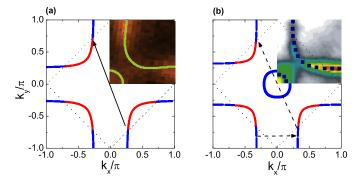


FIG. 1. FS of the spinless fermion model H_0 . (a) is for e_g electron density n=0.5 per site, and (b) is for n=0.6. Red and blue colors on the Fermi sheets represent the states mostly orbital $d_{x^2-y^2}$ or $d_{3z^2-r^2}$, respectively. The upper-right $\frac{1}{4}$ BZ in (a) and (b) show the FS observed in the ARPES experiments on single-layered La_{0.5}Sr_{1.5}MnO₄¹³ and on bilayer La_{1.2}Sr_{1.8}Mn₂O₇¹⁷, respectively. The colors used in ARPES data represent intensity, while the blue dots in (b) are added here to guide the eyes.

semi-classical limit, one will have $t_{i\sigma_i,j\sigma_j}^{\alpha,\beta} = \cos\left(\frac{\theta_{ij}}{2}\right)t_{ij}^{\alpha,\beta}$ with θ_{ij} the relative angle of the two spins at sites *i* and j^{18} .

The solution of H_0 strongly depends on the spin configurations of the localized t_{2g} electrons. Here we consider a high temperature phase where the spins are random, and approximate $\cos\left(\frac{\theta_{ij}}{2}\right) \approx \langle \cos\left(\frac{\theta}{2}\right) \rangle$, which is an averaged value of the solid angle and is independent of the pair $\langle ij \rangle$. Then we have $t_{i\sigma_i,j\sigma_j}^{\alpha\beta} = \langle \cos\left(\frac{\theta}{2}\right) \rangle t_{ij}^{\alpha\beta}$, and H_0 is reduced to a usual tight-binding model for spinless fermions^{19,20}. The pre-factor $\langle \cos\left(\frac{\theta}{2}\right) \rangle$ represents a reduction of the hopping integral due to the random spins²¹. Note that the average value of $\cos\left(\frac{\theta}{2}\right)$ in the solid angle space is 2/3. H_0 then can be written as,

$$H_0 = -\left\langle \cos\left(\frac{\theta}{2}\right) \right\rangle \sum_{\vec{k}\alpha\beta} 2t^{\alpha\beta} \gamma_{\alpha\beta}(\vec{k}) c^{\dagger}_{\vec{k}\alpha} c_{\vec{k}\beta}, \qquad (3)$$

where $t^{\alpha\beta}$ is the hopping integral along the x-axis. $\gamma_{11} = \gamma_{22} = \gamma_+, \ \gamma_{12} = \gamma_{21} = \gamma_-, \ \text{and} \ \gamma_{\pm}(\vec{k}) = \cos k_x \pm \cos k_y.$ In what follows, we shall study $H = H_0 + H_I$ by solving H_0 first and studying the effect of H_I in Eq. (1) from a weak-coupling approach.

 ${\cal H}_0$ can be diagonalized and the eigen-energy is given by

$$\epsilon_{\pm} = -\langle \cos\theta/2 \rangle (t^{11} + t^{22})\gamma_{+}(\vec{k}) \\ \pm \sqrt{(t^{11} - t^{22})^{2}\gamma_{+}(\vec{k})^{2} + 4(t^{12})^{2}\gamma_{-}^{2}}.$$

The hopping matrix elements are related by Slater-Koster formalism²² if we consider the direct hopping between the two NN Mn sites, from which we obtain $t^{22} = t^{11}/3$ and $t^{12} = t^{21} = -t^{11}/\sqrt{3}$. Hereafter, we will take $\langle \cos \theta/2 \rangle t^{11}$ as the energy unit.

Fig. 1(a) shows the calculated FS for the quarter filled e_g electrons, namely 0.5 electron per Mn-site, relevant to the single layer La_{0.5}Sr_{1.5}MnO₄. As we can see, a large segment of the FS is quite flat, and there is a clear nesting at the wave vector $\vec{q} = (\pi/2, \pi/2)$, which suggests possible instabilities toward ordered states. Fig. 1(b) shows the FS for electron number 0.6 per Mn site, corresponding to the electron density of the bilayer compound La_{1.2}Sr_{1.8}Mn₂O₇¹⁷, where the bilayer splitting can be neglected. It is seen that the shape of the FS in each plot is in good agreement with the ARPES results.

III. ORBITAL DENSITY-WAVE INSTABILITY

We now study the effect of H_I . We will first identify the most plausible instabilities by using the random phase approximation (RPA) analysis. We then apply a mean field approach to examine the phase transitions. To study the density-wave instabilities, we define the following orbital (o) and charge (c) density operators,

$$\rho_i^o = n_{i+} - n_{i-} = c_{i1}^{\dagger} c_{i2} + c_{i2}^{\dagger} c_{i1},
\rho_i^c = n_{i+} + n_{i-} = c_{i1}^{\dagger} c_{i1} + c_{i2}^{\dagger} c_{i2},$$
(4)

where the orbitals + and - are linear combinations of the orbitals $d_{x^2-y^2}$ and $d_{3z^2-r^2}$, $c_{i\pm}^{\dagger} = \frac{1}{\sqrt{2}}(c_{i1}^{\dagger}\pm c_{i2}^{\dagger})$. As it will become clear later, the orbital ordering in this problem is associated with orbitals + and -, instead of 1 and 2. We introduce a static susceptibility matrix $\hat{\chi}$, whose element is defined as

$$\chi_{\alpha\alpha',\mu'\mu}(q) = \frac{1}{2} \int_0^\beta d\tau \left\langle T_\tau \rho_{\alpha\alpha'}(\vec{q},\tau) \rho_{\mu\mu'}(-\vec{q},0) \right\rangle, \quad (5)$$

where $\rho_{\alpha\alpha'}(\vec{q}) = \sum_{\vec{k}} c^{\dagger}_{\vec{k}+\vec{q},\alpha} c_{\vec{k},\alpha'}.$

The orbital and charge susceptibilities are then given by

$$\chi^{o}(\vec{q}) = \frac{1}{2} \sum_{\alpha\mu} \chi_{\alpha\bar{\alpha},\mu\bar{\mu}}(\vec{q}),$$

$$\chi^{c}(\vec{q}) = \frac{1}{2} \sum_{\alpha\mu} \chi_{\alpha\alpha,\mu\mu}(\vec{q}).$$
 (6)

Within the RPA, we have $\hat{\chi} = (\hat{I} + \hat{\chi}^{(0)}\hat{U}^c)^{-1}\hat{\chi}^{(0)}$, where \hat{I} is an identity operator, and $\hat{\chi}^{(0)}$ is the matrix of the bare susceptibility,

$$\chi^{(0)}_{\alpha\beta,\mu\nu}(\vec{q}) = \frac{1}{N} \sum_{\vec{k}mn} a^{\alpha*}_{m}(\vec{k} + \vec{q}) a^{\beta}_{n}(\vec{k}) a^{\nu*}_{n}(\vec{k}) a^{\mu}_{m}(\vec{k} + \vec{q}) \\ \times [f(\epsilon_{n}(\vec{k} + \vec{q})) - f(\epsilon_{m}(\vec{k}))] / [\epsilon_{m}(\vec{k}) - \epsilon_{n}(\vec{k} + \vec{q}) + i\eta],$$

where m and n are the band indices, and $a_m^{\alpha}(\vec{k}) = \langle \alpha, \vec{k} | m, \vec{k} \rangle$ is the orbital weight. We arrange the matrix index from 1 to 4 as $(\alpha\beta) = (11)$, (22), (12), and (21). The interaction matrix \hat{U}^c is of the form $\hat{U}^c = \hat{U}^1 \oplus \hat{U}^2$, where $\hat{U}^1 = V(\vec{q})\sigma_0 + (V(\vec{q}) + U_0)\sigma_1$, and $\hat{U}^2 = -U_0\sigma_0$ with σ_0 an identity matrix and σ_1 the first Pauli matrix.

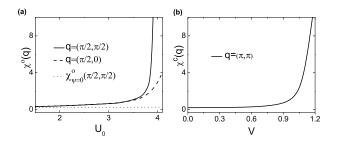


FIG. 2. T = 0 RPA susceptibilities. (a) Orbital susceptibility $\chi^{o}(\vec{q})$ at $\vec{q} = (\pi/2, \pi/2)$ and $(\pi/2, 0)$ for orbital ordering between + and - with V = 0. The dotted line is the susceptibility for orbital ordering between orbitals 1 and 2. (b) Charge susceptibility $\chi^{c}(\vec{q})$ at $\vec{q} = (\pi, \pi)$ with $U_0 = 0$.

In the matrix representation described above, the upper-left 2 by 2 block in $\hat{\chi}$ describes charge part and the lower-right block describes the orbital part, as we can see from Eqs. (6). While \hat{U}^c is block diagonal, $\chi^{(0)}(\vec{q})$ is generally not block diagonal, so that the charge and orbital are coupled in the response functions. A special case is at $q_x = \pm q_y$, where the off-diagonal components of $\hat{\chi}$ van-ishes due to the symmetry in the band structure²³, which makes the study of the instability at $\vec{q} = (\pi/2, \pi/2)$ and $\vec{q} = (\pi, \pi)$ simpler. In this case, the inter-orbital nesting connecting the FS segments with different orbital character, favors the \pm orbital ordering. To illustrate this point, we define orbitals $c^{\dagger}_{\alpha} = \cos(\psi)c^{\dagger}_{1} + \sin(\psi)c^{\dagger}_{2}$ and $c^{\dagger}_{\beta} = \sin(\psi)c^{\dagger}_1 - \cos(\psi)c^{\dagger}_2$, with orbital density $\rho^o_{\psi} =$ $c^{\dagger}_{\alpha}c_{\alpha} - c^{\dagger}_{\beta}c_{\beta}$. In the vicinity of orbital-density-wave instability, because of the dominant role of inter-orbital nesting, we have $\chi_{\psi}^{o} \approx \cos(\psi) \sin(\psi) \sum_{\alpha\mu} \chi_{\alpha\bar{\alpha},\mu\bar{\mu}}$, which reaches its maximum with $\psi = \pi/4$. Therefore the ordered orbitals are + and - (for a more detailed discussion, see Ref. 24).

We have found three types of instabilities in our calculations, namely the orbital ordering at $(\pi/2, \pi/2)$ and at $(\pi/2, 0)$, and the charge ordering at (π, π) . Note that the orbital orderings are related to the FS nesting, while the charge ordering is not. In Fig. 2 we plot the susceptibilities at corresponding wave vectors as functions of interaction strengths. As we can see, the orbital susceptibilities at $(\pi/2, \pi/2)$ and $(\pi/2, 0)$ are greatly enhanced by the inter-orbital repulsion U_0 , and the susceptibility at $(\pi/2, \pi/2)$ is much larger at large U_0 with a critical value of $U_0 \approx 4$ for the ordering. Note that the orbital susceptibility based on the ordering between orbitals $d_{x^2-y^2}$ and $d_{3z^2-r^2}$, $\chi^o_{\psi=0}(\pi/2,\pi/2)$, is much weaker as we can see from the dotted line in Fig. 2(a). For the charge ordering at (π, π) , as plotted in Fig. 2(b), χ^c diverges at $V \approx 1.1$, which indicates a phase transition to (π, π) charge ordering.

The picture of nesting-induced density wave could also be applied to understand the ordering of the bilayer manganite $La_{1.2}Sr_{1.8}Mn_{1.2}O_7$ which has a ferromagneticmetal ground state. Since the bilayer splitting is not observed in ARPES experiments^{14,16}, we simply ignore it. The FS with orbital character is shown in Fig. 1(b). As seen there are basically two nesting wave vectors, the intra-orbital one is $q_1 = (0.6\pi, 0)$, and the interorbital one is $q_2 = (0.6\pi, 0.6\pi)$. It is claimed that q_1 is the charge-ordering wave vector¹⁵, which is consistent with our understanding that intra-orbital nesting favors CDW. The nesting at q_2 should induce an orbital order, but so far there is no experimental evidence for this ordering. Interestingly, peaks of static susceptibility at wave vectors around q_2 are reported in a first principle study²⁵.

IV. PHASE DIAGRAM AND PHASE TRANSITION

The RPA calculations above have indicated two possible major instabilities, the $(\pi/2, \pi/2)$ orbital order (OO) and (π, π) charge order (CO). Below we use a mean field approach to examine the interplay between the two orderings. We introduce two mean fields

$$\langle \rho_i^o \rangle = \left\langle c_{i1}^{\dagger} c_{i2} + c_{i2}^{\dagger} c_{i1} \right\rangle = \rho_o \cos(\mathbf{q}_1 \cdot \mathbf{r}_i + \phi),$$

$$\langle \rho_i^c \rangle = \left\langle c_{i1}^{\dagger} c_{i1} + c_{i2}^{\dagger} c_{i2} \right\rangle = \rho_c \cos(\mathbf{q}_2 \cdot \mathbf{r}_i) + \bar{\rho}, \quad (7)$$

with $\mathbf{q}_1 = (\pi/2, \pi/2)$, $\mathbf{q}_2 = (\pi, \pi)$, and $\bar{\rho} = 0.5$. ρ_o and ρ_c are the order parameters of charge and orbital, respectively, while ϕ is the phase shift in the real space of the orbital order. The mean field Hamiltonian then reads

$$H_{\rm MF} = H_0 - \frac{U_0}{4} \sum_{\mathbf{k}} \left[\rho_o e^{i\phi} (c^{\dagger}_{\mathbf{k},2} c_{\mathbf{k}+\mathbf{q}_1,1} + c^{\dagger}_{\mathbf{k},1} c_{\mathbf{k}+\mathbf{q}_1,2}) + H \right] - 4(V - U_0/8) \rho_c \sum_{\mathbf{k}\alpha} c^{\dagger}_{\mathbf{k},\alpha} c_{\mathbf{k}+\mathbf{q}_2,\alpha}.$$
(8)

The self consistent equations for the mean fields are

$$\rho_{o}e^{i\phi} = \frac{2}{N} \sum_{\mathbf{k}} \left\langle c^{\dagger}_{\mathbf{k}+\mathbf{q}_{1},1}c_{\mathbf{k},2} + c^{\dagger}_{\mathbf{k}+\mathbf{q}_{1},2}c_{\mathbf{k},1} \right\rangle,$$
$$\rho_{c} = \frac{1}{N} \sum_{\mathbf{k}\alpha} \left\langle c^{\dagger}_{\mathbf{k}+\mathbf{q}_{2},\alpha}c_{\mathbf{k},\alpha} \right\rangle. \tag{9}$$

By solving $H_{\rm MF}$ together with the self-consistent equations (9), we obtain the zero temperature phase diagram, which is shown in Fig. 3. In the calculation, we found only two possible phase shift ϕ for the orbital ordering, $\phi = \pi/4$ and $\phi = 0$, which are denoted as OO($\pi/4$) and OO(0), respectively, in the phase diagram. The real space modulation of each phase is sketched in Fig. 3(c). One of the main features of the phase diagram is that the system is in the co-existence phase of CO and OO(0) in a large parameter space of (U_0, V). The phase with just the orbital ordering appears in a tiny phase space with very small V and large U_0 . We also note that there

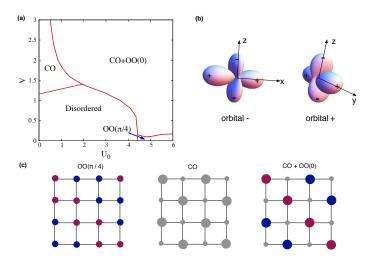


FIG. 3. (a) Phase diagram at zero temperature. CO: chargeordered phase; OO: orbital-ordered phase. (b) Shapes of ordered orbitals + and -. (c) Illustration of the ordered states in real space. Electron charge is represented by the size of the circle. Orbitals are represented by colors: Blue for dominant orbital +, green for dominant orbital -, and grey for orbital-disordered site.

is a sudden change on the orbital ordering phase from $OO(\pi/4)$ in the absence of CO to OO(0) in the presence of CO. Below we shall provide some understanding of the latter. Let us first consider the orbital ordered only phase. The preferred phase $OO(\pi/4)$ may be understood as the result of losing less kinetic energy due to the orbital ordering. The amplitude of the orbital order parameter $\langle \rho_i^o \rangle$ for the OO($\pi/4$) phase is $\rho_o/\sqrt{2}$, while the amplitude for the OO(0) phase is ρ_o . However, the situation is very c. different in the presence of charge ordering. In that case, the local orbital order $\langle \rho_i^o \rangle$ is bound by the local charge density of electrons $\langle \rho_i \rangle$. Because $\langle \rho_i \rangle$ are reduced on some sites, the charge ordering suppresses the OO($\pi/4$) phase. On the other hand, the OO(0) is consistent with and may even be enhanced by the charge ordering. In the limit of strong charge ordering $\rho_c = 1/4$, the kinetic energy term diminishes, and $\langle \rho_o \rangle = 1$ in the phase OO(0), in comparison with a maximum value of $\langle \rho_{\alpha} \rangle = 0.5$ in the absence of charge ordering. In other words, the presence of charge order will induce the OO(0) phase. The transition from OO($\pi/4$) phase to CO+OO(0) phase is the first order.

In Fig. 4(a)-(c), we plot the orbital and charge order parameters as functions of V for various U_0 at T = 0. At small $U_0 = 1$, as V increases, CO develops first followed by a co-existent phase with the OO(0) order. At $U_0 = 3$, the transition to the charge and orbital ordered state is simultaneous as V increases, and is first order with clear jumps in the order parameters. At large $U_0 = 5.5$, we have only orbital ordering at small V, and co-existent phase with charge ordering. And at the charge ordering point, the orbital order parameter has a change in both the phase (not shown here but discussed before) and its magnitude. In Fig. 4(d), we show the order parameters

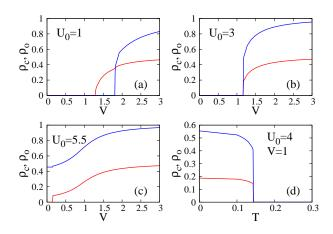


FIG. 4. Panels (a), (b), and (c): V dependence of orbital ordering ρ_o (blue curves) and charge ordering ρ_c (red curves) (a) at $U_0 = 0$; (b) at $U_0 = 3$; (c) at $U_0 = 5.5$. Panel (d): Temperature dependence of orbital ordering ρ_o (blue curves) and charge ordering ρ_c (red curves) at $U_0 = 4, V = 0.5$.

as functions of temperature for $(U_0 = 4, V = 1)$, to illustrate the simultaneous first order phase transition of the orbital and charge orderings at finite temperature²⁶, which may explain the simultaneous orderings observed in experiment of La_{0.5}Sr_{1.5}MnO₄¹⁰.

We now discuss the ordered orbital characters of the single-layered system. Different from the usual rotational invariant spin-1/2 space, the kinetic energy term is not symmetric with respect to the rotation in the pseudo-spin e_g orbital space. Therefore, there is a selection of specific orbitals for the orbital-density-wave ordering. The ordered orbitals have been suggested to be $d_{3x^2-z^2}$ and $d_{3y^2-z^2}^{12,27,28}$. Meanwhile, some x-ray scattering exper-

iments^{29,30} combined with local-density approximation including on-site Coulomb interactions (LDA+U) calculations³⁰ indicate that the orbital ordering is dominated by $d_{x^2-z^2}$ and $d_{y^2-z^2}$, which is also supported by means of x-ray structural analyses³¹. To further examine this issue, we have performed the mean field calculations to examine the ordering between a general linear combination of $d_{3z^2-r^2}$ and $d_{x^2-y^2}$, and have found that the ordering between + and - has the lowest energy, which is also consistent with our RPA analysis. Therefore, in contrast to previous arguments that the ordered orbitals are non-orthogonal, we propose that at temperature $T_N \leq T \leq T_{co}$, the ordered orbitals are orthogonal orbitals + and -, which are essentially equal mixtures of $d_{3z^2-r^2}$ and $d_{x^2-y^2}$. The shape of each orbital is plotted in Fig. 3(b). We note that although our theory is qualitative, the ordered orbitals + and - are actually selected by the symmetry of Hamiltonian. Our results may provide a guideline for further study of more refined numerical approaches such as Monte Carlo simulation^{32,33} and density functional theory calculations 16,30 .

V. SUMMARY

In summary, we have proposed that the basic physics of the high temperature phase in layered manganite $La_{0.5}Sr_{1.5}MnO_4$ may be described by an effective band Hamiltonian. Our theory reveals the essential connection between FS nesting and charge/orbital ordering, and explains the simultaneous phase transition to the charge and orbital ordered state.

ACKNOWLEDGMENTS

Part of the work is supported by Hong Kong RGC grant HKU707010.

- ¹ Y. Tokura and N. Nagaosa, Science **288**, 462 (2000).
- ² E. Dagotto, T. Hotta, and A. Moreo, Physics Reports **344**, 1 (2001), ISSN 0370-1573.
- ³ E. Dagotto, New Journal of Physics **7**, 67 (2005).
- ⁴ J. van den Brink and D. Khomskii, Phys. Rev. Lett. 82, 1016 (1999).
- ⁵ J. van den Brink, G. Khaliullin, and D. Khomskii, Phys. Rev. Lett. 83, 5118 (1999).
- ⁶ I. V. Solovyev and K. Terakura, Physical Review Letters 83, 2825 (1999).
- ⁷ D. V. Efremov, J. van den Brink, and D. I. Khomskii, Nature Materials 3, 853 (2004).
- ⁸ B. J. Sternlieb, J. P. Hill, U. C. Wildgruber, G. M. Luke, B. Nachumi, Y. Moritomo, and Y. Tokura, Phys. Rev. Lett. **76**, 2169 (1996).
- ⁹ Y. Moritomo, Y. Tomioka, A. Asamitsu, Y. Tokura, and Y. Matsui, Phys. Rev. B **51**, 3297 (1995).
- ¹⁰ Y. Murakami, H. Kawada, H. Kawata, M. Tanaka, T. Arima, Y. Moritomo, and Y. Tokura, Physical Review Letters 80, 1932 (1998).

- ¹¹ M. Daghofer, D. R. Neuber, A. M. Ole, and W. von der Linden, physica status solidi (b) **243**, 277 (2006).
- ¹² M. Daghofer, A. M. Oles, D. R. Neuber, and W. von der Linden, Physical Review B 73, 104451 (2006).
- ¹³ D. V. Evtushinsky, D. S. Inosov, G. Urbanik, V. B. Zabolotnyy, R. Schuster, P. Sass, T. Hänke, C. Hess, B. Büchner, R. Follath, et al., Physical Review Letters **105**, 147201 (2010).
- ¹⁴ Y.-D. Chuang, A. D. Gromko, D. S. Dessau, T. Kimura, and Y. Tokura, Science **292**, 1509 (2001).
- ¹⁵ L. Vasiliu-Doloc, S. Rosenkranz, R. Osborn, S. K. Sinha, J. W. Lynn, J. Mesot, O. H. Seeck, G. Preosti, A. J. Fedro, and J. F. Mitchell, Physical Review Letters 83, 4393 (1999).
- ¹⁶ J. Trinckauf, T. Hänke, V. Zabolotnyy, T. Ritschel, M. O. Apostu, R. Suryanarayanan, A. Revcolevschi, K. Koepernik, T. K. Kim, M. von Zimmermann, et al., Physical Review Letters **108**, 16403 (2012).
- ¹⁷ N. Mannella, W. L. Yang, X. J. Zhou, H. Zheng, J. F. Mitchell, J. Zaanen, T. P. Devereaux, N. Nagaosa, Z. Hus-

sain, and Z.-X. Shen, Nature 438, 474 (2005).

- ¹⁸ More carefully studies show that the hopping integral is actually complex and electrons will get nontrivial phases on closed loops, see, E. Muller-Hartmann and E. Dagotto, Phys. Rev. B 54, R6819 (1996) for details. Such a phase can be ignored in the high temperature phase because of the strong thermal fluctuations and decoherences.
- ¹⁹ A. J. Millis, P. B. Littlewood, and B. I. Shraiman, Phys. Rev. Lett. **74**, 5144 (1995).
- ²⁰ W. Koller, A. Prüll, H. G. Evertz, and W. von der Linden, Phys. Rev. B **67**, 104432 (2003).
- ²¹ The broadening in the single particle energy spectrum introduced by randomized effective hopping integrals is much narrower than all of the relevant energy scales, such as the Fermi energy and the interaction strength. Therefore, it is a good approximation to renormalize the bare hopping integrals with the average value of the relative orientation of the local t_{2g} spins.
- ²² J. C. Slater and G. F. Koster, Physical Review **94**, 1498 (1954).
- ²³ The block off-diagonal index can generally be written to be $(\alpha, \alpha, \alpha, \bar{\alpha})$ and its cyclic. Under the exchange of k_x and k_y , we have dispersion $\epsilon_{\pm}(k_x, k_y) = \epsilon_{\pm}(k_y, k_x)$, and the orbital weight $a_n^{\alpha}(k_x, k_y)a_n^{\beta*}(k_x, k_y) = (-1)^{\alpha+\beta}a_n^{\alpha}(k_y, k_x)a_n^{\beta*}(k_y, k_x)$. Therefore at $q_x = q_y$, we have $\chi_{\alpha\alpha,\alpha\bar{\alpha}}^{(0)}(q_x, q_y) = -\chi_{\alpha\alpha,\alpha\bar{\alpha}\bar{\alpha}}^{(0)}(q_y, q_x) = 0$. The same analysis can be applied to show that the other block offdiagonal elements vanish at $\vec{q} = (q_x, \pm q_x)$.

- ²⁴ Z.-J. Yao, J.-X. Li, Q. Han, and Z. D. Wang, Europhysics Letters **93**, 37009 (2011).
- ²⁵ R. Saniz, M. R. Norman, and A. J. Freeman, Physical Review Letters **101**, 236402 (2008).
- ²⁶ Note that the mean field theory predicts a large first order transition, which may change the electronic structure dramatically under the transition. Since mean field theories usually over-estimate the order parameter jumps in the first order phase transition, the interpretation of this should be more cautious.
- ²⁷ A. Mirone, S. S. Dhesi, and G. van der Laan, The European Physical Journal B 53, 23 (2006).
- ²⁸ H. Wu, C. F. Chang, O. Schumann, Z. Hu, J. C. Cezar, T. Burnus, N. Hollmann, N. B. Brookes, A. Tanaka, M. Braden, et al., Physical Review B 84, 155126 (2011).
- ²⁹ S. B. Wilkins, P. D. Spencer, P. D. Hatton, S. P. Collins, M. D. Roper, D. Prabhakaran, and A. T. Boothroyd, Physical Review Letters **91**, 167205 (2003).
- ³⁰ D. J. Huang, W. B. Wu, G. Y. Guo, H.-J. Lin, T. Y. Hou, C. F. Chang, C. T. Chen, A. Fujimori, T. Kimura, H. B. Huang, et al., Phys. Rev. Lett. **92**, 087202 (2004).
- ³¹ D. Okuyama, Y. Tokunaga, R. Kumai, Y. Taguchi, T. Arima, and Y. Tokura, Physical Review B 80, 64402 (2009).
- ³² S. Yunoki, T. Hotta, and E. Dagotto, Physical Review Letters 84, 3714 (2000).
- ³³ C. Şen, G. Alvarez, and E. Dagotto, Physical Review Letters **105**, 97203 (2010).