Early Fire Detection Using HEP and Space-time Analysis

CHEN Junzhou, YOU Yong

School of Information Science & Technology, Southwest Jiaotong University, Chengdu, Sichuan, 610031, China Email:jzchen@swjtu.edu.cn

Abstract—In this article, a video base early fire alarm system is developed by monitoring the smoke in the scene. There are two major contributions in this work. First, to find the best texture feature for smoke detection, a general framework, named Histograms of Equivalent Patterns (HEP), is adopted to achieve an extensive evaluation of various kinds of texture features. Second, the Block based Inter-Frame Difference (BIFD) and a improved version of LBP-TOP are proposed and ensembled to describe the space-time characteristics of the smoke. In order to reduce the false alarms, the Smoke History Image (SHI) is utilized to register the recent classification results of candidate smoke blocks. Experimental results using SVM show that the proposed method can achieve better accuracy and less false alarm compared with the state-of-the-art technologies.

Index Terms—smoke detection, dynamic texture, BIFD, improved LBP-TOPs, SHI.

I. INTRODUCTION

As one of the leading hazards, fire causes grave losses of life and property around the world each year. In order to detect and eliminate fire at very early stage, during the past decades, different kinds of technologies are developed by researchers. However, traditional methods usually depend on heat sensors, optical sensors (ultraviolet, infrared), ion sensors, or thermocouples. These sensors suffer from the transport delay of the fire (heat or smoke particles) to the sensor, and cannot work effectively if the fire is far away. Moreover, these sensors can not provide the situation and development of the fire for validation and rescue.

With the increasingly wide usage of video surveillance systems, in recent years, video based fire detection technologies received much attentions from researchers. Smoke is usually generated before flames and can be observed from a great distance, it is an important sign for early fire detection. Since the video camera can accomplish real-time monitoring in a large range, the smoke of uncontrolled fire can be easily observed by

it. Therefore, video based technologies are much more competent in fire detection especially for large and open areas.

Many methods are proposed for fire detection in the field of view of the camera [1]. Color models of fire and smoke pixels was introduced by Chen et al. [2] [3], the estimated candidate fire and smoke regions were verified by dynamical measuring of their growth and disorder. False alarms are inevitable if the scene has fire-colored moving objects due to no usage of texture information. Toreyin et al. [4] proposed a wavelet based realtime smoke detection algorithm, in which both temporal and spatial wavelet transformations were employed. The temporal wavelet transformation was used to analysis the flicker of smoke like objects, while the spatial wavelet transformation was implemented to calculate the decrease in high frequency content corresponding to edges caused by the blurring effect of smoke. The boundary roughness [5] was introduced to improve the performance of [4], three-state Markov models were trained to discriminate between smoke and non-smoke pixels. Liu and Ahuja [6] proposed spectral, spatial and temporal models for fire detection. Fourier Descriptors (FD) were used to represent fire shapes but FD is sensitive to noise. Celik et al. Yuan [7] presented a real-time video smoke detection method using an accumulative motion model, but it can not detect smoke drifting in any direction. In [8] Zhang et al. presented a real-time forest fire detection system using dynamic characteristics of fire regions. Maruta et al. [9] considered that the image information of smoke is a self-affine fractal, local Hurst exponent was extracted to analyze the self-similarity of suspect smoke region. In [10], Yuan proposed an effective feature vector by concatenating the histogram sequences of Local Binary Pattern (LBP) and Local Binary Pattern Variance (LBPV) pyramids, and a BP neural network was used for smoke detection. Ko et al. [11] detected candidate fire regions by motion and color, and created a luminance map to remove non-fire pixels. SVM classifier was used for final decision. In [12], a double mapping framework is proposed by Yuan to extract partition based features of smoke, AdaBoost was employed to enhance the performance of classification.

Due to the arbitrary shapes of smoke, illumination and intra-class variations, occlusions and etc., video base smoke detection is still a challenging task. Being enlightened on the fact that human can easily recognize the existence of smoke only according to dynamic characteristics observed, in this paper, we concentrate on study the dynamic characteristics feature extraction methods for video based smoke detection. The remainder of this paper is organized as follows. Section II presents the details of the algorithms. Section III illustrates the performance of the proposed method is evaluated and compared with some state-of-the-art technologies. In section IV, a brief conclusion is presented.

II. ALGORITHMS

The proposed video smoke detection algorithm is depicted as the following:

- 1) Detect the candidate smoke blocks by color and motion.
- Verify the candidate smoke blocks by the accumulative motion orientation.
- 3) Verify the candidate smoke blocks by the texture feature based on *Histograms of Equivalent Patterns* (HEP).
- Verify the candidate smoke blocks by space-time feature.
- 5) Verify the candidate smoke blocks by *Smoke History Image* (SHI).

It worth to mentioned that we used the SVM [13] classifier for the experimental evaluation, the accuracy of the SVM is largely dependent on the selection of its parameters, particularly C and Gamma. Therefore, we adopted the five couples of C and Gamma which have been used in texture classification problems. These five couples include Kim's [14] (2, 100), Rajpoot's [15] (0.001, 1), Li's [16] (50, 1000), (0.5, 1000) and (0.02, 1000). At the same time, we randomly select half of dataset for training and the left for test. Each couple parameters repeat 10 times, then compute the mean accuracy as the final accuracy.

A. Candidate smoke block detection

In order to get candidate smoke regions for further estimation, moving detection and characteristics of smoke color are used. Each video frame is divided into non-overlapped blocks. Supposed that image width, image

height, block width and block height are I_w , I_h , B_w and B_h , respectively. The row number N_r and column number N_c of blocks in each frame are calculated by:

$$N_r = \lfloor \frac{I_h}{B_h} \rfloor \tag{1}$$

$$N_c = \lfloor \frac{I_w}{B_w} \rfloor \tag{2}$$

where $\lfloor \rfloor$ is an operator of truncating a floating point number to get an integer number.

Block B_{ij} of t-th frame is regard as a moving block

$$\sum_{(x,j)\in B_{ij}} [f(x,y,t) - f(x,y,t-1)] > T_B$$
 (3)

where T_B is a predetermined threshold, and block B_{ij} is on the *i*-th row and *j*-th column in the video.

Then, the estimated moving blocks are verified by several rules of smoke color in RGB color space [7].

B. Accumulative Motion Orientation

Since the smoke of fire commonly move upward due to high temperature, motion orientation information is helpful for fire detection. In this paper, the block based Accumulative Motion Orientation (AMO) proposed in [7] is adopted to analysis motion of the candidate smoke regions. The orientation of motion is discretized into 8directions: 0, 45, 90, 135, 180, 225, 270 and 315 degrees. These discrete directions are coded as 1, 2, 3, 4, 5, 6, 7 and 8, respectively. The 3-pixel searching displacement as described in Fig.1 is applied at each direction to find the sift orientation of the candidate smoke regions. The estimated temporal motion orientation histogram $\mathcal{H}(i,j,t)$ were accumulated in a sliding time window W_t to enhance the accuracy. The ratio of the sum of frequencies at upward motion directions to the sum at all directions are calculated by equation (4), where \mathcal{H}_B is the histogram of accumulative motion orientation of block B. The block with $UMR < T_U$ is regard as non-smoke. Where T_U is a predefined threshold. In our implementation, $T_U = 0.55$ is used.

$$UMR = \frac{\sum_{\theta=2}^{4} \mathcal{H}_B(\theta)}{\sum_{\theta=1}^{8} \mathcal{H}_B(\theta)}$$
(4)

C. Texture descriptor for smoke block classification

The candidate smoke blocks are further inspected by using texture feature. In order to find a proper texture descriptor, *Histograms of Equivalent Patterns* (HEP) [17], is adopted to achieve a comprehensive evaluation of texture features for smoke detection. In HEP, a texture

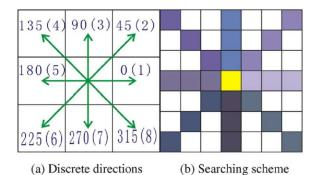


Fig. 1. Discrete direction and searching scheme of AOM

descriptor is defined as a function F that receives an image I and returns a vector h.

$$h = F(I) \tag{5}$$

The k-th element of h can be expressed as the following:

$$h_k = \frac{1}{D} \sum_{m=m_{min}}^{m_{max}} \sum_{n=n_{min}}^{n_{max}} \delta[f(x_{m,n}^{\Omega}, \theta) - k]$$
 (6)

Where m and n represent row- and column-wise pixel indices, $x_{m,n}^{\Omega}$ is the neighbourhood $\Omega_{m,n}$ around (m,n). θ a vector of parameters computed from the whole image. D a normalizing factor, f a generic function that returns an integer between 0 and K. δ the function defined as bellow:

$$\delta(x) = \begin{cases} 1 & x = 0\\ 0 & Otherwise \end{cases} \tag{7}$$

As a unifying framework, a large number of state-of-the-art texture descriptors have been implemented in HEP. For the sake of efficiency, we selected 22 descriptors with dimensions less than 1024. The details of these texture descriptors are shown in Table.I. The performances of the above descriptors are compared in regard of four aspects: recognition rate, extraction time (the time of feature extraction for all the test images), feature dimensions and recognition time (the time of recognition for all the test images) using the YUAN's dataset (see Fig.2 for examples) which has 2592 smoke pictures and 1500 non-smoke pictures. We randomly select half of them for training and the remainders for testing.

The SVM classifier with the five different pairs of parameters (discussed at the beginning of section II) are employed. The highest classification accuracy of each descriptor is presented in Fig.3.

TABLE I Summary of texture descriptors belonging to the HEP (G is the number of gray levels).

Name	Acronym	Dims	Year
Gray Level Differences	GLD	G	1976
Rank Transform	RT	9	1994
Reduced Texture Unit	RTU	45	1995
Local Binary Patterns	LBP	256	1996
Simplified Texture Spectrum	STS	81	2003
Simplied texture units (+)	STU+	81	2003
Simplied texture units (x)	STUx	81	2003
Modified Texture Spectrum	MTS	16	2003
Improved Local Binary Patterns	ILBP	511	2004
3D Local Binary Patterns	3DLBP	1024	2006
Center-symmetric Local Binary	CS-	16	2006
Pattern	LBP		
Median Binary Patterns	MBP	511	2007
Local Ternary Patterns	LTP	1024	2007
Centralized Binary Patterns	CBP	32	2008
Improved Centre-Symmetric Local Binary Patterns(D)	D-LBP	16	2009
Improved Centre-Symmetric Local Binary Patterns(ID)	ID-LBP	16	2009
Improved Local Ternary Patterns	ILTP	1024	2010
Binary Gradient Contours (1)	BGC1	255	2011
Binary Gradient Contours (2)	BGC2	225	2011
Binary Gradient Contours (3)	BGC3	255	2011
Center-symmetric Texture Spectrum	CS- TSDelta	81	2011
Gradient-based Local Binary Patterns	GLBP	256	2011

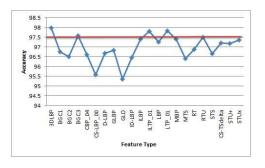


Fig. 3. The Classification Accuracy of 22 Texture Descriptors.

It can be seen that all the 22 descriptors perform well (\geq 95%) in regard of classification accuracy. The highest classification accuracy (97.98%) is obtained by using 3DLBP. The extraction time and dims of these descriptors are illustrated in Fig.4 and Fig.5. Since there is no descriptor can perform the best in all the aspects, three criterion (Accuracy \geq 97.5%, Extraction time \leq 20s and dims \leq 256. Indicated by the red line in each corresponding figure) are utilized to find suitable descriptors. Only two descriptors, BGC3 and RTU, left. Table II show details of them for comparison. Since BGC3 is faster and more accurate than RTU, it is chose for the smoke block verification in our algorithm. Some




Fig. 2. Examples of the image dataset, the first row are smoke images, others are non-smoke.

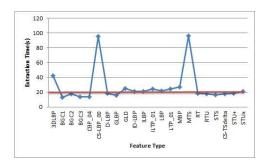


Fig. 4. The Extraction Time of of 22 Texture Descriptors.

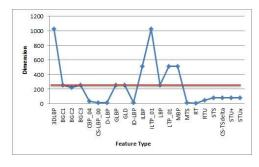


Fig. 5. The Dims of 22 Texture Descriptors.

examples of smoke detection results using BGC3 are shown in Fig.6.

D. Space-time Feature Analysis

To avoid false alarm, spatial appearance and temporal dynamics is combined for further verification of the suspected smoke blocks.

1) Block Based Inter-Frame Difference: In [18], Chen et al. proposed space-time feature to analyze the inter-

Name	Accuracy	Extraction Time	Dims	Recognition Time
BGC3	97.58	13.78	255	0.32
RTU	97.50	17.72	45	0.02

TABLE III VIDEOS OF TRAINING DATA

Video	Total videos	Total frames used	Total number of BDAs
Smoke	9	320	4697
Non-smoke	8	480	11788

frame variations of the candidate smoke blocks. A brief description is illustrated in Fig. 7. Let $\mathbb{B}_{p,k}$ be the k-th block estimated as smoke candidate block in p-th frame \mathbb{F}_p . The differences of the corresponding blocks between adjacent frames from \mathbb{F}_{p-q+1} to \mathbb{F}_p are calculated as

$$BDA_{p,q,k} = \{DIF_{p-q+1,p-q+2,k}, \\ DIF_{p-q+2,p-q+3,k}, ..., DIF_{p-1,p,k}\}$$
 (8)

$$DIF_{i,j,k} = |\mathbb{B}_{i,k} - \mathbb{B}_{j,k}| \tag{9}$$

where $DIF_{i,j,k}$ is the difference between the corresponding blocks of the \mathbb{F}_i and \mathbb{F}_j .

Hu moment [19] and Color moment [20] are implemented to construct dynamic feature of the candidate smoke blocks as described in equation (10) and (11) respectively. In which, $h_{i,k}$ is i-th Hu moment of the k-th DIF of the BDA; μ_k , σ_k and s_k are the mean, variance and skewness of k-th DIF of the BDA respectively.

$$BIFD_{Hu} = \{h_{1,1}, h_{2,1}, h_{3,1}, h_{4,1}, h_{5,1}, h_{6,1}, h_{7,1}, \cdots, h_{1,q-1}, h_{2,q-1}, h_{3,q-1}, h_{4,q-1}, h_{5,q-1}, h_{6,q-1}, h_{7,q-1}\}$$
(10)

$$BIFD_{CM} = \{ \mu_1, \sigma_1, s_1, \mu_2, \sigma_2, s_2, \\ \cdots, \mu_{q-1}, \sigma_{q-1}, s_{q-1} \}$$
 (11)

The performance of smoke block classification of $BIFD_{Hu}$ and $BIFD_{CM}$ are evaluated on a dataset (see Table III) by SVM with different values of gamma and C. The corresponding results are presented in Fig. 8. As $BIFD_{CM}$ achieves higher classification accuracy in all the configurations, it is selected as the feature to describe the inter-frame variation.




Fig. 6. Examples of Smoke Detection Results Using BGC3.

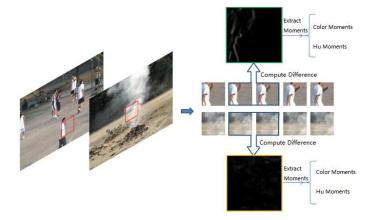


Fig. 7. The process of BIFD feature extraction.

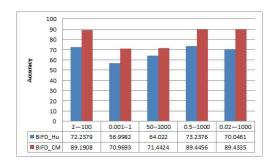


Fig. 8. The accuracy comparison between ${\it BIFD}_{Hu}$ and ${\it BIFD}_{CM}$.

2) Descriptors on Three Orthogonal Planes: The LBP-TOP [21] was proposed to calculate the Local Binary Pattern (LBP) from Three Orthogonal Planes (TOP), denoted as XY, XT and YT. The operator is defined as

$$\mathbf{LBP-TOP}_{P_{XY},P_{XT},P_{YT},R_X,R_Y,R_T} \qquad (12)$$

where the notation $(P_{XY}, P_{XT}, P_{YT}, R_X, R_Y, R_T)$ denotes a neighborhood of P points equally sampled on a circle of radius R on XY, XT and YT planes respectively. Fig. 9 illustrates the procedure of the LBP-TOP descriptor extraction. In such a scheme, LBP encodes appearance and motion in three directions, incorporating spatial information in XY and spatial temporal cooccurrence statistics in XT and YT (see equation 13, 14 and 15). The three statistics are concatenated into a single histogram as equation (16).

$$LBP_{XY} = LBP_{uniform}(XY) \tag{13}$$

$$LBP_{XT} = LBP_{uniform}(XT)$$
 (14)

$$LBP_{YT} = LBP_{uniform}(YT) \tag{15}$$

$$LBP-TOP = \{LBP_{XY}, LBP_{XT}, LBP_{YT}\}$$
 (16)

From the inspiration of LBP-TOP, we construct new TOP descriptors by substituting the LBP of equation (16) for another descriptor \mathfrak{X} . According to the evaluation in section II-C, the EOH, RTU and BGC3 are employed.

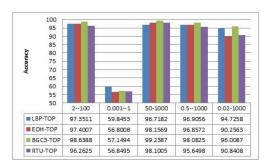


Fig. 10. The detection accuracy of different TOP descriptors.

TABLE IV
THE COMPARISON BETWEEN LBP-TOPS ON DIMS, EXTRACTION
TIME, RECOGNITION TIME AND SUM TIME

Feature Type	LBP-TOP	EOH-TOP	BGC3-TOP	RTU-TOP
Dims	177	48	765	135
Extraction Time	0.018	0.005	0.007	0.007
Recognition Time	0.0006	0.0007	0.012	0.001
Total Time	0.0186	0.0057	0.019	0.008

Fig. 9 illustrates the process of feature extraction. Fig. 10 shows the corresponding classification results using SVM with different values of gamma and C on the dataset introduced in section II-D1. A more detailed comparison can be found in Table IV. In most cases, the propose new TOP descriptors obtain higher degree of classification accuracy. Since EOH-TOP has less dims and computation cost, it is utilized in our smoke detection system.

E. Block-based Smoke History Image

At the final step of our smoke detection method, we proposed an algorithm which computes a confidence value using the current and historical classification results of candidate smoke blocks to reduce the false alarm. Inspired by Motion History Image (MHI) [22], [23], we construct a static image template in which the pixel intensity is a function of the recency classification results, namely Smoke History Image (SHI). The brighter values indicate the corresponding blocks are more recently been classified as smoke candidates. SHI have a max value T, if the i-th block is detected as smoke Det(i)=1, then the SHI value of block is set to T, otherwise the SHI value of block minus one.

$$SHI(i) = \begin{cases} T & Det(i) = 1\\ SHI(i) - 1 & Otherwise \end{cases}$$
 (17)

If Det(i) = 1 and the $SHI(i) \ge TH$, the *i*-th block

is finally detected as smoke, otherwise non-smoke.

$$Final(i) = \begin{cases} 1 & Det(i) = 1\&\&SHI(i) \ge TH \\ 0 & Otherwise \end{cases}$$
(18)

Fig. 11 (a) and (b) show a detected smoke candidate (indicated by the green rectangle) and the corresponding SHI image. Finally, the smoke candidate is classified as non-smoke since the corresponding value of SHI is less than the predefined threshold. After the final decision of each frame, the SHI is updated (see Fig. 11 (d)). It can be see that the false positive is removed by using SHI.




Fig. 11. An example of removing false positive by using SHI.

III. RESULT

A. Data Set

To evaluate the performance of the proposed smoke detection system, it is implemented by Matlab 2009a (as described in section II) and tested using a data set with 72 smoke videos and 79 non-smoke videos were used (see Fig. 12 for examples). Some videos of the data set were downloaded from the internet and the others were recorded by the authors. Different kinds of burning matters in various scenarios are considered. For instances, video (a) presents cotton rope smoke captured outdoors; video (b) records the smoke of burning leaves, the video (c) shows a video containing white smoke by burning dry leaves in front of groves of bamboo; video Video (d) contains a white smoke near a wasted basket. Fig. 13 illustrates the examples of the smoke detection results. We can see that suspected smoke areas (indicated by red rectangles) were well detected and located in the real smoke regions and the proposed method seldom produced false alarm.

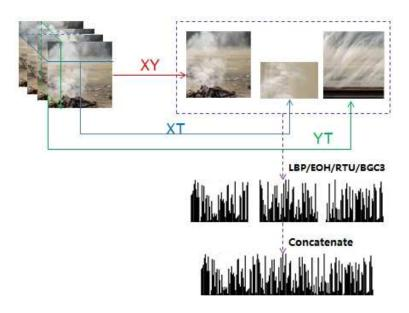


Fig. 9. The construction of LBP-TOP, EOH-TOP, RTU-TOP and BGC3-TOP.




Fig. 12. Examples of the video data set, the first two rows are smoke videos, others are non-smoke.

 $\label{table v} TABLE\ V$ Compared with other methods using smoke videos

Alarm at frame number	Video(a)	Video(b)	Video(c)	Video(d)	Video(e)	Video(f)	Video(g)	Video(h)
Paper [12] Method(2)	75	415	509	89	No alram	78	74	73
Proposed	15	330	274	61	105	41	15	19

TABLE VI
COMPARED WITH OTHER METHODS USING NON-SMOKE VIDEOS

Number of false alarms	Video(i)	Video(j)	Video(k)	Video(l)	Video(m)	Video(n)	Video(o)	Video(p)
Paper [12] Method(2)	0	0	0	0	0	180	110	73
Proposed	0	0	0	0	0	3	0	0




Fig. 13. Examples of smoke detection results.

B. Comparison

The proposed smoke detection system is compared with the method (2) presented in [12], which is demonstrated achieving the best performance in regard of most state-of-the-arts [4], [7]. We follow the evaluation criterions adopted in [12] including: first alarm at frame number and the number of false alarms. The videos shown in Fig. 12 are used for testing, the reminder of the videos are employed for training. Tabel V lists the first alarm comparison results of eight smoke videos. The smaller number of alarm frame indicates the earlier smoke alarm. For all the videos, the proposed method achieves earlier alarms than method [12]. On the other hand, Tabel VI gives false alarm comparison results in eight non-smoke videos. Both methods haven't false alarms in Video (i), (j), (k), (I)and (m). It produces much fewer false alarms in Video(n), (o) and (p) in contrast with [12]. Therefore, in summary, the proposed method provides better performance in smoke detection. Additionally, the average process time is 0.512267 seconds for each smoke frame and 0.451138 seconds for each non-smoke frame on a computer with Intel Core2 P8400 2.26GHZ CPU and 2GB RAM. Since a C++ implementation will 15-30 times faster than the Matlab version, the proposed algorithm can be employed for real-time vision tasks.

IV. CONCLUSION

In this paper, we developed a video based smoke detection system for early fire surveillance. Different kinds of texture features are evaluated using a general frame work name HEP to find the best one for smoke detection. A novel spatial-temporal feature combining block based Inter-Frame Difference $(BIFD_{CM})$ and

improved LBP-TOPs (EOH-TOP, BGC3-TOP and RTU-TOP) is proposed to analyze the dynamic characteristics of the video smoke. The performance of the proposed features is evaluated utilizing SVM classifier. Additionally, the Smoke Histogram Image (SHI) is adapted to reduce the false alarm. Experimental results show better detection accuracy and false alarm resistance are achieved compared with the state-of-the-art technologies.

ACKNOWLEDGMENTS

This work is supported by the National Natural Science Foundation of China (No.61003143) and the Fundamental Research Funds for Central Universities (No.SWJTU12CX094).

REFERENCES

- A. Enis Çetin, Kosmas Dimitropoulos, Benedict Gouverneur, Nikos Grammalidis, Osman Gnay, Y. Hakan Habiboğlu, B. Uğur Töreyin, and Steven Verstockt. Video fire detection - review. *Digital Signal Processing*, 23(6):1827–1843, 2013.
- [2] T.H. Chen, P.H. Wu, and Y.C. Chiou. An early fire-detection method based on image processing. In *Image Processing*, 2004. ICIP'04. 2004 International Conference on, volume 3, pages 1707–1710. IEEE, 2004.
- [3] T.H. Chen, Y.H. Yin, S.F. Huang, and Y.T. Ye. The smoke detection for early fire-alarming system base on video processing. In *Intelligent Information Hiding and Multimedia Signal Pro*cessing, 2006. IIH-MSP'06. International Conference on, pages 427–430. IEEE, 2006.
- [4] B Ugur Toreyin, Yigithan Dedeoglu, and A Enis Cetin. Wavelet based real-time smoke detection in video. In European Signal Processing Conference, pages 4–8, 2005.
- [5] B.U. Toreyin, Y. Dedeoglu, and A.E. Cetin. Contour based smoke detection in video using wavelets. In 14th European Signal Processing Conference EUSIPCO, pages 1–5, 2006.
- [6] T. Celik, H. Demirel, H. Ozkaramanli, and M. Uyguroglu. Fire detection using statistical color model in video sequences. *Journal of Visual Communication and Image Representation*, 18(2):176–185, 2007.

- [7] F. Yuan. A fast accumulative motion orientation model based on integral image for video smoke detection. *Pattern Recognition Letters*, 29(7):925–932, 2008.
- [8] D. Zhang, S. Han, J. Zhao, Z. Zhang, C. Qu, Y. Ke, and X. Chen. Image based forest fire detection using dynamic characteristics with artificial neural networks. In *Artificial Intelligence*, 2009. *JCAI'09. International Joint Conference on*, pages 290–293. IEEE, 2009.
- [9] H. Maruta, A. Nakamura, T. Yamamichi, and F. Kurokawa. Image based smoke detection with local hurst exponent. In *Image Processing (ICIP)*, 2010 17th IEEE International Conference on, pages 4653–4656. IEEE, 2010.
- [10] F. Yuan. Video-based smoke detection with histogram sequence of lbp and lbpv pyramids. Fire safety journal, 46(3):132–139, 2011
- [11] B.C. Ko, K.H. Cheong, and J.Y. Nam. Fire detection based on vision sensor and support vector machines. *Fire Safety Journal*, 44(3):322–329, 2009.
- [12] Feiniu Yuan. A double mapping framework for extraction of shape-invariant features based on multi-scale partitions with adaboost for video smoke detection. *Pattern Recognition*, 45(12):4326–4336, 2012.
- [13] Chih-Chung Chang and Chih-Jen Lin. Libsvm: a library for support vector machines. ACM Transactions on Intelligent Systems and Technology (TIST), 2(3):27, 2011.
- [14] Kwang In Kim, Keechul Jung, Se Hyun Park, and Hang Joon Kim. Support vector machines for texture classification. Pattern Analysis and Machine Intelligence, IEEE Transactions on, 24(11):1542–1550, 2002.
- [15] Kashif M Rajpoot and Nasir M Rajpoot. Wavelets and support vector machines for texture classification. In *Multitopic Confer*ence, 2004. Proceedings of INMIC 2004. 8th International, pages 328–333. IEEE, 2004.
- [16] Shutao Li, James T Kwok, Hailong Zhu, and Yaonan Wang. Texture classification using the support vector machines. *Pattern recognition*, 36(12):2883–2893, 2003.
- [17] Antonio Fernández, Marcos X Álvarez, and Francesco Bianconi. Texture description through histograms of equivalent patterns. *Journal of Mathematical Imaging and Vision*, 45(1):76–102, 2013.
- [18] Junzhou CHEN, Yong YOU, and Qiang PENG. Dynamic analysis for video based smoke detection. *International Journal* of Computer Science Issues, 10(2):298–304, 2013.
- [19] Ming-Kuei Hu. Visual pattern recognition by moment invariants. Information Theory, IRE Transactions on, 8(2):179–187, 1962.
- [20] Markus A Stricker and Markus Orengo. Similarity of color images. In IS&T/SPIE's Symposium on Electronic Imaging: Science & Technology, pages 381–392. International Society for Optics and Photonics, 1995.
- [21] G. Zhao and M. Pietikainen. Dynamic texture recognition using local binary patterns with an application to facial expressions. Pattern Analysis and Machine Intelligence, IEEE Transactions on, 29(6):915–928, 2007.
- [22] J.W. Davis and A.F. Bobick. The representation and recognition of human movement using temporal templates. pages 928–934, 1997.
- [23] A.F. Bobick and J.W. Davis. The recognition of human movement using temporal templates. *Pattern Analysis and Machine Intelligence, IEEE Transactions on*, 23(3):257–267, 2001.

