## arXiv:1407.4535v1 [physics.optics] 17 Jul 2014

## $\mathcal{PT}$ spectroscopy of the Rabi problem

Yogesh N. Joglekar<sup>1</sup>, Rahul Marathe<sup>2</sup>, P. Durganandini<sup>2</sup>, and Rajeev K. Pathak<sup>2</sup>

<sup>1</sup>Department of Physics, Indiana University Purdue University Indianapolis (IUPUI), Indianapolis, Indiana 46202, USA

<sup>2</sup>Department of Physics, University of Pune, Ganeshkhind, Pune 411007, India

(Dated: September 12, 2018)

We investigate the effects of a time-periodic, non-hermitian,  $\mathcal{PT}$ -symmetric perturbation on a system with two (or few) levels, and obtain its phase diagram as a function of the perturbation strength and frequency. We demonstrate that when the perturbation frequency is close to one of the system resonances, even a vanishingly small perturbation leads to  $\mathcal{PT}$  symmetry breaking. We also find a restored  $\mathcal{PT}$ -symmetric phase at high frequencies, and at moderate perturbation strengths, we find multiple frequency windows where  $\mathcal{PT}$ -symmetry is broken and restored. Our results imply that the  $\mathcal{PT}$ -symmetric Rabi problem shows surprisingly rich phenomena absent in its hermitian or static counterparts.

Introduction. A two-level system coupled to a sinusoldally varying potential is a prototypical example of a time-dependent, exactly solvable Hamiltonian, with profound implications to atomic, molecular, and optical physics [1]. When the frequency of perturbation  $\omega$ is close to the characteristic frequency  $\Delta$  of the two-level system - near resonance - the system undergoes complete population inversion for an arbitrarily small strength  $\gamma$  of the potential [2]. The implications of this result to spin magnetic resonance, Rabi flopping [3], and its generalization, namely the Jaynes-Cummings model [4, 5], have been extensively studied over the past half century [6, 7]. Surprisingly, the quantum Rabi problem, where the full quantum nature of the perturbing bosonic field is taken into account, has only been recently solved [8].

The two-level model is useful because it is applicable to many-level systems when the perturbation frequency is close to or resonant with a single pair of levels. As the detuning away from resonance  $|\Delta - \omega|$  increases, the perturbation strength necessary for population inversion increases linearly with it; in a many-level system, with increased potential strength, transitions to other levels have to be taken into account and the resultant problem is not exactly solvable. Therefore, understanding the behavior of a system in the entire parameter space  $(\gamma, \omega)$  requires analytical and numerical approaches. All of these studies are restricted to hermitian potentials.

In recent years, discrete Hamiltonians with a hermitian tunneling term  $H_0$  and a non-hermitian perturbation V that are invariant under combined parity and timereversal ( $\mathcal{PT}$ ) operations have been extensively investigated [9–16]. The spectrum  $\epsilon_{\lambda}$  of a  $\mathcal{PT}$ -symmetric Hamiltonian is real when the strength  $\gamma$  of the non-hermitian perturbation is smaller than a threshold  $\gamma_{PT}$  set by the hermitian tunneling term. Traditionally, the emergence of complex-conjugate eigenvalues that occurs when the threshold is exceeded,  $\gamma > \gamma_{PT}$ , is called  $\mathcal{PT}$  symmetry breaking [17–19]. It is now clear that  $\mathcal{PT}$ -symmetric Hamiltonians represent open systems with balanced gain and loss, and  $\mathcal{PT}$  symmetry breaking is a transition from a quasiequilibrium state ( $\mathcal{PT}$ -symmetric state) to a state with broken reciprocity ( $\mathcal{PT}$ -broken state) [20]. Recent experiments on optical waveguides [21–23] and resonators [24] with amplification and absorption have shown that  $\mathcal{PT}$  systems display a wealth of novel phenomena [25, 26] that are absent in closed or purely dissipative systems. We note that all experiments and most of the theoretical work, with few exceptions [27–29], have only explored systems with static gain and loss potentials.

And what of a system perturbed by a time-periodic gain-loss potential V(t)? What is the criterion for  $\mathcal{PT}$ symmetry breaking? What is the analog of Rabi flopping in such a case? We answer these questions by investigating small, N-site lattices perturbed by a pair of balanced gain-loss potentials  $\pm i\gamma \cos(\omega t)$  located at parity symmetric sites. Such systems can be realized in coupled waveguides with a complex refractive index [22, 23, 28] that varies along the propagation direction, or in coupled resonators [24].

Our primary results are as follows: i) The system can be in " $\mathcal{PT}$ -broken phase" even if the spectrum  $\epsilon_{\lambda}(t)$  of the Hamiltonian H(t) is real at all times. ii) Near every resonance, the  $\mathcal{PT}$  symmetric threshold is reduced from its static value  $\gamma_{PT}$  to the detuning,  $\gamma_{PT}(\omega) \propto |\omega - \Delta|$ ; in particular, it vanishes at the resonance. iii) For any gain-loss strength including  $\gamma \gg \gamma_{PT}$ , the  $\mathcal{PT}$ -symmetric phase is restored at high frequencies  $\omega > \omega_c \propto \gamma$ . iv) At intermediate strengths,  $\gamma \sim \gamma_{PT}$ , the  $\mathcal{PT}$  symmetry is broken in multiple windows in the frequency domain. Thus, a harmonic,  $\mathcal{PT}$ -symmetric perturbation provides a new spectroscopic tool for investigating the level structure of a system.

 $\mathcal{PT}$  phase diagram. The Hamiltonian for an N-site lattice with constant tunneling is

$$H_0 = -\hbar J \sum_{x=1}^{N-1} \left( |x\rangle \langle x+1| + |x+1\rangle \langle x| \right), \qquad (1)$$

where  $|x\rangle$  is a normalized state localized on site x, J is the tunneling rate, and  $\hbar = h/(2\pi)$  is the scaled Planck's constant. The action of the parity operator on the lattice

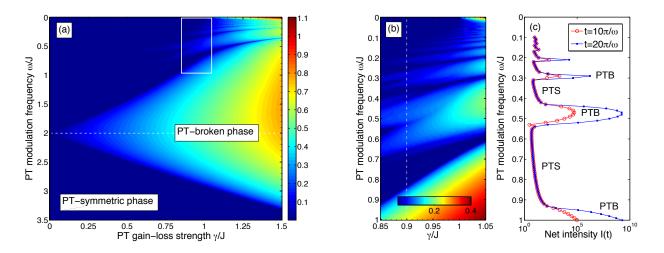


FIG. 1. (color online) (a)  $\mathcal{PT}$  phase diagram of a two-level system in the  $(\gamma, \omega)$  plane; plotted is the largest imaginary part of the spectrum of  $\mathcal{H}$ . The static threshold  $\gamma_{PT}/J = 1$  is suppressed down to zero when the perturbation frequency matches a resonance,  $\omega/J = 2$ . (b) A close-up of the area marked by the white rectangle in panel (a) shows that for moderate  $\gamma/J \sim 1$ , multiple  $\mathcal{PT}$ -symmetric (PTS) and  $\mathcal{PT}$ -broken (PTB) regions occur when  $\omega$  is varied. (c) Maximum of the net intensity  $I(t) = \langle \psi(0) | G^{\dagger}(t) G(t) | \psi(0) \rangle$  at two cutoff times  $t = 10\pi/\omega$  (open red circles) and  $t = 20\pi/\omega$  (solid blue squares), on horizontal logarithmic axis, as a function of  $\omega$  on the vertical axis, at  $\gamma/J = 0.9$  (white dot-dashed line in panel (b)). PTB regions are distinguished by a clear dependence of  $I_{\text{max}}$  on the cutoff.

is given by  $x \to \bar{x} = N + 1 - x$  and the antilinear timereversal operator acts as  $i \to -i$ . The spectrum of  $H_0$  is given by  $\epsilon_n = -2\hbar J \cos(k_n) = -\epsilon_{\bar{n}}$  and the normalized eigenfunctions are  $\psi_n(x) = \langle x | n \rangle = \sin(k_n x) / \sqrt{1 + 1/N}$ where  $k_n = n\pi/(N+1)$  with  $1 \le n \le N$ . The energy differences  $\hbar \Delta_{nm} = \epsilon_n - \epsilon_m > 0$  define the possible resonances for this N-level system. Motivated by the Rabi problem, here we will only consider  $N = \{2, 3, 4\}$ . This system is perturbed by a balanced gain-loss potential

$$V(t) = i\hbar\gamma\cos(\omega t) \left( |x_0\rangle\langle x_0| - |\bar{x}_0\rangle\langle\bar{x}_0| \right) \neq V^{\dagger}(t).$$
 (2)

Eq.(2) implies that at time t = 0,  $x_0$  is the gain or amplification site and  $\bar{x}_0$  is the loss or absorption site. The nonhermitian potential satisfies  $\mathcal{PTV}(t)\mathcal{PT} = V(t)$ . The total Hamiltonian  $H(t) = H_0 + V(t)$  is periodic in time, i.e.  $H(t + 2\pi/\omega) = H(t)$ , and its properties are best analyzed via its Floquet counterpart,  $\mathcal{H} = -i\hbar\partial_t + H$  [30– 32]. In the frequency domain, the non-Hermitian,  $\mathcal{PT}$ symmetric Floquet Hamiltonian is given by

$$\mathcal{H}_{x,x'}^{p,q} = -ip\hbar\omega\delta_{p,q}\delta_{x,x'} - \delta_{p,q}\hbar J(\delta_{x,x'+1} + \delta_{x,x'-1}) + i\hbar\gamma\delta_{x,x'}(\delta_{p,q+1} + \delta_{p,q-1})(\delta_{x,x_0} - \delta_{x,\bar{x}_0})$$
(3)

where  $p, q \in \mathbb{Z}$  denote the Floquet band indices. In practice, a truncated Floquet Hamiltonian with  $|p| \leq N_f$  is used, so that  $\mathcal{H}$  is an  $N(2N_f + 1) \times N(2N_f + 1)$  matrix.

We define  $\mathcal{PT}$ -symmetry breaking as the emergence of complex-conjugate eigenvalues for the Floquet Hamiltonian  $\mathcal{H}$  [27]. As we will show below, this can occur even if the instantaneous eigenvalues  $\epsilon_{\lambda}(t)$  of the time-dependent Hamiltonian H(t) are purely real over the entire period  $T_{\omega} = 2\pi/\omega$ .

Figure 1 is the  $\mathcal{PT}$ -symmetric phase diagram of a twolevel system in the  $(\gamma, \omega)$  plane. Figure 1(a) shows the maximum imaginary part of the spectrum of the Hamiltonian  $\mathcal{H}$  with 101 Floquet bands. The region with zero imaginary part (dark blue) is the  $\mathcal{PT}$ -symmetric phase and the region with nonzero imaginary part (all other colors) is the  $\mathcal{PT}$ -broken phase; the static,  $\omega = 0$ , threshold is given by  $\gamma_{PT}/J = 1$ . Figure. 1(a) has three universal features that appear in systems with larger N as well. The first is a vanishingly small  $\mathcal{PT}$ -symmetric threshold  $\gamma_{PT}(\omega)$  that occurs when  $\omega$  is close to the single resonance frequency for the system,  $\Delta_{21} = 2J$ . The second is the the emergence of  $\mathcal{PT}$ -symmetric phase that occurs at large frequencies [29]  $\omega > \omega_c \propto \gamma$  for any gain-loss strength including  $\gamma/J \geq 1$ . The third feature is the presence of multiple windows along the frequency axis such that the  $\mathcal{PT}$ -symmetry is broken within each window. Fig. 1(b) is a higher resolution close-up of the parameter space marked by the white rectangle in Fig. 1(a). It shows that for a fixed  $\gamma$ , as the frequency of the  $\mathcal{PT}$ potential is changed, multiple  $\mathcal{PT}$ -symmetric and  $\mathcal{PT}$ broken regions emerge. These regions are present both below and above the static threshold.

A complementary method to distinguish the  $\mathcal{PT}$ broken (PTB) region from the  $\mathcal{PT}$ -symmetric (PTS) region is to track the net intensity  $I(t) = \langle \psi(t) | \psi(t) \rangle =$  $\langle \psi(0) | G^{\dagger}(t)G(t) | \psi(0) \rangle$  of an initially normalized state  $| \psi(0) \rangle$ . We obtain the non-unitary time-evolution operator

$$G(t) = Te^{-\frac{i}{\hbar} \int_0^t dt' H(t')} \approx \prod_{k=1}^{t/\delta t} e^{-\frac{i}{\hbar} \delta t H(k\delta t)}, \qquad (4)$$

where the discretization time-step  $\delta t/T_{\omega} \ll 1$  is chosen to ensure that G(t) is independent of it. Figure 1(c) shows the maximum intensity  $I_{\text{max}}$  reached before time t at cutoff times  $t = 5T_{\omega}$  (open red circles) and  $t = 10T_{\omega}$ (solid blue squares), as a function of the  $\mathcal{PT}$ -perturbation frequency  $\omega$  on the vertical axis. These results are for  $\gamma/J = 0.9$ , initial state localized on the first site, and a time-step  $\delta t/T_{\omega} = 10^{-5}$ . In the  $\mathcal{PT}$ -symmetric region, I(t) undergoes bounded oscillations and therefore  $I_{\text{max}}$  is the same for the two time-cutoffs. In a sharp contrast, in the  $\mathcal{PT}$ -broken region, I(t) increases exponentially with time and  $I_{\text{max}}$  doubles on the logarithmic scale when the cutoff is doubled. Thus, both approaches show the existence of multiple frequency windows where  $\mathcal{PT}$  symmetry is broken; note that the phase-boundaries in Fig. 1(c)do not *exactly* match those in Fig. 1(b) due to the finite time-cutoff.

We remind the reader that when  $\gamma/J \leq 1$ , the 2 × 2 Hamiltonian  $H(t) = i\hbar\gamma\cos(\omega t)\sigma_z - \hbar J\sigma_x$  has a purely real spectrum  $\epsilon_{\lambda}(t) = \pm \hbar [J^2 - \gamma^2 \cos^2(\omega t)]^{1/2}$  at all times, and yet, the norm of the time-evolution operator G(t)is either bounded or exponential-in-time at different frequencies [27].

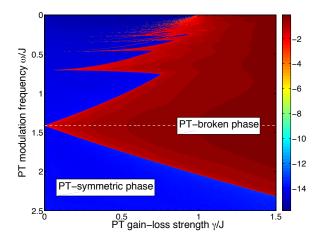


FIG. 2. (color online)  $\mathcal{PT}$ -symmetric phase diagram of a three-level system; shown is the base-10 log of the maximum imaginary part of the spectrum of  $\mathcal{H}$ . Its three features - a linearly vanishing  $\mathcal{PT}$ -threshold at the resonance  $\omega/J = \sqrt{2} \approx 1.41$ , a restored  $\mathcal{PT}$ -symmetric phase at high frequencies, and multiple frequency windows with  $\mathcal{PT}$ -symmetric and  $\mathcal{PT}$ -broken phases at moderate  $\gamma/J$  - are universal.

Figure 2 shows the  $\mathcal{PT}$  phase diagram of a three-level system obtained by using 81 Floquet bands. We plot the base-10 logarithm of the largest imaginary part of eigenvalues of  $\mathcal{H}$  to easily distinguish the  $\mathcal{PT}$ -symmetric phase (blue) and  $\mathcal{PT}$ -broken phase (red). For a threelevel system, the unperturbed spectrum is given by  $\epsilon_n = \{0, \pm \sqrt{2}J\}$ , and has two resonance frequencies  $\Delta_{21} = \sqrt{2}J = \Delta_{32}$  and  $\Delta_{31} = 2\sqrt{2}J$ . Fig. 2 shows a linearly vanishing  $\gamma_{PT}(\omega)$  at the first resonance  $\omega/J = \sqrt{2}$ , a  $\mathcal{PT}$ -restored phase at high frequencies, and a number of frequency windows where  $\mathcal{PT}$  symmetry is broken at moderate values of  $\gamma/J \lesssim 1$ . There is no  $\mathcal{PT}$ -broken region near the second resonance,  $\omega/J = 2\sqrt{2}$  (not shown) because V(t) does not connect states with same parity. Thus, the phase diagram for a three-level system shares the fundamental characteristics of that for a two-level system.

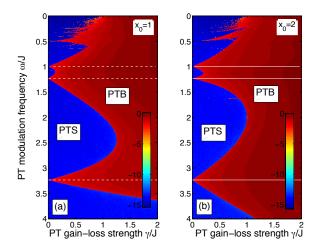


FIG. 3. (color online) Phase diagram of a 4-site lattice with gain-loss potential at the ends,  $x_0 = 1$  (a), or in the center,  $x_0 = 2$  (b). Both panels show a restored  $\mathcal{PT}$ -symmetric phase at high  $\omega$ , and multiple frequency windows with PTS and PTB regions at moderate  $\gamma/J$ . They also show a linearly vanishing threshold  $\gamma_{PT}(\omega)$  at each of the three relevant resonances, marked by dashed (a) or solid (b) white lines.

Lastly, we consider a four-level system, N = 4. In this case, the resonances between states with opposite parity occur at  $\Delta_{21}/J = 1 = \Delta_{34}/J$ ,  $\Delta_{23}/J = (\sqrt{5}-1) \approx 1.236$ , and  $\Delta_{14}/J = (\sqrt{5}+1) \approx 3.236$ . There are two inequivalent locations for the gain-loss potential,  $x_0 = 1$ and  $x_0 = 2$ , and both have the same static threshold  $\gamma_{PT}/J = 1$ . In the first case, only center-two of the four eigenvalues become complex at the threshold, whereas in the second case all four simultaneously become complex [33]. Figure 3 shows the  $\mathcal{PT}$  phase diagram obtained with 41 Floquet bands. Both panels, (a) and (b), demonstrate the three salient features discussed earlier for both two and three-level systems.

Understanding the phase boundaries. We now derive the  $\mathcal{PT}$ -phase boundaries at occur at high frequencies or vanishingly small  $\gamma$  near a resonance. The natural time-scale for an unperturbed system is proportional to 1/J and its static  $\mathcal{PT}$  breaking threshold is also set by J. At high frequencies  $\omega/J \gg 1$ , the rapidly varying potential  $i\gamma \cos(\omega t)$  is replaced by its average over the characteristic time-scale,  $\gamma_{\rm av} \propto (\gamma/\omega)J$ . For any gain-loss strength  $\gamma$ , no matter how large, increasing the frequency reduces the effective strength  $\gamma_{\rm av}$  and thus restores the  $\mathcal{PT}$ -symmetric phase. The slope of the linear phaseboundary in the region  $\omega/J \gg 1$  will depend upon the number of levels N and the location  $x_0$  of the gain-loss potential, but the linear behavior of the phase boundary is universal.

Next we derive the cone-shaped phase boundary that occurs at small  $\gamma$  in the neighborhood of a resonance  $\omega \sim \Delta_{nm}$ . For a state  $|\psi(t)\rangle = \sum_{n} c_n(t) \exp(-i\epsilon_n t/\hbar)|n\rangle$ , the interaction-picture equation of motion for the leveloccupation coefficients  $c_n(t)$  is given by

$$i\partial_t c_n(t) = \sum_{m=1}^N V_{nm}(t) e^{+i\Delta_{nm}t} c_m(t), \qquad (5)$$

$$V_{nm}(t) = i\gamma \cos(\omega t) [1 - (-1)^{n+m}] \langle n|x_0 \rangle \langle x_0|m \rangle.$$
 (6)

For a two-level system, when  $\omega \approx \Delta_{21} = 2J$ , averaging over high-frequency terms simplifies Eq.(5) to

$$\partial_t^2 c_{1,2}(t) + \left[ (\omega/2 - J)^2 - (\gamma/2)^2 \right] c_{1,2}(t) = 0.$$
 (7)

Eq.(7) implies that when  $|\omega - 2J| > \gamma$ , the coefficients  $c_1(t)$  and  $c_2(t)$  oscillate in time and remain bounded, and the system is in the  $\mathcal{PT}$ -symmetric phase. When  $|\omega - 2J| < \gamma$ ,  $c_{1,2}(t)$  increase with time exponentially, and the system is in the  $\mathcal{PT}$ -broken phase. Thus,  $\mathcal{PT}$ symmetric phase boundary is given by  $\gamma_{PT}(\omega) = |\omega - 2J|$ , and the threshold gain-loss strength vanishes as  $\omega \rightarrow \Delta_{21} = 2J$ . A visual inspection of Fig. 1(a) shows that, indeed, the slope of the phase-boundary lines fanning away from  $\omega = 2J$  is one. Eq.(7) also implies that along the cone-shaped phase boundary, the net intensity I(t) grows quadratically with time [20, 21, 24].

When N = 3 a similar analysis with three equidistant levels implies that near resonance  $c_2(t)$  satisfies a third-order differential equation,  $\partial_t^3 c_2(t) + [(\omega - \sqrt{2}J)^2 - (3\gamma/4)^2] \partial_t c_2(t) = 0$ . Therefore, the phase-boundary separating the  $\mathcal{PT}$ -broken region from the  $\mathcal{PT}$ -symmetric region is given by  $\gamma_{PT}(\omega) = (4/3)|\omega - \sqrt{2}J|$ . This, too, can be verified by a visual inspection of Fig. 2. Our analysis also predicts that along this phase boundary, the net intensity of an initially normalized state increases quartically with time, i.e.  $I(t) \propto t^4$ , because  $\partial_t^3 c_2(t) = 0$ . In an N-level system, our analysis is applicable to a pair of levels m, n when the  $\mathcal{PT}$ perturbation frequency is close to the resonance that connects those levels,  $\omega \sim \Delta_{nm}$ .

Thus, a vanishingly small  $\mathcal{PT}$  perturbation induces  $\mathcal{PT}$ -symmetry breaking when the frequency of the perturbation is close to a resonance. Near resonance, the spatial oscillations of a state match the gain-loss temporal oscillations; as a result, it spends most of the time on the gain-medium site, leading to an exponential growth in the net intensity.

Conclusion. In this paper, we have proposed the  $\mathcal{PT}$ -symmetric Rabi model. We have shown that a harmonic, gain-and-loss perturbation leads to a rich  $\mathcal{PT}$  phase diagram with three salient features. Among them is the

existence of multiple frequency windows in which  $\mathcal{PT}$ symmetry is broken and restored. Time-dependent  $\mathcal{PT}$ potentials have been extensively investigated in continuum one-dimensional optical structures [25, 26]. Our results show that such potentials are a surprising spectroscopic probe, where the phase of the system -  $\mathcal{PT}$ -broken or  $\mathcal{PT}$ -symmetric - denotes the proximity of the perturbation frequency to a resonance of the system.

Although we have focused only on few-level systems here, our results are applicable to larger lattices, particularly in the vicinity of a resonance. Deep in the  $\mathcal{PT}$ -broken phase, at long times, nonlinear effects also become relevant, although they do not affect our findings.

This work was supported by NSF DMR-1054020 (YJ), Department of Science and Technology, India (RM), BUCD University of Pune (PD), and University of Pune research grant BCUD/RG/9 (RP). YJ thanks the hospitality of University of Pune where this work began.

- J.J. Sakurai, Modern Quantum Mechanics (Addison Wesley, Reading, MA 1995).
- [2] I.I. Rabi, Phys. Rev. **51**, 652 (1937).
- [3] A.E. Siegman, *Lasers* (University Science Books, Palo Alto, CA 1986).
- [4] E.T. Jaynes and F.W. Cummings, Proc. of the IEEE 51, 89 (1963).
- [5] F.W. Cummings, Phys. Rev. 140, A 1051 (1965).
- [6] P.L. Knight and P.W. Milonni, Phys. Rep. 66, 21 (1980).
- [7] B.W. Shore and P.L. Knight, J. Mod. Opt. 40, 1195 (1993).
- [8] D. Braak, Phys. Rev. Lett. 107, 100401 (2011).
- [9] M. Znojil, Phys. Rev. A 82, 052113 (2010).
- [10] M. Znojil, Phys. Lett. A **375**, 3435 (2011).
- [11] O. Bendix et al., Phys. Rev. Lett. 103, 030402 (2009).
- [12] L. Jin and Z. Song, Phys. Rev. A 80, 052107 (2009).
- [13] Y.N. Joglekar *et al.*, Phys. Rev. A **82**, 030103(R) (2010).
- [14] Y.N. Joglekar and A. Saxena, Phys. Rev. A 83, 050101(R) (2011).
- [15] D.D. Scott and Y.N. Joglekar, Phys. Rev. A 83, 050102(R) (2011).
- [16] G. Della Valle and S. Longhi, Phys. Rev. A 87, 022119 (2013).
- [17] C.M. Bender and S. Boettcher, Phys. Rev. Lett. 80, 5243 (1998).
- [18] C.M. Bender, D.C. Brody, and H.F. Jones, Phys. Rev. Lett. 89, 270401 (2002).
- [19] C.M. Bender, Rep. Prog. Phys. 70, 947 (2007) and references therein.
- [20] Y.N. Joglekar *et al.*, Eur. Phys. J. Appl. Phys. **63**, 30001 (2013).
- [21] A. Guo et al., Phys. Rev. Lett. 103, 093902 (2009).
- [22] C.E. Rüter *et al.*, Nat. Phys. **6**, 192 (2010).
- [23] L. Feng et al., Science **333**, 729 (2011).
- [24] A. Regensburger et al., Nature 488, 167 (2012).
- [25] Z. Lin et al., Phys. Rev. Lett. 106, 213901 (2011).
- [26] L. Feng et al., Nat. Mater. 12, 108 (2013).
- [27] N. Moiseyev, Phys. Rev. A 83, 052125 (2011).
- [28] X. Luo et al., Phys. Rev. Lett. 110, 243902 (2013).

- [29] G. Della Valle and S. Longhi, Phys. Rev. A 87, 022119 (2013).
- [30] G. Floquet, Ann. Sci. Ecole Norm. Sup. **12**, 47 (1883).
- [31] J.H. Shirley, Phys. Rev. **138**, B979 (1965).
- [32] U. Peskin and N. Moiseyev, J. Chem. Phys. 99, 4590 (1993).
- [33] Y.N. Joglekar and J.L. Barnett, Phys. Rev. A 84, 024103 (2011).