Pairing-induced speedup of nuclear spontaneous fission

Jhilam Sadhukhan,^{1, 2, 3} J. Dobaczewski,^{4, 5, 6} W. Nazarewicz,^{7, 2, 4} J. A. Sheikh,^{1, 2} and A. Baran⁸

¹Department of Physics and Astronomy, University of Tennessee, Knoxville, Tennessee 37996, USA

²Physics Division, Oak Ridge National Laboratory,

P. O. Box 2008, Oak Ridge, Tennessee 37831, USA

³Physics Group, Variable Energy Cyclotron Centre, 1/AF Bidhan Nagar, Kolkata 700064, India

⁴Institute of Theoretical Physics, Faculty of Physics,

University of Warsaw, Pasteura 5, PL-02-093 Warsaw, Poland

⁵Department of Physics, P.O. Box 35 (YFL), University of Jyväskylä, FI-40014 Jyväskylä, Finland

⁶ Joint Institute of Nuclear Physics and Applications,

P. O. Box 2008, Oak Ridge, Tennessee 37831, USA

⁷Department of Physics and Astronomy and NSCL/FRIB Laboratory,

Michigan State University, East Lansing, Michigan 48824, USA

⁸Institute of Physics, University of M. Curie-Skłodowska, ul. Radziszewskiego 10, 20-031 Lublin, Poland

(Dated: May 25, 2018)

Background: Collective inertia is strongly influenced at the level crossing at which quantum system changes diabatically its microscopic configuration. Pairing correlations tend to make the large-amplitude nuclear collective motion more adiabatic by reducing the effect of those configuration changes. Competition between pairing and level crossing is thus expected to have a profound impact on spontaneous fission lifetimes.

Purpose: To elucidate the role of nucleonic pairing on spontaneous fission, we study the dynamic fission trajectories of 264 Fm and 240 Pu using the state-of-the-art self-consistent framework.

Methods: We employ the superfluid nuclear density functional theory with the Skyrme energy density functional SkM^{*} and a density-dependent pairing interaction. Along with shape variables, proton and neutron pairing correlations are taken as collective coordinates. The collective inertia tensor is calculated within the nonperturbative cranking approximation. The fission paths are obtained by using the least action principle in a four-dimensional collective space of shape and pairing coordinates.

Results: Pairing correlations are enhanced along the minimum-action fission path. For the symmetric fission of 264 Fm, where the effect of triaxiality on the fission barrier is large, the geometry of fission pathway in the space of shape degrees of freedom is weakly impacted by pairing. This is not the case for 240 Pu where pairing fluctuations restore the axial symmetry of the dynamic fission trajectory.

Conclusions: The minimum-action fission path is strongly impacted by nucleonic pairing. In some cases, the dynamical coupling between shape and pairing degrees of freedom can lead to a dramatic departure from the static picture. Consequently, in the dynamical description of nuclear fission, particle-particle correlations should be considered on the same footing as those associated with shape degrees of freedom.

PACS numbers: 24.75.+i, 25.85.Ca, 21.60.Jz, 21.30.Fe, 27.90.+b

Introduction — Nuclear fission is a fundamental phenomenon that is a splendid example of a large-amplitude collective motion of a system in presence of many-body tunneling. The corresponding equations involve potential, dissipative, and inertial terms [1]. The individualparticle motion gives rise to shell effects that influence the fission barriers and shapes on the way to fission, and also strongly impact the inertia tensor through the crossings of single-particle levels and resulting configuration changes [2–4]. The residual interaction between crossing configurations is strongly affected by nucleonic pairing: the larger pairing gap Δ the more adiabatic is the collective motion [5–9].

The enhancement of pairing correlations along the fission path was postulated in early Ref. [10] using simple physical arguments. Since the collective inertia roughly depends on pairing gap as Δ^{-2} [5, 11–14], by choosing a pathway with larger Δ , the fissioning nucleus can lower the collective action. This means that in searching for the least action trajectory the gap parameter should be treated as a dynamical variable. Indeed, macroscopicmicroscopic studies [15–18] demonstrated that pairing fluctuations can significantly reduce the collective action; hence, affect predicted spontaneous fission lifetimes.

Our long-term goal is to describe spontaneous fission (SF) within the superfluid nuclear density functional theory by minimizing the collective action in manydimensional collective space. The important milestone was a recent paper [19], which demonstrated that predicted SF pathways strongly depend on the choice of the collective inertia and approximations involved in treating level crossings. The main objective of the present work is to elucidate the role of nucleonic pairing on SF by studying the dynamic fission trajectories of 264 Fm and 240 Pu in a four-dimensional collective space. In addition to two quadrupole moments defining the elongation and triaxiality of nuclear shape we consider the strengths of neutron and proton pairing fluctuations. Since in our model the effect of triaxiality on the fission barrier is larger for 264 Fm (~4 MeV) [20] than for 240 Pu (~2 MeV) [21], by considering these two cases we can study the interplay between pairing dynamics and symmetry breaking effects [8, 22].

Theoretical framework — To calculate the SF half-life, we closely follow the formalism described in Ref. [19]. In the semi-classical approximation, the SF half-life can be written as [23, 24] $T_{1/2} = \ln 2/(nP)$, where *n* is the number of assaults on the fission barrier per unit time (here we adopt the standard value of $n = 10^{20.38}s^{-1}$) and $P = 1/(1 + e^{2S})$ is the penetration probability expressed in terms of the fission action integral,

$$S(L) = \int_{s_{\rm in}}^{s_{\rm out}} \frac{1}{\hbar} \sqrt{2\mathcal{M}_{\rm eff}(s) \left(V(s) - E_0\right)} \, ds, \qquad (1)$$

calculated along the fission path L(s). The effective inertia $\mathcal{M}_{\text{eff}}(s)$ [19, 23–25] is obtained from the multi-dimensional nonperturbative cranking inertia tensor \mathcal{M}^C . E_0 is the collective ground state energy, and dsis the element of length along L(s). To compute the potential energy V, we subtract the vibrational zero-point energy E_{ZPE} from the Hartree-Fock-Bogoliubov (HFB) energy E_{HFB} obtained self-consistently from the constrained HFB equations for the Routhian:

$$\hat{H}' = \hat{H}_{\rm HFB} - \sum_{\mu=0,2} \lambda_{\mu} \hat{Q}_{2\mu} - \sum_{\tau=n,p} \left(\lambda_{\tau} \hat{N}_{\tau} - \lambda_{2\tau} \Delta \hat{N}_{\tau}^2 \right),\tag{2}$$

where \hat{H}_{HFB} , $\hat{Q}_{2\mu}$, and \hat{N}_{τ} represent the HFB hamiltonian, axial ($\mu = 0$) and nonaxial ($\mu = 2$) components of the mass quadrupole moment operator, and neutron ($\tau = n$) and proton ($\tau = p$) particle-number operators, respectively. The particle-number dispersion terms $\Delta \hat{N}_{\tau}^2 = \hat{N}_{\tau}^2 - \langle \hat{N}_{\tau} \rangle^2$, controlled by the Lagrange multipliers $\lambda_{2\tau}$, determine dynamic pairing correlations of the system [26, 27]. That is, $\lambda_{2\tau} = 0$ corresponds to the static HFB pairing. Dynamic pairing fluctuations stronger than those obtained within the static solution are described by $\lambda_{2\tau} > 0$. The overall magnitude of pairing correlations (static + dynamic) can be related to the average pairing gap Δ_{τ} [28, 29]. In this study, $\lambda_{2\tau}$ are used as two independent dynamical coordinates to scan over a wide range of pairing correlations (or Δ_{τ}).

The one-dimensional path L(s) is defined in the multidimensional collective space by specifying the collective variables $\{X_i\} \equiv \{Q_{20}, Q_{22}, \lambda_{2n} + \lambda_{2p}, \lambda_{2n} - \lambda_{2p}\}$ as functions of path's length s. Furthermore, to render collective coordinates dimensionless, we define $x_i = X_i/\delta q_i$. In this way, ds becomes dimensionless as well. In this work, we take $\delta q_1 = \delta q_2 = 1$ b and $\delta q_3 = \delta q_4 = 0.01$. The dynamical coordinates x_3 and x_4 control respectively the isoscalar and isovector pairing fluctuations.

As a continuation of our previous study [19], we first consider the SF of 264 Fm, which is predicted to undergo a symmetric split into two doubly magic 132 Sn fragments [30]. Therefore, the crucial shape degrees of freedom in this case are elongation and triaxiality; they are represented by quadrupole moments Q_{20} and Q_{22} defined as in Table 5 of Ref. [31]. To compute the total energy $E_{\rm HFB}$ and inertia tensor \mathcal{M}^C , we employed the symmetry-unrestricted HFB solver HFODD (v2.49t) [32]. To be consistent with the previous work [19], we use the Skyrme energy density functional SkM* [33] in the particle-hole channel.

The particle-particle interaction is approximated by the density-dependent mixed pairing force [34]. The zeropoint energy E_{ZPE} is estimated by using the Gaussian overlap approximation [16, 35, 36]. To obtain the expression for E_{ZPE} , we neglected the derivatives of the pairing fields with respect to $\lambda_{2\tau}$; we checked, however, that the topology of fission path is hardly sensitive to the detailed structure of E_{ZPE} . The inertia tensor \mathcal{M}^C was obtained from the nonperturbative cranking approximation to Adiabatic Time Dependent HFB as described in Refs. [19, 37]. The density-matrix derivatives with respect to collective coordinates used to compute \mathcal{M}^{C} [37], were obtained by using finite differences with steps δq_i . Finally, to obtain the minimum action pathways we adopted two independent algorithms to ensure the robustness of the result: the dynamical programing method (DPM) [23] and the Ritz method [24]. In all cases considered, both approaches give consistent answers.

Results — In the first step, to assess the relative importance of isoscalar and isovector pairing degrees of freedom, the minimum-action path was calculated in the three-dimensional space of coordinates x_1 , x_3 , and x_4 . To this end, we adopted a $90 \times 61 \times 31$ mesh with $21 \le x_1 \le 110$, $-10 \le x_3 \le 50$, and $-15 \le x_4 \le 15$. Coordinate x_2 was fixed according to the two-dimensional dynamical path of Ref. [19]. The contour maps of V in the x_1-x_3 plane for $x_4 = 0$ and x_1-x_4 plane for $x_3 = 0$ are displayed in Fig. 1 (left).

Since the individual components of the full (threedimensional) inertia tensor are difficult to interpret, following [19] in Fig. 1 (right) we show the cubic-rootdeterminant of inertia tensor $|\mathcal{M}_C|^{1/3}$. It can be seen that at large values of x_3 , the peaks in $|\mathcal{M}^C|^{1/3}$ due to level crossings disappear and, moreover, the magnitude of inertia generally decreases with x_3 . This is consistent with general expectations for the effect of paring on collective inertia. On the other hand, variations in x_4 have little effect on $|\mathcal{M}^C|^{1/3}$ and V. This result is confirmed by computing the minimum action path in the (x_1, x_3, x_4) space: the fissioning system prefers to maintain large proton and neutron pairing gaps and, at the same time, $x_4 \approx 0$. Consequently, in the SF, this degree of freedom seems to play less important role.

In the previous work, we have shown that the minimum action path breaks the axial symmetry to avoid level crossings and minimize the level density of single-

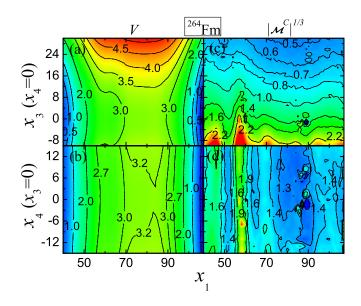


FIG. 1. (Color online) Contour maps of V (left, in MeV) and $|\mathcal{M}_C|^{1/3}$ (right, in $\hbar^2 \text{MeV}^{-1}/1000$), calculated for ²⁶⁴Fm in the x_1-x_3 plane for $x_4 = 0$ (top) and x_1-x_4 plane for $x_3 = 0$ (bottom). The energies are plotted relatively to the ground-state value.

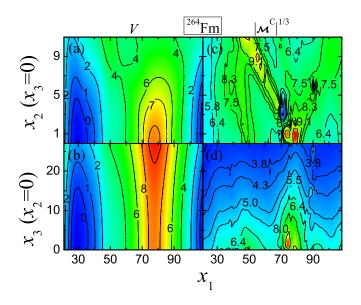
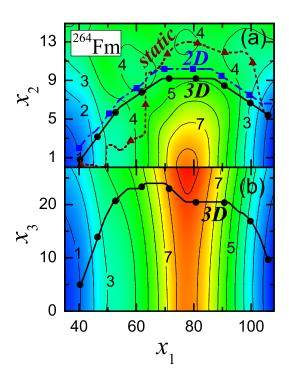


FIG. 2. (Color online) Similar as in Fig. 1 except for the x_1-x_2 plane for $x_3 = x_4 = 0$ (top) and x_1-x_3 plane for $x_2 = x_4 = 0$ (bottom).

particle states around the Fermi level. In contrast, pairing correlations grow with single-particle level density. Consequently, pairing is expected to impact V and \mathcal{M}_{eff} in a different way. Namely, as pairing (or x_3) increases, the potential energy is expected to grow – as one departs from the self-consistent value – while the collective inertia is reduced. The interplay between these two opposing tendencies determines the least-action trajectory. To evaluate how the fission path is modified due to pairing, in the next step we minimize the collective action in the (x_1, x_2, x_3) space. Here we assume $x_4 = 0$ and adopt the value of $E_0 = 1$ MeV to be consistent with Ref. [19]. Figure 2 displays the resulting contour maps of V and $|\mathcal{M}^C|^{1/3}$. The upper panels correspond to the situation discussed in Ref. [19], in which dynamical pairing is disregarded $(x_3 = 0)$. As seen in Fig. 2(a), triaxial coordinate x_2 reduces the fission barrier height by slightly more than 4 MeV. The fluctuations seen in $|\mathcal{M}^C|^{1/3}$ in Fig. 2(c) reflect crossings of single-particle levels at the Fermi level. The results shown in the lower panels correspond to the



axial shape $(x_2 = 0)$; they are again consistent with the

general dependence of potential energy and collective in-

ertia on pairing correlations.

FIG. 3. (Color online) Projections of the three-dimensional (3D, solid line) dynamic SF path for 264 Fm on the x_1 - x_2 plane for $x_3 = x_4 = 0$ (a) and x_1 - x_3 plane for $x_2 = x_4 = 0$ (b), calculated using the DMP technique. The dash-dotted line shows for comparison the two-dimensional (2D) path computed without pairing fluctuations. The static SF path corresponding to the minimized collective potential [19] is also plotted (dotted line). Symbols on the paths denote the path lengths in units of 10. Potentials V of Fig. 2 are drawn as a background reference.

In Figs. 3(a) and 3(b), we show projections of the minimum action path onto the x_1-x_2 and x_1-x_3 planes, respectively. The two-dimensional (2D) fission path calculated without pairing fluctuations ($x_3 = x_4 = 0$) and the static SF path corresponding to the valley of the minimized collective potential are also shown for comparison. Evidently, the triaxiality along the fission path 3D is reduced at the expense of enhanced pairing. Nevertheless, owing to the reduced action S, the calculated SF half-life of 264 Fm in the 3D variant is decreased by as much as three decades.

Figure 4 summarizes our results for 264 Fm. Namely, it shows V, $\mathcal{M}_{\text{eff}}^C$, S, and Δ_{τ} along the fission paths calculated with dynamical (3D) and static (2D) pairing. Compared to the 2D path, the 3D path is shorter and it favors lower collective inertia at a cost of higher potential energy, both being the result of enhanced pairing correlations. It is interesting to notice that the collective potentials V in 2D and 3D are fairly different, and they both deviate from the static result that is usually interpreted in terms of a fission barrier, or a saddle point.

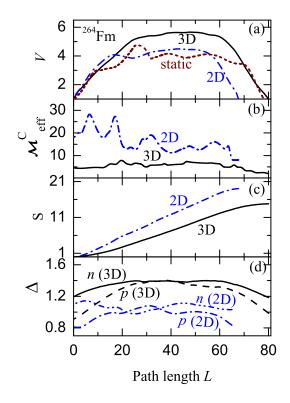


FIG. 4. (Color online) Potential V (in MeV) (a), effective inertia $\mathcal{M}_{\text{eff}}^C$ (in $\hbar^2 \text{MeV}^{-1}/1000$) (b), action S (c), and average pairing gaps Δ_n and Δ_p (in MeV) (d) plotted along the 2D (static pairing, dotted line) and 3D (dynamic pairing, solid line) paths. The static fission barrier is displayed for comparison in panel (a).

While the least-action pathways in 264 Fm are not that far from the static SF path, this is not the case for 240 Pu, where the energy gain on the first barrier resulting from triaxiality is around 2 MeV, that is, significantly less than in 264 Fm. To illustrate the impact of pairing fluctuations on the SF of 240 Pu, we consider the least-action collective path between its ground state and superdeformed fission isomer. In this region of collective space, reflectionasymmetric degrees of freedom are less important; hence, the 3D space of (x_1, x_2, x_3) is adequate.

As seen in Fig. 5, in the region of the first saddle in

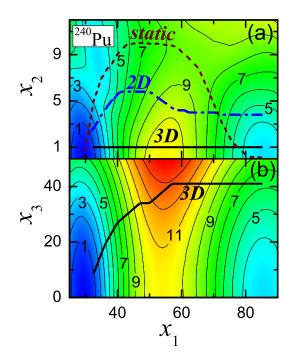


FIG. 5. (Color online) Similar as in Fig. 3 but for 240 Pu. The static SF path is marked by the dotted line.

the static calculations, the impact of dynamics on the least-action pathway for 240 Pu is dramatic. Compared to static-pairing calculation, in the 2D calculations the effect of triaxiality is significantly reduced, and in 3D calculations the axial symmetry of the system is fully restored.

Conclusions — In this study, we extended the selfconsistent least-action approach to the SF by considering collective coordinates associated with pairing. Our approach takes into account essential ingredients impacting the SF dynamics [22]: (i) spontaneous breaking of mean field symmetries; (ii) diabatic configuration changes due to level crossings; (iii) reduction of nuclear inertia by pairing; and (iv) dynamical fluctuations governed by the least-action principle.

We demonstrated that the SF pathways and lifetimes are significantly influenced by the nonperturbative collective inertia and dynamical fluctuations in shape and pairing degrees of freedom. While the reduction of the collective action by pairing fluctuations has been pointed out in earlier works [10, 13, 15–17] and also very recently in a self-consistent approach [38], our work shows that pairing dynamics can profoundly impact penetration probability, that is, effective fission barriers, by restoring symmetries spontaneously broken in a static approach.

Our calculations for ²⁶⁴Fm and ²⁴⁰Pu show that the dynamical coupling between shape and pairing degrees of freedom can lead to a dramatic departure from the standard static picture based on saddle points obtained in static mean-field calculations. In particular, for ²⁴⁰Pu, pairing fluctuations restore the axial symmetry around the fission barrier, which in the static approach is broken spontaneously. The examples presented in this work, in particular in Figs. 4 and 5, illustrate how limited is the notion of fission barrier.

The future improvements, aiming at systematic comparison with experiment, will include: the full Adiabatic Time Dependent HFB treatment of collective inertia, adding reflection asymmetric collective coordinates, and employing energy density functionals optimized for fission [39]. The work along all these lines is in progress.

Discussions with G.F. Bertsch, K. Mazurek, and N. Schunck are gratefully acknowledged. This study was initiated during the Program INT-13-3 "Quantitative Large Amplitude Shape Dynamics: fission and heavy ion fusion" at the National Institute for Nuclear Theory in Seattle. This material is based upon work supported by the U.S. Department of Energy, Office of Science, Office of Nuclear Physics under Award Numbers No. DE-FG02-96ER40963 (University of Tennessee) and No. de-sc0008499 (NUCLEI SciDAC Collaboration); by the NNSA's Stewardship Science Academic Alliances Program under Award No. DE-FG52-09NA29461 (the Stewardship Science Academic Alliances program); by the Academy of Finland and University of Jyväskylä within the FIDIPRO programme; and by the Polish National Science Center under Contract Nos. 2012/07/B/ST2/03907. An award of computer time was provided by the National Institute for Computational Sciences (NICS) and the Innovative and Novel Computational Impact on Theory and Experiment (IN-CITE) program using resources of the OLCF facility.

- [1] W. Swiatecki and S. Bjørnholm, Phys. Rep. 4, 325 (1972).
- [2] D. L. Hill and J. A. Wheeler, Phys. Rev. 89, 1102 (1953).
- [3] L. Wilets, Phys. Rev. **116**, 372 (1959).
- [4] R. W. Hasse, Rep.Prog. Phys. 41, 1027 (1978).
- [5] M. Brack, J. Damgaard, A. S. Jensen, H. C. Pauli, V. M. Strutinsky, and C. Y. Wong, Rev. Mod. Phys. 44, 320 (1972).
- [6] G. Schütte and L. Wilets, Nucl. Phys. A 252, 21 (1975);
 Z. Phys. A 286, 313 (1978).
- [7] V. Strutinsky, Z. Phys. A **280**, 99 (1977).
- [8] W. Nazarewicz, Nucl. Phys. A 557, 489 (1993).
- [9] T. Nakatsukasa and N. R. Walet, Phys. Rev. C 57, 1192 (1998).
- [10] L. G. Moretto and R. P. Babinet, Phys. Lett. B 49, 147 (1974).

- [11] M. Urin and D. Zaretsky, Nucl. Phys. 75, 101 (1966).
- [12] T. Ledergerber and H.-C. Pauli, Nucl. Phys. A 207 (1973).
- [13] Y. A. Lazarev, Phys. Scr. **35**, 255 (1987).
- [14] K. Pomorski, Int. J. Mod. Phys. E 16, 237 (2007).
- [15] A. Staszczak, A. Baran, K. Pomorski, and K. Böning, Phys. Lett. B 161, 227 (1985).
- [16] A. Staszczak, S. Piłat, and K. Pomorski, Nucl. Phys. A 504, 589 (1989).
- [17] Z. Lojewski and A. Staszczak, Nucl. Phys. A 657, 134 (1999).
- [18] M. Mirea and R. C. Bobulescu, J. Phys. G 37, 055106 (2010).
- [19] J. Sadhukhan, K. Mazurek, A. Baran, J. Dobaczewski, W. Nazarewicz, and J. A. Sheikh, Phys. Rev. C 88, 064314 (2013).
- [20] A. Staszczak, A. Baran, and W. Nazarewicz, Int. J. Mod. Phys. E 20, 552 (2011).
- [21] J. A. Sheikh, W. Nazarewicz, and J. C. Pei, Phys. Rev. C 80, 011302 (2009).
- [22] J. Negele, Nucl. Phys. A 502, 371 (1989).
- [23] A. Baran, K. Pomorski, A. Lukasiak, and A. Sobiczewski, Nucl. Phys. A 361, 83 (1981).
- [24] A. Baran, Phys. Lett. B 76, 8 (1978).
- [25] A. Baran, Z. Lojewski, K. Sieja, and M. Kowal, Phys. Rev. C 72, 044310 (2005).
- [26] N. L. Vaquero, T. R. Rodríguez, and J. L. Egido, Phys. Lett. B 704, 520 (2011).
- [27] N. L. Vaquero, J. L. Egido, and T. R. Rodríguez, Phys. Rev. C 88, 064311 (2013).
- [28] J. Dobaczewski, H. Flocard, and J. Treiner, Nucl. Phys. A 422 (1984).
- [29] J. Dobaczewski, W. Nazarewicz, and T. R. Werner, Phys. Scr. **1995**, 15 (1995).
- [30] A. Staszczak, A. Baran, J. Dobaczewski, and W. Nazarewicz, Phys. Rev. C 80, 014309 (2009).
- [31] J. Dobaczewski and P. Olbratowski, Comput. Phys. Commun. 158, 158 (2004).
- [32] N. Schunck, J. Dobaczewski, J. McDonnell, W. Satuła, J. Sheikh, A. Staszczak, M. Stoitsov, and P. Toivanen, Comput. Phys. Commun. 183, 166 (2012).
- [33] J. Bartel, P. Quentin, M. Brack, C. Guet, and H.-B. Håkansson, Nucl. Phys. A 386, 79 (1982).
- [34] J. Dobaczewski, W. Nazarewicz, and M. Stoitsov, Eur. Phys. J. A 15, 21 (2002).
- [35] A. Baran, A. Staszczak, J. Dobaczewski, and W. Nazarewicz, Int. J. Mod. Phys. E 16, 443 (2007).
- [36] A. Staszczak, A. Baran, and W. Nazarewicz, Phys. Rev. C 87, 024320 (2013).
- [37] A. Baran, J. A. Sheikh, J. Dobaczewski, W. Nazarewicz, and A. Staszczak, Phys. Rev. C 84, 054321 (2011).
- [38] S. A. Giuliani, L. M. Robledo, and R. Rodriguez-Guzman, arXiv:1408.6940 (2014).
- [39] M. Kortelainen, J. McDonnell, W. Nazarewicz, P.-G. Reinhard, J. Sarich, N. Schunck, M. V. Stoitsov, and S. M. Wild, Phys. Rev. C 85, 024304 (2012).