Fairness and Social Welfare in Incentivizing Participatory Sensing

Tie Luo*

Department of Electrical and Computer Engineering National University of Singapore Singapore 117576 Email: luot@i2r.a-star.edu.sg

Abstract-Participatory sensing has emerged recently as a promising approach to large-scale data collection. However, without incentives for users to regularly contribute good quality data, this method is unlikely to be viable in the long run. In this paper, we link incentive to users' demand for consuming compelling services, as an approach complementary to conventional credit or reputation based approaches. With this demand-based principle, we design two incentive schemes, Incentive with Demand Fairness (IDF) and Iterative Tank Filling (ITF), for maximizing fairness and social welfare, respectively. Our study shows that the IDF scheme is max-min fair and can score close to 1 on the Jain's fairness index, while the ITF scheme maximizes social welfare and achieves a unique Nash equilibrium which is also Pareto and globally optimal. We adopted a game theoretic approach to derive the optimal service demands. Furthermore, to address practical considerations, we use a stochastic programming technique to handle uncertainty that is often encountered in real life situations.

I. INTRODUCTION

With the vast penetration of smartphones with a variety of built-in sensors such as GPS, accelerometers and cameras, participatory sensing has emerged recently as a promising approach to large-scale data collection. Compared to the case of deployed sensors, participatory sensing removes the cost of installing and maintaining sensors and their inter-connection, while achieving much broader geographical coverage. The challenge of prolonging network lifetime in traditional sensor networks is no longer an issue in participatory sensing as the node battery is now taken care of by participating users themselves. Hence, participatory sensing is considered a promising new sensing paradigm and has attracted extensive attention and research efforts [1]–[3].

However, the success of participatory sensing strongly relies on user participation to provide a sufficient and continuous influx of user contributions. So far, most participatory sensing studies, such as those mentioned above, focus on the sensing tasks per se, while the participating users are recruited on a voluntary or remunerated basis, which is not sustainable in the long run in real-life scenarios.

This brings forth the important issue of *incentive*, which acts as a driving force for participatory sensing. In this paper, we Chen-Khong Tham

Department of Electrical and Computer Engineering National University of Singapore Singapore 117576 Email: eletck@nus.edu.sg

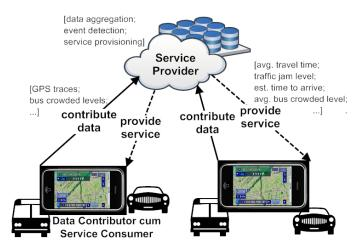


Fig. 1: An illustrative participatory sensing application: traffic monitoring.

adopt a demand-based principle to design incentive schemes, by leveraging on the duality of a user's role: each user is a data contributor as well as a service consumer. We propose a participatory sensing framework consisting of data contributors and service consumers with a service provider that processes the contributed data and packages them into useful services that are consumed by service consumers. As an example, let us consider the case of traffic monitoring [3] (see Fig. 1). A smartphone user, when traveling on a bus or car, can act as a contributor of traffic data (e.g., GPS traces, bus crowd levels, etc.) to a service provider via a network connection (e.g., WiFi, GPRS, 3G, etc.). The service provider then aggregates and processes the data from all contributors and, thereby, provides a real-time traffic information service (e.g., browsing or querying on road jams, bus crowdedness, estimated time to reach destination etc.) for users to consume. Other applications include air pollution or noise level monitoring and flood or fire alerts, in which the required data are obtained from users' handset sensor readings or are entered by the users.

In all such cases, a user plays a dual role as a contributor as well as a consumer. Thus, we can exploit users' demand to consume useful and compelling services to design incentive schemes. In principle, a service provider will grant each

^{*}Tie Luo is now with the Networking Protocols Department, Institute for Infocomm Research (I2R), Singapore 138632. Email: luot@i2r.a-star.edu.sg.

user a *service quota*, which determines how much service he can consume, based on the user's consumption demand and his supply, i.e. contribution, level. The rationale is to provide, in addition to prior credit-based and reputation-based paradigms, another incentive design approach whereby making contributions is motivated by each user's intrinsic demand to consume services that, conversely, is based on all users' contributions.

When users' demand for services is of concern, there are two key questions to pose: How fairly will each individual user be satisfied? How well will all the users as a whole be satisfied? Accordingly, we consider two objectives in designing concrete incentive schemes: maximizing fairness and maximizing social welfare. For fairness, we design an incentive with demand fairness (IDF) scheme which is maxmin fair and can score close to 1 on the Jain's fairness index. For social welfare, we design an iterative tank filling (ITF) scheme which achieves a unique Nash equilibrium that is simultaneously Pareto and global optimal, when a gametheoretic approach is taken. In addition, we use chance constrained programming, a stochastic programming technique, to handle uncertainty in real-life settings. Finally, we evaluate the performance of our schemes via simulations. Our results demonstrate the effectiveness of these schemes in meeting their respective objectives and confirm the theoretical results of our analysis.

II. RELATED WORK

In the context of wireless ad hoc networks, incentive was studied as a means to stimulate each node to forward packets for other nodes, under the assumption that nodes are selfinterested and try to conserve their own energy and transmission bandwidth. The approaches can be broadly classified into credit-based and reputation-based categories. For instance, Buttyán and Hubaux [4] proposed a credit-based mechanism using a virtual currency called nuglet: forwarding one packet for others will earn one nuglet while sending one own packet will consume one nuglet. Marbach [5], on the other hand, added flexibility by allowing each node to freely decide on a forwarding price as well as sending rate in an adaptive manner. In reputation-based systems such as [6], each node's behavior is observed and evaluated by its neighbors and will further induce rewards or punishments based on the evaluation.

These approaches do not readily apply in our context of participatory sensing as users do not interact with each other directly but with a service provider (see Fig. 1). Furthermore, our goal is not to stimulate cooperation among users but to attract more user contributions.

Recently, Park and van der Schaar [7] introduced an intervention device that can take a variety of actions to influence users to cooperate and avoid *inefficiency*, under the assumption that the device can monitor a random access network, such as a CSMA network, perfectly. In our work, we focus on a different context, participatory sensing, and will show that our designed scheme achieves Pareto efficiency.

To the best of our knowledge, there are two studies that specifically address incentive for participatory sensing. Lee and Hoh [8] proposed a dynamic pricing mechanism that allows users to sell their sensing data to a service provider. In order to keep the service provider's cost low while retaining an adequate number of participants, they proposed an auction mechanism to keep the bid price competitive while using "virtual participation credits" to retain participants. Our work does not use monetary incentive but leverages the dual role a user plays, thereby motivating users with their intrinsic demand for service. Furthermore, the techniques we use to tackle this problem are all different from those used by Lee and Hoh. The other work was a pilot study conducted in UCLA by Reddy et al. [9] which looked into the effect of micro-payments in participatory sensing. The study found that monetary incentive is beneficial if combined with altruism and competitiveness, and participants were very concerned with fairness (which was left not addressed). In this paper, we not only use a different incentive scheme, but we also place great emphasis on and address the issue of fairness.

III. SYSTEM MODEL

The system consists of N users and a service provider. Each user is a data contributor as well as a service consumer. The service provider receives user contributed data and performs processing such as complex data mining or simple data fusion, at a server farm or computing cloud, and provides a valueadded information service to the users.

We consider the case where time is slotted. In each slot, a user $i \in [1..N]$ is characterized by a quadruple $\langle \psi_i, c_i, Q_i, q_i \rangle$, where ψ_i is the user's contribution level in this slot,¹ c_i is the cost (e.g., mobile data charges and battery drainage) incurred by the user, Q_i is the amount of service the user demands (in units of, e.g., hours) to consume in the *next* slot, which he declares anytime in the current slot, and q_i ($q_i \leq Q_i$) is the service quota that the service provider grants to the user (at the end of the current slot after calculating ψ_i), up to which he can actually use in the next slot.

In each slot, the service provider will provide a total amount Q_{tot} of service quota, e.g., in units of person-hours, to all the users. This constant amount can either be fixed or vary from slot to slot; in the latter case, the service provider can leverage this to encourage more contribution by associating Q_{tot} with the quality of service (QoS) of the system, denoted by Ψ , such that higher Ψ will lead to higher Q_{tot} .² The QoS Ψ is determined by the aggregate amount of all users' contribution. Since the expression of Ψ is application dependent, so for the sake of generality, our subsequent analysis will not be coupled with any specific expression of Ψ . Rather, we only

¹There are various ways to evaluate a user's contribution level, which is application dependent. One such example is using the value of information (VoI) [10].

²For example, let $Q_{tot} = \max\{1, \Psi/\Psi^*\} \times Q_{max}$ where Ψ^* is the system-targetted QoS and Q_{max} is the maximum service quota the system can provide (due to, e.g., system capacity and network bandwidth). As Ψ is determined at the end of each slot, Q_{tot} is also determined then and will be consumed in the next slot.

assume that QoS is positively correlated to the amount of users' contributions and that a single user does not noticeably affect QoS. In other words, Ψ can be viewed as constant with respect to an individual ψ_i provided that the user population is sufficiently large.

Therefore, the problem is to assign an amount Q_{tot} of service quota to N users according to their characterizing quadruple, with the objective of maximizing fairness (Section IV) or social welfare (Section V).

IV. INCENTIVE WITH FAIRNESS

From an individual user's perspective, one would expect a "fair" rewarding scheme when consuming the service. In accordance with the demand-based principle, the fairness here is defined as that a user *i*'s received service quota q_i is commensurate with both his contribution level ψ_i and his demand Q_i .³ This section designs an incentive scheme called Incentive with Demand Fairness (IDF) to achieve this objective.

Let us first consider a simpler incentive scheme which grants q_i based on ψ_i only. To do this, we gradually increase q_i for each user i at the differentiated rate of $\psi_i / \sum_{l=1}^N \psi_l$. Once a user's demand Q_i is reached, we exclude this user and proceed with the rest of the users in the same way, but with an updated Q_{tot} . This process can be mathematically described, by reindexing the users by j = 1, ..., N in ascending order of Q_i / ψ_i (which is the order in which the users will be fully satisfied), as:

$$q_j = \min\{Q_j, \frac{\psi_j}{\sum_{k=j}^N \psi_k} \times (Q_{tot} - \sum_{k=1}^{j-1} q_k)\}.$$
 (1)

Next, we consider the scheme by also taking demand into account. Naturally, it is fair to grant q_i such that q_i/Q_i is proportional to ψ_i when neither of the limits, Q_i and Q_{tot} , is reached. One way to do this is, by mimicking the case above, to increase q_i/Q_i at the rate of $\psi_i/\sum_{l=1}^N \psi_l$ until 1 is reached. However, this does not readily lead to a mathematical or algorithmic abstraction because, unlike in Eq. (1) where $\sum_{i=1}^N q_i$ is capped by Q_{tot} , the upper bound to $\sum_{i=1}^N q_i/Q_i$ is not clear when $\sum_{i=1}^N Q_i > Q_{tot}$. Therefore, instead, we increase each q_i at the rate of $Q_i\psi_i/\sum_{l=1}^N Q_l\psi_l$ until reaching Q_i , whereby the user with the largest ψ_i will obtain the maximal q_i/Q_i first, which fulfills the objective. Thus, the scheme can be formulated below, by sorting the users in descending order of ψ_i and re-indexing them by j = 1, ..., N:

$$q_j = \min\{Q_j, \frac{Q_j \psi_j}{\sum_{k=j}^N Q_k \psi_k} (Q_{tot} - \sum_{k=1}^{j-1} q_k)\}.$$
 (2)

This is the IDF scheme which is algorithmically presented as Algorithm 1.

To analyze the properties of IDF, we consider two important and well-established fairness measures, Jain's fairness index [11] and max-min fairness. Jain's fairness index is defined as

$$J = \frac{(\sum_{i=1}^{N} x_i)^2}{N \sum_{i=1}^{N} x_i^2}$$

³Contribution cost c_i will be considered in Section V.

Algorithm 1 Incentive with Demand Fairness (IDF)

Require: $N, Q_{tot}, \vec{Q} = \{Q_i\}, \vec{\psi} = \{\psi_i\}$ **Ensure:** $\vec{q} = \{q_i\}$ 1: if $\sum_{i=1}^{N} Q_i \leq Q_{tot}$ then return $\vec{q} \leftarrow \vec{Q}$ 2: 3: **end if** 4: create $\vec{I} = \{I_j\}_{j=1}^N, I_j \in [1, N]$, such that $\psi_{I_1}, \psi_{I_2}, ..., \psi_{I_N}$ are in descending order 5: for $j = 1 \rightarrow N$ do $q_{I_j} = Q_{tot} \frac{Q_{I_j} \psi_{I_j}}{\sum_{k=j}^{N} Q_{I_k} \psi_{I_k}}$ if $q_{I_j} > Q_{I_j}$ then 6: 7: 8: $q_{I_i} \leftarrow Q_{I_i}$ end if 9: 10: $Q_{tot} - = q_{I_i}$ 11: end for

where, in our context, $x_i \triangleq q_i/q_i^*$ in which q_i^* is the optimal (i.e., fairest) service quota to be granted to user *i*. The maximum of Jain's fairness index is 1, achieved when $x_i = x_j, \forall i, j$. In line with our objective of fairness, $q_i^* = Q_i \psi_i$ (ignoring a constant coefficient which does not affect the result). Thus,

$$J = \frac{(\sum_{i=1}^{N} \frac{q_i}{Q_i \psi_i})^2}{N \sum_{i=1}^{N} (\frac{q_i}{Q_i \psi_i})^2}.$$
(3)

Without loss of generality, suppose there are k ($0 \le k \le N$) users who are fully satisfied, and all the users are sorted as in (2) and indexed by j. It is fairly straightforward to show that

$$q_{j} = \begin{cases} Q_{j}, & j = 1, ..., k \\ h \times Q_{j} \psi_{j}, & j = k + 1, ..., N \end{cases}$$

where

$$h = \frac{Q_{tot} - \sum_{j=1}^{k} Q_j}{\sum_{j=k+1}^{N} Q_j \psi_j}$$

and k is determined by $1/\psi_k \leq h < 1/\psi_{k+1}$. Hence,

$$J = \frac{\left[\sum_{j=1}^{k} \psi_j^{-1} + (N-k)h\right]^2}{N\left[\sum_{j=1}^{k} \psi_j^{-2} + (N-k)h^2\right]}.$$
 (4)

We will evaluate Eq. (4) for IDF and several other schemes in Section VI through simulations. Here, we give two special simple cases that can be theoretically solved:

- $k = 0 \Rightarrow J = 1$: in this case, the maximum fairness is achieved, and all users are equally satisfied. The expression for h is $h = q_i/(Q_i\psi_i) = Q_{tot}/\sum_{l=1}^N Q_l\psi_l$.
- expression for h is $h = q_i/(Q_i\psi_i) = Q_{tot}/\sum_{l=1}^N Q_l\psi_l$. • $k = N \Rightarrow J = (\sum_{i=1}^N \psi_i^{-1})^2/(N\sum_{i=1}^N \psi_i^{-2})$: in this case, all users are *fully* satisfied, and J = 1 if all the users contribute equally.

The result for the other fairness measure, max-min fairness, is given below.

Proposition 1. The IDF scheme achieves weighted maxmin fairness. That is, increasing user i's demand-normalized service quota, q_i/Q_i , weighted by $1/\psi_i$, viz. $q_i/(Q_i\psi_i)$, must be at the cost of decreasing some other user j's $q_j/(Q_j\psi_j)$, where $q_j/(Q_j\psi_j) < q_i/(Q_i\psi_i)$.

V. INCENTIVE WITH SOCIAL WELFARE MAXIMIZATION

From a system perspective, we consider the objective that the service provider aims to maximize social welfare, where social welfare is defined as the aggregate user utility with respect to the service provided by the system. In the meantime, the system shall also incentivize users to contribute at higher levels. Therefore, the objective is formulated as maximizing $S \triangleq \sum_{i=1}^{N} \psi_i u_i$, the aggregate contribution-weighted user utility, where u_i is user *i*'s utility. The structure of this objective function implies that priority will be given to users with larger ψ_i .

The utility u_i can be defined as one of two possible forms:

(a)
$$u_i = U(\Psi \frac{q_i}{c_i Q_i}),$$
 (b) $u_i = U(\Psi \frac{q_i}{Q_i})/c_i.$ (5)

In (a), $q_i/(c_iQ_i)$ is a user's demand-normalized service quota (q_i/Q_i) evaluated against cost c_i . Ψ is the system QoS, as described earlier. $U(x) : \mathbb{R}^+ \to \mathbb{R}$ is a utility function monotonically increasing and strictly concave in x, which reflects the *elasticity* of user satisfaction as is common in the literature. In this paper, we consider the form of $U(x) = \log(1+x), x \ge 0$ [5], [12], [13], and thus the problem is formulated below as a nonlinear programming problem:

maximize: (a)
$$S = \sum_{i=1}^{N} \psi_i \log(1 + \Psi \frac{q_i}{c_i Q_i})$$
, or (6)

maximize: (b)
$$S = \sum_{i=1}^{N} \psi_i \log(1 + \Psi \frac{q_i}{Q_i}) / c_i,$$
 (7)

s.t.
$$q_i \in [0, Q_i], \ \forall i = 1, ..., N$$
 (8)

$$\sum_{i=1}^{N} q_i \le Q_{tot}.$$
(9)

In this section, we design a scheme to solve problem (a) while leaving problem (b) to [14] for interested readers, since both problems follow the same line of reasoning and (b) turns out to be simpler than (a). Now, let us consider Eq. (6). In order to maximize S, the solution should give priority to users with larger marginal weighted utility, i.e., larger $\psi_i \Psi/(c_i Q_i + q_i \Psi)$ $(q_i \text{ being the optimizing variables})$, or equivalently, smaller $\left(\frac{c_i Q_i}{\Psi} + q_i\right)/\psi_i$. With this point of view, we convert the original NLP problem into a problem of "filling iced tanks" depicted in Fig. 2. Each user i is represented by a tank with bottom area ψ_i , and the tank has been preoccupied by frozen ice of volume $c_i Q_i / \Psi$ (and hence of height $\frac{c_i Q_i}{\Psi} / \psi_i$). Tank *i* is left with an empty space of volume Q_i (and hence of height Q_i/ψ_i) to be filled with water. All the tanks are placed back to back as if they are virtually connected without internal separators. Consequently, the empty space will be filled consecutively in the order of $(1), (2), (3), \dots$ shown in Fig. 2. To solve the problem,⁴ we design an *iterative tank filling* (ITF) algorithm which iteratively fills the space in the depicted order until all the tanks are fully filled or the total volume of water, Q_{tot} , is used up. The pseudo-code is given in Algorithm 2.

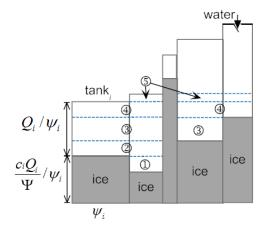


Fig. 2: Filling iced tanks. The tanks are sorted in ascending order of height, but the ice (gray area) levels are not necessarily in order. Numbers (D, (2), (3), ... denote the order of empty spaces to be filled, which also correspond to the iteration number of the ITF algorithm.

Proposition 2. The computational complexity of ITF is $O(N^2)$.

Proof: In the worst case, ice_i and $tank_i$ are all different (i.e., 2N distinct numbers), and hence each iteration will increase the highest water level to only one of these 2N numbers. Therefore, The main loop will execute at most 2N-1 times. Inside the main loop, lines 7-10, 20, and 25 each has a complexity of O(N). The proposition is thus proven.

Theorem 1. Service provisioning via ITF ensures that, for any i, j, if $\frac{\psi_i}{c_i Q_i} \ge \frac{\psi_j}{c_j Q_j} \land c_i \le c_j$, then $u_i \ge u_j$.

Proof: Consider two cases of the output \vec{q} :

- 1) $q_i/\psi_i \ge q_j/\psi_j$ (Fig. 3a). Multiplying this with $\frac{\psi_i}{c_iQ_i} \ge \frac{\psi_j}{c_jQ_j}$ gets $\frac{q_i}{c_iQ_i} \ge \frac{q_j}{c_jQ_j}$. Hence $U(\Psi \frac{q_i}{c_iQ_i}) \ge U(\Psi \frac{q_j}{c_jQ_j})$ (for any non-decreasing function $U(\cdot)$), i.e., $u_i \ge u_j$. 2) $q_i/\psi_i < q_j/\psi_j$. Since $\frac{\psi_i}{c_iQ_i} \ge \frac{\psi_j}{c_jQ_j} \Leftrightarrow \frac{c_iQ_i}{\Psi}/\psi_i \le \frac{c_jQ_j}{\Psi}/\psi_j$, meaning that the reciprocal of marginal
- 2) $q_i/\psi_i < q_j/\psi_j$. Since $\frac{\psi_i}{c_iQ_i} \ge \frac{\psi_j}{c_jQ_j} \Leftrightarrow \frac{c_iQ_i}{\Psi}/\psi_i \le \frac{c_jQ_j}{\Psi}/\psi_j$, meaning that the reciprocal of marginal weighted utility or the ice level of *i* is lower than that of *j*, priority will be given to *i* (ITF will start filling tank *i* earlier than *j*). However, since the outcome is $q_i/\psi_i < q_j/\psi_j$, it implies that tank *i* must have been fully filled and the height of original empty space $Q_i/\psi_i < Q_j/\psi_j$, as shown in Fig. 3b. As $c_i \le c_j$, we

⁴This iced-tank filling problem is different from the water filling (WF) problem in convex optimization [15] or wireless communications [16] in that (i) these tanks can have different water levels during and after filling, because each tank comes with a closed "lid" due to the constraint $q_i \leq Q_i$, whereas WF fills a single and open vessel with one sweeping water level, (ii) WF will fully allocate the total resource (power) which however is not the case in ITF.

Algorithm 2 Iterative Tank Filling (ITF)

Require: $N, Q_{tot}, \Psi, \vec{Q} = \{Q_i\}, \vec{\psi} = \{\psi_i\}, \vec{c} = \{c_i\}$ Ensure: $\vec{q} = \{q_i\}$ 1: if $\sum_{i=1}^{N} Q_i \leq Q_{tot}$ then return $\vec{q} \leftarrow \bar{Q}$ 2: 3: **end if** 4: $\vec{q} \leftarrow \vec{0}$; $ice \leftarrow \{ice_i = c_i Q_i / (\psi_i \Psi)\};$ $tank \leftarrow \{tank_i = c_i Q_i / (\psi_i \Psi) + Q_i / \psi_i\}$ 5: while $Q_{tot} > 0$ do ------ Find space to fill in this iteration 6: $bot \leftarrow \min_i \{ice_i\}; botind \leftarrow \arg\min_i \{ice_i\}$ 7: $w \leftarrow \sum_{i \in botind} \psi_i$ //bottom area 8: $cap_1 \leftarrow \min_{i \notin botind} \{ice_i\}$ 9: 10: $cap_2 \leftarrow \min_i \{tank_i\}$ $h \leftarrow \min\{cap_1, cap_2\} - bot //height$ 11: ---- Fill the space which may span multiple tanks -----12: if $w \cdot h < Q_{tot}$ then 13: $Q_{tot} - = w \cdot h$ 14: else {the last iteration of filling} 15: $h \leftarrow Q_{tot}/w$ //readjust height 16: $Q_{tot} \leftarrow 0$ 17: end if 18: for all $i \in botind$ do 19: $ice_i + = h; q_i + = h \cdot \psi_i$ 20: 21: end for 22. Remove full tanks if $cap_2 \leq cap_1$ or $cap_1 = \infty$ then 23: for all $k \in \{i | tank_i = cap_2\}$ do 24: $tank_k \leftarrow \infty; ice_k \leftarrow \infty$ 25: 26: end for end if 27: 28: end while

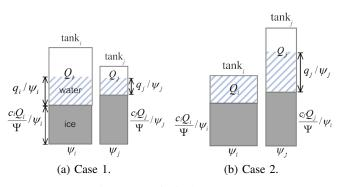


Fig. 3: Proof of Theorem 1.

have $1/c_i = \frac{q_i}{c_i Q_i} \ge 1/c_j \ge \frac{q_j}{c_j Q_j} \Rightarrow \log(1 + \frac{\Psi}{c_i}) \ge \log(1 + \Psi \frac{q_j}{c_j Q_j}) \Rightarrow u_i \ge u_j.$

Corollary 1. Service provisioning via ITF ensures that, for any i, j, if $\frac{\psi_i}{Q_i} \ge \frac{\psi_j}{Q_j} \land c_i \le c_j$, then $u_i \ge u_j$. Corollary 1, as a relaxed form of Theorem 1, shows that a user who makes higher contribution with respect to his demand and incurs lower cost, will be guaranteed higher utility.

For completeness, we briefly explain how the service provider calculates users' costs, \vec{c} . The major component of c_i is the mobile data charge incurred by the user when making a contribution. This can be calculated using the user's mobile data plan obtained from the user's registration information, the time of the contribution and the amount of data contributed, which can be easily measured at the server. The other minor component is the user's battery drainage, which can be gauged from the user's phone model and amount of data contributed. The service provider can then feed back the calculated cost c_i to the corresponding user.

Expanding on our proposed demand-based approach, we now address two other major issues in the following sub-sections.

A. Optimal Service Demands

One issue is to derive the optimal service demands, Q_i , that users declare. This is of interest because of the following. As each user's service quota is capped by his *declared* demand, a user may be tempted to declare a higher demand in order to, possibly, get a larger share of service quota. On the other hand, as an incentive scheme should be *transparent* to users, a user can realize from ITF that declaring a higher demand can, conversely, put him into a disadvantageous situation in which he will be classified as a "hard-to-satisfy" user and given a lower priority to receive service. Therefore, there should exist an *optimal* service demand for each user.

There are two ways to define the optimality: (i) global optimality—the objective function (6) achieves the maximum over the entire domain of optimization variables; (ii) Pareto optimality—no user's utility can be improved without making some other user's utility worse off. These two kinds of optimality are *not* achieved simultaneously in general.

In addition, it is also desirable to make the optimal point "stable": any user should not have incentive to deviate from his optimal demand unilaterally, i.e., if other users stick to their optimal demands.

Under these circumstances, a game-theoretic approach is appropriate. This sub-section derives the solution and shows that it achieves all of the aforementioned properties: global maximal, Pareto optimal, and Nash Equilibrium.

We model the participatory sensing problem as a noncooperative game [17]. The game players are the N users. Each player's strategy is to decide how much demand, i.e., Q_i , to declare and his strategy space is \mathbb{R}^+ . Each user's payoff is his utility (by receiving the service quota granted by the service provider). The game rule, prescribed by ITF, maps a N-tuple of user strategies $\vec{Q} = \{Q_i\} \in (\mathbb{R}^+)^N$ to a N-tuple of user payoffs $\vec{u} = \{u_i\} \in (\mathbb{R}^+)^N$, by determining the service quota \vec{q} .

A common game-theoretic approach is to find a strategy profile, prove it to be a Nash Equilibrium (NE), and subsequently prove uniqueness if possible. We take a different approach: we first find the necessary and sufficient conditions for a NE, and then derive the NE and prove uniqueness in one go.

Lemma 1. The necessary and sufficient conditions that a Nash Equilibrium of the above-defined game satisfies are

$$\begin{cases} C1: \sum_{i=1}^{N} Q_i = Q_{tot} \\ C2: h_i = h_j, \ \forall i, j = 1, ..., N \end{cases}$$
(10)

where $h_i = Q_i/\psi_i + c_i Q_i/(\Psi \psi_i)$.

Proof: Necessity: Prove by contradiction as follows.

Condition C1: Suppose, instead, $\sum_{i=1}^{N} Q_i < Q_{tot}$, then $q_i =$ $Q_i, \forall i$. Obviously, one can increase his Q_i to $Q'_i > Q_i$ and be granted $q'_i > q_i$ provided that other users do not change strategy. If, otherwise, $\sum_{i=1}^{N} Q_i > Q_{tot}$, there is at least one tank that is not fully filled. Let k be one such tank and $b_k =$ $c_k Q_k / (\Psi \psi_k)$ denote its ice level. Let h_i be tank i's ice+water level and $h_{max} = \max_i \{h_i | q_i > 0\}$. In one case that $b_k \ge$ h_{max} (i.e., $q_k = 0$), clearly user k can decrease demand Q_k such that b_k drops to $b'_k < h_{max}$, and be granted $q'_k > 0$. In the other case that $b_k < h_{max}$ (i.e., $0 < q_k < Q_k$), k can decrease Q_k to Q'_k such that $q_k < Q'_k < Q_k$ and, accordingly, ice level b_k drops to $b'_k = c_k Q'_k / (\Psi \psi_k)$, and be granted: (i) $q'_k > q_k$ if $\exists j : q_k/\psi_k + b'_k < h_j \le h_{max}$, where the left hand side $(q_k/\psi_k + b'_k)$ is k's ice+water level as if his water level remains unchanged, or (ii) $q'_k = q_k$ otherwise (such j does not exist; i.e., k is the only partially-filled tank $(0 < q_k < Q_k)$ and the rest of the tanks are either fully filled (with their $h_i \leq$ $q_k/\psi_k + b'_k$) or empty (with their $h_j > h_{max}$)). In summary, user k will have an incentive to deviate from his strategy if $\sum_{i=1}^{N} Q_i \neq Q_{tot}$. Therefore, $\sum_{i=1}^{N} Q_i = Q_{tot}$ must hold. Condition C2: Suppose $\exists i, j : h_i \neq h_j$, and WLOG, $h_i < \sum_{i=1}^{N} Q_i = Q_{tot}$

Condition C2: Suppose $\exists i, j : h_i \neq h_j$, and WLOG, $h_i < h_j$. Since $\sum_{i=1}^{N} Q_i = Q_{tot}$, all the users are fully satisfied. Recall that h_i and h_j are the ice+water level of users i and j, respectively. If user i increases his demand (slightly) to Q'_i such that $h'_i = Q'_i/\psi_i + c_iQ'_i/(\Psi\psi_i) < h_j$ still holds, then, according to the ITF game rule, user i will be granted $q'_i > q_i = Q_i$ where the additional quota essentially comes from user j (and others, if any). This means that user i will have an incentive to change his strategy unilaterally. Hence, Condition 2 must also hold.

Sufficiency:

If both C1 and C2 are satisfied, all the tanks have the same height and are fully filled. Suppose any user, say *i*, changes his strategy such that: (1) $Q'_i > Q_i$, then *i*'s ice level will increase, which actually lowers *i*'s priority to receive service. On the other hand, all the other tanks are fully filled. Hence, tank *i* will continue to have the same volume, Q_i , of water (though its ice+water level will be above the other tanks) with an empty space of $Q'_i - Q_i$ left in the tank; (2) $Q'_i < Q_i$, then obviously he will receive a *lower* quota of $q'_i = Q'_i$. In summary, user *i* will either be indifferent (in case 1) or unwilling (in case 2) to switch his strategy. Hence, a strategy profile satisfying both C1 and C2 is a NE.

Theorem 2. The optimal strategy profile $Q^* = \{Q_i^*\}$ where

$$Q_{i}^{*} = \frac{\psi_{i}/(\Psi + c_{i})}{\sum_{l=1}^{N} \frac{\psi_{l}}{\Psi + c_{l}}} Q_{tot}$$
(11)

is a unique Pareto-efficient Nash equilibrium, and achieves the global optimum.

Proof: It can be shown that the equation system (10) can be translated into a $N \times N$ homogeneous system of linear equations whose determinant is non-zero. Hence, this system has a unique solution which is then obtained to be Eq. (11).

The Pareto efficiency follows from C1 of Lemma 1.

Under the NE strategy (11), $q_i = Q_i$ and each user receives the maximum utility $u_i^{max} = \log(1 + \Psi/c_i)$ for given $\vec{\psi}$ and \vec{c} . This achieves the global maximum of (6) *term-wise*, which is a sufficient condition for (6) to achieve its global maximum:

$$S_a^{max} = \sum_{i=1}^{N} \psi_i \log(1 + \Psi/c_i).$$
 (12)

In practice, the service provider shall announce each user's contribution level ψ_i and cost c_i , as well as the total quota Q_{tot} and system QoS Ψ , for each user to calculate his optimal Q_i^* .

B. Uncertainties in Service Demands

The other issue is to handle uncertainty which is commonly encountered in reality. As demands are essentially future demands, or specifically, Q_i is the amount of service a user plans to consume in the next slot, a user needs to *estimate* his actual demand. Denote the (unknown) actual demand in the next slot by \tilde{Q}_i , which is a random variable, and the estimated demand by \hat{Q}_i . Thus, the previously discussed Q_i is actually \hat{Q}_i , and \hat{Q}_i is the "expected value" of \tilde{Q}_i . To reformulate the problem by taking the actual demand \tilde{Q}_i into account, it is improper to replace the original constraint $q_i \leq Q_i$ with $q_i \leq \tilde{Q}_i$ which essentially leads to $q_i \leq \inf{\{\tilde{Q}_i\}} = 0$. It is also improper to replace $q_i \leq Q_i$ with $q_i \leq \hat{Q}_i$ which will be elaborated in Section V-B1. The proper way is to introduce probabilistic constraints, such as

$$\Pr(q_i \le Q_i) \ge 1 - \alpha_i, \ \forall i = 1, ..., N \tag{13}$$

where α_i 's are prescribed probabilities. Each of these N constraints means that q_i is capped by (all the realizations of) \tilde{Q}_i in $1 - \alpha_i$ of the time, or alternatively, q_i has a chance of α_i to exceed \tilde{Q}_i .

The inequality (13) imposes *individual chance constraints* on the objective function, where "individual" relates to the fact that each stochastic constraint $q_i < \tilde{Q}_i$ is transformed into a chance constraint individually. A variant is called *joint chance constraints* which, however, does not capture our problem as well as (13). Hence, we leave the discussion to [14] for interested readers.

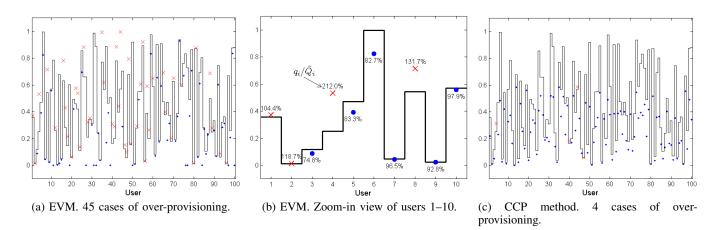


Fig. 4: Solving the chance constrained problem (14) using EVM and CCP, respectively. N=100 users. The staircase line represents a realization of all the \tilde{Q}_i 's. Blue dots are cases where $q_i \leq \tilde{Q}_i$ and red crosses are $q_i > \tilde{Q}_i$ (over-provisioning). The vertical axis stands for \tilde{Q}_i and q_i .

The original problem can be then reformulated as:

maximize
$$S = \sum_{i=1}^{N} \psi_i \log(1 + \Psi \frac{q_i}{c_i \hat{Q}_i}),$$

s.t. $\Pr(q_i \leq \tilde{Q}_i) \geq 1 - \alpha_i, \ \forall i = 1, ..., N,$
 $q_i \geq 0, \quad \forall i = 1, ..., N,$
 $\sum_{i=1}^{N} q_i \leq Q_{tot}.$
(14)

The objective function uses \hat{Q}_i instead of \hat{Q}_i (which is a random variable), because a user's utility is determined when he is granted q_i based on his declaration \hat{Q}_i , instead of \tilde{Q}_i . We also note that, with the introduction of the chance constraints (13), a service provider has the option of giving another incentive by associating α_i with user contribution, e.g., letting $\alpha_i = \alpha_0 \psi_i / \sum_{l=1}^N \psi_l$ where α_0 is a scaling factor.

Assuming $Q_i \sim \mathcal{N}(Q_i, \sigma_i)$, we set out to solve the stochastic programming problem (14).

1) Expected-Value Method: One may be of the opinion that the new formulation (14) is not much different from replacing constraint (13) by $q_i \leq \hat{Q}_i$, which straightforwardly converts (14) into the original (deterministic) optimization problem whose solution is already given by ITF. This is called an expected-value method (EVM) which uses $\mathbb{E}(\tilde{Q}_i) = \hat{Q}_i$ to simplify the constraints.

To examine whether EVM is suitable for our particular problem, we conducted a simulation study for an hourlyslotted system with N=100 users. For ease of description, denote by $\mathcal{U}(a, b)$ the uniform distribution in interval (a, b), and by $\mathcal{N}_{tr}(\mu, \sigma, a, b)$ the truncated normal distribution with mean μ and standard deviation σ and bounded in the range of [a, b]. In the simulation setup, $\hat{Q}_i = \mathcal{U}(0, 1)$ (hour), $\tilde{Q}_i = \mathcal{N}_{tr}(\hat{Q}_i, 0.25\hat{Q}_i, 0, 1)$, contribution $\psi_i = \mathcal{U}(0, 1)$ (kb), and cost $c_i = \mathcal{N}_{tr}(\psi_i, \psi_i, 0, 3)$ (the expected cost is one dollar per kb of contribution). The total service quota $Q_{tot} =$ $0.75 \sum_{i=1}^{N} \hat{Q}_i$ and QoS $\Psi = 10^{-3} \sum_{i=1}^{N} \psi_i$ (Mb). According to EVM, we simply replace the original Q_i with

According to EVM, we simply replace the original Q_i with \hat{Q}_i to run the ITF algorithm. The results are shown in Fig. 4a, where 45 out of 100 users were found to have exceeded their actual demands \tilde{Q}_i , which results in significant resource wastage since a user would not consume more than his actual demand. Zooming on users 1–10, we see in Fig. 4b that q_i/\tilde{Q}_i can be as high as 212%. Therefore, these observations convey that EVM can cause significant service over-provisioning and, perhaps more importantly, the service provider has no control over such over-provisioning. The consequence is that users will lose incentive because any user is likely to be granted a large share of service without commensurate contribution, which works strongly against any incentive scheme.

2) Chance Constrained Programming: Now that we have seen that EVM is not suitable for our particular problem with uncertainty, we use the *chance constrained programming* (CCP) [18] approach to tackle it.

For constraint (13), denote the CDF of \tilde{Q}_i by $F_i(\cdot)$,

$$\Pr(q_i \le Q_i) \ge 1 - \alpha_i \Leftrightarrow F_i(q_i) \le \alpha_i$$

Denote by $\gamma_i(p)$ the quantile function of Q_i , defined as

$$\gamma_i(p) \triangleq \inf\{\tau | F_i(\tau) \ge p\}.$$

As $F_i(\cdot)$ is monotonically increasing, it follows that

$$F_i(q_i) \le \alpha_i \Leftrightarrow q_i \le \gamma_i(\alpha_i).$$
 (15)

In order to solve for $\gamma_i(\alpha_i)$, we use the *probit function* which is the quantile function for the *standard* normal distribution and can be computed via easy numerical computation or simple table look-up. Denote by z_{α} the α -quantile of the standard normal distribution. Since $\tilde{Q}_i \sim \mathcal{N}(\hat{Q}_i, \sigma_i)$, we have $(\tilde{Q}_i - \hat{Q}_i)/\sigma_i \sim \mathcal{N}(0, 1)$, and hence (15) can be transformed into

$$\frac{q_i - \hat{Q}_i}{\sigma_i} \le z_{\alpha_i} \Leftrightarrow q_i \le \hat{Q}_i + \sigma_i z_{\alpha_i}, \tag{16}$$

where z_{α_i} can be obtained via numerical computation or standard table lookup, e.g., $z_{0.05} = -1.65$, $z_{0.025} = -1.96$.

Thus, the chance constraints (13) are converted into deterministic constraints (16), thereby allowing us to develop the solution algorithm, which we call ITF-CCP, by modifying Algorithm 2 as follows:

- Input: replace \$\vec{Q}\$ with \$\vec{Q}\$ = {\$\heta\$}\$, and add \$\vec{σ}\$ = {\$\sigma\$}\$.
 Line 4: replace \$ice_i\$ and \$tank_i\$ with \$ice_i\$ = \$c_i\$\heta\$_i/(ψ_iΨ)\$
- Line 4: replace ice_i and $tank_i$ with $ice_i = c_iQ_i/(\psi_i\Psi)$ and $tank_i = c_i\hat{Q}_i/(\psi_i\Psi) + (\hat{Q}_i + \sigma_i z_{\alpha_i})/\psi_i$, respectively.

We then run ITF-CCP with $\alpha_i = 0.05$ for the same 100 users as in EVM (and also the same realization of \tilde{Q}_i , for a fair comparison). The new set of results is shown in Fig. 4c, where we see that there are only 4 cases of over provisioning. This is consistent with the "exceeding" probability α_i and shows that the occurrences of service over-provisioning are now *under control*.

A side effect is that, as $\hat{Q}'_i \triangleq \hat{Q}_i + \sigma_i z_{\alpha_i} < \hat{Q}_i$, there will be extra resources left when $Q_{ext} \triangleq Q_{tot} - \sum_{i=1}^N \hat{Q}'_i > 0$. To overcome this, we allow q_i to "burst" above \hat{Q}'_i when $Q_{ext} > 0$, but still cap q_i by the actual demand \tilde{Q}_i in order to avoid over-provisioning. As \tilde{Q}_i is only realized during service consumption, we allocate Q_{ext} after a user has consumed his granted quota in the subsequent slot (since q_i is granted at the end of the current slot), based on the first-comefirst-serve (FCFS) principle. Note that: (i) incentive is not compromised because obtaining service via a burst is nonguaranteed (opportunistic) as it depends on the availability of Q_{ext} and other users' service consumption, unlike the guaranteed service quota granted by ITF-CCP, (ii) FCFS does not lead to each user rushing to use up his granted quota in order to take advantage of the burst, because a user will *not* know the availability of Q_{ext} until he uses up his granted service quota.

VI. PERFORMANCE EVALUATION

In this section, we evaluate the performance of the four proposed schemes, IDF, ITF, NE, and ITF-CCP, via simulation. For a more meaningful comparison, we also add two baseline schemes:

- 1) Equal Allocation (EA): all the users share the total service quota equally, i.e., $q_i = Q_{tot}/N$.
- 2) Demand-based Allocation (DA): each user is granted a service quota of $q_i = Q_{tot} \times Q_i / \sum_{l=1}^N Q_l$ when $\sum_{l=1}^N Q_l > Q_{tot}$, and $q_i = Q_i$ when $\sum_{l=1}^N Q_l \le Q_{tot}$.

Similar to Section V-B, the system is hourly-slotted with N=100 users. $Q_i = \mathcal{U}(0,1)$ (hour), $Q_{tot} = \mathcal{U}(0.5,1) \times \sum_{i=1}^{N} Q_i$, and the rest of the simulation setup is kept unchanged. In the case of NE, Q_i^* is computed according to (11). In the case of ITF-CCP, if $Q_{ext} > 0$, users burst as follows. Let $t_i \in \mathcal{U}(q_i, 1)$ be the time when a user uses up his granted service quota q_i , upon which he can realize via server notification or query through server that there is extra quota, and hence will try to maximize his own benefit by continuously consuming service until he reaches his actual demand \tilde{Q}_i or Q_{ext} is used up. This is equivalent to running

a further round of ITF by setting $Q_{tot} = Q_{ext}$, $ice_i = t_i$, $tank_i = t_i + (\tilde{Q}_i - t_i)^+$, and $\psi_i = 1$.

A. Macro-level Performance

This sub-section evaluates performance at the system level, in terms of Jain's fairness index as defined by Eq. (3), and social welfare as defined by Eq. (6).

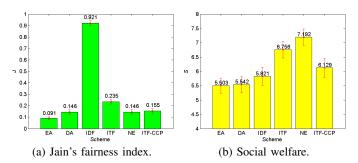


Fig. 5: Performance comparison between 6 schemes: EA, DA, IDF, ITF, NE and ITF-CCP. The sample size for each data point is 100. Error-bars represent 95% confidence intervals.

Fig. 5 presents the results. Each data point is averaged over 100 rounds of simulation, and we also plot upper and lower 95% confidence limits around the sample means.

In the fairness aspect, Fig. 5a clearly shows that the IDF scheme outperforms the other schemes and closely approaches the maximum of Jain's index, 1, with a score of 0.92. As for social welfare (Fig. 5b), the first observation, which is not surprising, is that NE is the clear winner, as is theoretically proven by Theorem 2. On the other hand, the Q_i^* computed by NE may not necessarily reflect users' real needs, and hence other schemes which allow users to declare their demands should still be considered. In that case, ITF is the best scheme and achieves 94% of the maximum that NE achieves. In the case of coping with uncertainty, ITF-CCP achieves 85.2% of the NE maximum. The reason for the slight drop is that ITF-CCP takes stricter constraints to avoid over-provisioning when demands are uncertain. Bursting, as an auxiliary mechanism, only helps marginally, because (i) it only takes effect when $Q_{ext} > 0$, which is a rare case because Q_{tot} is usually well below $\sum_{i=1}^{N} Q_i$, (ii) the maximum burst amount for each user is capped by a limited amount of $(\tilde{Q}_i - t_i)^+$, (iii) FCFS is not optimized for maximizing social welfare (e.g., no priority is given to users with larger marginal utility). These are the trade-offs a service provider should take into consideration when dealing with uncertainty.

Our results also show that none of the schemes is the best in meeting its unintended objective, meaning that there does not exist a "one-size-fits-all" solution. Therefore, the correct objective should be carefully considered by a service provider before making a decision on which scheme to employ.

B. Micro-level Performance

This sub-section zooms in to examine performance at the individual users' level. Specifically, we look at four representative users summarized in Table I. The population size is still N=100 and the remaining 96 users are all normal users (the same as User 4). As user parameters are fixed in this setting, it makes sense to exclude NE and ITF-CCP from the comparison. System parameters remain the same as in Section V-B.

TABLE I: Four representative users.

User	Туре	Demand (hr)	Contrib. (kb)	Cost (\$)
1	High-Demand	1	0.5	0.5
2	Low-Contribution	0.5	0.25	0.5
3	High-Cost	0.5	0.5	1
4	Normal	0.5	0.5	0.5

In Fig. 6a, we compare the service quota each user received against his demand, i.e., q_i/Q_i . Under IDF, all users except for User 2 reaches ~75% which is the total service availability level (recall that $Q_{tot} = 0.75 \sum_{i=1}^{N} Q_i$). User 2 contributes only half of what the other users contributed, and, in return, he is rewarded by 37.5%, which is also half that of the others. This indicates an incentive that encourages higher user contributions. User 1 benefits more in terms of *absolute* service quota, q_i , because IDF does not discriminate against high-demand users. In sharp contrast, ITF grants users 1–3 zero service. The reason is that they are classified as "hard-to-satisfy" or "unwelcome" users, following the philosophy of ITF. As such, priority is given to the remaining 97 (normal) users who equally share Q_{tot} and obtain a q_i/Q_i even slightly higher than 75%.

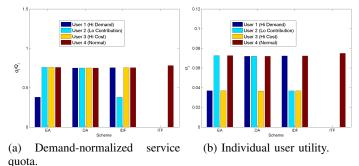


Fig. 6: Performance of four representative users.

Fig. 6b gives each user's utility. From the above, it is easy to understand that, under ITF, only User 4 receives positive utility which is also slightly higher than the maximum of other schemes. Under IDF, User 2 receives lower utility corresponding to the lower q_i as in Fig. 6a, User 3 receives lower utility because of his higher cost as per the definition of utility in Eq. (6),⁵ User 1 receives the same utility as normal users because IDF tries to make q_i/Q_i commensurate with ψ_i and thereby removes the difference between User 1 and normal users.

⁵The approximately linear relationship in spite of the existence of $\log(\cdot)$ is because $\Psi \frac{q_i}{q_i Q_i}$ is small and $\log(1 + x) \sim x$ for small x.

It is worth noting that, while User 2 is under-privileged in both IDF and ITF, he (undesirably) obtains the same amount of service as normal users under EA and DA. This clearly demonstrates the advantage of the built-in incentive mechanism in our designed schemes.

VII. CONCLUSION

We address the issue of incentive in participatory sensing as it is of pivotal importance for actualizing this new sensing paradigm. Instead of using monetary or reputational incentives, we take a demand-based approach and motivate users through regulated quantities of compelling services that they desire to consume. To this end, we designed two schemes, IDF and ITF, to address the key questions of how to incentivize users to contribute and, at the same time, maximize fairness and social welfare. Our theoretical and simulation investigations both demonstrated the effectiveness of our designed schemes and their desired properties. Two tailored variations, NE and ITF-CCP, were also presented for two other scenarios of interest, using a game-theoretic approach and a stochastic programming technique, respectively.

REFERENCES

- [1] M. Mun, S. Reddy, K. Shilton, N. Yau, J. Burke, D. Estrin, M. Hansen, E. Howard, R. West, and P. Boda, "PEIR, the personal environmental impact report, as a platform for participatory sensing systems research," in ACM MobiSys, 2009, pp. 55–68.
- [2] P. Dutta, P. M. Aoki, N. Kumar, A. Mainwaring, C. Myers, W. Willett, and A. Woodruff, "Common sense: participatory urban sensing using a network of handheld air quality monitors," in ACM SenSys, 2009.
- [3] J. K.-S. Lau, C.-K. Tham, and T. Luo, "Participatory cyber physical system in public transport application," in *Proceedings of CCSA*, *IEEE/ACM* UCC, 2011.
- [4] L. Buttyan and J.-P. Hubaux, "Stimulating cooperation in self-organizing mobile ad hoc networks," *Mobile Netw. Appl.*, vol. 8, pp. 579–92, 2003.
- [5] P. Marbach, "Cooperation in wireless ad hoc networks: A market-based approach," *IEEE/ACM Trans. Netw.*, vol. 13, no. 6, 2005.
- [6] Q. He, D. Wu, and P. Khosla, "SORI: a secure and objective reputationbased incentive scheme for ad-hoc networks," in *IEEE WCNC*, 2004.
- [7] J. Park and M. van der Schaar, "Incentive provision using intervention," in *IEEE INFOCOM*, 2011.
- [8] J.-S. Lee and B. Hoh, "Dynamic pricing incentive for participatory sensing," *Pervasive and Mobile Computing*, vol. 6, pp. 693–708, 2010.
- [9] S. Reddy, D. Estrin, M. Hansen, and M. Srivastava, "Examining micropayments for participatory sensing data collections," in *UbiComp*, 2010.
- [10] A. Krause, E. Horvitz, A. Kansal, and F. Zhao, "Toward community sensing," in ACM/IEEE IPSN, 2008.
- [11] R. Jain, D.-M. Chiu, and W. Hawe, "A quantitative measure of fairness and discrimination for resource allocation in shared computer systems," *ACM Computing Research Repository (CoRR)*, 1998, (first appeared as a DEC technical report, DEC-TR-301, 1984).
- [12] R. Ma, S. Lee, J. Lui, and D. Yau, "Incentive and service differentiation in P2P networks: A game theoretic approach," *IEEE/ACM Trans. Netw.*, vol. 14, no. 5, pp. 978–991, 2006.
- [13] S. Shenker, "Fundamental design issues for the future internet," *IEEE J. Sel. Areas Commun.*, vol. 13, no. 7, 1995.
- [14] T. Luo and C.-K. Tham, "Extension: Problem (b) and joint chance constraints in incentivizing participatory sensing," NUS, Tech. Rep., 2011. [Online]. Available: http://cnl-ece.nus.edu.sg/~luo/extension.pdf
- [15] S. Boyd and L. Vandenberghe, *Convex Optimization*. Cambridge University Press, 2004.
- [16] D. Tse and P. Viswanath, Fundamentals of Wireless Communication. Cambridge University Press, 2005.
- [17] E. Rasmusen, Games and Information: An Introduction to Game Theory, 4ed. Blackwell Publishing, Oxford, 2007.
- [18] A. Prekopa, Stochastic Programming. Kluwer, Dordrecht, 1995.