A MATHEMATICAL FRAMEWORK FOR EXACT MILESTONING

DAVID ARISTOFF*, JUAN M. BELLO-RIVAS[†], AND RON ELBER[‡]

Abstract. We give a mathematical framework for Exact Milestoning, a recently introduced algorithm for mapping a continuous time stochastic process into a Markov chain or semi-Markov process that can be efficiently simulated and analyzed. We generalize the setting of Exact Milestoning and give explicit error bounds for the error in the Milestoning equation for mean first passage times.

 ${\bf Key}$ words. accelerated molecular dynamics, long-time dynamics, stationary distribution, semi-Markov processes

AMS subject classifications. 82C21, 82C80, 37A30

1. Introduction. Molecular Dynamics (MD) simulations, in which classical equations of motion are solved for molecular systems of significant complexity, have proven useful for interpreting and understanding many chemical and biological phenomena (for textbooks see [23, 12, 1]). However, a significant limitation of MD is of time scales. Many molecular processes of interest occur on time scales significantly longer than the temporal scales accessible to straightforward simulations. For example, permeation of molecules through membranes can take hours [6], while MD is usually restricted to the microsecond time scale. One approach to extend simulation times is to use faster hardware [24, 25, 21]. Other approaches focus on developing theories and algorithms for long time phenomena. The emphasis in developing algorithms has been on methodologies for activated processes with a single dominant barrier such as Transition Path Sampling [8, 19]. Approaches for dynamics on rough energy landscapes and for more general and/or diffusive behavior have also been developed [22, 7, 26, 20]. The techniques of Exact Milestoning [3] and Milestoning [10] belong to the latter category.

The acceleration in Milestoning is based on the use of a large number of short trajectories between certain hypersurfaces in phase space that we call milestones, instead of complete trajectories between reactants and products (see Figure 1). The use of short trajectories is trivial to parallelize, making the formulation efficient to use on modern computing resources. Moreover, using short trajectories initiated near bottlenecks of reactions allows for enhanced sampling of improbable but important events. The last enhancement can lead to exponential speed up of the computations. A challenge is how to start the short trajectories and how to analyze the result to obtain the correct long time behavior.

Milestoning uses an approximate distribution for the initial conditions of the trajectories at the hypersurfaces. The results are then analyzed within the Milestoning theory. This approximation is typically the canonical distribution conditioned to be at the milestones. Exact Milestoning improves over the starting guess of the initial conditions by an iterative process that converges to the correct stationary distribution.

There are related approaches that use short trajectory information to obtain information on long time kinetics such as non-equilibrium umbrella sampling [28] and trajectory tilting [27]. However the overall scope of these methods is more limited than

^{*}Department of Mathematics, Colorado State University, Fort Collins, CO

 $^{^\}dagger\mathrm{Institute}$ for Computational Engineering and Sciences, University of Texas at Austin, Austin, TX

 $^{^{\}ddagger}$ Institute for Computational Engineering and Sciences, Department of Chemistry, University of Texas at Austin, Austin, TX

that of Exact Milestoning, which provides a complete statistical mechanical picture of the system.

While Milestoning is an approximate procedure, it shares the same philosophy and core algorithm as the Exact Milestoning approach. In both algorithms the state space Ω is coarse-grained by closed subsets called milestones. The short trajectories are run between nearby milestones and are terminated the first time they reach a milestone different from the one they were initiated on (see Figure 1). The short trajectories in time and space should be contrasted with long continuous trajectories from the reactant R to the products P in straight-forward MD.

In the theoretical analysis of the short trajectories, in Milestoning and Exact Milestoning emphasis is made on the absolute flux. The absolute flux is always positive and is the number of trajectories that pass through a milestone per unit time. While we obtained time-dependent solutions for the kinetics in Milestoning in the past [10], more recently and frequently we use stationary solutions [3, 17]. In stationary systems the flux is time independent and can be used to define a probability measure after a proper normalization. Hence, it is possible to reformulate the algorithms of Milestoning and Exact Milestoning in terms of widely used concepts and tools of probability theory. This formulation and a rigorous mathematical framework are provided in the present manuscript.

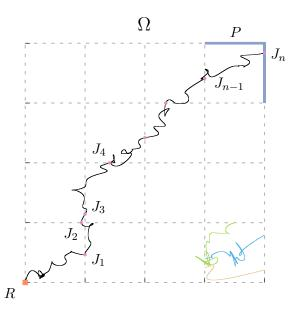


FIG. 1. Representation of the state space Ω and the milestones. Each milestone is an edge of one of the squares traced by dashed grey lines. The reactant state R is highlighted as a square dot in the left-bottom corner while the product state P is comprised of the two line segments shown in blue at the upper-right corner. A particular realization of a long trajectory appears as a continuous black line and the corresponding values of the process (J_n) are marked with circles. The individual trajectories shown in different colors near the bottom-right corner represent trajectory fragments as used in the Milestoning algorithm.

This article is organized as follows. In Section 2, we describe the setting for Exact Milestoning and introduce notation used throughout. In Section 3, we show existence of and convergence to a stationary flux under very general conditions. In Section 4 we state precisely the Exact Milestoning algorithm [3]. In Section 5, we establish conditions under which convergence to the stationary flux is consistent in the presence of numerical error (Lemma 5.2 and Theorem 5.3), and we give a natural upper bound for the numerical error arising in Exact Milestoning (Theorem 5.4). Finally, in Section 6 we consider some instructive examples.

2. Setup and notation.

2.1. The dynamics and MFPT. In Milestoning we spatially coarse-grain a stochastic dynamics (X_t) . We focus here on using Milestoning for the efficient computation of mean first passage times (MFPTs) of (X_t) . We assume (X_t) is a strong Markov process with càdlàg paths taking values in a standard Borel space, and denote the state space of (X_t) by Ω . For example, (X_t) could be a diffusion and $\Omega = \mathbb{R}^d/\mathbb{Z}^d$ could be a torus. As another example, (X_t) could be a continuous time Markov chain on a discrete set $\Omega = \mathbb{N}$. We write \mathbb{P} , \mathbb{E} for all probability measures and expectations, with superscripts ξ or x denoting a starting distribution or point, and $\|\cdot\|_{TV}$ for total variation norm of signed measures. All sigma algebras and filtrations are the natural ones, and thus we omit explicit mention of them. We use the words distribution and probability measure interchangeably.

We are interested in computing the MFPT of (X_t) from a reactant set R to a product set P. Throughout we consider fixed disjoint product and reactant sets $P, R \subset \Omega$. When R is not a single point, we will start (X_t) from a probability measure ρ on R. Milestoning allows for an efficient computation of the MFPT of (X_t) to P, starting at ρ . We will assume that when (X_t) reaches P, it immediately restarts on R according to ρ . Informally, we think of P as a sink, and R as a source for (X_t) . This assumption has no effect on the MFPT to P, but it is useful for computational and theoretical considerations.

2.2. The milestones and semi-Markov viewpoint. Milestoning uses a set $M \subset \Omega$ to spatially parallelize the computation of the MFPT. The set M is endowed with the subset topology induced by Ω ; we assume M is closed. Each point $x \in M$ will belong to a *milestone* $M_x \subset M$. Thus, M is the union of all the milestones. We assume that each milestone is a closed set and that distinct milestones have disjoint interiors. The sets P and R will be two of the milestones. For a concrete example, we could take $\Omega = \mathbb{R}^d$ and M to be a union of (d-1)-dimensional nonoverlapping polytopes, with M_x being the polytope containing $x \in M$.

Let $X_0 \sim \xi$, where ξ denotes a generic probability measure on M. We will spatially coarse-grain the process (X_t) into a jump process on M as follows. Define a sequence $\theta_0, \theta_1, \theta_2, \ldots$ of stopping times for (X_t) by

if
$$X_{\theta_n} = x$$
, then $\theta_{n+1} := \inf\{t > \theta_n : X_t \in M \setminus \inf(M_x)\}, \quad \theta_0 = 0.$

Each stopping time θ_{n+1} corresponds to the first time for (X_t) to hit another milestone, that is, a milestone different from the one (X_t) hit at time θ_n . Define also $\tau_0 = 0, \tau_n = \theta_n - \theta_{n-1}$ for $n \ge 1$, and $J_n = X_{\theta_n}$. Thus, (J_n) gives the sequence of milestone points visited, and (τ_n) gives the sequence of sojourn times between the milestones. By the strong Markov property of (X_t) ,

$$\mathbb{P}(J_n \in C, \tau_n \le t \mid (J_0, \tau_0), \dots, (J_{n-1} = x, \tau_{n-1})) = \mathbb{P}(J_n \in C, \tau_n \le t \mid J_{n-1} = x).$$

Let (Y_t) be the jump process on M defined by $Y_t = J_n$ if $\theta_n \leq t < \theta_{n+1}$. Informally, (Y_t) gives the first hitting point corresponding to the last milestone visited by (X_t) .

Note that this can be considered a spatial coarse-graining of (X_t) : we have thrown away information about the path of (X_t) between milestones, keeping only the endpoints. When (Y_t) has a probability density, it corresponds to the density p(x,t)from [3] for the last milestone point passed. The process (Y_t) is *semi-Markov* with transition kernel K(x, dy, dt) given by

$$\mathbb{P}(J_n \in C, \tau_n \le t \mid J_{n-1} = x) = \int_{[0,t]} \int_C K(x, dy, dt).$$

We adopt the convention that the innermost integral corresponds to the first variable of integration appearing in the integrand. Note that if (Y_t) and (X_t) start at the same distribution ξ on M, then they have the same MFPT to P. Thus, for the purposes of studying the MFPT, it suffices to consider the coarse-grained process (Y_t) . Since (X_t) restarts at ρ upon reaching P, so does (Y_t) , and so

(2.1) for all
$$x \in P$$
, $K(x, dy, dt) = \delta_{t=0}\rho(dy)$.

We call (J_n) the jump chain of (Y_t) . It is a Markov chain with transition kernel

$$K(x,dy) := \int_{[0,\infty)} K(x,dy,dt).$$

2.3. Stopping times. Note that the sojourn times τ_{n+1} defined above depend on the position of (X_t) at time $t = \theta_n$. The following notation will thus be useful. For $x \in M$, we write

$$\tau_M^x = \inf\{t > 0 : Y_t \in M \setminus \operatorname{int}(M_x)\}.$$

This is the first time for (Y_t) to hit some milestone other than M_x , starting at $x \in M$. As we are concerned with first passage times to P, we will also use the notation

$$\tau_P = \inf\{t > 0 : Y_t \in P\}$$

In particular, the MFPT we are interested in is $\mathbb{E}^{\rho}[\tau_{P}]$. Exact Milestoning is a theory and algorithm for efficiently computing this expectation. The algorithm makes use of a *stationary flux* of (X_{t}) on the milestones. It turns out that this flux corresponds to the stationary distribution, shown to exist below, of the jump chain (J_{n}) . It will therefore be useful to study the first hitting time of P for (J_{n}) , so we define

$$\sigma_P = \min\{n \ge 0 : J_n \in P\}.$$

Some assumption is required to guarantee the existence of a stationary flux. We adopt the following very general sufficient condition, which we assume holds through the remainder of the paper: $\mathbb{E}^{\xi}[\tau_P]$ and $\mathbb{E}^{\xi}[\sigma_P]$ are finite for all probability measures ξ on M. This assumption ensures that for any initial distribution, (Y_t) has finite MFPTs to P and is non-explosive. The assumption can be readily verified in the standard settings for milestoning. Under only this assumption, we give in Theorem 3.3 an exact milestoning equation for $\mathbb{E}^{\rho}[\tau_P]$. Moreover we show how the equation leads to an efficient algorithm for computing $\mathbb{E}^{\rho}[\tau_P]$. The exact equation we give is the same as in [3], except phrased in the semi-Markov framework defined above. **2.4. Dual action of kernels.** We use the following notation for the expected value of a bounded function $f: M \to \mathbb{R}$ with respect to a probability measure ξ on M:

$$\xi f := \int_M f \, d\xi.$$

It will be useful to consider K(x, dy) as a stochastic kernel which operates on probability measures from the left and bounded functions on the right. More precisely, by a *stochastic kernel* we mean an operator P such that

$$\xi P := \int_M \xi(dx) P(x, \cdot), \qquad Pf := \int_M P(\cdot, dy) f(y),$$

are maps preserving, respectively, the complete metric space \mathcal{P} of probability measures on M with the total variation norm, and the Banach space \mathcal{B} of bounded functions on M with the sup norm. In particular, K^n is a stochastic kernel for each $n \geq 0$, with $\mathbb{P}^{\xi}(J_n \in \cdot) = \xi K^n$ and $\mathbb{E}^{\xi}[f(J_n)] = \xi K^n f$, where $K^0 = 1$ is the identity operator.

3. Invariant measure and MFPT.

3.1. Invariant distribution on the milestones. The formula for the MFPT relies on a stationary distribution for (J_n) . We show below that this distribution μ exists. In the case where μ has a density, it will be the same as the appropriately normalized stationary flux q in other Milestoning papers. We use the notation μ instead of q to emphasize that μ is a probability measure that may not have a density. Notably, the argument showing existence of μ uses only the above assumption of finite MFPTs to P and non-explositivity of (Y_t) , along with the special source and sink structure of the dynamics implied by (2.1).

THEOREM 3.1. (J_n) has an invariant probability measure μ defined by

$$\mu(\cdot) := \mathbb{E}^{\rho} \left[\sum_{n=0}^{\sigma_P} \mathbb{1}_{\{J_n \in \cdot\}} \right] \mathbb{E}^{\rho} [\sigma_P + 1]^{-1}.$$

Proof. Define $\nu(\cdot) = \mathbb{E}^{\rho} \left[\sum_{n=0}^{\sigma_P} \mathbb{1}_{\{J_n \in \cdot\}} \right]$ and observe that

$$\nu(\cdot) = \sum_{n=0}^{\infty} \sum_{m=0}^{n} \mathbb{P}^{\rho}(J_m \in \cdot \mid \sigma_P = n) \mathbb{P}^{\rho}(\sigma_P = n) = \sum_{n=0}^{\infty} \mathbb{P}^{\rho}(J_n \in \cdot, \sigma_P \ge n).$$

If $C \cap R = \emptyset$, by bounded convergence,

$$\int_{M} \nu(dx) K(x,C) = \sum_{n=0}^{\infty} \mathbb{P}^{\rho}(J_{n+1} \in C, \, \sigma_P \ge n) = \sum_{n=0}^{\infty} \mathbb{P}^{\rho}(J_n \in C, \, \sigma_P \ge n) = \nu(C),$$

where the second equality uses $\mathbb{P}^{\rho}(J_0 \in C) = 0$ and $J_{n+1} \notin R \Rightarrow \sigma_P \neq n$. If $C \subset R$,

$$\int_{M} \nu(dx) K(x, C) = \sum_{n=0}^{\infty} \mathbb{P}^{\rho}(J_{n+1} \in C, \, \sigma_{P} = n) + \sum_{n=0}^{\infty} \mathbb{P}^{\rho}(J_{n+1} \in C, \, \sigma_{P} \ge n+1)$$
$$= \rho(C) - \mathbb{P}^{\rho}(J_{0} \in C, \, \sigma_{P} \ge 0) + \sum_{n=0}^{\infty} \mathbb{P}^{\rho}(J_{n} \in C, \, \sigma_{P} \ge n) = \nu(C).$$

We will also call μ a stationary measure for (J_n) . Below, uniqueness of μ will be proved under an additional aperiodicity assumption (3.4). We emphasize, however, that uniqueness of μ is not needed to apply the Milestoning equation in Theorem 3.3 below. The proof of Theorem 3.1 leads to the following representation of μ as a Neumann series. This representation in turn suggests a method for estimating the stationary distribution μ defined above. Consider the non-stochastic transient kernel \overline{K} defined by

(3.1)
$$\bar{K}(x,dy) = \begin{cases} K(x,dy), & x \notin P\\ 0, & x \in P \end{cases}$$

The transient kernel \bar{K} has the same right action as the stochastic kernel K, but its left action is on the larger Banach space of signed bounded measures with total variation norm.

COROLLARY 3.2. We have

$$\lim_{n \to \infty} \|\nu(M)^{-1} \sum_{i=0}^{n-1} \rho \bar{K}^i - \mu\|_{TV} = 0.$$

Proof. Recall that $\mu = \nu/\nu(M)$ where

$$\nu(\cdot) = \sum_{n=0}^{\infty} \mathbb{P}^{\rho}(J_n \in \cdot, \, \sigma_P \ge n) = \sum_{n=0}^{\infty} \rho \bar{K}^n.$$

Moreover,

(3.2)
$$\sup_{|f| \le 1} \left| \nu(M)^{-1} \sum_{i=0}^{n-1} \rho \bar{K}^i f - \mu f \right| \le \nu(M)^{-1} \sum_{i=n}^{\infty} \mathbb{P}^{\rho}(\sigma_P \ge i),$$

and the right hand side of (3.2) is summable since by assumption $\mathbb{E}^{\rho}[\sigma_{P}] < \infty$.

3.2. Milestoning equation for the MFPT. Equipped with an invariant measure μ , we are now able to state the Milestoning equation (3.3) for the MFPT. In Exact Milestoning, this equation is used to efficiently compute the MFPT. In Section 4 below we give an explicit algorithm (Algorithm 1) that uses (3.3) to compute the MFPT. To be able to use (3.3) to estimate the MFPT to P, we need a technique for sampling μ . Though we emphasize that there are a range of possibilities for sampling μ , we note that Algorithm 1 was shown to be efficient for computing the MFPT in the entropic barrier example of [3] and the random energy landscapes example of [4].

THEOREM 3.3. Let μ be defined as above. Then $\mu(P) > 0$ and

(3.3)
$$\mu(P)\mathbb{E}^{\rho}[\tau_P] = \int_M \mu(dx)\mathbb{E}^x[\tau_M^x] := \mathbb{E}^{\mu}[\tau_M].$$

Proof. The assumption $\mathbb{E}^{\rho}[\sigma_P] < \infty$ shows that $\mu(P) > 0$. For any $x \in M$,

$$\begin{split} \mathbb{E}^{x}[\tau_{P}] &= \int_{M} \mathbb{E}^{x} \left[\tau_{P} \mid Y_{\tau_{M}^{x}} = y \right] K(x, dy) \\ &= \int_{M} \mathbb{E}^{x} \left[\tau_{M}^{x} \mid Y_{\tau_{M}^{x}} = y \right] K(x, dy) + \int_{M \setminus P} \mathbb{E}^{x} \left[\tau_{P} - \tau_{M}^{x} \mid Y_{\tau_{M}^{x}} = y \right] K(x, dy) \\ &= \mathbb{E}^{x}[\tau_{M}^{x}] + \int_{M \setminus P} \mathbb{E}^{y}[\tau_{P}] K(x, dy). \end{split}$$

Thus,

$$\mathbb{E}^{\mu}[\tau_{P}] = \mathbb{E}^{\mu}[\tau_{M}] + \int_{M \setminus P} \int_{M} \mu(dx) \mathbb{E}^{y}[\tau_{P}] K(x, dy)$$
$$= \mathbb{E}^{\mu}[\tau_{M}] + \int_{M \setminus P} \mu(dy) \mathbb{E}^{y}[\tau_{P}],$$

and so

$$\mathbb{E}^{\mu}[\tau_M] = \int_P \mu(dy) \mathbb{E}^y[\tau_P] = \mu(P) \mathbb{E}^{\rho}[\tau_P]$$

Provided we have a scheme for efficiently sampling μ – see Algorithm 1 below – the right hand side of (3.3) can be efficiently computed by running many trajectories of (X_t) in parallel starting from samples x of μ and waiting until they reach $M \setminus M_x$. The gain in efficiency comes from the fact that these trajectories reach another milestone much faster than a trajectory started at ρ will reach P. This is the crux of Milestoning. Note that we already have, from Corollary 3.2, an explicit equation for approximating μ via a Neumann series in the transient kernel \bar{K} . We show in the next section how μ can also be approximated by powers of K; the latter technique will be employed in Algorithm 1.

3.3. Convergence to stationarity. Of course, for Theorem 3.3 to be of practical use, we must be able to sample efficiently from μ . As noted above, μ may be approximated by partial sums of a Neumann series in \overline{K} . Below we prove an ergodic theorem which leads to another method for sampling μ , based on taking powers of the stochastic kernel K. This type of sampling method will be used in Algorithm 1 below. The ergodic theorem requires an extra assumption – aperiodicity of the jump chain (J_n) .

THEOREM 3.4. Suppose that (J_n) is aperiodic in the following sense:

(3.4)
$$g.c.d. \{n \ge 1 : \mathbb{P}^{\rho}(\sigma_P = n - 1) > 0\} = 1$$

Then for all probability measures ξ on M,

(3.5)
$$\lim_{n \to \infty} \|\mathbb{P}^{\xi}(J_n \in \cdot) - \mu\|_{TV} = 0.$$

In particular, μ is unique.

Proof. We use a simple coupling argument. Let (H_n) be an independent copy of (J_n) and let $J_0 \sim \xi$ and $H_0 \sim \mu$. For $n \geq 0$, let S_n (resp. T_n) be the times at which J_n (resp. H_n) hit P for the (n + 1)st time. Then $S_{n+1} - S_n$ and $T_{n+1} - T_n$ are independent random variables with finite expected value and the same nonlattice distribution. It follows that $S_n - T_n$ is a mean zero random walk with nonlattice step distribution. Thus, its first time to hit 0 is finite almost surely. So

$$\zeta := \inf\{n \ge 0 : J_n \in P, H_n \in P\}$$

obeys $\mathbb{P}(\zeta \geq n) \to 0$ as $n \to \infty$. Note that $J_n \sim H_n$ whenever $\zeta < n$. Thus

$$|\mathbb{P}^{\xi}(J_n \in C) - \mathbb{P}^{\mu}(H_n \in C)| \le 2\mathbb{P}(\zeta \ge n).$$

Since μ is stationary for (H_n) we have $\mathbb{P}^{\mu}(H_n \in C) = \mu(C)$. Now

$$\|\mathbb{P}^{\xi}(J_n \in \cdot) - \mu\|_{TV} = \sup_{C \subset M} |\mathbb{P}^{\xi}(J_n \in C) - \mu(C)| \le 2\mathbb{P}(\zeta \ge n),$$

which establishes the convergence result. To see uniqueness, suppose ξ is another invariant probability measure for (J_n) ; then the last display becomes $\|\xi - \mu\|_{TV} \leq 2\mathbb{P}(\zeta \geq n)$. Letting $n \to \infty$ shows that $\xi \sim \mu$. \square

Note that the conclusion of Theorem 3.4 states that ξK^n converges to μ in total variation norm. This fact will be used to sample from μ in Algorithm 1 below. We expect that the algorithm is efficient whenever we start with a reasonable "guess" ξ of μ . For instance, if (X_t) is Langevin or Brownian dynamics, we take ξ to be the normalized restriction to M of the canonical Gibbs distribution; see [3], [4] for successful applications of the algorithm in this setting.

An important class of Milestoning problems includes systems where there is a smooth one-dimensional reaction coordinate $\psi : \Omega \to [0, 1]$ tracking progress of (X_t) from R to P. In this case $\psi|_R \equiv 0, \psi|_P \equiv 1$, the milestones M_1, \ldots, M_m are disjoint level sets of ψ , and $R = M_1, P = M_m$. The jump chain (J_n) can only hop between neighboring milestones, unless it is at P. That is, if $J_n \in M_i$ for $i \notin \{1, m\}$, then $J_{n+1} \in \{M_{i-1}, M_{i+1}\}$; if $J_n \in M_1$ then $J_{n+1} \in M_2$; and if $J_n \in M_m$, then $J_{n+1} \in M_1$. Suppose that if $J_n \in M_i$ for $i \notin \{1, m\}$, then $J_{n+1} \in M_{i-1}$ with probability in (0, 1). Such systems satisfy the aperiodicity assumption (3.4) if and only if m is odd. This is due to the fact that, starting at $M_1, (J_n)$ can reach M_m in either m-1 or m+1 steps with positive probability, and m and m+2 are coprime when m is odd. On the other hand, if m is even then the conclusion of Theorem 3.4 cannot hold. To see this, let mbe even and start (J_n) at an initial distribution supported on $\{M_1, M_3, \ldots, M_{m-1}\}$. Then after any even number of steps (J_n) is supported on $\{M_2, M_4, \ldots, M_m\}$.

Markov chains for which the conclusion of Theorem 3.4 holds are called *Harris* ergodic [9]. Such Markov chains satisfy a version of the Birkhoff ergodic theorem, Corollary 3.5 below. The Birkhoff theorem shows that μ can be approximated by Cesàro sums of single trajectories of (J_n) .

COROLLARY 3.5. Let $J_0 \sim \xi$, with ξ a probability measure on M. Then for bounded $f: M \to \mathbb{R}$,

$$\lim_{n \to \infty} \frac{\sum_{i=0}^{n-1} f(J_i)}{n} \stackrel{a.s.}{=} \int_M f \, d\mu \equiv \mu f.$$

Proof. This follows from Theorem 3.4 above and Corollary 7.25 of [9]. □

Harris ergodicity, together with aperiodicity of the sojourn times, leads to a limit for the time marginals of (Y_t) . More precisely, suppose (3.4) holds and for each $x \in M \setminus P$ and $y \in M$, $\mathbb{P}^x(\tau_1 \in \cdot | J_1 = y)$ is nonlattice. Then for any $C \subset M$ and μ -a.e. x,

(3.6)
$$\lim_{t \to \infty} \mathbb{P}^x(Y_t \in C) = \frac{\int_C \mu(dy) \mathbb{E}^y[\tau_M^y]}{\int_M \mu(dy) \mathbb{E}^y[\tau_M^y]}.$$

See [2] for details and proof. When the right hand side of (3.6) has a density, it is the same as the stationary probability density p(x) in [3] for the last milestone point passed.

4. Exact Milestoning algorithm. In this section we state an algorithm for sampling the stationary measure μ and the MFPT $\mathbb{E}^{\rho}[\tau_P]$, used successfully for instance in [3] and [4]. Let ξ be an initial guess for μ . For example, if (X_t) is Brownian or Langevin dynamics, ξ is typically taken to be equal to the canonical Gibbs distribution. We assume here that ξK^n converges to μ in total variation norm, that is, the conclusion of Theorem 3.4 holds. We write M_i for the distinct milestones, so that $M = \bigcup_i M_i$ and M_i, M_j have disjoint interiors when $i \neq j$. The algorithm will produce approximants

$$\xi \equiv \mu^{(0)}, \mu^{(1)}, \mu^{(2)}, \dots$$

of μ . Let $\mu_i^{(n)}$ be the non-normalized restriction of $\mu^{(n)}$ to M_i , and define

$$\mathbb{E}^{\mu_i^{(n)}}[\tau_M] := \mu^{(n)}(M_i)^{-1} \int_{M_i} \mu_i^{(n)}(dx) \mathbb{E}^x[\tau_M^x],$$

which is a slight abuse of notation. For $C \subset M_j$ we will also use the notation

$$a_{ij}^{(n)}(C) = \mu^{(n-1)}(M_i)^{-1} \int_{M_i} \mu_i^{(n-1)}(dx) K(x, C).$$

Below we think of $a_{ij}^{(n)}$ and $\mu_i^{(n)}$ as either distributions or densities. The $a_{ij}^{(n)}$ are obtained based on observations of trajectory fragments. We can conceive a simple Monte Carlo scheme for the purpose of approximating these distributions as follows. Let x_1, \ldots, x_L be iid samples from the distribution $\mu_i^{(n-1)}/\mu^{(n-1)}(M_i)$. From each sample point $x_\ell \in M_i$, we numerically integrate the corresponding stochastic differential equations until the processes hit a neighboring milestone, say at the point $y_\ell \in M_j$. If we idealize by assuming the integration is done exactly, then by Chebyshev's inequality,

$$\mathbb{P}\left(\left| a_{ij}^{(n)}(C) - \int_C \frac{1}{L} \sum_{\ell=1}^L \delta_{y_\ell}(dy) \right| > \epsilon \right) \le \frac{a_{ij}^{(n)}(C) - a_{ij}^{(n)}(C)^2}{L\epsilon^2},$$

where δ_y is the Dirac delta distribution at y. We therefore write, for $y \in M$,

(4.1)
$$a_{ij}^{(n)}(y) \approx \frac{1}{L} \sum_{\ell=1}^{L} \tilde{\delta}_{y_k}(y),$$

where $\tilde{\delta}_z$ is either some suitable approximation to the identity at z, or simply a delta function at z. Thus, in Algorithm 1 we think of $a_{ij}^{(n)}$ and $\mu_i^{(n-1)}$ as either densities in the former case, or as distributions in the latter. The local mean first passage times are approximated by the sample means

$$\mathbb{E}^{\mu_i^{(n-1)}}[\tau_M] \approx \frac{1}{L} \sum_{\ell=1}^L \tau_M^{x_\ell}$$

It is important to realize that we do not need to store the full coordinates of each y_{ℓ} in memory. Instead, it suffices to use a data-structure that keeps track of the pairs (y_{ℓ}, M_j) . The actual coordinates of each point can be written to disk and read from it as needed.

Algorithm 1 Exact Milestoning algorithm.

Input: Milestones $M = \bigcup_{j=1}^{m} M_j$, initial guess ξ , and tolerance $\varepsilon > 0$ for the absolute error in the MFPT. **Output:** Estimates for μ , local MFPTs $\mathbb{E}^{\mu}[\tau_M]$, and overall MFPT $\mathbb{E}^{\rho}[\tau_P]$. $\mu^{(0)} \leftarrow \xi$ $T^{(0)} \leftarrow +\infty$ for all n = 1, 2, ... do for i = 1 to m do Estimate $a_{ij}^{(n)}$ and $\mathbb{E}^{\mu_i^{(n-1)}}[\tau_M]$ $\mathbf{A}_{ij}^{(n)} \leftarrow a_{ij}^{(n)}(M_j)$ end for Solve $\mathbf{w}^{\mathrm{T}} \mathbf{A} = \mathbf{w}^{\mathrm{T}}$ (with $\mathbf{A} = (\mathbf{A}_{ij}^{(n)}) \in \mathbb{R}_{\geq 0}^{m \times m}$ and $\mathbf{w} = (w_1, \dots, w_m) \in \mathbb{R}_{\geq 0}^m$) for j = 1 to m do $\mu_j^{(n)} \leftarrow \sum_{i=1}^m w_i a_{ij}^{(n)}$ end for Normalize $\mu^{(n)}$ $T^{(n)} \leftarrow \mu(P)^{-1} \mathbb{E}^{\mu^{(n-1)}}[\tau_M]$ if $|T^{(n)} - T^{(n-1)}| < \varepsilon$ then break end if end for return $(\mu^{(n)}, \mathbb{E}^{\mu^{(n-1)}}[\tau_M], T^{(n)})$

The eigenvalue problem in Algorithm 1 involves a stochastic matrix $\mathbf{A} \in \mathbb{R}_{\geq 0}^{m \times m}$ that is sparse. Indeed, the *i*-th row corresponds to milestone M_i and may have as many non-zero entries as the number of neighboring milestones M_j . In practice, to solve the eigenvalue problem we can use efficient and accurate Krylov subspace solvers [15] such as Arnoldi iteration [18] to obtain \mathbf{w} without computing all the other eigenvectors.

5. Error analysis.

5.1. Stationary distribution error. There are many possibilities for sampling μ . In this section we consider only schemes for sampling μ that are based on Theorem 3.4. We do not focus on the particular scheme of Algorithm 1. Instead, we consider here a general framework in which μ is estimated by powers of a numerical approximant K_{ϵ} of K. We investigate whether such schemes are consistent, that is, whether powers of K_{ϵ} of K converge to a distribution $\mu_{\epsilon} \approx \mu$. Below we demonstrate consistency under certain regularity conditions.

Note that Algorithm 1 does not quite fall under this framework. However, if (X_t) is Brownian or Langevin dynamics, the weights w_i in the algorithm are defined instead by $w_i = \mu^{(n-1)}(M_i)$ and the $a_{ij}^{(n)}$ are averages of Dirac delta distributions, then it indeed fits into this framework. The reason for defining the weights as the solution to $\mathbf{w}^T \mathbf{A} = \mathbf{w}^T$ is practical: we have found that it gives faster convergence of the iterations, at no apparent cost to accuracy. See [3, 4] for applications of the algorithm in Exact Milestoning and [15, 18] for related discussions.

The following theorem, restated from [11], establishes consistency of iteration schemes based on Theorem 3.4 when K_{ϵ} is sufficiently close to K and (J_n) is geometrically ergodic. After the theorem, in Lemma 5.2 and Theorem 5.3 we give natural conditions for geometric ergodicity of (J_n) .

THEOREM 5.1. Suppose (J_n) is geometrically ergodic: there exists $\kappa \in (0, 1)$ such that

$$\sup_{x \in M} ||\delta_x K^n - \mu||_{TV} = O(\kappa^n).$$

Let $\{K_{\epsilon}\}$ be a family of stochastic kernels with $K_0 = K$, assumed to act continuously on \mathcal{B} , such that

(5.1)
$$\lim_{\epsilon \to 0} \sup_{|f| \le 1} \|K_{\epsilon}f - Kf\|_{\infty} = 0.$$

Then for each $\hat{\kappa} \in (\kappa, 1)$, there is $\delta > 0$ such that for each $\epsilon \in [0, \delta)$, K_{ϵ} has a unique invariant probability measure μ_{ϵ} , and

$$\sup_{\epsilon < \delta} \sup_{x \in M} \|\delta_x K^n_{\epsilon} - \mu_{\epsilon}\|_{TV} = O(\hat{\kappa}^n),$$
$$\lim_{\epsilon \to 0} \|\mu_{\epsilon} - \mu\|_{TV} = 0.$$

Note that condition (5.1) is quite strong. In particular, in most settings, for the condition to hold K_{ϵ} cannot be an average of delta functions. In practice, we have found that $\mu_{\epsilon} \approx \mu$ even when when K_{ϵ} is approximated by delta functions. Observe, however, that condition (5.1) should hold in most situations when K_{ϵ} is an average of suitable approximations to the identity and enough samples are used.

Geometric ergodicity is inconvenient to check directly. We give two sufficient conditions for geometric ergodicity of (J_n) . The first condition is a uniform lower bound on the probability to reach P in N steps; see Lemma 5.2. We use this to obtain a strong Feller condition in Theorem 5.3. The latter is a very natural condition and is easy to verify in some cases, for instance when (X_t) is a nondegenerate diffusion.

LEMMA 5.2. Suppose that there exists $\lambda \in (0,1)$ and $N \in \mathbb{N}$ such that for all $x \in M$, $\mathbb{P}^x(J_{N-1} \in P) \geq \lambda > 0$. Then (J_n) is geometrically ergodic:

$$\sup_{x \in M} ||\delta_x K^n - \mu||_{TV} \le \lambda^{-1} (1 - \lambda)^{\lfloor n/N \rfloor}.$$

Proof. Let $\xi_1, \xi_2 \in \mathcal{P}$, consider the signed measure $\xi = \xi_1 - \xi_2$ and compute

$$\begin{aligned} \|\xi_1 K^N - \xi_2 K^N\|_{TV} &= \sup_{|f| \le 1} \left| \int_M \int_M \xi(dy) K^N(y, dz) f(z) \right| \\ &= \sup_{|f| \le 1} \left| \int_M \int_M \xi(dy) \left(K^N(y, dz) - \lambda \rho(dz) \right) f(z) \right| \\ &= \sup_{|f| \le 1} \left| \int_M \xi(dy) \int_M \left(K^N(y, dz) - \lambda \rho(dz) \right) f(z) \right| \\ &\le (1 - \lambda) \sup_{|f| \le 1} \left| \int_M \xi(dy) f(y) \right| = (1 - \lambda) \|\xi_1 - \xi_2\|_{TV}. \end{aligned}$$

The last line uses the fact that $K^N(y, dz) - \lambda \rho(dz)$ is a positive measure. This shows that K^N is a contraction mapping on \mathcal{P} with contraction constant $(1 - \lambda)$. Observe also that $\|\xi_1 K - \xi_2 K\|_{TV} \leq \|\xi_1 - \xi_2\|_{TV}$. The result now follows from the contraction mapping theorem. See for instance Theorem 6.40 of [9]. \square Lemma 5.2 leads to the following condition for geometric ergodicity of (J_n) .

THEOREM 5.3. Suppose that M is compact and (J_n) is a strong Feller chain which is aperiodic in the sense of (3.4). Then (J_n) is geometrically ergodic.

Proof. Let $\epsilon \in (0, \mu(P))$. By Theorem 3.4, for each $x \in M$ there is $N_x \in \mathbb{N}$ such that $\mathbb{P}^x(J_n \in P) \geq \epsilon$ for all $n \geq N_x$. Because (J_n) is strong Feller, the map $x \to \mathbb{P}^x(J_n \in P)$ is continuous. By compactness of M, it follows that for any $\lambda \in (0, \epsilon)$ there is $N \in \mathbb{N}$ such that $\mathbb{P}^y(J_n \in P) \geq \lambda$ for all $y \in M$ and $n \geq N-1$. Theorem 5.2 now yields the result. \Box

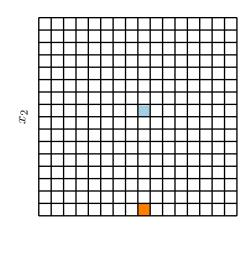




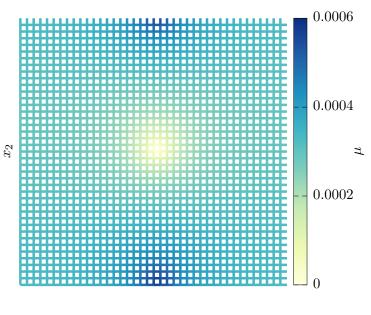
FIG. 2. Diagram showing the reactant state (orange square) and the product state (blue square) within the set of all milestones for the example in Section 6. Each milestone is an edge of one of the small squares in the diagram. (The total number of milestones has been decreased to enhance visibility.)

5.2. MFPT error. Theorem 3.3 shows how the MFPT $\mathbb{E}^{\rho}[\tau_P]$ can be estimated by sampling μ and first hitting times of $M \setminus M_x$. The error in this estimate has two sources. First, in general we only have an approximation $\tilde{\mu} \equiv \mu_{\epsilon}$ of μ . The second source of error is in the sampling of τ_M^x . This arises from the fact that in practice we can only simulate a time discrete version $(\tilde{X}_{n\delta t})$ of (X_t) . In Theorem 5.4 below we give an explicit formula for the numerical error of the MFPT in terms of these two sources. We first need the following notation. Let $\tilde{\tau}_M^x$ be the minimum of all $n \, \delta t > 0$ such that the line segment between $\tilde{X}_{n\delta t}$ and $\tilde{X}_{(n+1)\delta t}$ intersects $M \setminus M_x$, and define

$$\mathbb{E}^{\tilde{\mu}}[\tilde{\tau}_M] := \int_M \tilde{\mu}(dx) \mathbb{E}^x[\tilde{\tau}_M^x].$$

THEOREM 5.4. There exists a nonnegative function ϕ such that

$$\begin{aligned} \left| \mathbb{E}^{\rho}[\tau_{P}] - \tilde{\mu}(P)^{-1} \mathbb{E}^{\tilde{\mu}}[\tilde{\tau}_{M}] \right| &\leq c_{1} \left| \mu(P)^{-1} - \tilde{\mu}(P)^{-1} \right| \\ &+ \tilde{\mu}(P)^{-1} \left(c_{2} \| \mu - \tilde{\mu} \|_{TV} + \phi(\delta t) \right), \end{aligned}$$



 x_1

FIG. 3. Stationary distribution μ corresponding to a system with constant potential energy for the example in Section 6. There are $2 \times 40 \times 40$ total milestones.

where

$$c_1 := \mathbb{E}^{\mu}[\tau_M], \qquad c_2 := \sup_{x \in M} \mathbb{E}^x[\tau_M^x].$$

Proof. Note that

$$\begin{aligned} |\mathbb{E}^{\rho}[\tau_{P}] - \tilde{\mu}(P)^{-1}\mathbb{E}^{\tilde{\mu}}[\tilde{\tau}_{M}]| &= |\mu(P)^{-1}\mathbb{E}^{\mu}[\tau_{M}] - \tilde{\mu}(P)^{-1}\mathbb{E}^{\tilde{\mu}}[\tilde{\tau}_{M}]| \\ &\leq |\mu(P)^{-1}\mathbb{E}^{\mu}[\tau_{M}] - \tilde{\mu}(P)^{-1}\mathbb{E}^{\mu}[\tau_{M}]| \\ &+ |\tilde{\mu}(P)^{-1}\mathbb{E}^{\mu}[\tau_{M}] - \tilde{\mu}(P)^{-1}\mathbb{E}^{\tilde{\mu}}[\tau_{M}]| \\ &+ |\tilde{\mu}(P)^{-1}\mathbb{E}^{\tilde{\mu}}[\tau_{M}] - \tilde{\mu}(P)^{-1}\mathbb{E}^{\tilde{\mu}}[\tilde{\tau}_{M}]| \end{aligned}$$

where we have written $\mathbb{E}^{\tilde{\mu}}[\tau_M] := \int_M \tilde{\mu}(dx) \mathbb{E}^x[\tau_M^x]$. We may write

$$\phi(\delta t) = |\mathbb{E}^{\tilde{\mu}}[\tau_M] - \mathbb{E}^{\tilde{\mu}}[\tilde{\tau}_M]|$$

for the term depending only on time stepping error. Note that

$$\begin{aligned} |\mathbb{E}^{\mu}[\tau_{M}] - \mathbb{E}^{\tilde{\mu}}[\tau_{M}]| &= \left| \int_{M} \mu(dx) \mathbb{E}^{x}[\tau_{M}^{x}] - \int_{M} \tilde{\mu}(dx) \mathbb{E}^{x}[\tau_{M}^{x}] \right| \\ &\leq \left(\sup_{x \in M} \mathbb{E}^{x}[\tau_{M}^{x}] \right) \|\mu - \tilde{\mu}\|_{TV}. \end{aligned}$$

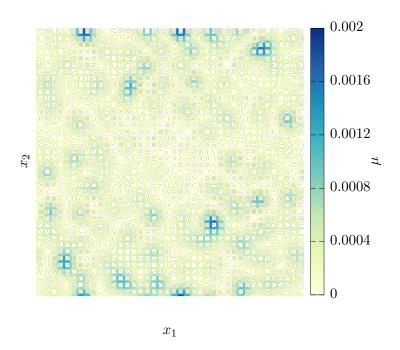


FIG. 4. Stationary density μ on a rough energy landscape for the example in Section 6. The contour lines are the level sets of U.

Combining the last three expressions yields the result. \square

Note that Theorem 5.4 gives an expression for the error in the *original* Milestoning as well as in Exact Milestoning. We do not analyze the time discretization error $\phi(\delta t)$ and instead refer the reader to [14] and references therein. Here we simply remark that, if (X_t) is a diffusion process, then under certain smoothness assumptions on the drift and diffusion coefficients of (X_t) and on M, we have $\phi(\delta t) = \theta(\sqrt{\delta t})$ when $(X_{n\delta t})$ is the standard Euler time discretization with time step δt . See [13] for details and proof and see [5, 16] for numerical schemes that mitigate time discretization error in the MFPTs.

6. Illustrative examples. In this section we present two examples of Milestoning on the torus $\Omega = \mathbb{R}^2/\mathbb{Z}^2$. The process (X_t) will be governed by the Brownian dynamics equation,

$$\begin{cases} dX_t = -\nabla U(X_t) \, dt + \sqrt{2\beta^{-1}} \, dB_t, \\ X_0 \sim \rho \end{cases}$$

where $U: \Omega \to \mathbb{R}$ is a smooth potential energy function, $\beta > 0$ is the inverse temperature, and (B_t) is a standard Brownian motion. For our computations, we consider a uniformly spaced mesh of milestones with fixed product and reactant sets P, R; see Figure 2. **6.1. Constant potential energy.** In the case where U is a constant function, the corresponding canonical Gibbs distribution is also constant. However, the stationary distribution μ obtained in Milestoning is not constant. This is because every trajectory reaching the product state P immediately restarts at R according to ρ , as determined by (2.1). The resulting (density of) μ is shown in Figure 3.

6.2. Rough energy landscape. In this case, we consider U of the form

(6.1)
$$U(x_1, x_2) = \sum_{k_1 = -N}^{N-1} \sum_{k_2 = -N}^{N-1} C_{k_1, k_2} f_{k_1, k_2}(x_1, x_2),$$

where N is a parameter determining the maximum allowed frequency. The constants C_{k_1,k_2} are given by

$$C_{k_1,k_2} = \begin{cases} c_{k_1,k_2}, & \text{with probability } \frac{1}{2}, \\ 0, & \text{with probability } \frac{1}{2}, \end{cases}$$

with c_{k_1,k_2} being uniformly distributed in the interval $\left(-\frac{1}{2\pi},\frac{1}{2\pi}\right)$. The random functions f_{k_1,k_2} are defined as

$$f_{k_1,k_2}(x_1,x_2) = \begin{cases} \cos(2\pi k_1 x_1)\cos(2\pi k_2 x_2), & \text{with probability } 1/3, \\ \cos(2\pi k_1 x_1)\sin(2\pi k_2 x_2), & \text{with probability } 1/3, \\ \sin(2\pi k_1 x_1)\sin(2\pi k_2 x_2), & \text{with probability } 1/3. \end{cases}$$

Therefore, the potential energy function U is a sparse, periodic function on the twodimensional torus. An example of a stationary distribution on a particular realization of the above potential energy functions is displayed in Figure 4, where we see that (the density of) μ is concentrated in a few basins of attraction.

7. Acknowledgments. This research was supported in part by a grant from the NIH GM59796 and from the Welch Foundation Grant No. F-1783.

REFERENCES

- P. ALLEN AND D. J. TILDESLEY, Computer Simulation of Liquids, Oxford Science Publications, Clarendon Press, 1989.
- [2] G. ALSMEYER, On the Markov renewal theorem, Stochastic Processes and their Applications, 50 (1994), pp. 37-56.
- [3] J. M. BELLO-RIVAS AND R. ELBER, *Exact milestoning*, The Journal of Chemical Physics, 142 (2015), pp. 094102.
- [4] J. M. BELLO-RIVAS AND R. ELBER, Simulations of thermodynamics and kinetics on rough energy landscapes with milestoning. 2015.
- [5] B. BOUCHARD, S. GEISS, AND E. GOBET, First time to exit of a continuous Itô process: general moment estimates and \$L_1\$-convergence rate for discrete time approximations, (2013), pp. 1-31.
- [6] A. E. CARDENAS, K. Y. DELEON, W. A. HEGEFELD, K. KUCZERA, G. S. JAS, AND R. ELBER, Unassisted Transport of Block Tryptophan through DOPC Membrane: Experiment and Simulation, 2012.
- [7] J. D. CHODERA, N. SINGHAL, V. S. PANDE, K. A. DILL, AND W. C. SWOPE, Automatic discovery of metastable states for the construction of Markov models of macromolecular conformational dynamics, Journal of Chemical Physics, 126 (2007).
- [8] C. DELLAGO, P. G. BOLHUIS, AND P. L. GEISSLER, Transition Path Sampling, vol. 123, 2002.
- R. DOUC, E. MOULINES, AND D. STOFFER, Nonlinear Time Series: Theory, Methods and Applications with R Examples, Chapman & Hall/CRC Texts in Statistical Science, Taylor & Francis, 2014.

MATHEMATICAL FRAMEWORK FOR EXACT MILESTONING

- [10] A. K. FARADJIAN AND R. ELBER, Computing time scales from reaction coordinates by milestoning, Journal of Chemical Physics, 120 (2004), pp. 10880–10889.
- [11] D. FERRÉ, L. HERVÉ, AND J. LEDOUX, Regular perturbation of v -geometrically ergodic markov chains, Journal of Applied Probability, 50 (2013), pp. 184–194.
- [12] D. FRENKEL AND B. SMIT, Understanding Molecular Simulation: From Algorithms to Applications, 2002.
- [13] E. GOBET AND S. MENOZZI, Exact approximation rate of killed hypoelliptic diffusions using the discrete Euler scheme, Stochastic Processes and their Applications, 112 (2004), pp. 201– 223.
- [14] E. GOBET AND S. MENOZZI, Stopped diffusion processes: Boundary corrections and overshoot, Stochastic Processes and their Applications, 120 (2010), pp. 130–162.
- [15] G. H. GOLUB AND C. F. VAN LOAN, Matrix computations, Johns Hopkins Studies in the Mathematical Sciences, Johns Hopkins University Press, Baltimore, MD, fourth ed., 2013.
- [16] D.J. HIGHAM, X. MAO, M. ROJ, Q. SONG, AND G. YIN, Mean Exit Times and the Multilevel Monte Carlo Method, SIAM Journal on Uncertainty Quantification, 1 (1), pp. 2–18.
- [17] S. KIRMIZIALTIN AND R. ELBER, Revisiting and computing reaction coordinates with Directional Milestoning., The journal of physical chemistry. A, 115 (2011), pp. 6137–48.
- [18] R. B. LEHOUCQ, D. C. SORENSEN, AND C. YANG, ARPACK users' guide, vol. 6 of Software, Environments, and Tools, Society for Industrial and Applied Mathematics (SIAM), Philadelphia, PA, 1998.
- [19] P. METZNER, C. SCHÜTTE, AND E. VANDEN-EIJNDEN, Transition Path Theory for Markov Jump Processes, 2009.
- [20] D. MORONI, P. G. BOLHUIS, AND T. S. VAN ERP, Rate constants for diffusive processes by partial path sampling, Journal of Chemical Physics, 120 (2004), pp. 4055–4065.
- [21] A. P. RUYMGAART, A. E. CARDENAS, AND R. ELBER, MOIL-opt: Energy-Conserving Molecular Dynamics on a GPU/CPU system., Journal of chemical theory and computation, 7 (2011), pp. 3072–3082.
- [22] M. SARICH, F. NOÉ, AND C. SCHÜTTE, On the Approximation Quality of Markov State Models, 2010.
- [23] T. SCHLICK, Molecular Modeling and Simulation: An Interdisciplinary Guide, 2010.
- [24] D. E. SHAW, J. C. CHAO, M. P. EASTWOOD, J. GAGLIARDO, J. P. GROSSMAN, C. R. HO, D. J. LERARDI, I. KOLOSSVÁRY, J. L. KLEPEIS, T. LAYMAN, C. MCLEAVEY, M. M. DENEROFF, M. A. MORAES, R. MUELLER, E. C. PRIEST, Y. SHAN, J. SPENGLER, M. THEOBALD, B. TOWLES, S. C. WANG, R. O. DROR, J. S. KUSKIN, R. H. LARSON, J. K. SALMON, C. YOUNG, B. BATSON, AND K. J. BOWERS, Anton, a special-purpose machine for molecular dynamics simulation, 2008.
- [25] J. E. STONE, J. C. PHILLIPS, P. L. FREDDOLINO, D. J. HARDY, L. G. TRABUCO, AND K. SCHUL-TEN, Accelerating molecular modeling applications with graphics processors, Journal of Computational Chemistry, 28 (2007), pp. 2618–2640.
- [26] D. W. H. SWENSON AND P. G. BOLHUIS, A replica exchange transition interface sampling method with multiple interface sets for investigating networks of rare events, Journal of Chemical Physics, 141 (2014).
- [27] E. VANDEN-EIJNDEN AND M. VENTUROLI, Exact rate calculations by trajectory parallelization and tilting., The Journal of chemical physics, 131 (2009), pp. 1–7.
- [28] A. WARMFLASH, P. BHIMALAPURAM, AND A. R. DINNER, Umbrella sampling for nonequilibrium processes., The Journal of chemical physics, 127 (2007), p. 154112.

16