Constituent gluons and the static quark potential

Jeff Greensite¹ and Adam P. Szczepaniak^{2,3,4}

¹Physics and Astronomy Department, San Francisco State University,

San Francisco, CA 94132, USA

²Department of Physics, Indiana University, Bloomington, IN 47405, USA

³Center for Exploration of Energy and Matter, Indiana University, Bloomington, IN 47403, USA

⁴Theory Center, Thomas Jefferson National Accelerator Facility,

12000 Jefferson Avenue, Newport News, VA 23606, USA

(Dated: September 2, 2021)

We suggest that Hamiltonian matrix elements between physical states in QCD might be approximated, in Coulomb gauge, by "lattice-improved" tree diagrams; i.e. tree diagram contributions with dressed ghost, transverse gluon, and Coulomb propagators obtained from lattice simulations. Such matrix elements can be applied to a truncated-basis treatment of hadronic states which include constituent gluons. As an illustration, we apply this hybrid approach to the heavy quark potential, for quark-antiquark separations up to 2.4 fm. The Coulomb string tension in SU(3) gauge theory is about a factor of four times greater than the asymptotic string tension. In our approach we show that a single constituent gluon is in principle sufficient, up to 2.4 fm, to reduce this overshoot by the factor required. The static potential remains linear, although the precise value of the string tension depends on details of the Couloumb gauge ghost and gluon propagators in the infrared regime. In this connection we present new lattice results for the transverse gluon propagator in position space.

I. INTRODUCTION

It is not obvious that particle-like gluons, which are vital to perturbative QCD, really make sense as constituents of hadrons, particularly highly excited hadrons with higher spin. Perhaps such states can only be described by strings of some kind which connect to quarks. The picture of linear Regge trajectories as arising from a spinning line-like object is certainly compelling, and, if there is any sense in which gluons are constituents of hadrons, then surely the first challenge is to find out whether this line-like object has a substructure that can be understood in terms of individual gluons. The simplest case to study is the lowest energy state containing a static quarkantiquark pair separated by a distance R. The line-like object connecting the quarks must manifest itself as a color electric flux tube. Does this flux tube have a substructure that involves individual gluons, as in the "gluon chain" proposal of ref. [1]?

To address this question, and in fact to even define what is meant by an individual gluon, it is necessary to work in a fixed gauge. We will use Coulomb gauge, which has the advantage that a confining potential is already built into the dressed Coulomb propagator. This fact has been verified numerically in many lattice studies [2–7] and it is, moreover, a necessary condition for a non-vanishing asymptotic string tension [8]. The problem, however, is that the SU(3) Coulomb string tension σ_{coul} derived from the instantaneous Coulomb propagator is a factor of four times larger than the asymptotic string tension [2, 3], which seems too much of a good thing. We may ask whether constituent gluons in a static quark-antiquark state can somehow reduce the Coulomb string tension to the known asymptotic value. If that turns out to be true then we could go on to study other hadronic states, such as the low-lying glueballs, which would be another natural setting in which to investigate gluons as constituent particles.

Among the physical states in Coulomb gauge, containing

e.g. a static quark and antiquark pair, are superpositions of states of the form

$$\begin{split} |\Psi\rangle_{\overline{q}q} &= \int \prod_{i=1}^{n} d^{3}x_{i} \ \Psi_{k_{1}...k_{n}}(x_{1}, x_{2}, \dots, x_{n}) \\ &= \overline{q}^{\dagger}(0)A_{k_{1}}(x_{1})A_{k_{2}}(x_{2})\dots A_{k_{n}}(x_{n})q^{\dagger}(R)|0\rangle_{\text{vac}} , \end{split}$$
(1)

where $|0\rangle_{
m vac}$ is the true vacuum state, $q^{\dagger}, \overline{q}^{\dagger}$ are massive quarkantiquark creation operators, and Ψ is a function which, in a variational approach, may depend on some set of parameters. Suppose we have a finite, not necessarily orthogonal, set of such states, labeled by an integer $\{|j\rangle\}$. From these a set $\{|i\rangle\}$ of orthogonal states can be constructed. If we could compute Hamiltonian matrix elements $\langle \tilde{j}|H|\tilde{k}\rangle$ in the Hilbert space spanned by this truncated basis, then the standard procedure is to diagonalize the Hamiltonian in the truncated basis, minimize the energy of the lowest energy state by adjusting the variational parameters, and in this way arrive at an estimate for the static quark potential at separation R. A similar strategy could be employed in spectrum calculations, involving states with dynamical quarks. The problem, of course, is to calculate the relevant overlaps and Hamiltonian matrix elements. In principle this task can be carried out by lattice Monte Carlo in Coulomb gauge, and this was the path followed in [9]. The problem was also addressed from the Dyson-Schwinger point of view in [10]. In this article we will suggest a somewhat different approach, inspired by renormalized perturbation theory.

Consider the expression

$$C_{jk}(t) = \langle j|e^{-Ht}|k\rangle .$$
⁽²⁾

The time derivative evaluated at t = 0 gives us $\langle j|H|k \rangle$, while $C_{jk}(0)$ is the overlap $\langle j|k \rangle$. The prescription for calculating $C_{jk}(t)$, in ordinary perturbation theory, is essentially the same as the prescription for calculating an S-matrix element: Sum

all of the tree diagrams which contribute to this expression, including all n-point vertices. The vertices are the one-particle irreducible (1PI) n-point functions appearing in the quantum effective action, and the propagators are the full (or "dressed") propagators of the theory. The task of perturbation theory is to compute these renormalized propagators and 1PI n-point functions. This program can be carried out analytically, within the limits of validity of an asymptotic expansion, if the spatial separations of the quarks and gluons in states $\{|i\rangle\}$ are small. If this is not the case then the program fails, because the perturbative expansion for the relevant propagators and vertices rapidly diverges. Let us observe, however, that only a finite number of tree diagrams contribute to the calculation of $C_{ik}(t)$. The sum of trees is not an infinite expansion; it is finite and, given the dressed propagators and n-point vertices, it supplies the exact answer, regardless of the magnitude of the renormalized coupling. Therefore, if propagators and relevant vertices could be calculated by some non-perturbative approach, say by Dyson-Schwinger equations or lattice Monte Carlo simulations, then the tree diagrams could be summed, and $C_{ik}(t)$ could be calculated. From those quantities, the spectrum of the Hamiltonian in the subspace of Hilbert space spanned by the set $\{|j\rangle\}$ could be calculated.

In this article we will take a first step along these lines, by taking ghost, transverse gluon, and Coulomb propagators from lattice Monte Carlo simulations, neglecting all vertices apart from those arising from the non-polynomial operator in the Coulomb gauge Hamiltonian. We will use the resulting tree diagrams to compute Hamiltonian matrix elements in a truncated basis of thirteen states, consisting of one state with no constituent gluons, and twelve states with a single constituent gluon in various spatial distributions. It is found that the static quark potential derived in this way remains linear, but the asymptotic string tension depends on an overall constant factor associated with the ghost propagator. In the absence of decisive data on this point, we simply tune the factor in the ghost propagator to get the known result. Hopefully future lattice Monte Carlo investigations of the ghost propagator will make our study more predictive, but for now we only show that inclusion of constituent gluons in static quarkantiquark states, along the lines of the gluon chain model, provides a very plausible mechanism for reducing the string tension from the pure Coulombic value, which is much too high, to the value consistent with numerical simulations.

Below in Section II we review some of the numerical results and conjectures in ref. [2], which motivate the work presented here. In Section III we will present our proposal in detail, and in particular explain how the non-local operator which appears in the Coulomb gauge Hamiltonian is treated in the tree diagram approach. Expressions for the Hamiltonian matrix elements in terms of lattice-improved tree diagrams are derived in section IV, and they require, in addition to the Coulomb propagator already obtained in [2], also the ghost and transverse gluon propagators. In Section V we will show our lattice Monte Carlo results for the equal times transverse gluon propagator in position space, relying on refs. [5, 11, 12] for the infrared behavior of the ghost propagator. In Section VI we will bring all these results together, compute an estimate for the static quark potential, and show how the superposition of zero and one constituent gluon states can bring the static quark potential down from the Coulomb result by a large numerical factor dependent on the ghost propagator. We conclude in Section VII. Finally, in the Appendix we discuss the results of Monte Carlo simulations of gluon, ghost and Coulomb propagators in the context of Dyson-Schwinger approach.

II. COULOMB POTENTIAL AND THE GLUON CHAIN MODEL

In a recent article [2] we calculated the non-perturbative Coulomb potential in SU(3) pure gauge theory via lattice Monte Carlo simulations in Coulomb gauge, and found it to be

$$V_{coul}(R) = \sigma_{coul}R - \frac{\pi}{12}\frac{1}{R}, \qquad (3)$$

where the Coulomb string tension is

$$\sigma_{coul} \approx 20.5(4) \text{ fm}^{-2}$$
$$\approx (893 \pm 9 \text{ MeV})^2 , \qquad (4)$$

(see also [3]) which is about four times the accepted value of the asymptotic string tension $\sigma = (440 \text{ MeV})^2$. This is clearly too much of a good thing. While it is helpful that a linearly confining potential is obtained in Coulomb gauge by what amounts to one (dressed) gluon exchange, it is not acceptable that the static quark potential is four times too large. Moreover there is no indication that the color electric field generated by the Coulomb propagator around the quark-antiquark sources is restricted to a flux tube. Something else important must be going on.

The key point is that $V_{coul}(R)$ is not necessarily the minimal energy of a state containing a pair of static quark-antiquark sources. It is, rather, the interaction energy of a specific state in Coulomb gauge, namely

$$|0\rangle_{\overline{q}q} = \overline{q}^{\dagger}(0)q^{\dagger}(R)|0\rangle_{\text{vac}} , \qquad (5)$$

where

$$\Phi_0[A] = \langle A|0\rangle_{\rm vac} \tag{6}$$

is the true vacuum wave functional. The energy of this state, including self-energies, is given by the logarithmic time derivative of the Euclidean-time correlator

$$V(R) = -\lim_{t \to 0} \frac{d}{dt} \log_{\overline{q}q} \langle 0|e^{-Ht}||0\rangle_{\overline{q}q} .$$
⁽⁷⁾

As Dirac indices and quark kinetic energies are not relevant to our study, it is sufficient to compute, in a Euclidean action formulation, the logarithmic time derivative of a correlator of short timelike Wilson lines

$$V(R) = -\lim_{t \to 0} \frac{d}{dt} \log \left\langle \operatorname{Tr}[L_t(\mathbf{0})L_t^{\dagger}(\mathbf{R})] \right\rangle, \qquad (8)$$

where

$$L_t(\boldsymbol{x}) \equiv T \exp\left[ig \int_0^t dt A_0(\boldsymbol{x}, t)\right] \,. \tag{9}$$

In a lattice formulation, the calculation of V(R) boils down to to calculating the logarithm of the vacuum expectation value (VEV) of products of two timelike links, evaluated at equal times. This method for computing the Coulomb energy was first suggested in [7], and the potential defined in this way includes an *R*-independent self-energy term. The self-energy term, proportional to the inverse lattice spacing, can be identified and subtracted away, with the result for the *R*-dependent quark-antiquark interaction potential $V_{coul}(R)$ shown above in (3) and (4). The coefficient $\pi/12$ in (3) is the correct value for the Lüscher term, but this coefficient is not simply assumed. Rather, it appears to be the likely continuum limit of the values derived at finite lattice spacings, cf. [2].

Since the state $|0\rangle_{\overline{q}q}$ cannot be the minimal energy state containing static quarks, it is reasonable to consider states with n constituent gluons of the form shown in (1), where what we mean by *n* "constituent gluons" is simply that there are *n* A-field operators that operate on the true ground state. In diagramatic representation this ket vector corresponds to ntransverse gluon lines emerging from a blob at time $t_0 = 0$, and the bra vector is a blob with n transverse gluons lines entering at some later time t. The static quark and antiquark lines attach to either end of the blob. The gluon chain model of ref. [1] proposed that the minimal energy state containing a static quark antiquark pair consists of some number n of constituent gluons arranged roughly in a line (or cylindrical region) between the quark and antiquark, with the color ordering of the gluons correlated with the spatial ordering of the gluons along the line. The original motivation was the observation that the force between colored sources, in two-loop perturbation theory, grows very rapidly with R when the running coupling approaches values of O(1). So the idea is that as a quark and antiquark separate, the energy grows until at some point it is energetically favorable to place a gluon in between the quark and antiquark, which halves the effective color charge separation. As the quark and antiquark continue to separate, eventually it is energetically favorable to introduce a second gluon between the two sources, and so on. In the end, the minimal energy state would contain approximately $n = R/R_0$ constituent gluons, where R_0 is essentially the average distance between gluons, and the kinetic plus inter-gluon interaction energy is E_0 . Then the total energy of the long chain is approximately $E(R) = nE_0 = (E_0/R_0)R$, which is a linear potential with string tension E_0/R_0 .

It now seems clear that this picture is untenable, because it assumes that at some point, as color charges separate, the potential between colored sources grows faster than linear. But if the Coulomb potential between gluons is instead asymptotically linear, then there is no advantage to introducing more gluons. If the gluons were arranged exactly in a line between the quarks, and the inter-gluon Coulomb potential is linear with string tension σ' , then the overall Coulomb energy would be $\sigma' R$ regardless of the number of gluons in the chain. The

kinetic energy of the gluons, and the transverse fluctuations away from the line joining the quark-antiquark pair, could only increase this energy. So it would appear that the minimal energy really is the zero constituent gluon state (5), and we have found that this state has a string tension which is far above the asymptotic string tension.

However, this conclusion ignores the fact that a state with a fixed number of constituent gluons is not an eigenstate of the Hamiltonian, and there will always be non-zero matrix elements $\langle m|H|n\rangle$ between states with different numbers of constituent gluons. This means that the lowest energy state is certain to be a superposition of states with different numbers of constituent gluons. Diagonal matrix elements contain both purely kinetic contributions, indicated schematically in Fig. 1(a), and instantaneous Coulomb interactions, shown in Fig. 1(b). Matrix elements between states with different numbers of constituent gluons are associated with diagrams such as Fig. 1(c). All matrix elements are derived from the time derivatives of the diagrams indicated. In ref. [2] we showed that if we make some plausible assumptions about the behavior of the diagonal and off-diagonal Hamiltonian matrix elements, then the static quark potential associated with the lowest energy state could be reduced from the purely Coulomb value by a large numerical factor, while retaining the asymptotic linearity of the potential. For details of the model calculation we refer the reader to [2]. In the present article we will actually evaluate the type of diagrams just indicated, in a "lattice-improved" tree-diagram framework, to see if they really do have the conjectured effect.

III. LATTICE IMPROVED TREE DIAGRAMS FOR THE STATIC QUARK POTENTIAL

A. Preliminaries

For completeness and to establish notation we begin with the usual preliminaries regarding Coulomb gauge. The Coulomb gauge Hamiltonian is $H = H_{glue} + H_{coul} + H_{matter}$, where

$$H_{glue} = \frac{1}{2} \int d^3x \left(\mathscr{J}^{-\frac{1}{2}} \boldsymbol{E}^{\text{tr},a} \, \mathscr{J} \cdot \boldsymbol{E}^{\text{tr},a} \, \mathscr{J}^{-\frac{1}{2}} + \boldsymbol{B}^a \cdot \boldsymbol{B}^a \right),$$

$$H_{coul} = \frac{1}{2} \int d^3x d^3y \, \mathscr{J}^{-\frac{1}{2}} \rho^a(x) \, \mathscr{J} K^{ab}(x,y;A) \rho^b(y) \, \mathscr{J}^{-\frac{1}{2}},$$

(10)

with

$$K^{ab}(x,y;A) = \left[\mathscr{M}^{-1}(-\nabla^2)\mathscr{M}^{-1} \right]^{ab}_{xy},$$

$$\rho^a = \rho^a_q + \rho^a_{\bar{q}} + \rho^a_g,$$

$$\mathscr{M} = -\nabla \cdot \mathscr{D}(A) \quad , \quad \mathscr{J} = \det[\mathscr{M}]. \tag{11}$$

Here $\rho_q^a(x) = gq_i^{\dagger}(x)t_{ij}^aq_j(x)$, $\rho_{\bar{q}}^a(x) = g\bar{q}_i(x)t_{ij}^a\bar{q}_j^{\dagger}(x)$ and $\rho_g^a(x) = -gf^{abc}A_k^b(x)E_k^c(x)$ are the charge density of quarks, antiquarks and gluons, respectively, and $\mathcal{D}_k(A)$ is the covariant derivative. H_{matter} is the part of the Hamiltonian containing dynamical matter fields. It will not be needed here, since

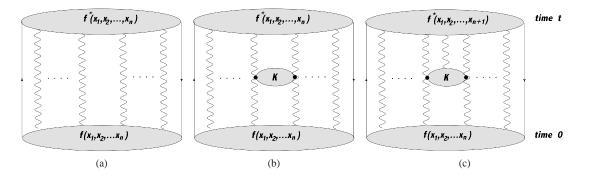


FIG. 1. Diagrams which, after a time derivative, contribute to Hamiltonian matrix elements. (a) The graph which determines the kinetic energy of constituent gluons. (b) One of the graphs determining the Coulomb energy of an *n*-gluon state. The blob labeled "K" is the instantaneous non-polynomial Coulomb operator. (c) Schematic of a graph contributing to an off-diagonal Hamiltonian matrix element between states with *n* and n + 1 gluons. Here one of the *A*-field operators in the Coulomb operator K(A) contracts with a gluon in the final state.

in this article we are only concerned with static color sources, which can be represented by Wilson lines in the time direction. The operator-ordering terms $\mathscr{J}^{\pm \frac{1}{2}}$ do not appear at the classical level, and therefore do not appear in the construction of tree diagrams.

An equivalent Euclidean path-integral formulation in firstorder formalism [13–16] can be based on the generating functional

$$Z[J] = \int_{G} DA_{i}^{tr} \int DE_{i}^{tr} \exp\left[\int d^{4}x \left(iE_{i}\dot{A}_{i} - \frac{1}{2}(E_{i}^{2} + B_{i}^{2}) - iJ_{i}A_{i}\right) - \frac{1}{2} \int dt d^{3}x d^{3}y (\rho_{g} + gJ_{4})_{\mathbf{x},t} K[\mathbf{x}, \mathbf{y}, t, A](\rho_{g} + J_{4})_{\mathbf{y},t}\right],$$
(12)

where the "*tr*" superscript in the measure indicates that the integration is restricted to transverse *A*, *E* fields, and $\rho_g^a(x) = -gf^{abc}A_i^b(x)E_i^c(x)$.

We define the transverse gluon propagator

$$D_{ij}^{ab}(x,t) = \langle A_i^a(x,t)A_j^b(0,0) \rangle$$
$$= D_{ii}(x,t)\delta^{ab} , \qquad (13)$$

the E - A propagator

$$\widetilde{D}_{ij}^{ab}(x,t) = \langle E_i^a(x,t)A_j^b(0,0)\rangle$$
$$= \widetilde{D}_{ij}(x,t)\delta^{ab} , \qquad (14)$$

the ghost propagator

$$G^{ab}(\mathbf{x} - \mathbf{y}) = \left\langle \left(\frac{1}{-\nabla \cdot \mathscr{D}}\right)_{xy}^{ab} \right\rangle$$
$$= G(x - y)\delta^{ab}, \qquad (15)$$

and the K-propagator

$$K^{ab}(\mathbf{x} - \mathbf{y}) = \left\langle \left(\frac{1}{-\nabla \cdot \mathscr{D}}\right)_{xz}^{ac} (-\partial^2)_z \left(\frac{1}{-\nabla \cdot \mathscr{D}}\right)_{zy}^{ac} \right\rangle$$
$$= \delta^{ab} K(\mathbf{x} - \mathbf{y}) . \tag{16}$$

The Coulomb propagator demands some special attention; it is not the same as the *K*-propagator. It is defined as

$$D_{44}^{ab}(\mathbf{x}-\mathbf{y}) = \left(\frac{1}{Z}\frac{\delta^2}{\delta J_4^a(\mathbf{x})\delta J_4^b(\mathbf{y})}Z\right)_{J=0}$$

= $\langle K^{ab}(\mathbf{x}-\mathbf{y};A)\rangle\delta(x_4-y_4)$
+ $\int d^3z d^3w \langle K^{ac}(\mathbf{x}-\mathbf{z})\rho_g^c(z)\rho_g^d(w)K^{cb}(\mathbf{w}-\mathbf{y})\rangle$
= $\delta^{ab}\left(K(\mathbf{x}-\mathbf{y})\delta(x_4-y_4)+P(x-y)\right).$ (17)

In d = 4 dimensions P(x - y) may have both an instantaneous and non-instantaneous part

$$P(x-y) = P_{inst}(\boldsymbol{x}-\boldsymbol{y})\delta(x_4-y_4) + P_{non}(x-y) , \qquad (18)$$

so that

$$D_{44}^{ab}(x-y) = \delta^{ab} \left(K(\boldsymbol{x}-\boldsymbol{y}) + P_{inst}(\boldsymbol{x}-\boldsymbol{y}) \right) \delta(x_4 - y_4) + P_{non}(x-y) .$$
(19)

The instantaneous part of the Coulomb propagator will be denoted

$$\widetilde{K}^{ab}(x-y) = \delta^{ab}\widetilde{K}(x-y)$$
$$= \delta^{ab}\left(K(x-y) + P_{inst}(x-y)\right). \quad (20)$$

It was shown by Zwanziger [13, 15] that both $g^2 D_{44}^{ab}(x-y)$ and $g^2 \widetilde{K}(x-y)$ are renormalization group invariants. For now only the instantaneous part of the Coulomb propagator will be needed. We will denote the relationship of \widetilde{K} to operator

expectation values by

$$\widetilde{K} = \langle K \rangle + \langle K \rho \rho K \rangle_{inst} , \qquad (21)$$

where the subscript on the last term indicates the instantaneous part of the VEV. The relationship between the Coulomb potential between static sources in the fundamental representation and the instantaneous Coulomb propagator is

$$V_{coul}(R) = -g^2 C_F \widetilde{K}(R) . \qquad (22)$$

For later use we will introduce the notation

$$K_c(R) = V_{coul}(R)$$

$$G_c(R) = gG(R) .$$
(23)

Our graphical notation for these propagators is shown in Fig. 2. We will assume that the transverse gluon propagator has the form

$$\begin{split} D_{ij}(x,t) &= \int \frac{d^4k}{(2\pi)^4} \frac{e^{i(k_0t + \mathbf{k} \cdot \mathbf{x})}}{k_0^2 + \omega_k^2} \left(\delta_{ij} - \frac{k_i k_j}{k^2} \right) \\ &= \int \frac{d^3k}{(2\pi)^3} \frac{e^{i\mathbf{k} \cdot \mathbf{x} - \omega_k t}}{2\omega_k} \left(\delta_{ij} - \frac{k_i k_j}{k^2} \right) \\ &= \delta_{ij} D(x,t) - D_{ij}^{(1)}(x,t) \\ D(x,t) &= \frac{1}{2} \delta_{ij} D_{ij}(x,t) , \end{split}$$
(24)

(where $k^2 \equiv \mathbf{k} \cdot \mathbf{k}$), and also that

$$\begin{split} \widetilde{D}_{ij}(x,t) &= \int \frac{d^4k}{(2\pi)^4} \frac{k_0 e^{i(k_0t+\boldsymbol{k}\cdot\boldsymbol{x})}}{k_0^2 + \omega_k^2} \left(\delta_{ij} - \frac{k_i k_j}{k^2}\right) \\ &= \delta_{ij} \widetilde{D}(x,t) - \widetilde{D}_{ij}^{(1)}(x,t) \\ \widetilde{D}(x,t) &= \frac{1}{2} \delta_{ij} D_{ij}(x,t) \;. \end{split}$$
(25)

At the perturbative level $\omega_k = |\mathbf{k}|$. At the non-perturbative level ω_k will be something else, with

$$\omega_k = \begin{cases} \sqrt{k^2 + m^2} & \text{massive propagator} \\ \sqrt{k^2 + m^4/k^2} & \text{Gribov propagator} \end{cases}$$
(26)

as possible candidates. Our approach is to determine the relevant gluon propagators in position space from lattice Monte Carlo simulations. We will not need to know ω_k explicitly, although we will, in Section V, compare our numerical results for the transverse gluon propagator in position space with the forms implied by the above candidates for ω_k . However, the assumption that D_{ij} , \tilde{D}_{ij} have the form above allows us to conclude that

$$D'(x,0) \equiv \lim_{t \to 0} \frac{d}{dt} D(x,t)$$
$$= -\frac{1}{2} \delta^{3}(x)$$
$$\lim_{\varepsilon \to 0} \widetilde{D}(x,\varepsilon) = \frac{i}{2} \operatorname{sign}(\varepsilon) \delta^{3}(x) .$$
(27)

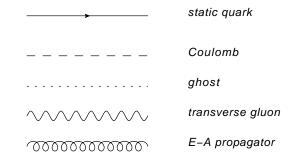


FIG. 2. Diagrammatic notation for Coulomb gauge propagators.

B. Decomposition of the Coulomb vertex

In the tree diagram framework we suggest here, there is a question of how the non-polynomial operator

$$\boldsymbol{\rho}^{a}(x)K^{ab}(x-y;A)\boldsymbol{\rho}^{b}(y) \tag{28}$$

should be handled. Let us first consider the case where the charge operators ρ contract only with "external" operators in the initial and final states, either heavy quarks or constituent gluons. These operators will be denoted ρ^{ext} . Then we also have to consider the possibility that some A-field operators in the perturbative expansion of $K^{ab}(x - y; A)$ contract with gluon operators in the initial and final states. In some diagrams there are no such contractions, and those diagrams sum up to the dressed K-propagator $\langle K \rangle$. We must also consider the product of $\rho K \rho$ operators in which two charge operators contract with initial and final states, i.e. $\rho^{ext} K \rho \rho K \rho^{ext}$. Again there are diagrams in which there are no contractions of operators in either K with the external constituent gluons. Those diagrams sum up to $\langle K\rho\rho K\rangle$, and add to the K-propagator $\langle K \rangle$ to produce the dressed Coulomb propagator $\widetilde{K}(x-y)$ (see (21)).

In other diagrams, however, it is necessary to consider a "Coulomb vertex," as indicated schematically in Fig. 1(c), where one or more field operators in K contract with operators in the initial and/or final states. It turns out, as we will now show, that Coulomb vertices can be decomposed into products of ghost operators, Coulomb operators, and transverse gluon operators that contract with the external states. In our tree diagram formulation, these ghost operators and Coulomb operators, and this prescription amounts to a partial resummation of the full perturbation series.

We will begin with the case $\rho^{ext} K \rho^{ext}$, so it is sufficient to just consider the expansion of the Coulomb operator

$$K_{\mathbf{x}\mathbf{y}}^{ab}(A) = G_{\mathbf{x}\mathbf{z}}^{ac}(-\nabla^2)G_{\mathbf{z}\mathbf{y}}^{cb}, \qquad (29)$$

where the ghost operator is

$$G_{\mathbf{x}\mathbf{y}}^{ab} = (\mathscr{M}^{-1})_{\mathbf{x}\mathbf{y}}^{ab} = \left(\frac{1}{-\nabla \cdot D}\right)_{\mathbf{x}\mathbf{y}}^{ab}$$
$$(-\nabla \cdot D)^{ab} = -(\delta^{ab}\nabla^2 + gf^{abc}A_i^b\partial_i) , \qquad (30)$$

The perturbative expansion of the ghost operator begins with

$$-\nabla^2 G^{ab}_{\mathbf{x}\mathbf{y}} = \delta^{ab} \delta^3(\mathbf{x} - \mathbf{y}) + g f^{acd} A^c_i(\mathbf{x}) \partial_i G^{db}_{\mathbf{x}\mathbf{y}}$$
(31)

or

$$G_{\mathbf{x}\mathbf{y}}^{ab} = \delta^{ab} \left(\frac{1}{(-\nabla^2)}\right)_{\mathbf{x}\mathbf{y}} + \left(\frac{1}{(-\nabla^2)}\right)_{\mathbf{x}\mathbf{z}} g f^{acd} A_i^c(\mathbf{z}) \partial_i G_{\mathbf{z}\mathbf{y}}^{db} .$$
(32)

This equation can be solved iteratively, and from here on we will drop both color and spatial indices. The solution is a power series

$$G = \frac{1}{(-\nabla^2)} \sum_{n=0}^{\infty} \left(gfA_i \partial_i \frac{1}{(-\nabla^2)} \right)^n$$
$$= \frac{1}{(-\nabla^2)} \sum_{n=0}^{\infty} M^n , \qquad (33)$$

where we define

$$M = gfA_i\partial_i \frac{1}{(-\nabla^2)} .$$
(34)

The Coulomb operator is then

$$K = \frac{1}{(-\nabla^2)} \sum_{m=0}^{\infty} M^m (-\nabla)^2 \frac{1}{(-\nabla^2)} \sum_{n=0}^{\infty} M^n$$

= $\frac{1}{(-\nabla^2)} \sum_{m=0}^{\infty} \sum_{n=0}^{\infty} M^{m+n}$
= $\frac{1}{(-\nabla^2)} \sum_{N=0}^{\infty} (N+1) M^N$. (35)

In the perturbative expansion of K, each of the operators M contains a single A operator, and in a Coulomb vertex we have to choose one or more of these to connect to external gluons in the initial or final states. Let us begin with the case of a Coulomb vertex with a single gluon emerging. Denote by M^* the operator which contains the A-field contracting with an external gluon field, and the resulting operator (corresponding to the blob with one gluon line coming out) we'll denote K^A . Then we have

$$\begin{split} K^{A} &= \frac{1}{(-\nabla^{2})} \sum_{N=0}^{\infty} (N+1) \sum_{m=0}^{N-1} M^{m} M^{*} M^{N-m-1} \\ &= \frac{1}{(-\nabla^{2})} \sum_{m=0}^{\infty} \sum_{n=0}^{\infty} (m+n+2) M^{m} M^{*} M^{n} \\ &= \frac{1}{(-\nabla^{2})} \sum_{m=0}^{\infty} \sum_{n=0}^{\infty} (m+n+2) M^{m} (gfA^{*}\partial) \frac{1}{(-\nabla^{2})} M^{n} \\ &= \frac{1}{(-\nabla^{2})} \sum_{m=0}^{\infty} (m+1) M^{m} (gfA^{*}\partial) \frac{1}{(-\nabla^{2})} \sum_{n=0}^{\infty} M^{n} \\ &+ \frac{1}{(-\nabla^{2})} \sum_{m=0}^{\infty} M^{m} (gfA^{*}\partial) \frac{1}{(-\nabla^{2})} \sum_{n=0}^{\infty} (n+1) M^{n} \\ &= K (gfA^{*}\partial) G + G (gfA^{*}\partial) K . \end{split}$$
(36)

Now let's consider a blob with two gluon lines coming out. By the same reasoning

$$\begin{split} K^{AA} &= \frac{1}{(-\nabla^2)} \sum_{N=0}^{\infty} (N+1) \sum_{m=0}^{N-2} \sum_{n=0}^{N-m-2} M^m M^* M^n M^* M^{N-m-n-2} \\ &= \frac{1}{(-\nabla^2)} \sum_{m=0}^{\infty} \sum_{n=0}^{\infty} \sum_{k=0}^{\infty} (m+n+k+3) M^m M^* M^n M^* M^k \\ &= \frac{1}{(-\nabla^2)} \sum_{m=0}^{\infty} \sum_{n=0}^{\infty} \sum_{k=0}^{\infty} (m+n+k+3) M^m (gfA^*\partial) \frac{1}{(-\nabla^2)} M^n (gfA^*\partial) \frac{1}{(-\nabla^2)} M^k \\ &= \frac{1}{(-\nabla^2)} \sum_{m=0}^{\infty} (m+1) M^m (gfA^*\partial) \frac{1}{(-\nabla^2)} \sum_{n=0}^{\infty} M^n (gfA^*\partial) \frac{1}{(-\nabla^2)} \sum_{k=0}^{\infty} M^k \\ &+ \frac{1}{(-\nabla^2)} \sum_{m=0}^{\infty} M^m (gfA^*\partial) \frac{1}{(-\nabla^2)} \sum_{n=0}^{\infty} (n+1) M^n (gfA^*\partial) \frac{1}{(-\nabla^2)} \sum_{k=0}^{\infty} M^k \\ &+ \frac{1}{(-\nabla^2)} \sum_{m=0}^{\infty} M^m (gfA^*\partial) \frac{1}{(-\nabla^2)} \sum_{n=0}^{\infty} M^n (gfA^*\partial) \frac{1}{(-\nabla^2)} \sum_{k=0}^{\infty} (k+1) M^k \\ &= K (gfA^*\partial) G (gfA^*\partial) G + G (gfA^*\partial) K (gfA^*\partial) G + G (gfA^*\partial) G (gfA^*\partial) K \,. \end{split}$$

(37)

The general case follows from induction, and is indicated schematically in Fig. 3. The tree diagram approximation is to replace the operators K, G by the corresponding propagators, as shown in the figure. In diagrammatic terms this means we either neglect completely contractions of field operators in one (K or G) blob with field operators in another blob, or we assume that the only effect of such contractions is to multiply the point-like vertex by a constant, which can be absorbed into a multiplicative factor c in the ghost propagator.

At this stage it would appear that the Coulomb vertices involve *K*-propagators rather than Coulomb propagators. However, this neglects the fact that there is a second contribution to vertices with *N* external gluon lines, which comes about from expanding the $K\rho\rho K$ operator. We recall that the Coulomb propagator is actually a sum of the K-propagator and $\langle K\rho\rho K \rangle$. A similar statement is true for Coulomb vertices. Let us consider one term in the expansion of the *K* operator with *N* external gluon operators, in which there are *n* products of $G(gfA^*\partial)$ to the left of the *K* operator, and N - n products of $(gfA^*\partial)G$ operators to the right of the *K* operator, i.e.

$$T_{1} = G(gfA^{*}\partial) \stackrel{\leftarrow n \rightarrow}{\dots} G(gfA^{*}\partial) K (gfA^{*}\partial) \stackrel{\leftarrow N-n \rightarrow}{G} \dots (gfA^{*}\partial) G ... (gfA^{*}\partial) G ... (38)$$

Again, in the tree diagrammatic expansion we neglect any diagrams which connect *G* operators to *K* operators or to other *G* operators, and the result is a product of ghost propagators, *K*-propagators, and *A* field operators which contract with operators in the initial and/or final states. To each term of this kind, there is a corresponding term which arises from the expansion of the $K\rho\rho K$ operator:

$$T_{2} = \left\{ G(gfA^{*}\partial) \overset{\leftarrow n \to}{\dots} G(gfA^{*}\partial) K\rho \right\} \times \left\{ \rho K (gfA^{*}\partial) \overset{\leftarrow n \to}{G} \dots (gfA^{*}\partial) G \right\}.$$
(39)

In the tree diagram expansion the *G* operators become ghost propagators, and $K\rho\rho K$ becomes $\langle K\rho\rho K \rangle$. Then in the tree-level approximation to $T_1 + T_2$ the *K* operators appear in the combination $\langle K \rangle + \langle K\rho\rho K \rangle$, which is simply the Coulomb propagator \tilde{K} . This is completely general. The effect of adding the $K\rho\rho K$ operator in computing Coulomb vertices in this framework is equivalent to considering only the expansion of the *K* operator, and then replacing the *K*-propagator with the Coulomb propagator.

One might ask why we have neglected terms in the expansion of $K\rho\rho K$ such as

$$\left\{ G(gfA^*\partial) \dots G(gfA^*\partial) K(gfA^*\partial) G \dots (gfA^*\partial) G \rho \right\} \times \left\{ \rho G(gfA^*\partial) \dots G(gfA^*\partial) K(gfA^*\partial) G \dots (gfA^*\partial) G \right\}.$$

$$(40)$$

The answer is that all of the diagrams which contribute to the VEV of such a quantity involve loops which cannot be absorbed into a ghost or Coulomb propagator. In the tree dia-

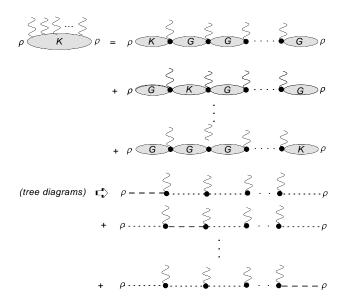


FIG. 3. Decomposition of a vertex, generated by the Coulomb operator K(x - y; A), into products of operators. In the tree diagram decomposition, *G* and *K* operators become ghost and Coulomb propagators respectively, as explained in the text.

gram framework we propose here, contributions of that kind are dropped.

IV. THE HAMILTONIAN IN A BASIS OF ZERO AND ONE CONSTITUENT GLUONS

In the toy model of a gluon chain, explained in ref. [2], the average number of gluons in the chain will grow linearly with the quark-antiquark separation. If this idea really works, then there should then be some intermediate distance range, presumably just after the onset of confinement, where the average number of gluons is less than one, i.e. the minimal energy state is mostly a superposition of just zero and one-gluon states. We will denote a finite set of such states, containing also a static quark-antiquark pair of separation *R*, as $\{|n\rangle\}$, where $|0\rangle$ is the zero-gluon state

$$|0\rangle = \overline{q}^{\dagger \alpha}(0)q^{\dagger \alpha}(\mathbf{R})|0\rangle_{vac} , \qquad (41)$$

and the remaining one-gluon states $(n \ge 1)$ have the form

$$|n\rangle = \overline{q}^{\dagger\alpha}(0) \left[\int d^3 x \Psi_i^{(n)}(x) A_i^a(x) t_a^{\alpha\beta} \right] q^{\dagger\alpha}(\mathbf{R}) |0\rangle_{vac} , \qquad (42)$$

with $t_a = \frac{1}{2}\lambda_a$ the SU(3) group generators. From these states we can construct an orthonormal basis, and diagonalize the Hamiltonian in that basis. For this purpose we need to compute

$$H_{mn} = \langle m|H|n \rangle$$
, $O_{mn} = \langle m|n \rangle$ (43)

The trial one-gluon wavefunctions $\Psi_i^{(n)}(x)$ may depend on some variational parameters, which are chosen such that the lowest energy state obtained by diagonalization is minimized.

There is a big simplification if we choose our trial onegluon wavefunctions $\Psi_i^{(n)}(x)$ to be transverse, $\nabla \cdot \Psi^{(n)} = 0$. Then, since the transverse gluon propagator will always contract with the index of an external wavefunction, and the coordinate x of the external wavefunction is always integrated over, we can simply drop the $k_i k_j / k^2$ piece of the transverse projection operator, because that piece will always act like a divergence on Ψ . Effectively, then, we are allowed to drop $D_{ij}^{(1)}(x,t)$ in (24), and just use

$$D_{ij}(x,t) \to \delta_{ij}D(x,t) ,$$

$$D(x,t) = \int \frac{d^3k}{(2\pi)^3} \frac{1}{2\omega_k} e^{i\mathbf{k}\cdot\mathbf{x}} e^{-\omega_k t} . \qquad (44)$$

Likewise, for $\varepsilon \approx 0$,

$$\widetilde{D}_{ij}(x,\varepsilon) \to \frac{i}{2} \delta_{ij} \mathrm{sign}(\varepsilon) \delta^3(x)$$
 (45)

We also denote, at equal-times, $D(x) \equiv D(x,t=0)$. With transverse $\Psi_i^{(n)}(x)$ and $n \ge 1$

$$O_{mn} = \langle m | n \rangle$$

= Trt_at_a $\int d^3 z_1 d^3 z_2 \Psi_i^{(m)*}(z_1) D(z_1 - z_2) \Psi_i^{(n)}(z_2) .$
(46)

with $\text{Tr}(t_a t_a) = 3C_F$ where C_F is the quadratic Casimir in the fundamental representation.

Now, for any choice of transverse $\Psi_i^{(n)}(x)$, there exists another transverse function $f_i^{(n)}(x)$, with Fourier transform $f_i^{(n)}(k)$ defined by

$$\Psi_i^{(n)}(x) = \int \frac{d^3k}{(2\pi)^3} \sqrt{2\omega_k} f_i^{(n)}(k) e^{ik \cdot x} .$$
 (47)

Then

$$\langle n|n\rangle = 3C_F \int d^3x \, f_i^{*(n)}(x) f_i^{(n)}(x) \;.$$
 (48)

So $f_i^{(n)}(x)$ is the analog of an ordinary quantum mechanics one-particle wavefunction, and ideally we would like to first choose $f_i^{(n)}(x)$ based on some combination of intuition and convenience, transform to $f_i^{(n)}(k)$, and then compute $\Psi_i^{(n)}$ from (47). But in practice it would be difficult to derive $\Psi_i^{(n)}$ analytically, because of the $\sqrt{\omega_k}$ factor in (47). Even numerically this would be challenging, because the integrand of (47) is an oscillating function. It is simpler to work directly with $\Psi_i^{(n)}$.

A. The truncated basis

For the numerical work in this article, we will choose as an ansatz transverse wavefunctions of the form

$$\Psi^{(n)} = \nabla \times \begin{bmatrix} -y \\ x \\ 0 \end{bmatrix} F_{\alpha\beta}(x, y, z)$$
$$= \begin{bmatrix} -x\partial_z F_{\alpha\beta} \\ -y\partial_z F_{\alpha\beta} \\ 2F_{\alpha\beta} + x\partial_x F_{\alpha\beta} + y\partial_y F_{\alpha\beta} \end{bmatrix}, \quad (49)$$

with $\alpha = 1, 2, ..., N$, $\beta = 1, 2, ..., M$ and $n = (\alpha - 1)M + \beta$. Then $F_{\alpha\beta}$ is chosen to have the form

$$F_{\alpha\beta}(x,y,z) = f_{\alpha}(z)L_{\beta-1}^{1}\left(\frac{4r}{a}\right)\exp\left[-\frac{1}{a}\left(\sqrt{r^{2}+z^{2}}+\sqrt{r^{2}+(R-z)^{2}}\right)\right],$$
(50)

Γ

where $r = \sqrt{x^2 + y^2}$ is the polar coordinate in the transverse direction, L_{β}^1 is an associated Laguerre polynomial, *a* is a variational parameter, and

$$f_{\alpha}(z) = \begin{cases} 1 & \alpha = 1 \\ \\ \sin\left(\frac{\pi\alpha}{R+2z_0}(z+z_0)\right) & \alpha > 1 \end{cases}$$
(51)

The motivation for this choice of $F_{\alpha\beta}$ is the fact that if a gluon is located on the *z*-axis between the quarks, with x = y = 0and 0 < z < R, then the linear piece of the Coulomb potential between the gluon, the quark, and the antiquark, sums up to $\sigma_c z + \sigma_c (R - z) = \sigma_c R$ which is independent of *z*. So if the gluon is not too far away from the *z*-axis, it can move more or less freely in the *z*-direction between the quarks. Hence the excitations in the *z*-direction might be as in a one-dimensional square well of width $\approx R$. Since there is no reason for the wavefunction to drop to zero exactly at z = 0, R, we allow for a "well" a little bigger than R, namely $R + 2z_0$, where in this work we have taken $z_0 = a/3$. Note that for $r \gg |z|, |R - z|$

$$F(x, y, z) \sim \exp(-2r/a) . \tag{52}$$

The set of orthogonal functions in the integration measure $re^{-4r/a}$ are the associated Laguerre polynomials $L_m^1(4r/a)$.

It should be understood that an orthogonal set of $F_{\alpha\beta}$ does not produce an orthogonal set of one gluon states $\{|n\rangle\}$; it only specifies a set of linearly independent states which together span a subspace of Hilbert space. The object is to find the lowest eigenvalue of the Hamiltonian in this subspace. If we define a matrix [*H*] with elements H_{mn} and a corresponding matrix [*O*] of overlaps O_{mn} in the non-orthogonal set of states $\{|n\rangle\}$, as in (43), the eigenvalues of the Hamiltonian operator restricted to this subspace are obtained by solving the generalized eigenvalue equation

$$[H]\boldsymbol{u}^{(n)} = E_n[O]\boldsymbol{u}^{(n)}$$
(53)

This is essentially equivalent to the alternate procedure of constructing a set of orthonormal states $\{|v_n\rangle\}$ from the $\{|n\rangle\}$ via, e.g., the Gram-Schmidt procedure, computing matrix elements $H'_{ij} = \langle v_i | H | v_j \rangle$ in the orthogonal basis from the H_{mn} , and then diagonalizing the matrix H' in the usual way.

B. Matrix Elements

We now list the improved-tree contributions to each of the required Hamiltonian matrix elements H_{mn} of eq. (43). The state with a static quark-antiquark pair and zero constituent gluons will be denoted $|0\rangle$, and states with the static quarks and one consituent gluon will be denoted $|n\rangle$ with n > 0. The expression for overlap matrix elements O_{mn} of one-gluon states was given in (46), while for the zero-gluon state $O_{00} = 3$ (a sum over three colors), and $O_{0n} = 0$.

1. $\langle 0|H|0\rangle$

The matrix element is given by the diagram in Fig. 4, and this is the simplest contribution. It is

$$H_{00} = -g^{2} \operatorname{Tr}(t_{a} t_{a}) K(R) = 3K_{c}(R) .$$
(54)



FIG. 4. Diagram responsible for the instantaneous Coulomb potential.

2. $\langle m|H|n\rangle$ kinetic term

The next simplest term is associated with the kinetic energy of the one-gluon state for the case m = n, and that is best ob-

tained by displacing the initial and final state in time, so that the transverse gluon propagator is at unequal times, and then taking minus the time derivative of the diagram shown in Fig. 5:

$$H_{mn}^{kin} = -\lim_{t \to 0} \frac{d}{dt} \operatorname{Tr} t_a t_a \int d^3 z_1 d^3 z_2 \, \Psi_i^{(m)}(\mathbf{z}_1) D(\mathbf{z}_1 - \mathbf{z}_2, t) \Psi_i^{(n)}(\mathbf{z}_2)$$

= $-\operatorname{Tr} t_a t_a \int d^3 z_1 d^3 z_2 \, \Psi_i^{(m)}(\mathbf{z}_1) D'(\mathbf{z}_1 - \mathbf{z}_2, 0) \Psi_i^{(n)}(\mathbf{z}_2)$
= $3C_F \int d^3 z \, \frac{1}{2} \Psi_i^{(n)}(\mathbf{z}) \Psi_i^{(n)}(\mathbf{z})$. (55)

From (47), this could also be expressed in terms of f_i as

$$H_{mn}^{kin} \propto \int d^3k \,\,\omega_k f_i^*(k) f_i(k) \,\,, \tag{56}$$

although this is actually not the most useful form if the variational wavefunction is given in terms of Ψ_i rather than f_i .

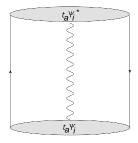


FIG. 5. Diagram associated with constituent gluon kinetic energy.

3. $\langle n|H|0\rangle$

The relevant diagrams are shown in Fig. 6, and we find

$$H_{n0} = -2i\frac{C_A}{C_F} \int d^3x d^3z \,\Psi_i^{(n)}(z) D(\boldsymbol{x} - \boldsymbol{z}) \\ \times \left\{ G_c(\boldsymbol{x}) \partial_i K_c(\boldsymbol{R} - \boldsymbol{x}) + K_c(\boldsymbol{x}) \partial_i G_c(\boldsymbol{R} - \boldsymbol{x}) \right\}$$
(57)

4. $\langle m|H|n\rangle$ Coulomb term

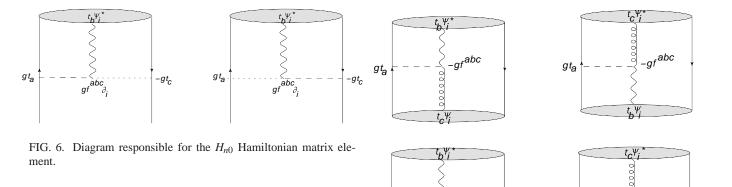
The planar diagrams are shown in Fig. 7. There are two diagrams in which the Coulomb propagator ends on the left hand side quark, and likewise two diagrams where the Coulomb propagator ends on the right hand side antiquark. The sum of all contributions is

$$H_{mn}^{coul} = \frac{C_A}{C_F} \int d^3 z_1 d^3 z_2 \,\Psi_i^{(m)}(\mathbf{z}_1) D(\mathbf{z}_1 - \mathbf{z}_2) \Psi_i^{(n)}(\mathbf{z}_2) \left\{ K_c(\mathbf{z}_1) + K_c(\mathbf{R} - \mathbf{z}_1) + K_c(\mathbf{z}_2) + K_c(\mathbf{R} - \mathbf{z}_2) \right\} \,. \tag{58}$$

There is also a non-planar contribution to the Coulomb energy, which is shown in Fig. 8. This contribution comes out to be

$$H_{mn}^{np} = -\frac{1}{8} K_c(R) O_{mn} . (59)$$

-gta



-gf^{abc}

FIG. 7. Planar diagrams contributing to the instantaneous Coulomb energy of the one constituent gluon state.

-gta

-gf

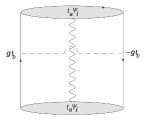


FIG. 8. Non-planar contribution to the instantaneous Coulomb energy of the one constituent gluon state.

5. $\langle m|H|n\rangle$ KGG terms

The diagrams are shown in Figs. 9(a) and 9(b). "KGG permutations" means permutations in the order of the instantaneous Coulomb (K) and ghost (G) propagators. The possible orders are KGG, GKG, and GGK. With the diagrammatic rules as before (trace of matrix generators is clockwise), it turns out that diagram 9(b) is simply the complex conjugate of diagram 9(a). The resulting contribution is

$$H_{mn}^{KGG} = \frac{C_A^2}{C_F} \int d^3x d^3y d^3u d^3v D(\boldsymbol{u}) D(\boldsymbol{v}) \left\{ \Psi_i^{(m)}(\boldsymbol{x} - \boldsymbol{u}) \Psi_j^{(n)}(\boldsymbol{y} - \boldsymbol{v}) + \Psi_i^{(n)}(\boldsymbol{x} - \boldsymbol{u}) \Psi_j^{(m)}(\boldsymbol{y} - \boldsymbol{v}) \right\} \\ \times \left\{ K_c(\boldsymbol{x}) \partial_i^x G_c(\boldsymbol{x} - \boldsymbol{y}) \partial_j^y G_c(\boldsymbol{y} - \boldsymbol{R}) + G_c(\boldsymbol{x}) \partial_i^x K_c(\boldsymbol{x} - \boldsymbol{y}) \partial_j^y G_c(\boldsymbol{y} - \boldsymbol{R}) + G_c(\boldsymbol{x}) \partial_i^x G_c(\boldsymbol{x} - \boldsymbol{y}) \partial_j^y K_c(\boldsymbol{y} - \boldsymbol{R}) \right\}$$
(60)

V. THE EQUAL-TIMES TRANSVERSE GLUON PROPAGATOR

The Coulomb propagator follows from (22) and the Coulomb potential determined previously in [2]. In this section we present our lattice Monte Carlo results for D(x - y); the in-

In order to actually compute the H_{mn} matrix elements we need the full propagators $K_c(x-y)$, $G_c(x-y)$, and D(x-y).

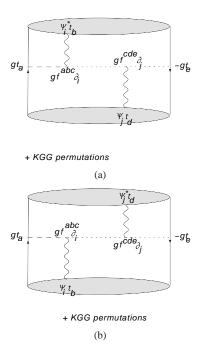


FIG. 9. Diagrams contributing to the H^{KGG} matrix element. These entail a 12-dimensional integration.

frared behavior of the ghost propagator will be taken from refs. [5, 11, 12].

A. The question of gauge copies

Since our calculation is in Coulomb gauge, we will begin with some remarks about Gribov copies. It is well known that any point in field space where the quantity

$$R = \frac{1}{3V_3} \sum_{x} \sum_{i=1}^{3} \operatorname{ReTr}[U_i(x,t)], \qquad (61)$$

evaluated on each timeslice, is stationary (V_3 is the number of sites on the timeslice), will satisfy the Coulomb gauge condition

$$\sum_{k=1}^{3} (U_k(x,t) - U_k(x - \hat{k}, t) - \text{h.c.} = 0$$
 (62)

at all sites *x*, which is just the lattice version of $\nabla \cdot A = 0$. Gribov copies are the configurations on a gauge orbit which satisfy this condition, and those copies which are local maxima of *R* are said to be inside the Gribov region. The global maximum of *R* is said to be in the "fundamental modular region." In practice it is impossible to find the global maximum of the gauge fixing condition, although some studies use simulated annealing in an attempt to find a better gauge copy than what might be obtained from, e.g., the ordinary overrelaxation technique. Here we should remark that in a fundamental sense there is no such thing as a "better" gauge copy. It is obvious that if we are calculating a gauge-invariant quantity, then the choice of gauge copy is irrelevant. Of course, it may be that gauge dependent quantities such as propagators and vertices will vary somewhat from copy to copy, and the expectation value for such quantities could very well depend on exactly how the gauge copy is chosen. On the other hand, if one could put together propagators and vertices so as to compute a gauge-invariant quantity (such as a scattering amplitude in ordinary perturbation theory, or the energy of some physical state), then it is expected that the gauge variance of the propagators and vertices should cancel out, and the details of Coulomb gauge fixing should be irrelevant. For this to happen, however, it is important that the same version of Coulomb gauge fixing is used for all gauge-dependent quantities.

Any lattice Monte Carlo calculation in Coulomb or Landau gauge uses some version of what might be called "computer gauge." Lattice configurations are generated according to the gauge-invariant probability weighting, and then some deterministic procedure is applied to arrive at a particular Gribov copy inside the Gribov region. The procedure we have used in [2], and that we will continue to use here, is the method of Fourier acceleration, introduced in [17]. Although we will not use simulated annealing to try to obtain "better" gauge copies, it may still be of interest to compare values of R in Coulomb gauge obtained from simulated annealing followed by Fourier acceleration, with the values obtained from Fourier acceleration alone. We have carried out these procedures on the t = 1 timeslice of 25 lattices of volume 24⁴, generated at gauge coupling $\beta = 6.0$, with each lattice separated by 2000 update sweeps. Each timeslice was first fixed to Coulomb gauge by the Fourier acceleration method (which stops after a certain convergence criterion is met), and the value of R(which is approximately 0.88 at this value of β) was recorded. The timeslice was then subject to a random gauge transformation followed by 1000 simulated annealing sweeps, with the final fixing carried out via Fourier acceleration, and the procedure again stops when the convergence criterion is met. In every case, the values of R obtained for each lattice by the two procedures differed at most at the fourth non-zero digit, i.e. a difference on the order of 10^{-4} . A variety of cooling schedules and final temperatures were tried out for the simulated annealing steps, and seemed to make little difference to this result. It may be that Fourier acceleration is already very efficient at maximizing R.

B. Renormalization

Propagators computed in lattice simulations are bare propagators. The relation of the bare to the renormalized transverse gluon propagator is given by the usual relation

$$D_{ij}^{bare}(x) = Z_A^2 D_{ij}(x) ,$$
 (63)

where Z_A is the wavefunction renormalization factor, which depends on both the cutoff and the renormalization scheme. Relations between various renormalization constants in Coulomb gauge were worked out in [13], where we find that

 $g^2 \widetilde{K}(x)$ in terms of bare coupling and propagator equals the same expression in terms of the renormalized coupling and propagator. From this reference one can also deduce that the combination $gG(x)A_k$ is renormalization invariant, in which case

$$g_{bare}G_{bare}(x) = gG(x)Z_A^{-1}.$$
(64)

It is worth noting that Coulomb vertices, in Hamiltonian matrix elements, are always multiplied by a factor of g^2 . This means that the tree level Coulomb vertices discussed in subsection involve only renormalization group invariant combinations $g^2 \tilde{K}(x-y)$ and gG(x-y)A(y).

This observation has an important consequence: it means that when states are normalized (i.e. by division by $\sqrt{O_{nn}}$), the Hamiltonian matrix elements we compute are renormalization group invariant. Therefore if we compute ghost, gluon, and Coulomb propagators at a particular lattice coupling β , and use these to calculate the energy spectrum of the static quark-antiquark pair plus constituent gluons, the continuum limit obtained by extrapolation to $\beta \rightarrow \infty$ will be the same as if we had carried through the spectrum calculation using instead the corresponding renormalized propagators and vertices.

C. Numerical results

We define the space components of *A*-field on the lattice, in Coulomb gauge, as

$$A_i(\mathbf{x},t) = \frac{1}{2iga} \left(U_i(\mathbf{x},t) - U_i^{\dagger}(\mathbf{x},t) \right) , \qquad (65)$$

where $g = \sqrt{6/\beta}$ and $a = a(\beta)$ is the lattice spacing in fermis at coupling β , obtained from the Necco-Sommer formula [18]

$$a(\beta) = (0.5 \text{ fm}) \exp \left[-1.6804 - 1.7331(\beta - 6) \right. \\ \left. + 0.7849(\beta - 6)^2 - 0.4428(\beta - 6)^3 \right].$$
(66)

We then use lattice Monte Carlo simulation (with Coulomb gauge fixing as described above) to compute the equal-times expectation value

$$\mathscr{D}(R) = \frac{1}{3} \delta_{ij} \langle \operatorname{Tr}[A_i(\boldsymbol{x}, t) A_j(\boldsymbol{y}, t)] \rangle , \qquad (67)$$

where $R = |\mathbf{x} - \mathbf{y}|$.¹. In terms of the propagator

$$D_{ij}^{ab}(R) = \langle A_i^a(\mathbf{x}, t) A_j^b(\mathbf{y}, t)] \rangle$$

= $\delta^{ab} D_{ij}(R)$ (68)

we have

$$\mathscr{D}(R) = \frac{1}{3} \delta_{ij} \frac{1}{2} \delta^{ab} D^{ab}_{ij}(R) = \frac{4}{3} \delta_{ij} D_{ij}(R)$$
$$= \frac{8}{3} D(R) . \tag{69}$$

The simulations have been carried out for lattice volumes $12^4, 16^4, 20^4, 24^4, 28^4, 30^4$, and $\beta = 5.7, 5.8, 5.9, 6.0$; there is roughly a factor of two between lattice spacings at the lowest and highest values of β in this range. Figure 10 is a set of logarithmic plots which displays the dependence of D(R) on lattice volume, at each value of β . What we see in these figures is that the data at the different volumes may have converged at R < 0.6 fm or so, but at larger separations this is not the case. At $\beta = 5.7, 5.8$ the data has dropped below the *x*-axis and gone negative in some region. At $\beta = 5.9, 6.0$ the data points remain positive, but there is reason to suspect that at still higher volumes this data might also go negative in the long distance regime. The data is shown on a linear scale in Fig. 11.

It is interesting to see whether the data in the intermediate regime, where we may be seeing scaling, can be fit by a standard ansatz. Define the equal-time propagators corresponding to a massive or Gribov form

$$D^{mass}(R,m) = \int \frac{d^3k}{(2\pi)^3} \frac{e^{i\boldsymbol{k}\cdot\boldsymbol{x}}}{2(k^2 + m^2)^{\frac{1}{2}}} = \frac{m}{4\pi^2 R} K_1(mR) , \qquad (70)$$

and

$$D^{Grib}(R,m) = \int \frac{d^3k}{(2\pi)^3} \, \frac{e^{i\boldsymbol{k}\cdot\boldsymbol{x}}}{2(k^2 + m^4/k^2)^{\frac{1}{2}}} \,. \tag{71}$$

The latter integral can be expressed in terms of MeijerG functions:

¹ Note that a mid-link prescription for position would make no difference to separation R, given the i = j restriction.

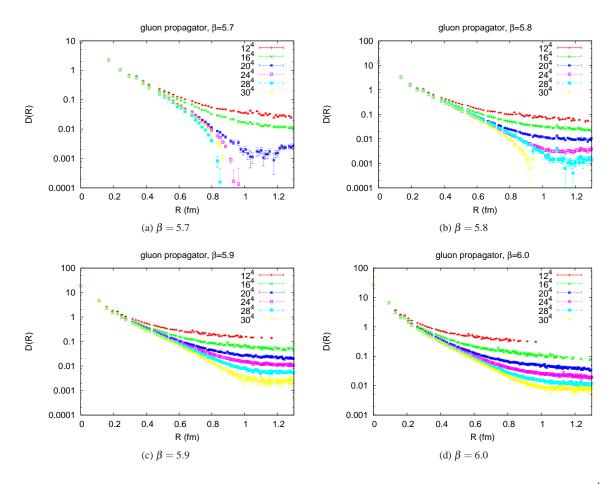


FIG. 10. Lattice Monte Carlo results, in physical units, for the equal-times transverse gluon propagator at lattice volumes $12^4 - 30^4$ and couplings $5.7 \le \beta \le 6.0$. Data is shown on a logarithmic scale.

$$D^{Grib}(r,m) = -\frac{mG_{1,5}^{3,1}\left(\frac{m^4r^4}{256}\right|_{-\frac{1}{4},\frac{1}{4},\frac{3}{4},0,\frac{1}{2}}\right)}{8\sqrt{2}\pi^2 r} + \frac{3G_{1,5}^{3,1}\left(\frac{m^4r^4}{256}\right|_{\frac{1}{4},\frac{1}{4},\frac{3}{4},0,\frac{1}{2}}\right)}{8\sqrt{2}\pi^2 mr^3} - \frac{3G_{1,5}^{3,1}\left(\frac{m^4r^4}{256}\right|_{0,0,\frac{1}{2},\frac{1}{4},\frac{3}{4}}\right)}{8\sqrt{2}\pi^2 r^2} \\ -3\left(-\frac{mG_{1,5}^{3,1}\left(\frac{m^4r^4}{256}\right|_{-\frac{1}{4},\frac{1}{4},\frac{3}{4},0,\frac{1}{2}}\right)}{8\sqrt{2}\pi^2 r} + \frac{G_{1,5}^{3,1}\left(\frac{m^4r^4}{256}\right|_{\frac{1}{4},\frac{1}{4},\frac{3}{4},0,\frac{1}{2}}\right)}{8\sqrt{2}\pi^2 mr^3} - \frac{G_{1,5}^{3,1}\left(\frac{m^4r^4}{256}\right|_{0,0,\frac{1}{2},\frac{1}{4},\frac{3}{4}}\right)}{8\sqrt{2}\pi^2 r^2}\right).$$
(72)

Since the data has not convincingly converged at R > 0.6 fm, we can at least try to fit the data in the range $0 < R \le 0.6$ fm, where we do seem to see both scaling and volume convergence, to either the massive or Gribov forms, i.e.

$$D(R) = \begin{cases} cD^{mass}(R,m) \\ cD^{Grib}(R,m) \end{cases},$$
(73)

where *c* and *m* are the fitting parameters. Fig. 12(a) shows a best fit for the massive propagator, and Fig. 12(b) for the Gribov propagator, on a logarithmic scale. The data points shown are combined data for all couplings on the largest 30^4 lattice volume. Clearly neither of these fits are very convincing. The

fitting functions can get the short distance behavior correctly, where the propagator is large, but then they deviate in the longer range tail, where the propagator is small. By fitting instead to the logarithm of the data one can get quite a good fit to the tail, but then the fits both go wrong at the short distance end, especially when plotted on a linear scale. Neither the massive nor the Gribov propagator gives a good account of the data in the full $0 < R \le 0.6$ fm interval. This motivates a search for some other functional form for the propagator. We have found that this form:

$$D^{trial}(R) = c \frac{e^{-bR^2 + aR}}{R^2} \tag{74}$$

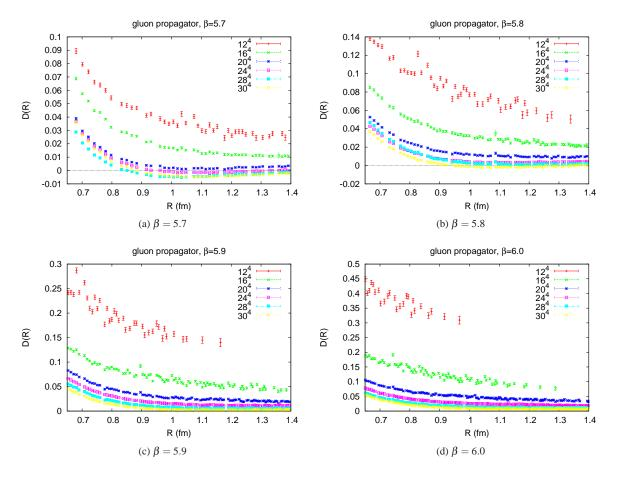


FIG. 11. Same as Fig. 10, but on a linear scale.

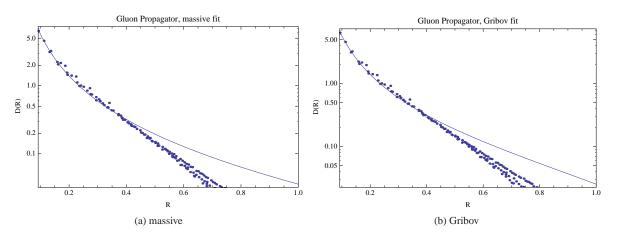


FIG. 12. Comparison of lattice data for the transverse gluon propagator to fits by (a) a propagator with a mass pole; (b) the Gribov propagator.

gives an excellent fit to the data. In the logarithmic plot in Fig. 13(a), and the linear plot in Fig. 13(b) we show the data for D(R) at all four β values at the largest 30⁴ lattice volume. On the same plots we also display the best fit (solid line) to the data in the interval $0.09 \le R \le 0.6$ fm by $D^{trial}(R)$. The

constants which give this fit are

$$a = 2.35(23) \text{ fm}^{-1}$$
, $b = 5.65(31) \text{ fm}^{-2}$, $c = 0.0469(12)$.
(75)

There is no particular theoretical justification for the form (74). The ansatz just happens to work very well in this particular distance interval, where we have convergent data. Presumably (74) is simply a good approximation in this interval to the



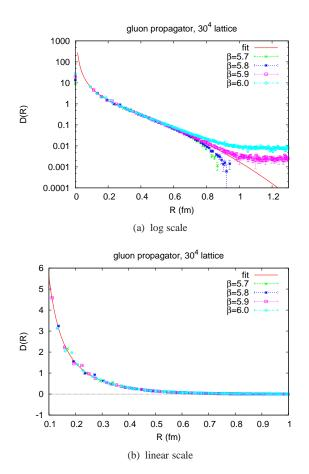


FIG. 13. Comparison of the best fit (74) to the equal-times transverse propagator data, at various lattice couplings, on the largest 30^4 lattice volume. (a) logarithmic scale; (b) linear scale.

true, and no doubt very complicated, transverse equal-times gluon propagator, which probably violates positivity at larger distances, and displays logarithmic corrections at shorter distances.

It is important to note the striking fact, seen in Figures 13(a) and 13(b), that the data at different values of the lattice spacing, when expressed in physical units, completely overlap up to 0.6 fm or so, beyond which the data still seems to be volume dependent. This is not expected. In lattice simulations we are dealing with the unrenormalized propagator, so data sets at different values of the cutoff ought to differ from one another by multiplicative constants, and in the coupling range shown the largest and smallest lattice spacings differ by almost a factor of two. Yet there seems to be no trace of a cutoff-dependent multiplicative constant in the range of lattice couplings we have probed. The conclusion appears to be that within this range of lattice cutoffs we may have $Z_A \approx 1$, at least in the force renormalization scheme which underlies the Necco-Sommer formula (66), and if that is the case then the bare and renormalized propagators agree in this coupling range. Of course Z_A must differ very much from unity at sufficiently large β and small lattice spacings. In any event, the bare gluon propagator for this range of couplings is fit by

$$D(R) = 0.0469 \frac{\exp[-5.65R^2 + 2.35R]}{R^2} .$$
 (76)

where *R* is in fm and D(R) in fm⁻².

It should noted that there have been previous studies of both the transverse propagator in Coulomb gauge, carried out in both SU(2) [5, 11, 19] and SU(3) [20] pure gauge theory. These studies computed gluon propagators in momentum space, rather than position space, and the scaling analysis was on time asymmetric lattices. For these and other technical reasons it is not straightforward to compare our position space results directly with the earlier momentum space studies, and we will not attempt this here. However, given the strong sensitivity of our results to lattice volume, we believe it would be very helpful to carry out further studies of the equal-times transverse gluon propagator in both position and momentum space, on much larger lattices than those used here.

D. The ghost propagator

We now consider the (bare, unrenormalized) ghost propagator

$$G^{ab}(R) = \left\langle \left(\mathcal{M}^{-1} \right)_{a\mathbf{x}, b\mathbf{y}} \right\rangle$$
$$= \delta^{ab} \frac{1}{8} \left\langle \left(\mathcal{M}^{-1} \right)_{c\mathbf{x}, c\mathbf{y}} \right\rangle , \qquad (77)$$

where the Faddeev-Popov operator on any given timeslice of the lattice is

$$\mathcal{M}_{a\mathbf{x},b\mathbf{y}} = \operatorname{ReTr} \sum_{k=1}^{3} \left[\{t^{a}, t^{b}\} (U_{k}(\mathbf{x}) + U_{k}(\mathbf{x} - \hat{k})) \delta_{\mathbf{x}\mathbf{y}} - 2t^{b}t^{a}U_{k}(\mathbf{x})\delta_{\mathbf{x}+\hat{k},\mathbf{y}} - 2t^{a}t^{b}U_{k}(\mathbf{x} - \hat{k})\delta_{\mathbf{x}-\hat{k},\mathbf{y}} \right].$$
(78)

with the $U_k(\mathbf{x})$ being the spacelike link variables on that timeslice. However, \mathcal{M} has eight eigenvectors with zero eigenvalues (c = 1 - 8)

$$\psi_{a\mathbf{x}}^{(c)} = \frac{1}{L^{3/2}} \delta_{ac} \quad \text{with} \quad \mathscr{M}_{a\mathbf{x},b\mathbf{y}} \psi_{b\mathbf{y}}^{(c)} = 0 \tag{79}$$

associated with a remnant global SU(3) color symmetry, and is therefore not invertible as it stands. We must therefore invert \mathscr{M} on a subspace orthogonal to these zero modes. An alternate procedure is to invert the Faddeev-Popov operator in momentum space, as in [5, 11, 12]. Nakagawa et al. [12] find in momentum space, for the SU(3) group

$$G(k) \propto \frac{1}{k^{2.44}}$$
 (infrared) (80)

Burgio et al. [5, 11] and Langfeld and Moyaerts [19] find nearly the same power dependence in SU(2). Translating this into position space, we write

$$G_c(R) \equiv gG(R) = \frac{\sqrt{6}}{8} \frac{c(\beta)}{R^{0.56}}$$
 (81)

The motivation for multiplying the ghost propagator by coupling *g* is that, as we have noted above, the combination $gG(R)Z_A^{-1}$, where *gG* is the product of the bare lattice coupling and ghost propagator, is equal to the product of the renormalized coupling and ghost propagator. We have already seen evidence that $Z_A \approx 1$ in the range of couplings $\beta \in 5.7 - 6.0$. We therefore treat $c(\beta) \approx c$ as a constant in this coupling range, to be fixed by fitting to some physical quantity. As mentioned below (37), this constant may also absorb a contribution correcting for the factorization of the operator expectation values shown in Fig. 3.

VI. THE STATIC QUARK POTENTIAL

We now define the matrix [H] to have elements $H_{mn} = \langle m|H|n \rangle$ where H_{00} and $H_{n0} = H_{0n}^*$ were defined in eqs. (54) and (57) respectively, and

$$H_{nm} = H_{nm}^{kin} + H_{nm}^{coul} + H_{nm}^{np} + H_{nm}^{KGG} , \qquad (82)$$

where expressions for H_{nnn}^{kin} , H_{nnm}^{coul} , H_{nnm}^{np} , H_{nnm}^{KGG} have been given in eqs. (55), (58), (59), (60). All of these matrix elements, as well as the elements O_{nnn} of the overlap matrix [O] defined in (46) depend on the parameter *a* that appears in the onegluon wavefunctions Ψ , as well as the parameter *c* in the ghost propagator.

The procedure, for any given ghost parameter c and quarkantiquark separation R, is to compute the energy spectrum of the Hamiltonian in a truncated basis which spans the Hilbert subspace containing the non-orthogonal zero and one-gluon states $\{|n\rangle\}$, and vary the parameter *a* to minimize the lowest energy eigenvalue. As we have already mentioned, a possible procedure is to construct an orthonormal basis from the $\{|n\rangle\}$ states via Gram-Schmidt orthogonalization, compute the Hamiltonian matrix elements in this basis, and then diagonalize the Hamiltonian. An equivalent method is to solve the generalized Hamiltonian equation $[H]\mathbf{v}_n = E_n[O]\mathbf{v}_n$; this gives the same spectrum of energy eigenvalues. This procedure is carried out for a range of quark-antiquark separations R, and parameters c. If the lowest energy $E_{min}(R)$ is linear as a function of R, then we choose c to get $\sigma = E_{min}(R)/R$ equal to the asymptotic string tension. In our calculation we have chosen indices α, β in the wavefunction (see (50)) in the range $\alpha = 1, 2, 3, 4, \beta = 1, 2, 3$, so counting the zero-gluon state this is thirteen states in all.

Our final result, and the main result of this paper, is shown in Fig. 14. Here we plot the variational/truncated basis estimate for the static quark potential V(R) up to R = 2.4 fm, in intervals of 0.2 fm, as compared to the Coulomb potential of eq. (3). We have found that as we increase the number of states in the truncated basis from two to thirteen, the ground state energy converges at around six or seven states. Error bars, comparable to symbol size, are estimates of the error de-



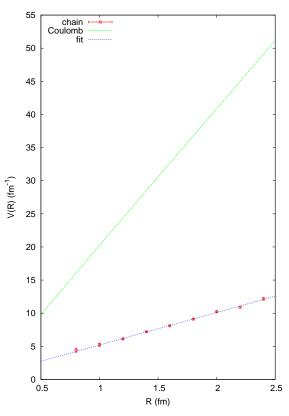


FIG. 14. The Coulomb and gluon chain potentials.

riving from numerical integrations. The solid line through the computed points is a best fit by the function

$$V^{fit}(R) = \sigma^{fit}R + \delta . \tag{83}$$

and we find

C

which can be compared to the accepted value of $\sigma = (440 \text{ MeV})^2$. Of course, the parameter in the ghost propagator c = 3.5 was chosen to obtain this result, but what is non-trivial is the fact that the potential remains linear, despite deviating very strongly from the non-perturbative Coulomb potential, which we recall had a string tension four times greater than the asymptotic string tension.

VII. CONCLUSIONS

We have shown how the inclusion of a single constituent gluon in the static quark-antiquark state can preserve the linear dependence of the energy on quark separation *R*, at least up to R = 2.4 fm, while drastically reducing the string tension from the pure Coulomb value of $\sigma_{coul} = (891 \text{ MeV})^2$. To show that the reduction is by precisely the right amount, namely a factor of four, will require further numerical studies of the ghost and

transverse gluon propagators.

The next step in our program is to apply our variational approach to gluelumps, glueballs, and heavy (but not static) quark-antiquark bound states. For quarkonium states the diagrams are essentially the same as those shown in section IV, only replacing the static quark lines with dynamical quarks and antiquarks, and of course there will be wavefunctions for relative positions and spin of quark, antiquark, and (zero or one) constituent gluons. Likewise, for the glueball states, the static quark lines are replaced by gluon propagators. For these states, where no constituent is located at a fixed position, it is preferable to carry out the calculation of Hamiltonian matrix elements in momentum rather than position space. This takes advantage of overall momentum conservation, and greatly reduces the dimensionality of integrals that must be carried out numerically. We hope to report on work along these lines in a future publication.

ACKNOWLEDGMENTS

This work was supported in part by the U.S. Department of Energy under Grants No. DE-FG03-92ER40711 (JG) and DE-FG0287ER40365 (APS). The work was authored in part by Jefferson Science Associates, LLC under U.S. DOE Contract No. DE-AC05-06OR23177.

Appendix: Comparison with Dyson-Schwinger equations

In this appendix we compare our results for the ghost and Coulomb propagators derived from lattice simulations with the predictions of Dyson-Schwinger (DS) equations [21–24]. In the one-loop, rainbow-ladder approximation, the renormalized DS equation for the momentum space ghost dressing function $d(p) \equiv gG(p)p^2$ is given by

$$\frac{1}{d(p)} = \frac{1}{d(\mu)} - I_d[d(k)] + I_d[d(\mu)] , \qquad (A.1)$$

where

$$I_d[d(k)] = N_C \int \frac{d^3k}{(2\pi)^3} \frac{1 - (\hat{p} \cdot \hat{k})^2}{2\omega(k-p)} \frac{d(k)}{(p-k)^2}, \qquad (A.2)$$

and $2\omega(p) = D^{-1}(p)$ is the inverse momentum space gluon propagator. Given the function $\omega(p)$, the solution of (A.1) depends on the value of $d(\mu)$ at an arbitrary renormalization point, which we choose as $\mu = 1$ fm⁻¹. Specifically, the behavior of the ghost dressing function in the IR, i.e. for $p \to 0$, depends on the value of $d(\mu)$ and the IR behavior of $\omega(p)$. If $\omega(0)$ is finite then so is d(0), providing that $d(\mu)$ is less then some critical value d_c which depends on ω . As $d(\mu)$ increases towards the critical value the ghost dressing function becomes IR enhanced, and d(0) becomes infinite for $d(\mu) = d_c$ with $d(p) \propto 1/p^{1/2}$ as $p \to 0$. In general, if $\omega(p)$ behaves in the IR as

$$\omega(p) \propto 1/p^{\beta}$$
, (A.3)

the ghost dressing function behaves as

$$d(p) \propto 1/p^{(1+\beta)/2}$$
, (A.4)

so long as $d(\mu)$ is equal to the critical value. The large-*R* behavior of the ghost propagator gG(R) in position space, which is implied by (A.4), is

$$gG(R) \propto 1/R^{1/2-\beta/2}$$
. (A.5)

For any β and $d(\mu) < d_c$, d(0) is finite. However, there is a range of low momenta where d(p) follows the power-law behavior given by (A.4). The lower limit in this range approaches p = 0 as $d(\mu) \rightarrow d_c$. Similarly, (A.3) with $\beta > 0$ implies that in position space at large distances ($R \rightarrow \infty$) the gluon propagator behaves as

$$D(R) \propto 1/R^{3+\beta} . \tag{A.6}$$

We note that if D(R) > 0 at all distances, $\omega(0)$ is finite, while an IR enhanced ω with $\beta > 0$ implies that the gluon propagator is positivity violating. The momentum space Coulomb potential is proportional to the square of the ghost propagator and the Coulomb form factor f,

$$C_F g^2 K(p) = -\frac{d^2(p)f(p)}{p^2}$$
, (A.7)

which satisfies the following DS equation,

$$f(p) = f(\mu) + I_f[f(p)] - I_f[f(\mu)], \qquad (A.8)$$

with

$$I_f[f(k)] = N_C \int \frac{d^3k}{(2\pi)^3} \frac{1 - (\hat{p} \cdot \hat{k})^2}{2\omega(k-p)} \frac{d^2(k)f(k)}{(p-k)^2} .$$
(A.9)

It follows from (A.8) that f(p) is determined up to an overall normalization.

A good approximation to the momentum space lattice propagator can be obtained using a simple form motivated by the Gribov ansatz

$$\omega(p) = \sqrt{(p/a)^2 + m_g^2 (m_g/p)^{2\beta}}$$
 (A.10)

The functional form adopted in (76), i.e. a positive D(R), implies $\beta = 0$. In this case the DS equation (A.1) results in a ghost propagator which at large *R* behaves as $gG(R) = (\sqrt{6}/8)AR^{-1/2}$ with $A \approx 1.5$. The power behavior is close to the lattice fit (81), but the magnitude is approximately a factor of two smaller than what is required (according to the analysis in this article) to fit the asymptotic string tension. It follows from (A.1) that to increase the value of the ghost propagator it is necessary to enhance ω in the IR, and this in turn implies positivity violation. The lattice data on the gluon propagator does indeed indicate positivity violation. While the analytical form in (76) is acceptable in the analysis of the gluon chain

spectrum, comparison with the DS equation requires taking positivity violation into account.

- J. Greensite and C. B. Thorn, JHEP 0202, 014 (2002), arXiv:hep-ph/0112326.
- [2] J. Greensite and A. P. Szczepaniak, Phys.Rev. D91, 034503 (2015), arXiv:1410.3525.
- [3] Y. Nakagawa, A. Nakamura, T. Saito, H. Toki, and D. Zwanziger, Phys.Rev. **D73**, 094504 (2006), arXiv:heplat/0603010.
- [4] A. Voigt, E.-M. Ilgenfritz, M. Muller-Preussker, and A. Sternbeck, Phys.Rev. D78, 014501 (2008), arXiv:0803.2307.
- [5] G. Burgio, M. Quandt, and H. Reinhardt, Phys.Rev. D86, 045029 (2012), arXiv:1205.5674.
- [6] J. Greensite, S. Olejnik, and D. Zwanziger, Phys.Rev. D69, 074506 (2004), arXiv:hep-lat/0401003.
- [7] J. Greensite and S. Olejnik, Phys.Rev. D67, 094503 (2003), arXiv:hep-lat/0302018.
- [8] D. Zwanziger, Phys.Rev.Lett. 90, 102001 (2003), arXiv:heplat/0209105.
- [9] J. Greensite and S. Olejnik, Phys.Rev. D79, 114501 (2009), arXiv:0901.0199.
- [10] A. P. Szczepaniak and P. Krupinski, Phys.Rev. D73, 034022 (2006), arXiv:hep-ph/0511083.
- [11] G. Burgio, M. Quandt, and H. Reinhardt, Phys.Rev.Lett. 102, 032002 (2009), arXiv:0807.3291.

- [12] Y. Nakagawa et al., Phys.Rev. **D79**, 114504 (2009), arXiv:0902.4321.
- [13] D. Zwanziger, Nucl. Phys. B518, 237 (1998).
- [14] F. L. Feinberg, Phys.Rev. D17, 2659 (1978).
- [15] A. Cucchieri and D. Zwanziger, Phys.Rev. D65, 014002 (2001), arXiv:hep-th/0008248.
- [16] P. Watson and H. Reinhardt, Phys.Rev. D76, 125016 (2007), arXiv:0709.0140.
- [17] C. Davies et al., Phys.Rev. D37, 1581 (1988).
- [18] S. Necco and R. Sommer, Nucl.Phys. **B622**, 328 (2002), arXiv:hep-lat/0108008.
- [19] K. Langfeld and L. Moyaerts, Phys. Rev. D70, 074507 (2004), arXiv:hep-lat/0406024.
- [20] Y. Nakagawa, A. Nakamura, T. Saito, and H. Toki, Phys. Rev. D83, 114503 (2011), arXiv:1105.6185.
- [21] A. P. Szczepaniak and E. S. Swanson, Phys.Rev. D65, 025012 (2002), arXiv:hep-ph/0107078.
- [22] C. Feuchter and H. Reinhardt, Phys.Rev. D70, 105021 (2004), arXiv:hep-th/0408236.
- [23] W. Schleifenbaum, M. Leder, and H. Reinhardt, Phys.Rev. D73, 125019 (2006), arXiv:hep-th/0605115.
- [24] D. Epple, H. Reinhardt, W. Schleifenbaum, and A. Szczepaniak, Phys.Rev. D77, 085007 (2008), arXiv:0712.3694.