THE WETTING/LAYERING TRANSITION FOR THE LOW TEMPERATURE SOLID-ON-SOLID MODEL

HUBERT LACOIN

ABSTRACT. We provide a complete description of the low temperature wetting transition for the two dimensional Solid-On-Solid model. More precisely we study the integer-valued field $(\phi(x))_{x\in\mathbb{Z}^2}$, associated associated to the energy functional

$$V(\phi) = \beta \sum_{x \sim y} |\phi(x) - \phi(y)| - \sum_{x} \left(h \mathbf{1}_{\{\phi(x) = 0\}} - \infty \mathbf{1}_{\{\phi(x) < 0\}} \right).$$

It is known since the pioneering work Chalker [12] of that for every β , there exists $h_w(\beta) > 0$ delimiting a transition between a delocalized phase $(h < h_w(\beta))$ where the proportion of points at level zero vanishes, and a localized phase $(h > h_w(\beta))$ where this proposition is positive. We prove in the present paper that for β sufficiently large we have

 $h_w(\beta) = \log\left(\frac{e^{4\beta}}{e^{4\beta} - 1}\right).$

Furthermore we provide a sharp asymptotic for the free energy at the vicinity of the critical point: we show that close to $h_w(\beta)$, the free energy is approximately piecewise affine and that the points of discontinuity for the derivative of the affine approximation forms a geometric sequence accumulating on the right of $h_w(\beta)$. This asymptotic behavior provides a strong evidence for the conjectured existence of countably many "layering transitions" at the vicinity of the critical point, corresponding to jumps for the typical height of the field.

2010 Mathematics Subject Classification: 60K35, 60K37, 82B27, 82B44

Keywords: Solid-on-Solid, Wetting, Layering transition, .

Contents

1. Introduction	2
2. Model and results	3
3. A heuristic picture of the phase diagram	9
4. Preliminaries	13
5. The easier lower bound on the free energy	17
6. The sharp lower bound on the free energy	19
7. The easier upper bound on the free energy	22
8. The sharp upper bound on the free energy	24
Appendix A. Estimating peak probabilities	33
References	36

1. Introduction

1.1. Motivation: the wetting problem for Ising interfaces. Consider the Ising model at low temperature on a cube large cube $[\![1,N]\!]^3$ with minus boundary condition on the bottom face of the cube's boundary and plus on the other five faces. If the inverse temperature β is sufficiently large an interface separating pluses and minuses appears at the vicinity of the bottom face.

This interface wants to minimize its surface tension, and thus has an incentive to remain close to the bottom of the cube but by doing so it loses some degrees of freedom as it feels the constraint of the boundary. Due to this energy/entropy competition, the typical distance of the interface to the bottom face diverges when $N \to \infty$, a phenomenon known as entropic repulsion (proved in [16]).

We can take to problem one step further and add some positive external magnetic fields h acting only on the layer on the cube which is adjacent to the bottom face. Heuristically, it is quite clear that a very large magnetic fields forces the interface to stick to the bottom face. It is a more delicate issue, however, to decide whether this occurs for a magnetic field with an arbitrary small intensity, of if we have a non-trivial transition in h between a phase where entropic repulsion persists and a localized one. This question, as well as the qualitative description of such a phase transition, has given raise to a rich literature, and we refer to the recent survey by Ioffe and Velenik [21] for a comprehensive bibliography on the subject.

While the analogous problem in dimension 2 can be solved explicitly (there is a closed expression for the critical value of the magnetic field [1] and the behavior in the two phases seems to be well understood [21, Section 2.1.2]) the understanding of the problem in dimension 3 (and also in higher dimension) is far from complete [21, Section 2.1.3].

One reason for being so is that when d=3, the behavior of interfaces between bulk phases (far from the boundary) is rigorously understood only at very low temperature. In that regime, it is known that Ising interfaces are rigid, in the sense that they are microscopically flat apart from local perturbations [13]. The existence of the wetting transition in this regime was established in [16] together with an explicit bound for the value of the magnetic field where the wetting transition should occur (from now on we denote by $h_w(\beta)$ the critical value of h at which this transition occurs).

However, the predicted complete low temperature picture goes beyond the existence of a wetting transition: When the magnetic fields varies, the system should undergo a (countably) infinite sequence of phase transitions corresponding to changes of the height for the interface. The corresponding critical points should accumulate towards the left of $h_w(\beta)$ (see e.g. [2, 4] for evidences of this phenomenon). Making this rigorous is a very challenging task and for this reason some attention has been brought to a simplified version of the problem called Solid-On-Solid (SOS).

1.2. The wetting problem for the Solid-on-Solid model. The SOS model is obtained by neglecting interaction with microscopic clusters and assuming that the interface is a graph of a function (see (2.2) below for a formal definition). While these simplification should not alter the qualitative behavior of the interface, it makes the model much more tractable: Rigorous results have been proved concerning the existence of a roughening transition [17] (this transition is also conjectured to occur for the three dimensional

Ising Model), and a very detailed picture of the entropic repulsion phenomenon at low temperature has been given [10].

The problem of wetting for SOS has been considered in the literature with a particular focus on the case of dimension 1+2 (the case corresponding to the three dimensional Ising model). The existence of a transition was proved in proved by Chalker [12] with bounds on $h_w(\beta)$ valid at all temperature which implies in particular that entropic repulsion persists with the presence of a small magnetic fields.

In [3], a perturbational approach based on Cluster Expansion techniques provides some evidence for the infinite sequence layering transition. More precisely, it is proved that for every n, at sufficiently low temperature (which depends on n), there exists an interval of values of h for which the field localizes at height n. Uniqueness of the infinite volume Gibbs measure as well as analyticity of the free energy in the corresponding regions are also proved. However, as the requirement on the temperature involves n, this result does not imply the occurrence of an infinite sequence of phase transition, nor does it allow to identify the critical wetting line $h_w(\beta)$.

In the present paper, we prove new results that helps describing the wetting transition at low temperature:

(A) We identify the critical wetting line, proving that

$$h_w(\beta) = \log\left(\frac{e^{4\beta}}{e^{4\beta} - 1}\right).$$

It corresponds to the lower bound derived by Chalker [12, Equation (4a)].

(B) We prove that close to the critical point, the free energy is asymptotically equivalent to a function which is affine on intervals delimited by a geometric progression which accumulates on the right of $h_w(\beta)$.

Point (B) is very much related to the conjectured existence of sequence of layering transition that should accumulate on the right of $h_w(\beta)$ (discussed e.g. in [2, 3, 21]). Let us briefly explain this connection: Our asymptotic for the free energy is obtained by trying to find an optimal strategy to benefit from the pinning without paying too much entropic cost. The strategies we consider are of the following type: The interface stabilize at an height n above the bottom face, and visit the interaction zone mostly with some rare spikes pointing downward. We obtain a sharp asymptotic by taking the supremum over over all such strategies (that is over the localization height n) as evidenced by Equation (2.15). Each affine part in the asymptotic equivalent displayed in (2.15) corresponds to a given value of n, the angular points corresponding thus to a transition between two localization strategies.

We believe, in agreement with existing conjectures in the literature [2, 3, 4] that these angular point do not appear only on the asymptotic equivalent but also appear on the free energy curve. Thus they should correspond to first order transitions, meaning, discontinuities for the asymptotic contact fraction.

2. Model and results

2.1. The Solid on Solid Model on \mathbb{Z}^d . While we are mostly interested in the two dimensional case, the proof presented in the paper can be adapted for arbitrary dimension.

Hence, we introduce the problem in the more general framework. Consider Λ a finite subset of \mathbb{Z}^d (equipped with its usual lattice structure) and let $\partial \Lambda$ denote its external boundary

$$\partial \Lambda := \{ x \in \mathbb{Z}^d \setminus \Lambda : \exists y \in \Lambda, \ x \sim y \}.$$

Given $\phi \in \Omega_{\Lambda} := \mathbb{Z}^{\Lambda}$ and $n \in \mathbb{Z}$ we define the Hamiltonian for SOS with boundary condition n as,

$$\mathcal{H}_{\Lambda}^{n}(\phi) := \frac{1}{2} \sum_{\substack{x,y \in \Lambda \\ x \sim y}} |\phi(x) - \phi(y)| + \sum_{\substack{x \in \Lambda, y \in \partial \Lambda \\ x \sim y}} |\phi(x) - n|. \tag{2.1}$$

Given $\beta > 0$, we define the SOS measure with boundary condition n, $\mathbf{P}_{\Lambda,\beta}^n$ on Ω_{Λ} by

$$\mathbf{P}_{\Lambda,\beta}^{n}(\phi) := \frac{1}{\mathcal{Z}_{\Lambda,\beta}} e^{-\beta \mathcal{H}_{\Lambda}^{n}(\phi)} \quad \text{where } \mathcal{Z}_{\Lambda,\beta} := \sum_{\phi \in \Omega_{\Lambda}} e^{-\beta \mathcal{H}_{\Lambda}^{n}(\phi)}. \tag{2.2}$$

Note that by translation invariance $\mathcal{Z}_{\Lambda,\beta}$ does not depend on n. For readability, we drop the superscript n in the notation in the special case n=0.

Observe that if Λ^1 and Λ^2 are disjoint we have

$$\mathcal{H}_{\Lambda^1 \cup \Lambda^2}(\phi) \le \mathcal{H}_{\Lambda^1}(\phi) + \mathcal{H}_{\Lambda^2}(\phi) \tag{2.3}$$

which yields immediately

$$\mathcal{Z}_{\Lambda^1 \cup \Lambda^2, \beta} \ge Z_{\Lambda^1, \beta} Z_{\Lambda^2, \beta}. \tag{2.4}$$

This property implies (see e.g. [15, Section 3.2] for a proof in the case of the Ising model) the existence of the following limit

$$\lim_{\substack{|\Lambda| \to \infty \\ |\partial \Lambda|/|\Lambda| \to 0}} \frac{1}{|\Lambda|} \log \mathcal{Z}_{\Lambda,\beta} = F(\beta), \tag{2.5}$$

taken over any sequence of finite sets $(\Lambda_N)_{N\geq 0}$ such such ratio between the cardinality of Λ_N and that of its boundary vanishes. We refer to $F(\beta)$ as the free energy.

To clarify notation, in the remainder of the paper, we consider the limit along the sequence $\Lambda_N := [\![1,N]\!]^2$ (using the notation $[\![a,b]\!] = [\![a,b]\!] \cap \mathbb{Z}$). We write $\mathcal{Z}_{N,\beta}$ for $\mathcal{Z}_{\Lambda_N,\beta}$ and adopt similar notation for the other quantities.

When β is sufficiently large, it has been shown in [6] that there exists a unique infinite volume Gibbs state corresponding to zero boundary condition. To state the result we need to introduce some classic terminology.

We say that a function $f: \Omega_{\mathbb{Z}^d} := (\mathbb{Z})^{\mathbb{Z}^d} \to \mathbb{R}$ is local of there exists (x_1, \dots, x_k) and $\widetilde{f}: (\mathbb{Z})^k \to \mathbb{R}$ such that $f(\phi) = \widetilde{f}(\phi(x_1), \dots, \phi(x_k))$. The minimal choice for the set of indices $\{x_1, \dots, x_k\}$ is called the support of f (Supp(f)). With some abuse of notation, whenever Λ contains the support of f, we extend f to Ω_{Λ} in the obvious way. An event is called local if its indicator function is a local function.

For A and B two finite subsets of \mathbb{Z}^2 we set

$$d(A,B) := \min_{x \in A, y \in B} |x - y|, \tag{2.6}$$

where $|\cdot|$ denote the ℓ_1 distance. In [6], is has been shown that $\mathbf{P}_{\Lambda,\beta}$ converges exponentially fast to some infinite volume Gibbs measure in the low temperature regime.

Theorem A (From [6]). For any $d \geq 2$, there exists $\beta_0(d) > 1$ and c such that for any $\beta > \beta_0$, there exists a measure \mathbf{P}_{β} $\Omega_{\mathbb{Z}^d}$ such that that for every local function f, and every Λ which contains the support of f.

$$|\mathbf{E}_{\Lambda,\beta}[f(\phi)] - \mathbf{E}_{\Lambda}[f(\phi)]| \le 4||f||_{\infty} e^{-cd(\partial\Lambda, \operatorname{Supp}(f))}.$$
(2.7)

2.2. The wetting problem for the SOS model. For $\phi \in \Omega_{\Lambda}$ and $A \subset \mathbb{Z}$ (or \mathbb{R}), we set

$$\phi^{-1}(A):=\{x\in\Lambda\ :\ \phi(x)\in A\}.$$

We write also $\phi^{-1}A$ when more convenient. Given $h \in \mathbb{R}$ we consider $\mathbf{P}_{\Lambda,\beta}^{h,+}$ which is a modification of $\mathbf{P}_{\Lambda,\beta}$ where the interface ϕ is constrained to remain positive and gets an energetic reward h for each contact with 0. We use the notation $\Omega_{\Lambda}^{+} := (\mathbb{Z}_{+})^{\mathbb{Z}^{d}}$ where $\mathbb{Z}_{+} := \mathbb{Z} \cap [0,\infty)$ and define

$$\mathbf{P}_{\Lambda,\beta}^{+,h}(\phi) := \frac{1}{\mathcal{Z}_{\Lambda,\beta}^{+,h}} e^{-\beta \mathcal{H}_{\Lambda}(\phi) + h|\phi^{-1}\{0\}|} \quad \text{where } \mathcal{Z}_{\Lambda,\beta}^{+,h} := \sum_{\phi \in \Omega_{\Lambda}^{+}} e^{-\beta \mathcal{H}_{\Lambda}(\phi) + h|\phi^{-1}\{0\}|}. \tag{2.8}$$

We want to study the localization transition in h for $\mathbf{P}_{\Lambda,\beta}^{h,+}$ which appears in the limit when $\Lambda \to \infty$. For the same reasons as for the SOS partition function (recall (2.4)), $\log \mathcal{Z}_{\Lambda,\beta}^{+,h}$ is super-additive for disjoint union and thus the free energy

$$F(\beta, h) := \lim_{N \to \infty} \frac{1}{N^2} \log \mathcal{Z}_{N,\beta}^{+,h}, \tag{2.9}$$

is well defined. Furthermore the function $h \mapsto F(\beta, h)$ is non-decreasing and convex in h (as a limit of non-decreasing convex function). At points where $F(\beta, h)$ is differentiable, convexity allows to exchange the positions of limit and derivative, thus $\partial_h F(\beta, h)$ corresponds to the asymptotic contact fraction

$$\partial_h \mathbf{F}(\beta, h) = \lim_{N \to \infty} \frac{1}{N^2} \mathbf{E}_{\Lambda, \beta}^+[|\phi^{-1}(0)|]. \tag{2.10}$$

It was established in [12] (in different but equivalent terms) that there exists a critical value for $h_w(\beta)$ above which the contact fraction is positive given by

$$h_w(\beta) := \inf\{h \in \mathbb{R} : \partial_h F(\beta, h) > 0\},$$

= \sup\{h \in \mathbb{R} : F(\beta, h) = F(\beta)\}. (2.11)

It was additionally shown that

$$\log\left(\frac{e^{4\beta}}{e^{4\beta}-1}\right) \le h_w(\beta) \le \log\left(\frac{16(e^{\beta}+1)}{e^{\beta}-1}\right). \tag{2.12}$$

The aim of this paper is to determine the value of $h_w(\beta)$, and to identify some properties of the system at the vicinity of the critical point, in particular the behavior of $F(\beta, h)$.

2.3. Main result. We focus now on the case d=2. To state our main result, we need to introduce two quantities related to asymptotic probability for observing a "peak" of a given shaper in ϕ . The fact that the limits displayed below exist and are finite when β is sufficiently large is a consequence of Theorem A and of the results displayed in Section 4.3. We let **0** and **1** denote the vertices (0,0) and (1,0) respectively and define

$$\alpha_{1}(\beta) := \lim_{n \to \infty} e^{4\beta} \mathbf{P}_{\beta} \left[\phi(\mathbf{0}) \ge n \right],$$

$$\alpha_{2}(\beta) := \lim_{n \to \infty} e^{6\beta} \mathbf{P}_{\beta} \left[\min(\phi(\mathbf{0}), \phi(\mathbf{1})) \ge n \right].$$
(2.13)

The existence and finiteness of those limit when $\beta > \beta_0$ is given in the proof of Proposition 4.5 in the Appendix (the existence of α_1 is given in [9, Lemma 2.4]). For better readability of the formulas we set

$$\overline{F}(\beta, u) = F\left(\beta, \log\left(\frac{e^{4\beta}}{e^{4\beta} - 1}\right) + u\right) - F(\beta)$$

and

$$J = J(\beta) := e^{-2\beta}.$$

Theorem 2.1. If $\beta > \beta_0$ (of Theorem A), we have

$$h_w(\beta) = \log\left(\frac{e^{4\beta}}{e^{4\beta} - 1}\right).$$

Furthermore

$$\overline{F}(\beta, u) \stackrel{u \to 0+}{\sim} F(\beta, u)$$
 (2.14)

where

$$F(\beta, u) := \max_{n \in \mathbb{Z}_+} \left(\alpha_1 J^{2n} u - \frac{2\alpha_2 (J^3 - J^4)}{1 - J^3} J^{3n} \right). \tag{2.15}$$

Notice that the value of n that maximizes the l.h.s. in (2.15) is given by

$$n(u) := \left[(2\beta)^{-1} \log \left(\frac{2\alpha_2(1 - J^3)}{\alpha_1(1 + J)(1 - J^4)} \right) - \frac{\log u}{2\beta} \right] - 3.$$
 (2.16)

In particular $F(\beta, u)$ is affine by parts and we have

$$F(\beta, u) = u^3 g_\beta (\log_J u), \qquad (2.17)$$

where g_{β} is a 1-periodic function which is bounded away from 0 and ∞ .

Remark 2.2. Let us be more specific on the assumption required for β . To prove that $h_w(\beta) = \log \frac{e^{4\beta}}{e^{4\beta}-1}$, we only need the following to hold

$$\sum_{\{\gamma: \ \mathbf{0} \in \Xi_{\gamma}\}} e^{-\beta|\gamma|} < \infty,\tag{2.18}$$

where the sum is performed over geometric contours which contain $\mathbf{0}$ (see Section 4.2 where the notation for contours is introduced). Moreover under assumption (2.18), we can prove that there exists a constant C such that

$$\forall u \in (0,1], \quad C^{-1}u^3 \le \overline{F}(\beta, u) \le Cu^3.$$

To obtain the sharp asymptotic, use Theorem A and thus we need $\beta \geq \beta_0$. On top of that we also use the fact that $\beta > \beta_1$ where

$$\beta_1 = \inf\{\beta : \sum_{\{\gamma: \mathbf{0} \in \Xi_{\gamma}\}} e^{-\beta|\gamma|} < \infty\}, \tag{2.19}$$

(which is almost equivalent but possibly more strict than (2.18)). It is a classical exercise to show that $\beta_1 \in (\log 2, \log 3)$. While no explicit bound given in [6] for β_0 , the issue of is discussed in [22, p 493], and it is rather clear from there that $\beta_0 > (\log 3)$ and thus $\beta_0 > \beta_1$.

2.4. Possible extensions of the result. We have chosen for simplicity to present our result in \mathbb{Z}^2 , but it can extend to any finite dimensional transitive lattice. For two dimensional lattices, the proof works verbatim, provided some adequate conventions are adopted for the contour decomposition.

The case of higher dimension (for simplicity let us say \mathbb{Z}^d) is a bit more delicate as the contour representation introduced in Section 4.2 is specific to dimension 2. However this is not essential to the proof and we can replace contours e.g. with clusters of edges of non-zero gradient as done in [6].

Transitive planar lattices. Let \mathbb{T}_2 and \mathbb{H}_2 denote the usual triangular lattice and hexagonal lattice respectively: The vertices of \mathbb{T}_2 are the complex numbers of the form $a + be^{i\pi/3}$ with $a, b \in \mathbb{Z}$ and edges link vertices at (Euclidean) distance 1. The lattice \mathbb{H}_2 is obtained in the same manner but only keeping the vertices such that $a + 2b \neq 2$ [3]. The SOS model can be defined on those lattices in the same manner as for \mathbb{Z}^2 .

To adapt the proof of Theorem 2.1 to these cases, the only ingredient we need is a contour representation similar to the one introduced in Section 4.2. For \mathbb{T}_2 there is no possible ambiguity when defining contour in the dual lattice, but the situation is a bit more delicate for \mathbb{H}_2 , since the dual lattice has degree 6 (and thus 3 contour line can meet). We let the reader check that things work out using adequate convention to define the contour lines.

If we let $\mathbf{P}_{\beta}^{\#}$ denote the infinite volume limit (with $\# = \mathbb{T}$ or \mathbb{H}) of the SOS measure with 0 boundary condition (which exist for β sufficiently large), we define

$$\alpha_{1}^{\mathbb{T}} := \lim_{n \to \infty} e^{6\beta} \mathbf{P}_{\beta}^{\mathbb{T}}[\phi(\mathbf{0})], \quad \alpha_{2}^{\mathbb{T}} := \lim_{n \to \infty} e^{10\beta} \mathbf{P}_{\beta}^{\mathbb{T}}[\min(\phi(\mathbf{0}), \phi(\mathbf{1})) \ge n],$$

$$\alpha_{1}^{\mathbb{H}} := \lim_{n \to \infty} e^{3\beta} \mathbf{P}_{\beta}^{\mathbb{T}}[\phi(\mathbf{0})], \quad \alpha_{2}^{\mathbb{H}} := \lim_{n \to \infty} e^{4\beta} \mathbf{P}_{\beta}^{\mathbb{T}}[\min(\phi(\mathbf{0}), \phi(\mathbf{1})) \ge n].$$

$$(2.20)$$

Using the same notation as in the \mathbb{Z}^2 case with corresponding superscript and setting

$$\overline{\mathbf{F}}^{\#}(\beta, u) = \mathbf{F}^{\#}(\beta, h_w^{\#}(\beta) + u) - \mathbf{F}^{\#}(\beta)$$

we obtain the following result.

Theorem 2.3. When $\beta > \beta_0(\#)$ sufficiently large, we have,

$$h_w^{\mathbb{T}}(\beta) = \log\left(\frac{e^{6\beta}}{e^{6\beta} - 1}\right) \quad and \quad h_w^{\mathbb{H}}(\beta) = \log\left(\frac{e^{3\beta}}{e^{3\beta} - 1}\right)$$

and furthermore we have

$$\overline{F}^{\#}(\beta, u) \stackrel{u \to 0+}{\sim} F^{\#}(\beta, u) \tag{2.21}$$

where

$$F^{\mathbb{T}}(\beta, u) := \max_{n \in \mathbb{Z}_{+}} \left(\alpha_{1}^{\mathbb{T}} J^{3n} u - \frac{3\alpha_{2}^{\mathbb{T}} (J^{5} - J^{6})}{1 - J^{5}} J^{5n} \right),$$

$$F^{\mathbb{H}}(\beta, u) := \max_{n \in \mathbb{Z}_{+}} \left(\alpha_{1}^{\mathbb{H}} J^{3n/2} u - \frac{3\alpha_{2}^{\mathbb{H}} (J^{2} - J^{3})}{2(1 - J^{2})} J^{2n} \right).$$
(2.22)

The proof being identical to that of Theorem 2.1, we leave to the reader the computation need to obtain (2.22). Our main motivation for displaying this generalization is to underline that the exponent 3 appearing in (2.17) is not universal and inherited from

the lattice structure (more precisely it is determined by the ratio of the length of the two shortest contours). For instance we have

$$\overline{F}^{\mathbb{T}}(\beta, u) \stackrel{u \to 0+}{\approx} u^{5/2} \quad \text{and} \quad \overline{F}^{\mathbb{H}}(\beta, u) \stackrel{u \to 0+}{\approx} u^4.$$
 (2.23)

Higher dimension. The generalization of the result to higher dimension is a bit more delicate since one has to abandon the idea of using the contour representation, but can be still be performed. In that case, for β sufficiently large, we have

$$h_w^d(\beta) := \log\left(\frac{e^{2d\beta}}{e^{2d\beta} - 1}\right) \tag{2.24}$$

and the asymptotic equivalent for

$$\overline{\mathbf{F}}^d(\beta, u) := \mathbf{F}^d(\beta, h_w^d(\beta) + u) - \mathbf{F}^d(\beta)$$

is given by

$$F^{d}(\beta, u) := \max_{n \in \mathbb{Z}_{+}} \left(\alpha_{1}^{d} J^{dn} u - \frac{d\alpha_{2}^{d} (J^{2d-1} - J^{2d})}{1 - J^{2d-1}} J^{(2d-1)n} \right). \tag{2.25}$$

where we defined

$$\alpha_1^d := \lim_{n \to \infty} e^{2d\beta} \mathbf{P}_{\beta}^d[\phi(\mathbf{0})],$$

$$\alpha_2^d := \lim_{n \to \infty} e^{(4d-2)\beta} \mathbf{P}_{\beta}^d[\min(\phi(\mathbf{0}), \phi(\mathbf{1})) \ge n],$$
(2.26)

with $\mathbf{0} = (0, \dots, 0)$ and $\mathbf{1} = (1, 0, \dots, 0)$. The letter \mathbf{P}_{β}^d denotes the infinite volume probability distribution. In particular we have

$$\overline{F}^d(\beta, h_w^d(\beta) + u) \stackrel{u \to 0+}{\approx} u^{\frac{2d-1}{d-1}}.$$

It is known however that when $d \geq 3$ the SOS surface is rigid for every value of β [7], and hence it seems reasonable to hope that (2.24) holds for all β . Giving any prediction about the critical behavior for small β is a more challenging task.

Remark 2.4. The case of SOS in dimension 1 is quite different and corresponds to the wetting of random walk studied in [14] (see also the first chapters of [18] for an introduction). In that case we have $h_w(\beta) := \log(1 + e^{-\beta})$, and there exists a closed expression for the free-energy $F(\beta, h)$ which is analytic in β and h outside of the critical line.

Remark 2.5. The question of wetting can be and has been posed for other kinds of surface models, in particular for those when ϕ takes value in \mathbb{R}^{Λ} and the potential is of the form $-h\mathbf{1}_{\{\phi(x)\in[0,1]\}}-\infty\mathbf{1}_{\{\phi(x)<0\}}$. These models are not expected to display layering transitions. In [11] it has been shown that there is a non trivial transition $(h_w(\beta) > 0)$ when ϕ is distributed like the lattice massless free field in \mathbb{Z}^2 . There is no particular reason to hope that the value of $h_w(\beta)$ can be determined in that case, and obtaining some qualitative result about the phase transition seems a very challenging task.

For the lattice free-field in higher dimension $(d \geq 3)$ it has been shown that there is no wetting transition $(h_w(\beta) = 0)$ [5]. Moreover in that case the critical behavior of the free-energy and the vicinity has been identified [19].

3. A HEURISTIC PICTURE OF THE PHASE DIAGRAM

In the present section, we introduce a reformulation of the problem which aims to give a better intuition both on the result and the proof of Theorem 2.1. In Section 3.1, we reinterpret the partition function as that of a different interface model which does not include a positivity constraint and is easier to analyze. In Section 3.2 we use this alternative representation to provide a heuristic for our main result.

3.1. Rewriting the partition function to drop the positivity constraint. We can rewrite the partition function for the wetting as a partition function on the larger set of unconstrained trajectories Ω_{Λ} , by adding some penalty term for visiting the negative half space. Recalling (2.8), for any $\Gamma \subset \Lambda$ we set $\mathcal{Z}_{\Gamma,\beta}^+ := \mathcal{Z}_{\Gamma,\beta}^{+,0}$ and

$$H(\Gamma) := \log \mathcal{Z}_{\Gamma,\beta}^+$$
.

We can rewrite the partition function in the following manner.

Lemma 3.1. We have

$$\mathcal{Z}_{\Lambda,\beta}^{h,+} = \sum_{\phi \in \Omega_{\Lambda}} e^{-\beta \mathcal{H}_{\Lambda}(\phi) + h|\phi^{-1}(\mathbb{Z}_{-})| - H(\phi^{-1}(\mathbb{Z}_{-}))}.$$
(3.1)

Proof. We let $\phi_+(x) = \max(\phi(x), 0)$ and $\phi_-(x) = \max(-\phi(x), 0)$ denote respectively the positive and negative part of ϕ . Observe that the map $\phi \mapsto (\phi_+, \phi_-)$ is bijective from Ω_{Λ} to the set of pairs of function with disjoint supports

$$\{(\phi_+, \phi_-) \in \Omega_{\Lambda}^+ : \forall x \in \Lambda, \ \phi_+(x)\phi_-(x) = 0\}.$$

Considering ϕ_{-} as a function defined on $\phi_{+}^{-1}\{0\}$ we have

$$\mathcal{H}_{\Lambda}(\phi) = \mathcal{H}_{\Lambda}(\phi_{+}) + \mathcal{H}_{\phi_{-}^{-1}\{0\}}(\phi_{-}).$$

As a consequence we have

$$\begin{split} \sum_{\phi \in \Omega_{\Lambda}} e^{-\beta \mathcal{H}_{\Lambda}(\phi) + h|\phi^{-1}(\mathbb{Z}_{-})| - H(\phi^{-1}(\mathbb{Z}_{-}))} \\ &= \sum_{\phi_{+} \in \Omega_{\Lambda}^{+}} e^{-\beta \mathcal{H}_{\Lambda}(\phi_{+}) + h|\phi_{+}^{-1}\{0\}| - H(\phi_{+}^{-1}\{0\})} \sum_{\phi_{-} \in \Omega_{\phi_{+}^{-1}\{0\}}^{+}} e^{-\beta \mathcal{H}_{\phi_{+}^{-1}\{0\}}(\phi_{-})} \\ &= \sum_{\phi_{+} \in \Omega_{\Lambda}^{+}} e^{-\beta \mathcal{H}_{\Lambda}(\phi_{+}) + h|\phi_{+}^{-1}\{0\}| - H(\phi_{+}^{-1}\{0\})} \mathcal{Z}_{\phi_{+}^{-1}\{0\}}^{+} \\ &= \sum_{\phi_{+} \in \Omega_{\Lambda}^{+}} e^{-\beta \mathcal{H}_{\Lambda}(\phi_{+}) + h|\phi_{+}^{-1}\{0\}|} = \mathcal{Z}_{\Lambda,\beta}^{h,+}. \quad (3.2) \end{split}$$

The proof displayed above implies also that the distribution of $\mathbf{P}_{\Lambda,\beta}^{h,+}$ can be obtained by first by sampling a field in Ω_{Λ} with respect to the alternative measure

$$\widetilde{\mathbf{P}}_{\Lambda,\beta}^{h}(\phi) := \frac{1}{\mathcal{Z}_{\Lambda,\beta}^{h,+}} e^{-\beta \mathcal{H}_{\Lambda}(\phi) + h|\phi^{-1}(\mathbb{Z}_{-})| - H(\phi^{-1}(\mathbb{Z}_{-}))}, \tag{3.3}$$

and then take the positive part of ϕ . While the measure $\widetilde{\mathbf{P}}_{\Lambda,\beta}^{h}$ might seem less natural than $\mathbf{P}_{\Lambda,\beta}^{h,+}$, it turns out to be easier to analyze because it has a positive density with respect

to $\mathbf{P}_{\Lambda,\beta}$ which itself can be studied using tools such as the infinite volume measure (cf. Theorem A) or the properties of the contour distribution displayed in the next section (Lemma 4.2 and 4.3).

Yet, to make use of this alternative representation for the wetting model, we need to state few basic properties for H. We say that two finite subsets of \mathbb{Z}^2 , Λ^1 and Λ^2 are separated if they are disjoint and are not connected by any edges (this is equivalent to $\Lambda^1 \cap \partial \Lambda^2 = \emptyset$).

A first obvious observation is that if Λ^1 and Λ^2 are separated one has $H(\Lambda^1 \cup \Lambda^2) = H(\Lambda^1) + H(\Lambda^2)$. Thus $H(\Gamma)$ can be computed by summing over all maximal connected components of Γ .

The following result gives us the contributions of components of size one and two and an estimate for that of size three and larger.

Lemma 3.2. The function H defined on the finite subsets of \mathbb{Z}^d satisfies the following

- (i) For $x \in \mathbb{Z}^2$, $H\{x\} = \log\left(\frac{1}{1-J^2}\right)$.
- (ii) If $x, y \in \mathbb{Z}^2$, and $x \sim y$,

$$H\{x,y\} = 2\log\left(\frac{1}{1-J^2}\right) + \log\left(\frac{1-J^4}{1-J^3}\right).$$

(iii) For a connected Γ with $|\Gamma| \geq 2$ there exists positive constants $c_1(\beta)$ and $c_2(\beta)$ which are such that

$$c_1|\Gamma| \le H(\Gamma) - |\Gamma|\log\left(\frac{1}{1-J^2}\right) \le c_2|\Gamma|.$$
 (3.4)

Proof. To prove one we simply observe that

$$\mathcal{Z}_{\{x\}}^+ = \sum_{z=0}^{\infty} e^{-4\beta z} = \frac{1}{1 - J^2}$$

We obtain (ii) by decomposing on the possible value for $u = \min(\phi_x, \phi_y)$, $v = |\phi_y - \phi_x|$. Considering that two location are possible for the maximum (when $\phi_x \neq \phi_y$) we obtain

$$\mathcal{Z}_{\{x,y\}}^+ = \sum_{u \ge 0} e^{-6\beta u} \left(1 + 2\sum_{v \ge 1} e^{-4\beta v} \right) = \frac{(1+J^2)}{(1-J^3)(1-J^2)}.$$

We are going to prove (iii) with constants (which we do not try to optimize)

$$c_1(\beta) = \frac{1}{6} \log \left(\frac{1 - J^4}{1 - J^3} \right)$$
 and $c_2(\beta) := 2 \log (1 + J)$.

For the lower bound we notice (this is a consequence of (2.3)) that given two disjoint sets Λ_1 and Λ_2 , we have

$$\mathcal{Z}_{\Lambda}^{+} \ge \mathcal{Z}_{\Lambda_{1}}^{+} \mathcal{Z}_{\Lambda_{2}}^{+}. \tag{3.5}$$

so that H is superadditive. Then by immediate induction we see that any connected set of cardinal n can be split into $\lceil (n-1)/4 \rceil$ connected sets of cardinal 2 and $n-2\lceil (n-1)/4 \rceil$

singletons. As a consequence of super-additivity and of (i) - (ii), for any Γ we have

$$H(\Gamma) \ge \left\lceil \frac{|\Gamma| - 1}{4} \right\rceil \log \left(\frac{1 - J^4}{1 - J^3} \right) - \left(|\Gamma| - 2 \left\lceil \frac{|\Gamma| - 1}{4} \right\rceil \right) \log \left(\frac{1}{1 - J^2} \right)$$

$$\ge |\Gamma| \left(\log \left(\frac{1}{1 - J^2} \right) + \frac{1}{6} \log \left(\frac{1 - J^4}{1 - J^3} \right) \right). \quad (3.6)$$

For the upper bound, we notice that for each $x \in \Gamma$, extending ϕ to the boundary by setting $\phi(y) = 0$ for $\phi \in \partial \Gamma$ we have

$$\mathcal{Z}_{\Gamma,\beta}^{+} \leq \mathcal{Z}_{\Gamma,\beta} = \sum_{\phi \in \Omega_{\Gamma}} \left(\prod_{x \in \Gamma} e^{-\frac{\beta}{2} \sum_{y \sim x} |\phi_{x} - \phi_{y}|} \right) \exp\left(-\frac{\beta}{2} \sum_{y \in \Gamma, z \in \partial \Gamma} |\phi_{y}| \right) \\
\leq \sum_{\phi \in \Omega_{\Gamma}} \prod_{x \in \Gamma} e^{-\frac{\beta}{2} \sum_{y \sim x} |\phi_{x} - \phi_{y}|}. \quad (3.7)$$

Setting $\overline{\phi}_x := \frac{1}{2d}\phi_y$ we have for each $x \in \Gamma$,

$$\frac{\beta}{2} \sum_{y \sim x} |\phi_x - \phi_y| \ge 2\beta |\phi_x - \overline{\phi}_x|$$

and hence

$$\sum_{\phi_x \in \mathbb{Z}} e^{-\frac{\beta}{2} \sum_{y \sim x} |\phi_x - \phi_y|} \le \sum_{\phi_x \in \mathbb{Z}} e^{-2\beta |\phi_x - \overline{\phi}_x|} \le \frac{1+J}{1-J}.$$
 (3.8)

Taking the product over all $x \in \Gamma$ this yields

$$\mathcal{Z}_{\Gamma,\beta}^{+} \le \left(\frac{1+J}{1-J}\right)^{|\Gamma|} \tag{3.9}$$

and hence the desired upper bound.

3.2. Identifying the localization strategy. A consequence of Lemma 3.2 is that

$$\overline{H}(\Gamma) := H(\Gamma) - |\Gamma| \log \left(\frac{1}{1 - J^2}\right),$$

is non-negative. For that reason, it is convenient to consider the change of variable

$$u := h - \log\left(\frac{1}{1 - J^2}\right).$$

With this notation as a consequence of Lemma 3.1, we have (recall that we use the subscript N when considering $\Lambda = \Lambda_N := [1, N]^2$)

$$\frac{\mathcal{Z}_{N,\beta}^{h,+}}{\mathcal{Z}_{N,\beta}} = \mathbf{E}_{N,\beta} \left[e^{u|\phi^{-1}(\mathbb{Z}_{-})| - \overline{H}(\phi^{-1}(\mathbb{Z}_{-}))} \right]. \tag{3.10}$$

Thus under $\mathbf{P}_{N,\beta}^h$ (recall (3.3)) if $u \leq 0$ trajectories only gets penalized when visiting the lower half-space and trivially $(\mathcal{Z}_{N,\beta}^{h,+}/\mathcal{Z}_{N,\beta}) \leq 1$. Thus we recover the result of Chalker [12]

$$h_w(\beta) \ge -\log(1-J^2).$$

If u is positive but small, say $u \leq c_1(\beta)/2$ with $c_1(\beta)$ taken from Equation (3.4), then the effect one visits of the lower half plane depend on the size of the corresponding cluster of $\phi^{-1}(\mathbb{Z}_-)$ it belongs to. From Lemma 3.2, a visit to the lower-half plane is rewarded by an amount u when being performed by an isolated site ($\overline{H}\{x\}=0$), but receives a penalty, (whose value is comprised between $c_1(\beta) - u \geq c_1(\beta)/2$ and $c_2(\beta)$), if at least of one the neighbors also visit the lower half-plane.

To get an overall positive energetic contribution, we need to cook a strategy, which at a moderate entropic cost makes the vast majority of the visits come from isolated sites.

In view of (2.13), under $\mathbf{P}_{\Lambda,\beta}$ the high-level sets are mostly composed of single peaks we decide to change the boundary condition for the field from 0 to some large $n \geq 0$ in order to make $\phi^{-1}(\mathbb{Z}_{-})$ look like one of these level sets. The cost for changing the boundary condition is proportional only to the size of the boundary and thus will not appear when computing the free energy. By translation and reflection invariance, this change of boundary, is equivalent to replace $\phi^{-1}(\mathbb{Z}_{-})$ by $\phi^{-1}[n,\infty)$.

Let us now try to find a good approximation for the structure of the set $\phi^{-1}[n,\infty)$. Given $n \geq 1$ (the definition also extends to $n \leq 0$), $\phi \in \Lambda_N$, and $x \in \Lambda_N$, we let $q(\phi, x, n)$ denote the size of the maximal connected component in $\phi^{-1}[n,\infty)$ containing x, that is

$$q(\phi, x, n) := \max\{ |\Gamma| : x \in \Gamma, \Gamma \text{ is connected and } \forall y \in \Gamma, \phi(y) \ge n \}.$$
 (3.11) with the convention that $q(\phi, x, n) = 0$ if $\phi(x) \le n - 1$.

Let us observe that (2.13) implies that, for $x \sim y$, when the boundary is sent to infinity, the respective probability for $\{q(\phi,x,n)=1\}$ and $\{q(\phi,x,n)=q(\phi,y,n)\geq 2\}$ can be approximated by α_1J^{2n} , and α_2J^{3n} . We prove later in the paper that the probability of appearance for cluster of size 3 or larger is of a smaller order (see Proposition 4.4). Thus it seems plausible that for small values of u, we can obtain a good approximation of the partition function by only keeping clusters of size one and two in the Hamiltonian, giving reward u for clusters of size one, and penalty $\overline{H}\{x,y\}$ for clusters of size two.

As correlations are rapidly decaying for SOS at low temperature (cf. (2.7)). we decide to push the approximation one step further by assuming that the cluster are "independently distributed", by making the following approximation

$$\mathbf{E}_{N,\beta} \left[e^{u|\phi^{-1}[n,\infty)| - \overline{H}(\phi^{-1}[n,\infty))} \right]$$

$$\approx \mathbf{E} \left[\exp \left(u \sum_{x \in \Lambda_N} V_x - \sum_{\substack{x,y \in \Lambda_N \\ x \sim y}} \log \left(\frac{1 - J^4}{1 - J^3} \right) W_{x,y} \right) \right]. \quad (3.12)$$

where $(V_x)_{x\in\Lambda}$ and $(W_{x,y})_{x,y\in\Lambda}$ are independent Bernoulli variables and for all x,y

$$\mathbf{P}[V_x = 1] = \alpha_1 J^{2n}$$
, and $\mathbf{P}[W_{x,y} = 1] = \alpha_2 J^{3n}$.

The fact that (3.12) might be a valid approximation for some value of n is nothing straightforward. We inferred that the distribution of the clusters of $\phi^{-1}[n,\infty)$ looks like IID, but it could be that the main contribution to the partition function comes from a very atypical event conditioned to which the distribution of clusters has very different characteristics: this is in fact this is what happens if n is not chosen in the optimal way. Most of the challenge lies in showing that provided n is well chosen, no such thing happens.

The r.h.s. of (3.12) is equal to

$$\left(1 + \alpha_1 J^{2n}(e^u - 1)\right)^{|\Lambda_N|} \left(1 - \frac{\alpha_2(J^4 - J^3)}{1 - J^3} J^{3n}\right)^{2(N^2 - N - 1)}.$$
 (3.13)

Taking the log, applying Taylor's formula and dividing by the volume this yields

$$\overline{F}(\beta, h) \approx \alpha_1 J^{2n} u - \frac{2\alpha_2 (J^4 - J^3)}{1 - J^3} J^{3n} + O(u^2 J^{2n} + J^{6n}).$$
 (3.14)

As the optimal value for n grows when u gets small, the third term is clearly negligible and thus we can infer that (2.14) should hold.

3.3. Organization of the paper. We could not find a direct path to transform this heuristic into a proof, but both the proof for the lower bound and the upper bound are based on the intuition exposed above. For the sake of exposition, and also because they require less strict assumption, we decided to prove first rougher bounds, which allow to identify the right order of magnitude for the free energy, before going for the sharper results.

The remainder of the paper is organized as follows:

In Section 4, we present various classic tools and results used in the study of SOS such as monotonicity/FKG inequality (Section 4.1) such as the contour decomposition (Section 4.2) and Peierls argument (Section 4.3). The proof of the more technical results are deferred to the appendix.

Sections 5 and 6, are dedicated to prove lower bounds on the free energy. In Section 5 we prove a bound of order u^3 under minimal assumption (2.18), and we improve it to a sharp upper bound in Section 6.

In Section 7 we prove an upper bound of order u^3 valid in full generality, and improve it in a sharp upper bound under more restrictive assumptions in Section 8. The different sections are not independent and are meant be read in order.

4. Preliminaries

We present in this section various general tools needed for the study of the distribution $\mathbf{P}_{N,\beta}$.

4.1. Order and positive correlation. The set Ω_{Λ} is naturally equipped with an order defined as follows

$$\phi \le \phi' \quad \Leftrightarrow \quad \forall x \in \Lambda, \ \phi(x) \le \phi'(x).$$

Using this order we can define a notion of increasing function (f is increasing if $\phi \leq \phi' \Rightarrow f(\phi) \leq f(\phi')$) and of increasing event (A is increasing if the function $\mathbf{1}_A$ is). We say that a measure μ on Ω_{Λ} dominates another measure μ' (we write $\mu \succcurlyeq \mu'$) if for any increasing function f

$$\mu(f(\phi)) \ge \mu'(f(\phi))$$

It can be easily verified that the distribution given by (2.2) satisfies Holley's condition [20, Equation (7)]. And thus $\mathbf{P}_{\beta,\Lambda}^n$ satisfies the FKG inequality which states that for any increasing event A (the opposite inequality holds for decreasing events)

$$\mathbf{P}_{\beta,\Lambda}^{n}[\;\cdot\;|\;A] \succcurlyeq \mathbf{P}_{\beta,\Lambda}^{n}.\tag{4.1}$$

We will also use the FKG inequality in some other context for a product measure (in that case the inequality is referred to as FKG-Harris inequality) when studying the distribution of contour (see the proof of Lemma 4.3 below).

4.2. Contour representation. The contour decomposition of ϕ describes how the function ϕ can be reconstructed from the knowledge of its level lines. The formalism of this section is section is strongly inspired by the one found in [9, 10] but also borrows ingredients from [3].

We let $(\mathbb{Z}^2)^*$ denote the dual lattice of \mathbb{Z}^2 (dual edges cross that of \mathbb{Z}^2 orthogonally in their midpoints). Two adjacent edges $(\mathbb{Z}^2)^*$ meeting at x^* of are said to be *linked* if they both lie on the same side of the line making an angle $\pi/4$ with the horizontal and passing through x (see Figure 1).

We define a contour-sequence to be a finite sequence (e_1, \ldots, e_n) of distinct edges of $(\mathbb{Z}^2)^*$ which satisfies:

- (i) For any i = 1, ..., n 1, e_i and e_{i+1} have a common end-point $(\mathbb{Z}^2)^*$, e_1 and $e_{|\gamma|}$ also have a common end-point.
- (ii) If for $i \neq j$, e_i , e_{i+1} , e_j and e_{j+1} meet at a common end point then e_i , e_{i+1} are linked and so are e_j and e_{j+1} .

A contour $\gamma := \{e_1, \dots, e_{|\gamma|}\}$ is a set of edges that forms a contour sequence when displayed in the right order. The cardinal $|\gamma|$ of γ is called the length of the contour.

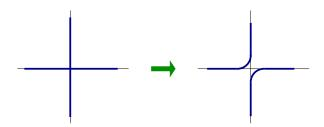


FIGURE 1. The rule for splitting a four edges meeting at one points into two pairs of linked edges. To obtain the set of level lines (contours) that separates $\{x: \phi(x) \geq h\}$ from $\{x: \phi(x) < h\}$ for $h \in \mathbb{Z}$, we draw all dual edges separating two sites x, y such that $\phi(x) \geq h > \phi(y)$ and apply the above graphic rule for every dual vertex where four edges meet. When several sets of level lines include the same contour, it corresponds to a cylinder of intensity larger than 2 for ϕ .

We let Ξ_{γ} , the interior of γ denote the set of vertices of \mathbb{Z}^2 enclosed by γ . We let Δ_{γ} , the neighborhood of γ , be the set of vertices of \mathbb{Z}^2 located either at a (Euclidean) distance 1/2 from γ (when considered as a subset of \mathbb{R}^2) or at a distance $1/\sqrt{2}$ from the meeting point of two non-linked edges in γ . We split the Δ_{γ} into two disjoint sets, the internal and the external neighborhoods of γ (see Figure 2)

$$\Delta_{\gamma}^{-} := \Delta_{\gamma} \cap \Xi_{\gamma} \quad \text{ and } \quad \Delta_{\gamma}^{+} := \Delta_{\gamma} \cap \Xi_{\gamma}^{\complement}.$$

Given $\Lambda \subset \mathbb{Z}^2$ a finite simply connected set (by this we mean that $\bigcup_{x \in \Lambda} (x + [-1/2, 1/2]^2)$ is simply connected), a contour γ is said to be in Λ is if $\Xi_{\gamma} \subset \Lambda$. In order to keep track of the sign of the increments of ϕ , we use signed contour, which are simply couples composed of a contour and a \pm sign, to indicate the level lines of ϕ we will used signed contours We let \mathcal{C} denote the set of signed contours and \mathcal{C}_{Λ} that of signed contours in Λ .

Given $\phi \in \Omega_{\Lambda}$, we say that $(\gamma, +) \in \mathcal{C}_{\gamma}$ is a contour (or that γ is a positive contour) for ϕ if there exists $n \geq 1$ such that

$$\min_{x \in \Delta_{\gamma}^{-}} \phi(x) = \max_{x \in \Delta_{\gamma}^{+}} \phi(x) + n. \tag{4.2}$$

Similarly we say that $(\gamma, -)$ is a contour (or that γ is a negative contour) for ϕ if there exists $n \ge 1$ such that

$$\max_{x \in \Delta_{\gamma}^{-}} \phi(x) = \min_{x \in \Delta_{\gamma}^{+}} \phi(x) - n. \tag{4.3}$$

The quantity n appearing in (4.2)-(4.3) is called the *intensity* of the contour and the triplet (γ, ε, n) with γ a contour, $\varepsilon \in \{+, -\}$ a sign, and $n \in \mathbb{N}$ an intensity, is called a *cylinder*. We say that (γ, ε, n) is an elementary cylinder for ϕ if (γ, ε) is a contour of intensity n. The cylinder function associated to (γ, ε, n) is defined by

$$\varphi_{(\gamma,\varepsilon,n)} = \varepsilon n \mathbf{1}_{\Xi_{\gamma}}.\tag{4.4}$$

We denote by $\widehat{\mathcal{C}}_{\Lambda}$ the set of cylinders in Λ . We let $\widehat{\Upsilon}(\phi)$ denote the set of elementary cylinders of ϕ and $\Upsilon(\phi)$ the associated set of signed contours. Note that $\phi \in \Omega_{\Lambda}$ is uniquely characterized by its elementary cylinders. More precisely, we have

$$\phi(x) := \sum_{(\gamma, \varepsilon, n) \in \widehat{\Upsilon}(\phi)} \varphi_{(\gamma, \varepsilon, n)}. \tag{4.5}$$

Furthermore, the reader can check that

$$\mathcal{H}_{\Lambda}(\phi) = \sum_{(\gamma, \varepsilon, n) \in \widehat{\Upsilon}(\phi)} n|\gamma|. \tag{4.6}$$

Of course not every set of cylinder is of the form $\widehat{\Upsilon}(\phi)$ and we must introduce a notion of compatibility which characterizes the "right" sets of cylinder.

Two cylinders (γ, ε, n) and $(\gamma', \varepsilon', n')$ are said to be compatible if they are elementary cylinders of the function $\varphi_{(\gamma,\varepsilon,n)} + \varphi_{(\gamma',\varepsilon',n')}$.

This is equivalent to the three following conditions being satisfied (see Figure 2):

- (i) $\gamma \neq \gamma'$ and $\Xi_{\gamma'} \cap \Xi_{\gamma} \in \{\emptyset, \Xi_{\gamma'}, \Xi_{\gamma}\}.$
- (ii) If $\varepsilon = \varepsilon'$ and $\Xi_{\gamma'} \cap \Xi_{\gamma} = \emptyset$, then then $\Xi_{\gamma'} \cap \Delta_{\gamma}^+ = \emptyset$.
- (iii) If $\varepsilon \neq \varepsilon'$ and $\Xi_{\gamma'} \subset \Xi_{\gamma}$ (resp. $\Xi_{\gamma} \subset \Xi_{\gamma'}$) then $\Xi_{\gamma'} \cap \Delta_{\gamma}^- = \emptyset$ (resp. $\Xi_{\gamma} \cap \Delta_{\gamma'}^- = \emptyset$).

This first condition simply states that compatible contours do not cross each-other. The conditions $\Xi_{\gamma'} \cap \Delta_{\gamma}^+ = \emptyset$ and $\Xi_{\gamma'} \cap \Delta_{\gamma}^- = \emptyset$ in (ii) and (iii) can be reformulated as: γ and γ' do not share edges, and if both γ and γ' possesses two edges adjacent to one vertex $x^* \in (\mathbb{Z}^2)^*$ then the two edges in γ are linked and so are those in γ' .

Note the compatibility of two cylinders does not depend on their respective intensity, so that the notion can naturally be extended to signed contours: The contours (γ, ε) and (γ', ε') are said to be compatible if the cylinders $(\gamma, \varepsilon, 1)$ and $(\gamma', \varepsilon', 1)$ are.

A family of cylinders (or of signed contours) is said to be a compatible family if its elements are pairwise compatible. The the reader can check by inspection that the following result holds. In particular it establishes that the set of compatible families of cylinder is in bijection with Ω_{Λ} .

Lemma 4.1. For any $\phi \in \Omega_{\Lambda}$, $\widehat{\Upsilon}(\phi)$ is a compatible family of cylinders and reciprocally, if $\widehat{A} \subset \widehat{\mathcal{C}}_{\Lambda}$ is a compatible family of cylinder in Λ then its elements are the elementary cylinders of the function $\sum_{\widehat{c} \in \widehat{A}} \varphi_{\widehat{c}}$.

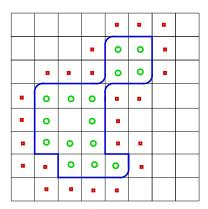


FIGURE 2. A contour γ represented with its internal (circles) and external (squares) neighborhood. To be compatible with γ , a contour γ' of the same sign such that $\Xi_{\gamma'} \cap \Xi_{\gamma} = \emptyset$ cannot enclose any squares. A compatible contour of opposite sign enclosed in γ (such that $\Xi_{\gamma'} \subset \Xi_{\gamma}$) cannot enclose any circles.

This description of ϕ in terms of compatible families of cylinders gives a convenient description of the measure $\mathbf{P}_{\Lambda,\beta}$.

Lemma 4.2. Conditioned to the set of signed contours $\Upsilon(\phi)$, their intensity under $\mathbf{P}_{\Lambda,\beta}$ are independent geometric random variables.

More precisely if $\widehat{A} \in \widehat{\mathcal{C}}_{\Lambda}$ is a compatible family of cylinders and $\mathcal{A} \subset \mathcal{C}_{\Lambda}$ is the corresponding family of signed-contours then

$$\mathbf{P}_{\Lambda,\beta}\left[\widehat{\Upsilon}(\phi) = \widehat{\mathcal{A}} \mid \Upsilon(\phi) = \mathcal{A}\right] = \prod_{(\gamma,\varepsilon,n)\in\widehat{\mathcal{A}}} (1 - e^{-\beta n|\gamma|}) e^{-\beta n|\gamma|}.$$
 (4.7)

Proof. This is a direct consequence of (4.6) and of the definition of $\mathbf{P}_{\Lambda,\beta}$.

To complete the description of the distribution of ϕ in terms of level lines, we must give a description of the distribution of $\Upsilon(\phi)$. We let $\mathbf{Q}_{\Lambda,\beta}$ be the distribution of a random element $\chi \in \mathcal{P}(\mathcal{C}_{\Lambda})$ (the set of parts of \mathcal{C}_{Λ}) under which the variables $\chi(\gamma,\varepsilon) := \mathbf{1}_{\{(\gamma,\varepsilon)\in\chi\}}$ are independent and

$$\mathbf{Q}_{\Lambda,\beta}\left((\gamma,\varepsilon)\in\chi\right) = e^{-\beta|\gamma|}.\tag{4.8}$$

Lemma 4.3. We have

$$\mathbf{P}_{\Lambda,\beta}[\widehat{\mathcal{C}}_{\phi} \in \cdot] := \mathbf{Q}_{\Lambda,\beta} \left[\chi \in \cdot \mid \chi \text{ is a compatible family } \right]. \tag{4.9}$$

In particular the distribution of $\widehat{\mathcal{C}}_{\phi}$ is stochastically dominated (for the inclusion) by $\widehat{\mathbf{P}}_{\Lambda,\beta}$.

Proof. Equation (4.9) can be deduced from (4.6): After summing over the intensities, we obtain that the probability of observing a given family of signed contour \mathcal{A} is proportional to

$$\prod_{(\gamma,\varepsilon)\in\mathcal{A}} \sum_{n\geq 1} e^{-\beta n|\gamma|} = \frac{1}{e^{\beta|\gamma|} - 1}.$$

This corresponds to the relative weights of a random the set of contour is given by independent Bernouilli variables with parameter satisfying $p_{\gamma,\varepsilon}/(1-p_{\gamma,\varepsilon})=(e^{\beta|\gamma|}-1)^{-1}$.

We observe that $\{\chi \text{ is a compatible family}\}\$ is a decreasing event for the inclusion. Hence the stochastic domination follows immediately from the FKG-Harris inequality (see (4.1) and the paragraph below).

4.3. Exponential decay and asymptotics for peak probabilities. The probability for extremal events can be estimated by evaluating the probability for the corresponding contour realization. This type of argument dates back to [23]. The result we present here is an extension of [8, Proposition 3.9] which only treats the case of single peaks. The proof of our generalization uses the same ideas, and appears in the appendix for the sake of completeness.

Proposition 4.4. If β satisfies (2.18) then there exists a constant $C(\beta)$ such that for any n any Λ and any triple of distinct vertices (x, y, z) such that $x \sim y \sim z$ we have

$$\frac{1}{2}e^{-4\beta n} \leq \mathbf{P}_{\Lambda,\beta}[\phi(x) \geq n] \leq Ce^{-4\beta n},$$

$$\frac{1}{4}e^{-6\beta n} \leq \mathbf{P}_{\Lambda,\beta}[\min(\phi(x),\phi(y)) \geq n] \leq Ce^{-6\beta n},$$

$$\frac{1}{8}e^{-8\beta n} \leq \mathbf{P}_{\Lambda,\beta}[\min(\phi(x),\phi(y),\phi(z)) \geq n] \leq Cne^{-8\beta n}.$$
(4.10)

Using Theorem A we can deduce from Proposition 4.4, the exact asymptotic behavior for the probability of have high peaks of size one and two (recall the definitions (2.26) and (3.11)).

Proposition 4.5. For $\beta > \beta_0$ (given by Theorem A) there exist positive constants c and C such that for any $n \geq 0$, $\Lambda \subset \mathbb{Z}$ and $x, y \in \in \Lambda$ with $x \sim y$ we have

$$\left|\mathbf{P}_{\Lambda,\beta}[\phi(x) \ge n] - \alpha_1 J^{2n}\right| \le C \left(J^{3n} + e^{-cd(x,\partial\Lambda)}\right),$$

$$\left|\mathbf{P}_{\Lambda,\beta}[\min(\phi(x),\phi(y)) \ge n] - \alpha_2 J^{3n}\right| \le C \left(nJ^{4n} + e^{-cd(x,\partial\Lambda)}\right),$$
(4.11)

where $d(x, \partial \Lambda)$ is defined in (2.6). We also have (recall (3.11))

$$\left|\mathbf{P}_{\Lambda,\beta}[q(\phi,x,n)=1] - \alpha_1 J^{2n}\right| \le C \left(J^{3n} + e^{-cd(x,\partial\Lambda)}\right),$$

$$\left|\mathbf{P}_{\Lambda,\beta}[q(\phi,x,n)=2] - 4\alpha_2 J^{3n}\right| \le C \left(nJ^{4n} + e^{-cd(x,\partial\Lambda)}\right).$$
(4.12)

Both results remain valid for \mathbf{P}_{β} (only the first error term is kept in that case).

5. The easier lower bound on the free energy

In this section, we prove a lower bound on the free energy which has the right order of magnitude, but is not sharp up to constant. In particular this lower bound combined with the observation made below Equation (3.10), allows to identify the value of $h_w(\beta)$.

Proposition 5.1. Assume that β is such that the condition (2.18) is satisfied. Then we have

$$h_w(\beta) = \log\left(\frac{e^{4\beta}}{e^{4\beta} - 1}\right)$$

and there exists a constant $c_{\beta} > 0$ such that for all $u \in (0,1]$, we have

$$\overline{F}(\beta, u) \ge c_{\beta} u^3. \tag{5.1}$$

The section is organized as follows: In Section 5.1 we turn into a rigorous statement the claim made in Section 3.2 about the change of boundary condition, and we use it in Section 5.2 to prove Proposition 5.1. The proof of the sharper bound is developed in Section 6, and builds on the ideas developed here.

5.1. Changing the boundary condition and rewriting the partition function. We are going to work with the following alternative characterization of the free energy.

Lemma 5.2. For any $n \ge 1$, we have

$$\overline{\mathbf{F}}(\beta, u) = \lim_{N \to \infty} \frac{1}{N^2} \log \mathbf{E}_{N, \beta} \left[e^{u|\phi^{-1}[n, \infty)| - \overline{H}(\phi^{-1}[n, \infty))} \right]. \tag{5.2}$$

Proof. Recalling the definition (2.1), we have for every $\phi \in \Omega_N$

$$|\mathcal{H}_N^n(\phi) - \mathcal{H}_N(\phi)| \le 4nN.$$

As a consequence we have

$$e^{-4nN\beta} \le \frac{\mathrm{d}\mathbf{P}_{N,\beta}^n}{\mathrm{d}\mathbf{P}_{N,\beta}}(\phi) \le e^{4nN\beta},$$

and thus recalling (3.10) we obtain that

$$\left| \log \frac{\mathcal{Z}_{N,\beta}^{u-\log(1-J^2),+}}{\mathcal{Z}_{N,\beta}} - \log \mathbf{E}_{N,\beta}^n \left[e^{u|\phi^{-1}(\mathbb{Z}_-)| - \overline{H}(\phi^{-1}(\mathbb{Z}_-))} \right] \right| \le 4nN\beta, \tag{5.3}$$

Finally, noticing that $\mathbf{P}_{N,\beta}^n[n-\phi\in\cdot]=\mathbf{P}_{N,\beta}[\phi\in\cdot]$ we have

$$\mathbf{E}_{N,\beta}^{n} \left[e^{u|\phi^{-1}(\mathbb{Z}_{-})| - \overline{H}(\phi^{-1}(\mathbb{Z}_{-}))} \right] = \mathbf{E}_{N,\beta} \left[e^{u|\phi^{-1}[n,\infty)| - \overline{H}(\phi^{-1}[n,\infty))} \right], \tag{5.4}$$

and thus

$$\lim_{N \to \infty} \frac{1}{N^2} \log \mathbf{E}_{N,\beta} \left[e^{u|\phi^{-1}[n,\infty)| -\overline{H}(\phi^{-1}[n,\infty))} \right]$$

$$= \lim_{N \to \infty} \frac{1}{N^2} \log \frac{\mathcal{Z}_{N,\beta}^{u - \log(1 - J^2), +}}{\mathcal{Z}_{N,\beta}} = \overline{F}(\beta, u). \quad (5.5)$$

5.2. **Proof of Proposition 5.1.** Note that Lemma 5.2 implies, by Jensen's inequality, that for every n

$$\overline{F}(\beta, u) \ge \limsup_{N \to \infty} \frac{1}{N^2} \mathbf{E}_{N,\beta} \left[u | \phi^{-1}[n, \infty)| - \overline{H}(\phi^{-1}[n, \infty)] \right]. \tag{5.6}$$

To prove a lower bound on \overline{F} , we can replace the term $\overline{H}(\phi^{-1}[n,\infty))$ by an effective lower bound. Recall the definition (3.11) and set for any $i \geq 1$

$$f_i^n(\phi) := \#\{x \in \Lambda_N : q(\phi, x, n) = i\}, f_{i+}^n(\phi) := \#\{x \in \Lambda_N : q(\phi, x, n) \ge i\}.$$
(5.7)

Using Lemma 3.2, we have for any $u \ge 0$

$$u|\phi^{-1}[n,\infty)| - \overline{H}(\phi^{-1}[n,\infty)) \ge uf_{1+}^n(\phi) - c_2(\beta)f_{2+}^n(\phi). \tag{5.8}$$

Thus from (5.6), we obtain

$$\overline{F}(\beta, h) \ge \limsup_{N \to \infty} \frac{1}{N^2} \mathbf{E}_{N,\beta} \left[u f_{1+}^n(\phi) - c_2(\beta) f_{2+}^n(\phi) \right]. \tag{5.9}$$

Using Proposition 4.4 we immediately obtain

$$\frac{1}{N^2} \mathbf{E}_{N,\beta} \left[f_{1+}^n(\phi) \right] \ge \inf_{x \in \Lambda_N} \mathbf{P}_{N,\beta} [\phi(x) \ge n] \ge \frac{1}{2} J^{2n}. \tag{5.10}$$

Now $f_{2+}^n(\phi)$ can be bounded above by twice the number of couple of neighboring points above level n. As there are 2(N-1)N edges in Λ_N we obtain that using Proposition 4.4 that

$$\frac{1}{N^2} \mathbf{E}_{N,\beta} \left[f_{2+}^n(\phi) \right] \ge \frac{4N(N-1)}{N^2} \sup_{\{x,y \in \Lambda_n : x \sim y\}} \mathbf{P}_{N,\beta} \left[\min(\phi(x), \phi(y)) \ge n \right] \ge CJ^{3n}.$$
 (5.11)

Thus combining (5.9),(5.10) and (5.11)

$$\overline{F}(\beta, h) \ge \frac{1}{2} J^{2n} u - C J^{3n}, \tag{5.12}$$

and as $n \ge 1$ is arbitrary the result follows after optimizing over n (that is, we must choose J^n of order u times a small constant).

6. The sharp lower bound on the free energy

We explain now how to improve the method developed in the previous section in order to obtain an optimal upper bound.

Proposition 6.1. For $\beta > \beta_0$ (of Theorem A), there exists a constant C such that for every $\beta \geq \beta_0$, for every $u \in (0,1]$

$$\overline{F}(\beta, h) \ge F(\beta, u) - C|\log u|u^{24/7}$$
(6.1)

The inequality which we are going to prove is the following: there exists a constant C such that for every $\beta \geq \beta_0$, for every $u \in (0,1]$ and $n \geq 1$

$$\overline{F}(\beta, u) \ge \alpha_1 J^{2n} - \frac{2\alpha_2 (J^3 - J^4)}{1 - J^4} J^{3n} - C \left(u J^{20n/7} + n J^{24n/7} \right). \tag{6.2}$$

Choosing n that maximizes $\alpha_1 J^{2n} - \frac{2\alpha_2(J^3 - J^4)}{1 - J^4} J^{3n}$ we can check that the last term is of order $|\log u|u^{24/7}$. Thus (6.2) implies (6.1).

6.1. An inconclusive attempt. Before going to the proof of Proposition 6.1, let us shortly discuss some points in the previous proof where we can tighten the estimates. Firstly we know exactly the penalty induced by clusters of size 2 and thus it would seem more reasonable, instead of (5.8) to use the sharper estimate

$$u|\phi^{-1}[n,\infty)| - \overline{H}(\phi^{-1}[n,\infty)) \ge uf_{1+}^n(\phi) - \frac{1}{2}\log\left(\frac{1-J^4}{1-J^3}\right)f_2^n(\phi) - c_2f_{3+}^n(\phi). \tag{6.3}$$

Secondly, to estimate $N^{-2}\mathbf{E}_{N,\beta}\left[f_{1+}^n(\phi)\right]$ and $N^{-2}\mathbf{E}_{N,\beta}\left[f_{2}^n(\phi)\right]$, it seems more appropriate to use Proposition 4.5 instead of Proposition 4.4. For large values of n, the two quantity can respectively be approximated by $\alpha_1 J^{2n}$ and $4\alpha_2 J^{3n}$. These changes yield a bound of the type

$$\overline{F}(\beta, u) \ge \alpha_1 J^{2n} u - 2\alpha_2 \log\left(\frac{1 - J^4}{1 - J^3}\right) J^{3n} - R(n, u),$$
 (6.4)

where R(n, u) is of a smaller order than two first terms. This is worse than the desired (6.2).

The reason why this bound is not sharp is that Jensen's inequality in (5.6) is slightly suboptimal. Indeed it can be checked that applying Jensen's inequality in (3.12), we would get something similar to the r.h.s. of (6.4).

In order to cope with the problem, we must show in some way that peaks of size two (the term from which the problem comes from is the one involving f_2^n) are distributed in a very uncorrelated fashion. We achieve this in a rather indirect manner, by looking at the conditional expectation of the partition function with respect to an intermediate level set of ϕ between 0 and n.

6.2. A second rewriting of the partition function. We decide to push the transformation of the partition function performed in Section 5.1 one step further. We want to define an auxiliary model in which the Gibbs weight of a trajectory ϕ depends on the set of points above level n-k (for $k \in [\![1,n]\!]$) but whose partition function is the same as the one appearing in the l.h.s. of (5.2). The reader can check from the definition of $\mathbf{P}_{N,\beta}$ (2.2) that conditionally on $\phi^{-1}[n-k,\infty) = \Gamma$, the distribution of $\phi \upharpoonright_{\Gamma}$ is independent of that of $\phi \upharpoonright_{\Gamma^{\complement}}$ and that the conditional distribution $\phi - (n-k)$ on Γ , is given by $\mathbf{P}_{\Gamma,\beta}^+$. Thus we have

$$\mathbf{E}_{N,\beta} \left[e^{u|\phi^{-1}[n,\infty)| - \overline{H}(\phi^{-1}[n,\infty))} \mid \phi^{-1}[n-k,\infty) = \Gamma \right]$$

$$= \mathbf{E}_{\Gamma,\beta}^{+} \left[e^{u|\phi^{-1}[k,\infty)| - \overline{H}(\phi^{-1}[k,\infty))} \right]. \quad (6.5)$$

We set

$$G^{k,u}(\Gamma) := \log \mathbf{E}_{\Gamma,\beta}^+ \left[e^{u|\phi^{-1}[k,\infty)| - \overline{H}(\phi^{-1}[k,\infty))} \right],$$

and considering the expectation of (6.5) we obtain

$$\mathbf{E}_{N,\beta} \left[e^{u|\phi^{-1}[n,\infty)| - \overline{H}(\phi^{-1}[n,\infty))} \right] = \mathbf{E}_{N,\beta} \left[e^{G^{k,u}(\phi^{-1}[n-k,\infty))} \right]. \tag{6.6}$$

In particular, (5.2) implies that

$$\overline{\mathbf{F}}(\beta, u) = \lim_{N \to \infty} \frac{1}{N^2} \log \mathbf{E}_{N, \beta} \left[e^{G^{k, u} (\phi^{-1}[n-k, \infty))} \right]. \tag{6.7}$$

As for H, the value of $G^{k,u}(\phi^{-1}[n-k,\infty))$ can be recovered by summing over all maximal connected components of $\phi^{-1}[n-k,\infty)$. Similarly to what was done in Lemma 3.2, we want to have a sharp estimate for the contribution for clusters of size 1 and 2, and a reasonable control over the rest.

We do not need an upper bound on $G^{k,u}\{x,y\}$ yet to prove Proposition 6.1 but we include it here as it will be useful later on to obtain the upper bound on the free energy. The bound which we obtain in (iii) below is far from optimal (at least for small sets $|G^{k,0}(\Gamma)|$ should be of order $J^{3k}|\Gamma|$) but it is sufficient for our purpose.

Lemma 6.2. (i) For any $u \in \mathbb{R}$ we have

$$g_1^k(u) := G^{k,u}\{x\} = \log\left(1 + J^{2k}(e^u - 1)\right).$$

(ii) For $x \sim y$, we have

$$g_2^k(0) := G^{k,0}\{x,y\} = \log\left(1 - \left(\frac{J^3 - J^4}{1 - J^4}\right)J^{3k}\right).$$

Moreover, there exists C such that for all $u \in (0,1]$ and all k

$$g_2^k(u) \le g_2^k(0) + CJ^{3k}u.$$

(iii) There exists a constant $c_2(\beta)$ such that for any connected set Γ with $|\Gamma| \geq 3$ we have

$$G^{k,0}(\Gamma) \ge -c_2(\beta)|\Gamma|.$$

Proof. Let us rewrite $e^{G^{k,u}(\Gamma)}$ in a more convenient fashion. We have

$$e^{G^{k,u}(\Gamma)} = \frac{1}{\mathcal{Z}_{\Gamma,\beta}^{+}} \sum_{x \in \Omega_{\Gamma}^{+}} e^{-\beta \mathcal{H}(\phi) + u|\phi^{-1}[k,\infty)| + \overline{H}(\phi^{-1}[k,\infty))}. \tag{6.8}$$

To prove (i), we observe that the numerator of (6.8) is equal to

$$\sum_{i=0}^{k-1} J^{2i} + \sum_{i=k}^{\infty} e^u J^{2i} = \frac{1}{1 - J^2} (1 + J^{2k} e^u), \tag{6.9}$$

and thus we can conclude using Lemma 3.2 to estimate the denominator.

To prove (ii), decomposing the sum according to the possible values for $a := \min(\phi(x), \phi(y))$ and $b := |\phi(x) - \phi(y)|$, we obtain for the numerator

$$\mathcal{Z}_{\{x,y\},\beta}^{+}e^{G^{k,u}(\Gamma)} = \sum_{a=0}^{k-1} J^{3a} \left(1 + 2\sum_{b=1}^{k-a-1} J^{2b} + 2\sum_{b=k-a}^{\infty} e^{u}J^{2b} \right) + \sum_{a=k}^{\infty} e^{2u} \left(\frac{1-J^{3}}{1-J^{4}} \right) J^{3a} \left(1 + \sum_{b=1}^{\infty} J^{2b} \right). \quad (6.10)$$

When u = 0 this yields

$$\mathcal{Z}_{\{x,y\},\beta}^{+}e^{G^{k,0}(\Gamma)} = \frac{(1-J^{3k})(1+J^{2})}{(1-J^{3})(1-J^{2})} + \frac{J^{3k}}{(1-J^{2})^{2}}$$

$$= \frac{1-J^{4}}{(1-J^{2})^{2}(1-J^{3})} \left[1 - \left(\frac{J^{3}-J^{4}}{1-J^{4}}\right)J^{3k}\right]. \quad (6.11)$$

Using Lemma 3.2 (ii) for $\mathcal{Z}_{\{x,y\},\beta}^+$, this yields the desired value for $G^{k,0}\{x,y\}$. To obtain the upper-bound for positive u we simply notice that from (6.10)

$$\mathcal{Z}_{\{x,y\},\beta}^{+}\left(e^{G^{k,u}(\Gamma)} - e^{G^{k,0}(\Gamma)}\right) = \sum_{a=0}^{k-1} J^{2k+a}(e^{u} - 1) + \frac{J^{3k}(e^{2u} - 1)}{(1 - J^{2})^{2}} \le CJ^{3k}u. \tag{6.12}$$

The third point is a trivial consequence of the upper-bound of Lemma 3.2 (iii) since the numerator of (6.8) is larger than 1.

6.3. **Proof of Proposition 5.1.** Fix $u \in (0,1]$. Using Jensen inequality in (6.7), we obtain

$$\overline{F}(\beta, u) \ge \limsup_{N \to \infty} \frac{1}{N^2} \mathbf{E}[G^{k, u}[n - k, \infty)]. \tag{6.13}$$

We can use Lemma 6.2 and the fact that $G^{k,u}$ is increasing in u to obtain (similarly to (6.3)) that

$$G^{k,u}[n-k,\infty) \ge g_1^k(u)f_1^{n-k}(\phi) + \frac{1}{2}g_2^k(0)f_2^{n-k}(\phi) - c_2(\beta)f_{3+}^{n-k}(\phi). \tag{6.14}$$

Using the fact that $g_1^k(u) \ge u$ we thus have

$$\overline{\mathbf{F}}(\beta, u) \ge J^{2k} u \lim_{N \to \infty} N^{-2} \mathbf{E}_{N,\beta} \left[f_1^{n-k}(\phi) \right]
+ \frac{1}{2} \log \left(1 - \left(\frac{J^3 - J^4}{1 - J^4} \right) J^{3k} \right) \lim_{N \to \infty} N^{-2} \mathbf{E}_{N,\beta} \left[f_2^{n-k}(\phi) \right]
- c_2(\beta) \lim_{N \to \infty} N^{-2} \mathbf{E}_{N,\beta} \left[f_{3+}^{n-k}(\phi) \right], \quad (6.15)$$

provided the limits exists, something which is guaranteed by the following result (which is an immediate consequence of (2.7)).

Lemma 6.3. For any i and m we have

$$\lim_{N \to \infty} N^{-2} \mathbf{E}_{N,\beta} \left[f_i^m(\phi) \right] = \mathbf{E}_{\beta} [q(\phi, \mathbf{0}, m) = i],$$

$$\lim_{N \to \infty} N^{-2} \mathbf{E}_{N,\beta} \left[f_{i+}^m(\phi) \right] = \mathbf{E}_{\beta} [q(\phi, \mathbf{0}, m) \ge i].$$
(6.16)

The next step is to replace $\mathbf{E}_{\beta}[q(\phi, \mathbf{0}, m) = i]$ and $\mathbf{E}_{\beta}[q(\phi, \mathbf{0}, m) \geq i]$ by their asymptotic approximation. Recalling Proposition 4.4 and 4.5 we have

$$|\mathbf{P}_{\beta}[q(\phi, \mathbf{0}, m) = 1] - \alpha_1 J^{2m}| \leq CJ^{3m},$$

$$|\mathbf{P}_{\beta}[q(\phi, \mathbf{0}, m) = 2] - 4\alpha_2 J^{3m}| \leq CmJ^{4m},$$

$$|\mathbf{P}_{\beta}[q(\phi, \mathbf{0}, m) \geq 3]| \leq CmJ^{4m}.$$

$$(6.17)$$

We also observe (using a Taylor expansion) that

$$\left| g_2^k(0) + \frac{J^3 - J^4}{1 - J^4} J^{3k} \right| \le C J^{6k}. \tag{6.18}$$

Thus, using Equations (6.16)-(6.18) in (6.15) we obtain (for some constant C which depends on β)

$$\overline{F}(\beta, u) \ge J^{2k} \left(\alpha_1 J^{2(n-k)} - C J^{3(n-k)} \right) u
- \frac{1}{2} \left(\left(\frac{J^3 - J^4}{1 - J^4} \right) J^{3k} + C J^{6k} \right) \left(4\alpha_2 J^{3(n-k)} + C(n-k) J^{4(n-k)} \right) - C(n-k) J^{4(n-k)}
\le \alpha_1 J^{2n} u - \frac{2\alpha_2 (J^3 - J^4)}{1 - J^4} J^{3n} - C \left(J^{3n-k} u + J^{3(n+k)} + (n-k) J^{4(n-k)} \right).$$
(6.19)

To conclude the proof of (6.2) we just need to choose k = n/7.

7. The easier upper bound on the free energy

Is the same manner as for the lower bound, we present a proof of a rougher upper bound for the free energy of the right order of magnitude (at least when (2.18) holds) and that is valid for all values of β . It is an immediate consequence of Lemma 7.2 below which is also of crucial importance to prove the sharp upper bound.

Proposition 7.1. For every $\beta > 0$ there exists a constant C such that for every $u \in [0,1]$

$$F(\beta, h_c(\beta) + u) \le Cu^3. \tag{7.1}$$

7.1. Estimating the contribution large clusters. To prove upper bound results, we use the alternative expression for the free energy introduced in (6.7). We can rely on Lemma 6.2 to estimate the contribution to $G^{k,u}(\phi^{-1}[n-k,\infty))$ of clusters of size one and two, but we yet need some upper bound for clusters of larger size. This is the purpose of the following result

Lemma 7.2. Given $\beta > 0$, there exist constants K > 0 and $\widetilde{c}_1(\beta) > 0$ such that for all $k \in \left[1, \frac{|\log u|}{2\beta} - K\right]$, and all connected sets Γ satisfying $|\Gamma| \geq 2$, we have

$$G^{h,k}(\Gamma) \le -\widetilde{c}_1(\beta)J^{3k}.\tag{7.2}$$

The above result implies in particular that for $k \in [1, \log_J u - K]$, the contribution of clusters of size two and larger is negative and thus that

$$G^{k,u}(\phi^{-1}[n-k,\infty)) \le g_1^k(u)f_1^{n-k}(\phi). \tag{7.3}$$

We already obtain a bound of the right order on the free energy only by using this information for the largest value allowed for k.

Proof of Proposition 7.1. For u sufficiently small let us fix $k = \left\lfloor \frac{|\log u|}{2\beta} - K \right\rfloor$ and n > k arbitrary. Using (7.3) we have

$$\mathbf{E}_{N,\beta} \left[e^{G^{k,u}(\phi^{-1}[n-k,\infty))} \right] \le \mathbf{E}_{N,\beta} \left[e^{a_1^k(u)f_1^{n-k}(\phi)} \right] \le e^{N^2 a_1^k(u)}$$
 (7.4)

We can then conclude using (6.7) and expression given in Lemma 6.2 for $a_1^k(u)$ that

$$\overline{F}(\beta, u) \le a_1^k(u) \le 2uJ^{2k}$$

provided that k is sufficiently large. We conclude by replacing k by its value.

7.2. **Proof of Lemma 7.2.** We can assume that u is small as if not, the interval $\left[1, \frac{|\log u|}{2\beta} - K\right]$ is empty. Using Lemma 3.2

$$e^{G^{k,u}(\Gamma)} = \mathbf{E}_{\Gamma,\beta}^{+} \left[e^{u\phi^{-1}[k,\infty) + \overline{H}\left(\phi^{-1}[k,\infty)\right)} \right] \le \mathbf{E}_{\Gamma,\beta}^{+} \left[e^{uf_{1+}^{k}(\phi) - c_{1}(\beta)f_{2+}^{k}(\phi)} \right]. \tag{7.5}$$

Now set split $f_{1+}^k(\phi)$ and $f_{2+}^k(\phi)$ in two parts corresponding to the respective contribution of odd and event sites, where we call sites of \mathbb{Z}^2 odd resp. even sites, when the sum of their coordinates are odd resp. even.

$$f_{1+}^{k}(\phi) = f_{1+}^{k,\text{odd}}(\phi) + f_{1+}^{k,\text{even}}(\phi),$$

$$f_{2+}^{k}(\phi) = f_{2+}^{k,\text{odd}}(\phi) + f_{2+}^{k,\text{even}}(\phi).$$
(7.6)

The Cauchy-Schwartz inequality applied to (7.5) yields

$$e^{2G^{k,u}(\Gamma)} \le \mathbf{E}_{\Gamma,\beta}^{+} \left[e^{2uf_{1+}^{k,\text{odd}}(\phi) - 2c_1(\beta)f_{2+}^{k,\text{even}}(\phi)} \right] \mathbf{E}_{\Gamma,\beta}^{+} \left[e^{2uf_{1+}^{k,\text{even}}(\phi) - 2c_1(\beta)f_{2+}^{k,\text{odd}}(\phi)} \right]. \tag{7.7}$$

In order to estimate each factor in the r.h.s., we are going to condition to realization the field on half of the lattice sites and then use independence. Let $\Gamma_{\rm odd}$ and $\Gamma_{\rm even}$ denote the set of odds and even sites in Γ respectively. We need to prove the following

$$\mathbf{E}_{\Gamma,\beta}^{+} \left[e^{2uf_{1+}^{k,\mathrm{odd}}(\phi) - 2c_{1}(\beta)f_{2+}^{k,\mathrm{even}}(\phi)} \mid \phi \upharpoonright_{\Gamma_{\mathrm{odd}}} \right] \leq e^{-cJ^{k}f_{1+}^{k,\mathrm{odd}}(\phi)},$$

$$\mathbf{E}_{\Gamma,\beta}^{+} \left[e^{2uf_{1+}^{k,\mathrm{even}}(\phi) - 2c_{1}(\beta)f_{2+}^{k,\mathrm{odd}}(\phi)} \mid \phi \upharpoonright_{\Gamma_{\mathrm{even}}} \right] \leq e^{-cJ^{k}f_{1+}^{k,\mathrm{even}}(\phi)}.$$

$$(7.8)$$

It is immediate to check that

$$\mathbf{P}_{\Gamma,\beta}^{+}\left[\phi(x) \ge k \mid \phi(y), y \ne x\right] \ge J^{2k},$$

meaning that $f_{1+}^k(\phi)$ stochastically dominates a sum of $|\Gamma|$ independent Bernoulli variables of parameter J^{2k} . As a consequence of (7.8) we obtain thus

$$\mathbf{E}_{\Gamma,\beta}^{+} \left[e^{2uf_{1+}^{k,\text{odd}}(\phi) - 2c_{1}(\beta)f_{2+}^{k,\text{even}}(\phi)} \right] \le \left(1 - J^{2k} \left(1 - e^{-cJ^{k}} \right) \right)^{|\Gamma_{\text{odd}}|} \le e^{-c'|\Gamma_{\text{odd}}|J^{3k}}. \tag{7.9}$$

The other factor in (7.7) can be bounded in the same manner and this yields (7.2).

By symmetry, we only have to prove the first inequality in (7.8). Note that conditioned to $\phi|_{\Gamma_{\text{odd}}}$, the variables $(\phi(x))_{x\in\Gamma_{\text{even}}}$ are independent. Further more we have

$$\mathbf{E}_{\Gamma,\beta}^{+}\left[\phi(x) \ge k \mid \phi \upharpoonright_{\Gamma_{\text{odd}}}\right] \ge \frac{J^{k}}{1+J} \mathbf{1}_{\{\exists y, y \sim x \text{ and } \phi(y) \ge k\}}.$$
(7.10)

Indeed, setting

$$v_j(\phi) := \exp\left(-\beta \sum_{y \sim x} |j - \phi(y)|\right),$$

where by convention $\phi(y)$ is taken to be 0 if $y \in \partial \Gamma$, the left-hand side is equal to

$$\mathbf{E}_{\Gamma,\beta}^{+}\left[\phi(x) \ge k \mid \phi \upharpoonright_{\Gamma_{\text{odd}}}\right] = \frac{\sum_{j \ge k} v_j(\phi)}{\sum_{j \ge 0} v_j(\phi)}.$$
 (7.11)

The reader can check that the r.h.s. is increasing in ϕ (this is in fact a consequence of the FKG inequality (4.1)) and thus it is sufficient to check the case where ϕ is equal to k for one neighbor and 0 for the others. In that case we have

$$\frac{\sum_{j\geq k} v_j(\phi)}{\sum_{j\geq 0} v_j(\phi)} = \frac{(1-J)J^k}{(1-J^2)(1-J^k) + (1-J)J^k} \le \frac{J^k}{1+J},\tag{7.12}$$

which proves the claim (7.10). Now, we observe now that

$$\#\{x \in \Gamma_{\text{even}} \mid \exists y \in \Gamma_{\text{odd}}, \ y \sim x \text{ and } \phi(y) \ge k\} \ge f_{1+}^{k, \text{odd}}(\phi).$$
 (7.13)

As for all the vertices counted above, $\phi(x) \geq k$ implies $q(\phi, x, k) \geq 2$, we have for some adequate choice of c > 0

$$\mathbf{E}_{N,\beta}^{+} \left[e^{-2c_{1}(\beta)f_{2+}^{k,\text{even}}(\phi)} \mid \phi \upharpoonright_{\Gamma_{\text{odd}}} \right]$$

$$\leq \left(1 + (1 - e^{-2c_{1}(\beta)}) \frac{J^{k}}{1+J} \right)^{f_{1+}^{k,1}(\phi)/4} \leq e^{-cJ^{k}f_{1+}^{k,\text{odd}}(\phi)}. \quad (7.14)$$

With our condition on k, this yields (7.8).

8. The sharp upper bound on the free energy

We finally prove the sharp upper bound on the free energy,

Proposition 8.1. There exists $\varepsilon > 0$ and C > 0 such that for any $\beta \ge \beta_0$ for all $u \in (0,1]$ we have

$$\overline{F}(\beta, u) \le F(\beta, u) + Cu^{3+\varepsilon}.$$
 (8.1)

8.1. **Decomposition of the proof.** The proof of this statement is the most delicate part of the paper. We use the characterization of the free energy provided by (6.7). The idea is to factorize $\mathbf{E}_{N,\beta}\left[e^{G^{k,u}\left(\phi^{-1}[n-k,\infty)\right)}\right]$ by dividing the box Λ_N into cells of fixed size. The idea is that if the size of the cells is chosen sufficiently large (but depending only on u and not on N) ϕ should be almost independent in different cells because of the fast decay of correlations (2.7).

To fix ideas we choose the value of the parameters used in the cell decomposition now. Other choices are possible and we do not try to optimize the value of ε in (8.1). Given u we set

$$k_u := \left\lceil \frac{9|\log u|}{20\beta} \right\rceil, \quad M_u := \left\lceil u^{-1/4} \right\rceil^2 \quad \text{and} \quad \ell_u = \left\lceil (\log u)^2 \right\rceil.$$
 (8.2)

The value of n (in (6.7)) to be chosen is somehow arbitrary, the bound that we prove being independent of it.

We split Λ_N into cells of side-length $M=M_u$ assuming that N is a multiple of M. For $z\in [0,M/N-1]^2$ we set

$$\mathcal{B}_z := \Lambda_M + Mz$$
.

For technical reason, it turns out to be convenient to define also a smaller cell contained in \mathcal{B}_z . We set

$$\overline{\mathcal{B}}_z := \left[\sqrt{M}, M - \sqrt{M} \right]^2 + Mz.$$

In this section, to simplify the notation, we use γ to denote a signed contour. With a small abuse of notation γ is also used to denote the associated geometric contour. We say that a contour is large if its diameter (as a subset of \mathbb{R}^2) is larger than $\ell = \ell_u$. We set

$$\Upsilon^{\text{large}}(\phi) := \{ \gamma \in \Upsilon(\phi) : \text{Diam}(\gamma) \ge \ell_u \},$$
(8.3)

and let $\widehat{\Upsilon}^{\text{large}}(\phi)$ denote the associated set of cylinders. We say that a cell \mathcal{B}_z is good for ϕ if it is not crossed by a large contour or more precisely

$$\forall \gamma \in \Upsilon^{\text{large}}(\phi), \quad \Delta_{\gamma} \cap \mathcal{B}_z = \emptyset$$

while we say it is *bad* if not (see Figure 3).

We claim (and this is the crucial point of our proof) that conditioned on the set of large contours, we can control the contribution each good cells to the partition function in a way that does not depend on the realization of ϕ out of the cell. For that claim to make sense we need to approximately factorize $e^{G^{k,u}(\phi^{-1}[n-k,\infty))}$ to fit the cell decomposition.

From Lemmas 6.2 and 7.2 we have

$$G^{k,u}(\phi^{-1}[n-k,\infty)) \le g_1^k(u)f_1^{n-k}(\phi) + g_2^k(u)f_2^{n-k}(\phi) - \widetilde{c}_1(\beta)J^{3k}f_{3+}^{n-k}(\phi)$$

$$= \sum_{x \in \Lambda_N} \mathcal{X}^{n-k}(x) \quad (8.4)$$

where

$$\mathcal{X}^{r}(x) := g_{1}^{k}(u)\mathbf{1}_{\{q(\phi,x,r)=1\}} + g_{2}^{k}(u)\mathbf{1}_{\{q(\phi,x,r)=2\}} - \widetilde{c}_{1}(\beta)J^{3k}\mathbf{1}_{\{q(\phi,x,r)>3\}}$$
(8.5)

An important observation is that for u sufficiently small, only the first term in $\mathcal{X}^r(x)$ is positive Moreover with our choice of k and the expression obtained for $g_1^k(u)$ (recall Lemma 6.2)we have

$$\mathcal{X}^r(x) \le g_1^k(u) \le 2uJ^{2k_u} \le Cu^{14/5}.$$
(8.6)

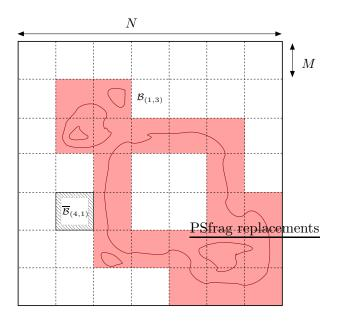


FIGURE 3. We split our boxes of diameter N into cells of fixed (independent of N) diameter M. The set of large contour (of length larger than $|\log u|^2$) determines the good and bad cells (bad cells are shadowed in the picture). To avoid boundary effects in our analysis, we consider inside for each cell \mathcal{B}_z a subcell $\overline{\mathcal{B}}_z$ obtained by pushing each side of the cell of an amount \sqrt{M} .

For each $z \in [0, M/N - 1]^2$ we set

$$\overline{G}^{k,u}(\phi,z) = \sum_{x \in \overline{B}_z} \mathcal{X}^r(x). \tag{8.7}$$

We deduce from (8.4) that

$$G^{k,u}(\phi^{-1}[n-k,\infty)) \le \sum_{z \in \llbracket 0, M/N-1 \rrbracket^2} \overline{G}^{k,u}(\phi,z) + g_1^k(u) \left| \Lambda_N \setminus \bigcup_{z \in \llbracket 0, M/N-1 \rrbracket^2} \overline{\mathcal{B}}_z \right|. \tag{8.8}$$

The size of the set in the r.h.s. of (8.8) is of order $N^2M^{-1/2}$ and thus

$$\overline{\mathbf{F}}(\beta, u) = \liminf_{N \to \infty} \frac{1}{N^2} \mathbf{E}_{N,\beta} \left[e^{G^{k,u}(\phi^{-1}[n-k,\infty))} \right]$$

$$\leq \liminf_{N \to \infty} \frac{1}{N^2} \mathbf{E}_{N,\beta} \left[\prod_{z \in \llbracket 0, M/N - 1 \rrbracket^2} e^{\overline{G}_n^{k,u}(\phi,z)} \right] + CM^{-1/2} g_1^k(u). \quad (8.9)$$

We can check using the definition of M and (8.6) that the last term is of order $u^{3+\varepsilon}$ with $\varepsilon = 1/20$. Hence to conclude we only need to prove that

$$\liminf_{N \to \infty} \frac{1}{N^2} \mathbf{E}_{N,\beta} \left[\prod_{z \in [0, M/N - 1]^2} e^{\overline{G}^{k,u}(\phi, z)} \right] \le F(\beta, u) + u^{3+\varepsilon}.$$
(8.10)

To do this we need to combine two key results. The first allows to estimate the contribution of each cell to the expectation.

Proposition 8.2. We have for any $z \in [0, M/N - 1]^2$, almost surely

$$M^{-2} \log \mathbf{E}_{N,\beta} \left[e^{\overline{G}^{k,u}(\phi,z)} \mid \Upsilon^{\text{large}}(\phi), \phi \upharpoonright_{\Lambda_N \setminus \mathcal{B}_z} \right]$$

$$\leq \begin{cases} \left(F(\beta,u) + u^{3+\varepsilon} \right) & \text{if } \mathcal{B}_z \text{ is good,} \\ Cu^{14/5} & \text{if } \mathcal{B}_z \text{ is bad.} \end{cases} (8.11)$$

This result tells us that good cells give a contribution to the partition function which does not exceed the required bound, but provides only a rough bound for bad cells. To conclude, we need to show that the major contribution to the partition function comes from realization of ϕ with few bad cells. This is the objective our second result which controls the total length of large contours.

Lemma 8.3. Setting $\mathcal{L}^{\text{large}}(\phi) := \sum_{\gamma \in \Upsilon^{\text{large}}(\phi)} |\gamma|$, if $\beta > \beta_1$ we have

$$\mathbf{P}_{N,\beta} \left[\mathcal{L}^{\text{large}}(\phi) \ge N^2 u^2 \right] \le e^{-cN^2 u^2}. \tag{8.12}$$

In Section 8.2, we finish the proof of Proposition 8.1 by proving (8.10) using Proposition 8.2 and Lemma 8.3. These two results are proved respectively in Section 8.3 and 8.4.

8.2. **Proof of Proposition 8.1.** We prove first that Proposition 8.2 implies that

$$\log \mathbf{E}_{N,\beta} \left[\prod_{z \in [0,M/N-1]^2} e^{\overline{G}_n^{k,u}(\phi,z)} \mid \Upsilon^{\text{large}}(\phi) \right]$$

$$\leq M^2 \left(F(\beta,u) + u^{3+\varepsilon} \right) \mathcal{N}_{\text{good}}^N + CM^2 \mathcal{N}_{\text{bad}}^N u^{14/5}, \quad (8.13)$$

where $\mathcal{N}_{\text{good}}^N$ and $\mathcal{N}_{\text{bad}}^N$ denote the number of good and bad cells in Λ_N . We notice that if z is fixed, $\overline{G}^{k,u}(\phi,y)$ is a function of $\phi \upharpoonright_{\Lambda_N \backslash \mathcal{B}_z}$ for all $y \neq z$. Thus we have

$$\mathbf{E}_{N,\beta} \left[\prod_{y \in \llbracket 0, M-1 \rrbracket^{2}} e^{\overline{G}^{k,u}(\phi,y)} \mid \Upsilon^{\text{large}}(\phi) \right]$$

$$= \mathbf{E}_{N,\beta} \left[\prod_{y \in \llbracket 0, M-1 \rrbracket^{2} \setminus \{z\}} e^{\overline{G}^{k,u}(\phi,y)} \mathbf{E}_{N,\beta} \left[e^{\overline{G}^{k,u}(\phi,z)} \mid \Upsilon^{\text{large}}(\phi), \phi \upharpoonright_{\Lambda_{N} \setminus \mathcal{B}_{z}} \right] \mid \Upsilon^{\text{large}}(\phi) \right]$$

$$\leq \mathbf{E}_{N,\beta} \left[\prod_{y \in \llbracket 0, M-1 \rrbracket^{2} \setminus \{z\}} e^{\overline{G}^{k,u}(\phi,y)} \mid \Upsilon^{\text{large}}(\phi) \right]$$

$$\times \exp\left(\left(F(\beta, u) + u^{3+\varepsilon} \right) \mathbf{1}_{\{\mathcal{B}_{z} \text{ is good }\}} + u^{14/5} \mathbf{1}_{\{\mathcal{B}_{z} \text{ is bad }\}} \right). \quad (8.14)$$

Equation (8.13) then follows by iterating the process.

The bound provided by (8.13) is of the right order if the proportion of bad cells is small. This observation leads us to make the following decomposition of the partition function:

$$\mathbf{E}_{N,\beta} \left[\prod_{z \in \llbracket 0, M/N - 1 \rrbracket^2} e^{\overline{G}_n^{k,u}(\phi,z)} \right] = \mathbf{E}_{N,\beta} \left[\prod_{z \in \llbracket 0, M/N - 1 \rrbracket^2} e^{\overline{G}_n^{k,u}(\phi,z)} \mathbf{1}_{\{\mathcal{L}^{\text{large}}(\phi) \ge N^2 u^2\}} \right]$$

$$+ \mathbf{E}_{N,\beta} \left[\prod_{z \in \llbracket 0, M/N - 1 \rrbracket^2} e^{\overline{G}_n^{k,u}(\phi,z)} \mathbf{1}_{\{\mathcal{L}^{\text{large}}(\phi) < N^2 u^2\}} \right]. \quad (8.15)$$

To estimate the first term (8.15), we consider the contribution of the worse case scenario where that all boxes are bad. Using Lemma 8.3, we obtain for u sufficiently small

$$\mathbf{E}_{N,\beta} \left[e^{G^{k,u}\phi^{-1}[n-k,\infty)} \mathbf{1}_{\{\mathcal{L}^{\text{large}}(\phi) \geq N^2 u^2\}} \right]$$

$$\leq e^{CN^2 u^{14/5}} \mathbf{P}_{N,\beta} \left[\mathcal{L}^{\text{large}}(\phi) \geq N^2 u^2 \right] \leq e^{N^2 (Cu^{14/5} - cu^2)} \leq 1. \quad (8.16)$$

The main contribution to the partition function is thus given by the second term in (8.15). We know that that the number of bad cells is at most equal to $2\mathcal{L}^{\text{large}}(\phi)$. Indeed we the size of the neighborhood $|\Delta_{\gamma}|$ is at most equal to $2|\gamma|$ and each cell contains at least one vertex in the neighborhood of a large contour. Hence we have

$$\{\mathcal{L}^{\text{large}}(\phi) < CN^2u^2\} \subset \{\mathcal{N}_{\text{bad}} \le 2CN^2u^2\}. \tag{8.17}$$

Using (8.13) we obtain that

$$\mathbf{E}_{N,\beta} \left[\prod_{z \in \llbracket 0, M/N - 1 \rrbracket^2} e^{\overline{G}_n^{k,u}(\phi,z)} \mid \mathcal{L}^{\text{large}}(\phi) < CN^2 u^2 \right]$$

$$\leq \exp\left(N^2 \left(F(\beta, u) + u^{3+\varepsilon} \right) + 2CM^2 N^2 u^2 \right) \leq e^{N^2 \left(F(\beta, u) + 2u^{3+\varepsilon} \right)}. \quad (8.18)$$

Together with (8.15) and (8.16) this concludes the proof of (8.10).

8.3. **Proof of Proposition 8.2.** The case of bad boxes is trivial as we just need to remark that from (8.6) we have

$$\overline{G}^{k,u}(\phi,z) \le M^2 g_1^k(u) \le CM^2 u^{14/5}.$$

Let us thus focus on good boxes. With our choice of parameter we have

$$|\overline{G}_n^{k,u}(\phi,z)| \le CM^2u^{14/5} \le C'u^{9/5}.$$

Hence from Taylor's formula we have

$$\mathbf{E}_{N,\beta} \left[e^{\overline{G}^{k,u}(\phi,z)} \mid \Upsilon^{\text{large}}(\phi), \phi \upharpoonright_{\Lambda_N \backslash \mathcal{B}_z} \right] \\
\leq \mathbf{E}_{N,\beta} \left[\overline{G}^{k,u}(\phi,z) \mid \Upsilon^{\text{large}}(\phi), \phi \upharpoonright_{\Lambda_N \backslash \mathcal{B}_z} \right] + \mathbf{E}_{N,\beta} \left[|\overline{G}^{k,u}(\phi,z)|^2 \mid \Upsilon^{\text{large}}(\phi), \phi \upharpoonright_{\Lambda_N \backslash \mathcal{B}_z} \right] \\
\leq \mathbf{E}_{N,\beta} \left[\overline{G}^{k,u}(\phi,z) \mid \Upsilon^{\text{large}}(\phi), \phi \upharpoonright_{\Lambda_N \backslash \mathcal{B}_z} \right] + CM^2 u^{23/5}. \quad (8.19)$$

The last term being smaller than $M^2u^{3+\varepsilon}$, to conclude we only need to show that

$$\mathbf{E}_{N,\beta} \left[\overline{G}^{k,u}(\phi, z) \mid \Upsilon^{\text{large}}(\phi), \phi \upharpoonright_{\Lambda_N \setminus \mathcal{B}_z} \right] \le M^2 \left(F(\beta, u) + u^{3+\varepsilon} \right). \tag{8.20}$$

The following result allows us to conclude.

Lemma 8.4. If \mathcal{B}_z is a good box, then for any $x \in \overline{\mathcal{B}}_z$ we have for any $r \in \mathbb{Z}$

$$\mathbf{E}_{N,\beta} \left[\mathcal{X}^r(x) \mid \Upsilon^{\text{large}}(\phi), \phi \upharpoonright_{\Lambda_N \setminus \mathcal{B}_z} \right] \le F(\beta, u) + u^{3+\varepsilon}. \tag{8.21}$$

We obtain (8.20) by applying (8.21) for r = n - k and summing over $x \in \overline{\mathcal{B}}_z$.

We prove the inequality (8.21) with a slightly stronger conditioning. We define

$$\Upsilon^{z}(\phi) := \Upsilon^{\text{large}}(\phi) \cup \{ (\gamma, n) \in \Upsilon(\phi) : \Xi_{\gamma} \cap (\Lambda_{N} \setminus \mathcal{B}_{z}) \neq \emptyset \}, \qquad (8.22)$$

(and $\widehat{\Upsilon}^z(\phi)$ the corresponding set of cylinders) and we prove

$$\mathbf{E}_{N,\beta} \left[\mathcal{X}^r(x) \mid \widehat{\Upsilon}^z(\phi) \right] \le F(\beta, u) + u^{3+\varepsilon}. \tag{8.23}$$

Note that the knowledge of $\widehat{\Upsilon}^z(\phi)$ is sufficient to reconstruct the field outside of $\Lambda_N \setminus \mathcal{B}_z$ (recall (4.5)), and thus (8.21) can indeed be obtained by integrating (8.23). To show that (8.23) holds (we do so at the end of the section) we need first to provide a description and some key properties for this conditioned measure.

If \mathcal{B}_z is good, then the contours of $\Upsilon^z(\phi)$ do not touch $\overline{\mathcal{B}}_z$. Indeed, by definition, these contours have diameter smaller than ℓ_u and we have

$$d(\overline{\mathcal{B}}_z, \mathcal{B}_z^{\complement}) = \sqrt{M} \ge \ell_u.$$

Hence we can consider

$$\Lambda_z := \left\{ \left[\left[\Gamma_{\text{connected}} : \overline{\mathcal{B}}_z \subset \Gamma \subset \left[\mathcal{B}_z \setminus \left(\cup_{\gamma \in \Upsilon^z(\phi)} \Xi_{\gamma} \right) \right] \right] \right\}.$$

the largest connected set of remaining in \mathcal{B}_z after substracting the interior of contours in $\Upsilon^z(\phi)$ (see Figure 4). If u is sufficiently small we have

$$d(\overline{\mathcal{B}}_z, \partial \Lambda_z) \ge \sqrt{M} - \ell \ge \sqrt{M}/2. \tag{8.24}$$

Using Lemma 4.2 and 4.3, we can describe the law of $\phi \upharpoonright_{\Lambda_z}$, conditioned to $\widehat{\Upsilon}^z(\phi)$:

(A) The boundary condition is given by

$$m = m_z := \sum_{(\gamma, n) \in \widehat{\Upsilon}^{\text{large}}(\phi)} \varphi_{(\gamma, n)}(x_z), \tag{8.25}$$

where x_z is an arbitrary point in \mathcal{B}_z (as the box is good, the r.h.s above is constant in $\overline{\mathcal{B}}_z$).

(B) The distribution of contours in the set Λ_z is the same as that described in Lemma 4.3, with the additional restriction that there are no large contours and that contours must be compatible with that in $\Upsilon^z(\phi)$. The latter condition can be expressed in a more direct manner. We define

$$U^{+} = U_{z}^{+} := \left(\bigcup_{\gamma \in \Upsilon_{-}^{z}(\phi)} \Delta_{\gamma}^{+}\right) \cap \Lambda_{z},$$

$$U^{-} = U_{z}^{-} := \left(\bigcup_{\gamma \in \Upsilon_{+}^{z}(\phi)} \Delta_{\gamma}^{+}\right) \cap \Lambda_{z},$$

$$(8.26)$$

where $\Upsilon^z_{\pm}(\phi)$ denote the sets of positive/negative contours in $\Upsilon^z(\phi)$. Note that U^+ and U^- are not necessarily disjoint. We must have

$$\forall x \in U^-, \ \phi(x) \ge m \quad \text{and} \quad \forall x \in U^-, \ \phi(x) \le m.$$
 (8.27)

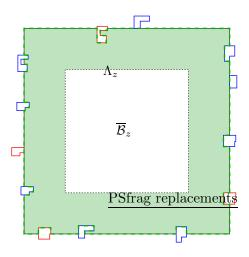


FIGURE 4. In a good cell \mathcal{B}_z we obtain the domain Λ_z (which is the union of the central white area \mathcal{B}_z and the shadowed area surrounding it) considering the the connected component containing $\overline{\mathcal{B}}_z$ after removing the interior of all contours which gross $\partial \mathcal{B}_z$. By the assumption that the box is good, these contours have diameter smaller than $|\log u|^2$ and thus cannot intersect the inner box $\overline{\mathcal{B}}_z$.

We we let $\mu = \mu_z$ denote (conditional) the distribution of $\phi \upharpoonright_{\Lambda_z}$ we have thus

$$\mu_z(\cdot) = \mathbf{P}_{\beta,\Lambda_z}^m \left[\cdot \mid \phi \upharpoonright_U^+ \ge m, \ \phi \upharpoonright_U^- \le m, \forall \gamma \in \Upsilon(\phi), \ \mathrm{Diam}(\gamma) \le \ell_u \right]. \tag{8.28}$$

To simplify the notation we set

$$\mathbf{P}_{U^+,U^-} := \mathbf{P}_{\beta,\Lambda_z}^m \left[\cdot \mid \phi \upharpoonright_U^+ \ge m, \phi \upharpoonright_U^- \le m \right]. \tag{8.29}$$

From now on, we set m=0 (this is no loss of generality since changing the value of m corresponds to changing the value of r for which we must prove (8.23)) and replace Λ_z by Λ , an arbitrary connected subset of \mathcal{B}_0 such that $d(\Lambda^{\complement}, \overline{\mathcal{B}}_0) \geq \sqrt{M}/2$. We also consider U^+ and U^- arbitrary subsets of $\partial \Lambda$.

We want to show that to estimate the expectation of $\mathcal{X}(x)$, we can replace μ_z by the infinite volume limit \mathbf{P}_{β} at the cost of a very small error term. We prove this in two steps. Firstly, we show that the restriction on large contour only produces a small error term.

Lemma 8.5. When $\beta > \beta_1$ There exists a constant c such that for all u sufficiently small

$$\mathbf{P}_{U^+,U^-}(\exists \gamma \in \Upsilon(\phi), \ \mathrm{Diam}(\gamma) > \ell_u) \le e^{-c|\log u|^2}.$$

As an immediate consequence for any event A

$$\left| \mathbf{P}_{U^+,U^-}(A) - \mathbf{P}_{U^+,U^-}(A \mid \forall \gamma \in \Upsilon(\phi), \operatorname{Diam}(\gamma) \le \ell_u) \right| \le e^{-c|\log u|^2}. \tag{8.30}$$

Secondly we show that \mathbf{P}_{U^+,U^-} can be replaced by \mathbf{P}_{β} also at the cost of a small error term. Consider the following small extension of the box $\overline{\mathcal{B}}_z$

$$\overline{\mathcal{B}}_z^{(2)} := \{ x \in \mathbb{Z}^2 : \exists y \in \overline{\mathcal{B}}_z, |y - x| \le 2 \}.$$

Lemma 8.6. When $\beta > \beta_1$, for any subset U^+ and U^- of $\partial \Lambda_z$. For any monotone event $A \in \sigma\left(\phi|_{\overline{\mathcal{B}}_z^{(2)}}\right)$ we have

$$|\mathbf{P}_{U^+U^-}(A) - \mathbf{P}_{\beta}(A)| \le e^{-cM^{1/2}}.$$
 (8.31)

The inequality is also valid for the intersection of two monotone events.

Proof of Lemma 8.5. Using the FKG-Harris inequality as in Lemma 4.3, we find that the distribution of contours for \mathbf{P}_{U^+,U^-} is dominated by $\mathbf{Q}_{\Lambda,\beta}$ (recall (4.8)). Using this a union bound we obtain

$$\mathbf{P}_{U^{+},U^{-}}[\exists \gamma \in \Upsilon(\phi), \ \operatorname{Diam}(\gamma) > \ell_{u}] \leq \mathbf{Q}_{\Lambda,\beta}[\exists \gamma \in \Upsilon(\phi), \ \operatorname{Diam}(\gamma) > \ell_{u}]$$

$$\leq \sum_{\{\gamma \in \Lambda_{z} : \operatorname{Diam}(\gamma) > \ell\}} e^{-\beta|\gamma|} \leq M^{2} e^{-2c\ell_{u}} \leq e^{-c|\log u|^{2}/2}, \quad (8.32)$$

where the penultimate inequality is a consequence of $\beta > \beta_1$ (recall (2.19)) provided that u is sufficiently small.

Proof of Lemma 8.6. The proof for monotone events is the same as that of [9, Equation (7.20)]. We include it for completeness. Without loss of generality we can assume that A is increasing. Using the inequality for monotone events we have

$$\mathbf{P}_{-}(A) \le \mathbf{P}_{U^{+}U^{-}}(A) \le \mathbf{P}_{+}(A) \tag{8.33}$$

where \mathbf{P}_{\pm} are obtained by considering the respective cases $(U^+, U^-) = (\partial \Lambda, \emptyset)$ and $(U^+, U^-) = (\emptyset, \partial \Lambda)$. Hence we only need to prove the result for those measures. We consider only \mathbf{P}_{-} , the proof for \mathbf{P}_{+} being obtained by symmetry.

Let us consider the set of contours of ϕ adjoining the boundary of Λ (note that under \mathbf{P}_{-} all these contours have to be negative ones)

$$\Upsilon^{\mathrm{ext}}(\phi) := \{ \gamma \in \Upsilon(\phi) : d(\Xi_{\gamma}, \partial \Lambda) = 1 \}.$$

and set

$$\Lambda'(\phi) := \Lambda \setminus \left(\left(\cup_{\gamma \in \Upsilon^{\mathrm{ext}}(\phi)} \Xi_{\gamma} \right) \cup \partial^{-} \Lambda \right).$$

where $\partial^- \Lambda := \{x \in \Lambda : \exists y \in \Lambda^{\complement}, y \sim x\}$ denotes the internal boundary. Now, we observe that restricted to $\Lambda'(\phi)$, the distribution of ϕ in Λ' dominates $\mathbf{P}_{\Lambda',\beta}$. Indeed the field is conditioned to be non-negative in the neighborhood of $(\Xi_{\gamma})_{\gamma \in \Upsilon^{\text{ext}}}$.

Let us consider the event

$$E := \left\{ \left[\frac{3\sqrt{M}}{4}, M - \frac{3\sqrt{M}}{4} \right] \subset \Lambda' \right\}.$$

Because the occurrence of E^{\complement} implies the existence of a contour of size larger than $\sqrt{M}/4$, we have similarly to (8.32)

$$\mathbf{P}_{-}^{m}(E) \ge 1 - e^{-cM^{1/2}}. (8.34)$$

Now conditioning on E occurs, using the stochastic domination mentioned above we have

$$\mathbf{P}_{-}(A \mid E) \le \mathbf{E}_{m}^{-} \left[\mathbf{P}_{\Lambda',\beta}(A) \mid E \right] \le e^{-cM^{1/2}} + \mathbf{P}_{\beta}(A).$$
 (8.35)

where the last inequality uses the exponential decay (2.7). To obtain the corresponding lower bound we also stochastic domination and (2.7). We have

$$\mathbf{P}_{-}(A) \ge \mathbf{P}_{\Lambda,\beta}(A) \le e^{-cM^{1/2}} + \mathbf{P}_{\beta}(A).$$
 (8.36)

Now we consider $C = A \cap B$ where A is increasing and B is decreasing (the other cases are trivial). We have

$$|\mathbf{P}_{U^{+},U^{-}}(C) - \mathbf{P}_{\beta}(C)|$$

$$= |\mathbf{P}_{U^{+},U^{-}}(A) - \mathbf{P}_{\beta}(A) - \mathbf{P}_{U^{+},U^{-}}(B^{\complement} \cap A) + \mathbf{P}_{\beta}(B^{\complement} \cap A)|$$

$$\leq |\mathbf{P}_{U^{+},U^{-}}(A) - \mathbf{P}_{\beta}(A)| + |\mathbf{P}_{U^{+},U^{-}}(B^{\complement} \cap A) - \mathbf{P}_{\beta}(B^{\complement} \cap A)| \leq 2e^{-cM^{1/2}}, \quad (8.37)$$

and we can conclude by changing the value of c.

Proof of Lemma 8.4. Recall that we need to prove (8.23). First we remark that using Lemma 8.5 and 8.6, we can, at the cost of a small error term replace $\mathbf{E}_{N,\beta}[\cdot \mid \widehat{\Upsilon}^z(\phi)]$ by the infinite volume measure \mathbf{E}_{β} (recalling (8.25) we need to change r by r-m).

Indeed as $q(\phi, x, r)$ is an increasing function of ϕ , $\{q(\phi, x, r) \geq 3\}$ is an increasing event. The two other events we have to deal with can be written as intersection of two monotone events as $\{q(\phi, x, r) = i\} = \{q(\phi, x, r) \geq i\} \cap \{q(\phi, x, r) \leq i\}$. To apply Lemma 8.6 we also use the fact that all these events can be determined by looking at the field in the box $\overline{\mathcal{B}}_z^{(2)}$. We are reduced thus to prove

$$\mathbf{E}_{\beta}\left[\mathcal{X}^{r}(x)\right] \le F(\beta, u) + u^{3+\varepsilon}. \tag{8.38}$$

We start with the case $r \leq \sqrt{k}$. In that case we have

$$\mathbf{E}_{\beta}\left[\mathcal{X}^{r}(x)\right] \geq J^{3k}\mathbf{P}_{\beta}\left[q(x,\phi,r) \geq 3\right]$$

$$\geq J^{3k}\mathbf{P}_{\beta}\left[q(x,\phi,\sqrt{k} \geq 3)\right] \geq cJ^{3k+4\sqrt{k}} \geq u^{27/10+\varepsilon}, \quad (8.39)$$

where the last inequality is valid for any $\varepsilon > 0$ provided that u is sufficiently small. Thus, from (8.6), considering $\varepsilon < 1/20$ and u small we have

$$\mathbf{E}_{\beta}\left[\mathcal{X}^{r}(x)\right] \leq g_{k}^{1}(u) - \widetilde{c}_{1}J^{3k}\mathbf{P}_{\beta}\left[q(x,\phi,\sqrt{k}\geq3]\right] \leq Cu^{14/5} - \widetilde{c}_{1}u^{27/10+\varepsilon} \leq 0. \tag{8.40}$$

This case being done with, we can assume r to be larger than \sqrt{k} . Using Proposition 4.5 and Taylor expansion on $g_1^k(u)$, $g_2^k(u)$ to estimate the various terms (we use our choice of k to determine which are the dominant terms), we obtain that

$$\mathbf{E}_{\beta}\left[\mathcal{X}^{r}(x)\right] \leq g_{1}^{k}(u)\mathbf{P}_{\beta}\left[q(x,\phi,r)\right] + g_{2}^{k}(u)\mathbf{P}_{\beta}\left[q(x,\phi,r) = 2\right] \\
\leq \left(J^{2k}u + Cu^{2}J^{2k}\right)\left(\alpha_{1}J^{2r} + CJ^{3r}\right) - \left(\frac{J^{3} - J^{4}}{1 - J^{4}}J^{3k} - CJ^{3k}u\right)\left(2\alpha_{2}J^{3r} - CrJ^{4r}\right) \\
\leq \alpha_{1}J^{2(k+r)}u - \frac{2\alpha_{2}(J^{3} - J^{4})}{1 - J^{4}}J^{3(k+r)} + C\left(u^{2}J^{2(k+r)} + uJ^{2k+3r} + rJ^{3k+4r}\right). \quad (8.41)$$

Now note that the right-hand side is negative if $k+r \leq \frac{|\log u|}{2\beta} - K$ for a fixed K sufficiently large (it is just sufficient to compare the two first terms as the others being negligible).

Now for larger values of r, the last term is smaller than $u^{3+\varepsilon}$. We conclude by observing that by definition

$$\alpha_1 J^{2(k+r)} u - \frac{2\alpha_2 (J^3 - J^4)}{1 - J^4} J^{3(k+r)} \le F(\beta, h).$$

8.4. **Proof of Lemma 8.3.** For $\lambda > 0$, $e^{\lambda \mathcal{L}_u}$ is an increasing function of the set of contours. Thus we have by Lemma 4.3

$$\mathbf{E}_{N,\beta} \left[e^{\lambda \mathcal{L}_u} \right] \le \mathbf{Q}_{\Lambda_N,\beta} \left[e^{\lambda \mathcal{L}_u} \right] = \prod_{\substack{(\gamma,\varepsilon) \in \mathcal{C}_{\Lambda_N} \\ |\gamma| \ge (\log u)^2}} \left(1 + e^{-\beta|\gamma|} \left(e^{\lambda|\gamma|} - 1 \right) \right). \tag{8.42}$$

Now we remark that as all factors of the products are larger than one. Hence we have we thus have

$$\prod_{\substack{(\gamma,\varepsilon)\in\mathcal{C}_{\Lambda_N}\\|\gamma|\geq(\log u)^2}}\cdots\leq\left(\prod_{x\in\Lambda_N}\prod_{\{\gamma:|\gamma|\geq(\log u)^2\text{ and }x\in\Xi_\gamma\}}\dots\right)^2,$$
(8.43)

where the square is present because of the two possibilities for the sign ε . As a consequence we obtain

$$\mathbf{E}_{N,\beta} \left[e^{\lambda \mathcal{L}_u} \right] \le \left(\prod_{\{ \gamma : |\gamma| \ge (\log u)^2 \text{ and } \mathbf{0} \in \Xi_{\gamma} \}} 1 + e^{(\lambda - \beta)|\gamma|} \right)^{2N^2}, \tag{8.44}$$

which yields in turn

$$\frac{1}{N^2} \log \mathbf{E}_{N,\beta} \left[e^{\lambda \mathcal{L}_u} \right] \le 2 \sum_{\{\gamma : |\gamma| \ge (\log u)^2 \text{ and } \mathbf{0} \in \Xi_{\gamma}\}} e^{(\lambda - \beta)|\gamma|}. \tag{8.45}$$

If $\beta > \beta_1$ (recall (2.19)) then choosing $\lambda_\beta = \frac{\beta - \beta_1}{2}$ the right-hand side is smaller than $e^{-\frac{(\beta - \beta_1)(\log u)^2}{4}}$ for small values of u. Using the usual large deviation computation, we can conclude that

$$\frac{1}{N^2}\log \mathbf{E}_{N,\beta} \left[\mathcal{L}_u \ge u^2 \right] \le -\lambda_\beta u^2 + e^{-\frac{(\beta - \beta_1)(\log u)^2}{4}} \le -\lambda_\beta u^2 / 2. \tag{8.46}$$

Acknowledgements: The author is grateful to Fabio Toninelli for enlightening suggestions. He also acknowledges the support of a productivity grant from CNPq and of a grant Jovem Cientista do Nosso Estado from FAPERJ.

APPENDIX A. ESTIMATING PEAK PROBABILITIES

A.1. **Proof of Proposition 4.4.** Let us start with the lower-bound part. Given $A \subset \Lambda$ we define Θ_A the bijection from Ω_{Λ} to itself which adds one to every coordinate in A, that is

$$\Theta_A(\phi) = \phi + \mathbf{1}_A$$

It is easy to check that given x, y and z satisfying the assumption $x \sim y \sim z$ we have

$$\mathcal{H}_{\Lambda}(\Theta_{\{x\}}(\phi)) \leq \mathcal{H}_{\Lambda}(\phi) + 4, \quad \mathcal{H}_{\Lambda}(\Theta_{\{x,y\}}(\phi)) \leq \mathcal{H}_{\Lambda}(\phi) + 6$$
and
$$\mathcal{H}_{\Lambda}(\Theta_{\{x,y,z\}}(\phi)) \leq \mathcal{H}_{\Lambda}(\phi) + 8. \quad (A.1)$$

As $\Theta^n_{\{x\}}$ maps $\{\phi(x) \geq 0\}$ to $\{\phi(x) \geq n\}$, using the above we have

$$\mathbf{P}_{\Lambda,\beta}[\phi(x) \ge n] = \frac{1}{\mathcal{Z}_{\Lambda,\beta}} \sum_{\{\phi \in \Omega_{\Lambda} : \phi(x) \ge 0\}} e^{-\beta \mathcal{H}_{\Lambda}(\Theta_{\{x\}}^{n}(\phi))}$$

$$\ge e^{-4n\beta} \frac{1}{\mathcal{Z}_{\Lambda,\beta}} \sum_{\{\phi \in \Omega_{\Lambda} : \phi(x) > 0\}} e^{-\beta \mathcal{H}_{\Lambda}(\phi)} = e^{-4n\beta} \mathbf{P}_{\Lambda,\beta}[\phi(x) \ge 0]. \quad (A.2)$$

Then as $\mathbf{P}_{\Lambda,\beta}[\phi(x) \geq 0] + \mathbf{P}_{\Lambda,\beta}[\phi(x) \leq 0] \geq 1$ we conclude by symmetry that

$$\mathbf{P}_{\Lambda,\beta}[\phi(x) \ge 0] \ge 1/2. \tag{A.3}$$

The same computation gives

$$\mathbf{P}_{\Lambda,\beta}[\min(\phi(x),\phi(y)) \ge n] \ge e^{-6n\beta} \mathbf{P}_{\Lambda,\beta}[\min(\phi(x),\phi(y)) \ge 0],$$

$$\mathbf{P}_{\Lambda,\beta}[\min(\phi(x),\phi(y),\phi(z)) \ge n] \ge e^{-8n\beta} \mathbf{P}_{\Lambda,\beta}[\min(\phi(x),\phi(y),\phi(z)) \ge 0].$$
(A.4)

We conclude observing that by (A.3) and the FKG inequality (4.1) we have

$$\mathbf{P}_{\Lambda,\beta}[\min(\phi(x),\phi(y)) \ge 0] \ge \frac{1}{4} \quad \text{and} \quad \mathbf{P}_{\Lambda,\beta}[\min(\phi(x),\phi(y),\phi(z)) \ge 0] \ge \frac{1}{8}. \tag{A.5}$$

Concerning the upper bound, we choose to treat in detail only the cases of $\{x, y, z\}$ which is the more delicate. If all $\phi(x)$, $\phi(y)$ and $\phi(z)$ are larger than n, then there exists a sequence of contour $\gamma_1, \ldots, \gamma_k$ satisfying (with strict inclusion)

$$\{x,y,z\}\subset\Xi_{\gamma_1}\subset\cdots\subset\Xi_{\gamma_k}$$

and m_1, \ldots, m_k satisfying $\sum_{i=1}^k m_k = n$ such that for all $i \in [1, k]$, $(\gamma_i, +) \in \Upsilon(\phi)$ and has intensity larger than m_i . From Lemma 4.2 and 4.3 we have

$$\mathbf{P}_{\Lambda,\beta}[\forall i \in [1,k], \ (\gamma_i,+) \in \Upsilon(\phi) \text{ and has intensity larger than } m_i] \leq \prod_{i=1}^k e^{-m_i\beta|\gamma_i|}.$$
 (A.6)

Using union bound, we have thus (we write γ for Ξ_{γ} below to make the notation lighter)

$$\mathbf{P}_{\Lambda,\beta}[\min(\phi(x),\phi(y),\phi(z)) \geq n]$$

$$\leq \sum_{k=1}^{n} \sum_{\{(m_i)_{i=1}^k : \sum_{i=1}^k m_i = n\}} \sum_{\{x,y,z\} \subset \gamma_1 \subset \cdots \subset \gamma_k} e^{-\sum_{i=1}^k m_i \beta |\gamma_i|}. \quad (A.7)$$

Note that we have $|\gamma_1|, |\gamma_2| \ge 8$ and as the other contours contain at least 5 vertices $|\gamma_i| \ge 10$ for $i \ge 3$. Hence

$$\sum_{i=1}^{k} m_i |\gamma_i| = \sum_{i=1}^{k} |\gamma_i| + \sum_{i=1}^{2} 8(m_i - 1) + \sum_{i=3}^{k} 10(m_i - 1)$$

$$\geq \sum_{i=1}^{k} |\gamma_i| + 10(n - k) - 2(m_1 + m_2). \quad (A.8)$$

Using (2.18) there exists K such that

$$\sum_{\{\gamma : |\Xi_{\gamma}| \ge K\}} e^{-\beta|\gamma|} \le e^{-10\gamma}. \tag{A.9}$$

Replacing the condition $\{x, y, z\} \subset \gamma_1 \subset \cdots \subset \gamma_k$ by the less restrictive one $|\Xi_{\gamma_i}| \geq K$ if $i \geq K - 2$, we obtain combining (A.7) and (A.8) (for a constant C depending on K and β)

 $\mathbf{P}_{\Lambda,\beta}[\min(\phi(x),\phi(y),\phi(z)) \ge n]$

$$\leq \sum_{k=1}^{n} \left(\sum_{\{\gamma : \{x,y,z\} \subset \Xi_{\gamma}\}} e^{-|\beta\gamma|} \right)^{\max(k,K-2)} \left(\sum_{\{\gamma : |\Xi_{\gamma}| \geq K\}} e^{-\beta|\gamma|} \right)^{(k-(K-2))_{+}} \\
\sum_{\{(m_{i})_{i=1}^{k} : \sum_{i=1}^{k} m_{i} = n\}} e^{-\beta(10(n-k)-2(m_{1}+m_{2}))} \\
\leq C \sum_{k=1}^{n} \sum_{\{(m_{i})_{i=1}^{k} : \sum_{i=1}^{k} m_{i} = n\}} e^{-\beta(10n-2(m_{1}+m_{2}))}, \quad (A.10)$$

with the convention that $m_2 = 0$ when k = 1. Now to estimate the last sum, we notice that for $k \geq 2$, given $m_1 + m_2 = q$ there are 2^{n-m-q} ways to choose k and (m_3, \ldots, m_k) , and q-1 ways to choose (m_1, m_2) . Considering also the case k = 1, as (2.18) implies that $e^{\beta} > 2$, we obtain that

 $\mathbf{P}_{\Lambda,\beta}[\min(\phi(x),\phi(y),\phi(z)) \ge n]$

$$\leq Ce^{-8\beta n} \left(1 + \sum_{q=2}^{n} (m-1)2^{n-q} e^{-2\beta(n-q)} \right) \leq Ce^{-8\beta m} m.$$
(A.11)

The proof for $\{x,y\}$ and $\{x\}$ follow the same scheme, except that in those case we have only one contour of minimal length: $|\gamma_1| \ge 6$ and $|\gamma_2| \ge 8$ in the first case and $|\gamma_1| \ge 4$ and $|\gamma_2| \ge 6$ in the second one.

A.2. **Proof of Proposition 4.5.** We can restrict to proving only the second line in (4.11) since the proof of the first line follows the same ideas and is simpler. Set

$$\mathcal{A}_n := \{ \min (\phi(x), \phi(y)) \ge n \}$$

Note that we have

$$\left|\mathbf{P}_{\Lambda,\beta}\left(\mathcal{A}_{n}\right) - \alpha_{2}J^{3n}\right| \leq \left|\mathbf{P}_{\Lambda,\beta}(\mathcal{A}_{n}) - \mathbf{P}_{\beta}(\mathcal{A}_{n})\right| + \left|\mathbf{P}_{\beta}(\mathcal{A}_{n}) - \alpha_{2}J^{3n}\right|.$$
 (A.12)

From (2.7), the first term is known to decay exponentially with $d(x, \partial \Lambda)$. Hence we only need to control the second term. Using (A.1), we obtain similarly to (A.2)

$$\mathbf{P}_{\Lambda,\beta} \left[\mathcal{A}_{n+1} \right] = \mathbf{P}_{\Lambda,\beta} \left[\Theta_{\{x,y\}} (\mathcal{A}_n) \right] \ge e^{-6\beta} \mathbf{P}_{\Lambda,\beta} \left[\mathcal{A}_n \right]. \tag{A.13}$$

Passing to the limit when $\Lambda \to \infty$ we obtain that $e^{6\beta n} \mathbf{P}_{\beta} [\mathcal{A}_n]$. According to Proposition (4.4) (recall that the bounds are uniform in Λ) it is also bounded and thus the limit α_2 is well defined and for every n we have

$$e^{6\beta n}\mathbf{P}_{\beta}\left[\mathcal{A}_{n}\right] \leq \alpha_{2}.$$
 (A.14)

Let us now prove the lower bound. Note that (A.1) is an equality on the event

$$\mathcal{B}_n := \{ \forall z \in \partial \{x, y\}, \ \phi(z) \le n \}.$$

Let us define in the same manner $\mathcal{B}_{<}$. Using this information we have

$$\mathbf{P}_{\beta}\left[\mathcal{A}_{n}\right] \ge \mathbf{P}_{\beta}\left[\mathcal{A}_{n} \cap \mathcal{B}_{n}\right] = e^{6\beta}\mathbf{P}_{\beta}\left[\mathcal{A}_{n+1} \cap \mathcal{B}_{n}\right] \ge e^{6\beta}\mathbf{P}_{\beta}\left[\mathcal{A}_{n+1}\right] - CnJ^{4n}. \tag{A.15}$$

where to obtain the last inequality we used Proposition 4.4 and a union bound in the following manner

$$\mathbf{P}_{\beta} \left[\mathcal{A}_{n+1} \cap \mathcal{B}_{n}^{\complement} \right] \leq \mathbf{P}_{\beta} \left[\bigcup_{z \in \partial\{x,y\}} \min(\phi(x), \phi(y), \phi(z)) \geq n \right] \leq CnJ^{4n}. \tag{A.16}$$

Iterating (A.15) we obtain

$$\mathbf{P}_{\beta}\left[\mathcal{A}_{n}\right] \geq \lim_{k \to \infty} e^{6\beta k} \left[\mathcal{A}_{n+k}\right] - C \sum_{m=n}^{\infty} m J^{4m} \geq e^{-6\beta n} \alpha_{2} - C' n J^{4n}. \tag{A.17}$$

Now let us show how (4.12) can be deduced from (4.11). By (A.12) we can restrict to the infinite volume case. We perform the full proof only in the more delicate case $\{q(\phi, x, n) = 2\}$ the other being only easier. Setting

$$\mathcal{A}_n(A) := \{ \forall x \in A, \phi(x) \ge n \}$$

We have

$$\{q(\phi, x, n) = 2\} \supset \left(\bigcup_{y \sim x} \mathcal{A}_n\{x, y\}\right) \setminus \left(\bigcup_{\{(y, z) : \{x, y, z\} \text{ is connected}\}} \mathcal{A}_n\{x, y, z\}\right). \tag{A.18}$$

A simple union bound and (A.14) gives

$$\mathbf{P}_{\beta}(q(\phi, x, n) = 2) \le \mathbf{P}_{\beta}\left(\bigcup_{y \sim x} \mathcal{A}_n\{x, y\}\right) \le 4\alpha_2 e^{-6\beta n}.$$
 (A.19)

On the other hand, by inclusion exclusion and (4.11), we have

$$\mathbf{P}_{\beta} \left(\bigcup_{y \sim x} \mathcal{A}_n \{x, y\} \right) \ge \sum_{y \sim x} \mathbf{P}_{\beta} \left(\mathcal{A}_n \{x, y\} \right) - \sum_{\substack{y_1, y_2 \sim x \\ y_1 \neq y_2}} \mathbf{P}_{\beta} \left(\mathcal{A}_n \{x, y_1, y_2\} \right)$$

$$\ge 4\alpha_2 e^{-6\beta n} - Cne^{-8\beta n}. \quad (A.20)$$

Finally also by (4.11) the probability of the event subtracted event on the l.h.s

$$\mathbf{P}_{\beta} \left(\bigcup_{\{(y,z) : \{x,y,z\} \text{ is connected}\}} \mathcal{A}_n\{x,y,z\} \right) \le Cne^{-8\beta n}, \tag{A.21}$$

which allows to conclude.

References

- [1] D. B. Abraham, Solvable model with a roughening transition for a planar Ising ferromagnet, Phys. Rev. Lett. 44 (1980) 1165-1168.
- [2] S. Alexander, F. Dunlop, and S. Miracle-Solé. Layering in the Ising model. J. Stat. Phys. 141 (2010) 217-241.
- K.S. Alexander, F. Dunlop and S. Miracle-Solé, Layering and Wetting Transitions for an SOS Interface J. Stat. Phys. 142 (2011) 524-576.
- [4] A.G. Basuev, Ising model in half-space: a series of phase transitions in low magnetic fields, Theor. Math. Phys. 153 (2007) 1539-1574.

- [5] E. Bolthausen, J.-D. Deuschel and O. Zeitouni, Absence of a wetting transition for a pinned harmonic crystal in dimensions three and larger, J. Math. Phys. 41 (2000), 1211-1223.
- [6] R. Brandenberger and C.E. Wayne, Decay of correlations in surface models, J. Stat. Phys. 27 (1982) 425-440.
- [7] J. Bricmont, J.-R. Fontaine and J.L. Lebowitz Surface tension, percolation and roughening. J. Stat. Phys. 29 (1982) 193-203.
- [8] P. Caputo, E. Lubetzky, F. Martinelli, A. Sly and F. L. Toninelli, Dynamics of (2 + 1)-dimensional SOS surfaces above a wall: Slow mixing induced by entropic repulsion, The Annals of Probability 42 (2014) 151-1589.
- [9] P. Caputo, E. Lubetzky, F. Martinelli, A. Sly and F. L. Toninelli, Scaling limit and cube-root fluctuations in SOS surfaces above a wall, J. Eur. Math. Soc. 18 (2016) 931-995.
- [10] P. Caputo, F. Martinelli and F. L. Toninelli, On the probability of staying above a wall for the (2+1)-dimensional SOS model at low temperature, Prob. Theory Rel. Fields **163** (2015) 803-831.
- [11] P. Caputo and Y. Velenik, A note on wetting transition for gradient field, Stoch. Proc. Appl. 87 (2000), 107-113.
- [12] J. T. Chalker. The pinning of an interface by a planar defect, J. Phys. A 15 (1982) 481485.
- [13] R. L. Dobrushin, Gibbs states describing a coexistence of phases for the three-dimensional Ising Model, Theory Probab. Appl. 17 (1972) 582600.
- [14] M. E. Fisher, Walks, walls, wetting, and melting, J. Statist. Phys. 34 (1984), 667-729.
- [15] S. Friedli and Y. Velenik, Statistical Mechanics of Lattice Systems: a Concrete Mathematical Introduction Book in project available at http://www.unige.ch/math/folks/velenik/smbook
- [16] J. Fröhlich and C.-E. Pfister, Semi-infinite Ising model. II. The wetting and layering transitions, Comm. Math. Phys. 112 (1987) 5174.
- [17] J. Fröhlich and T. Spencer. The Kosterlitz-Thouless transition in two-dimensional abelian spin systems and the Coulomb gas Comm. Math. Phys. 81 (1981) 527-602.
- [18] G. Giacomin, Random polymer models, Imperial College Press, World Scientific (2007).
- [19] G. Giacomin, H. Lacoin Disorder and wetting transition: the pinned harmonic crystal in dimension three or larger (preprint) arXiv:1607.03859.
- [20] R. Holley Remarks on the FKG Inequalities, Commun. math. Phys. 36 (1974) 227-231 (math-ph).
- [21] D. Ioffe and Y. Velenik, Low-temperature interfaces: Prewetting, layering, faceting and Ferrari-Spohn diffusions, preprint (2016) arXiv:1611.00658 [math.PR].
- [22] R. Kotecký and D. Preiss, Cluster expansion for abstract polymer models Comm. Math. Phys. 103 491-498.
- [23] R. Peierls, On Isings model of ferromagnetism Proc. Cambridge Phil. Soc. 32 (1936) 477-181.

IMPA, Institudo de Matemática Pura e Aplicada, Estrada Dona Castorina 110 Rio de Janeiro, CEP-22460-320, Brasil.