# The Distribution of Knots in the Petaluma Model

Chaim Even-Zohar \* Joel Hass † Nati Linial ‡ Tahl Nowik § ¶

April 27, 2019

#### Abstract

The representation of knots by petal diagrams (Adams et al. 2012) naturally defines a sequence of distributions on the set of knots. In this article we establish some basic properties of this randomized knot model. We prove that in the random n-petal model the probability of every specific knot decays to zero as n, the number of petals, grows. In addition we improve the bounds relating the crossing number and the petal number of a knot. This implies that the n-petal model represents at least exponentially many distinct knots.


MSC 57M25, 60B05

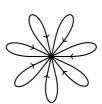
#### 1 Introduction

The study of random knots and links emerges from various perspectives, both theoretical and applied. See [Eve] for a survey of randomized knot models in the literature. We here pursue the study of the Petaluma model, based on petal diagrams [ACD<sup>+</sup>15]. This model has the advantage of being based on one random permutation, and it seems related to knotting phenomena arising in biology and elsewhere. In a previous work [EHLN16, Eve16] we investigated the distribution of finite type invariants in the Petaluma model. Here we return to more fundamental questions about this model, such as how many knots can appear and with what probabilities.

Consider a petal diagram with an odd number 2n+1 of petals, as in Figure 1. Each assignment of 2n+1 heights to the 2n+1 straight arcs above the multi-crossing point determines a knot. Indeed, the knot type is well-defined by the relative ordering of the heights, through a smooth curve in  $\mathbb{R}^3$  that projects to this diagram. The random variable  $K_{2n+1}$  is the knot type obtained from a uniformly random sequence of heights  $\pi \in S_{2n+1}$ . These heights  $\pi(1), \pi(2), \ldots$  correspond to the straight arcs in the order they occur as one travels along the diagram.










Figure 1: Petal diagrams with 3, 5, 7 and 9 petals.

For example,  $K_3$  is the *unknot* with probability 1, while  $K_5$  yields a *trefoil* knot with probability 1/12. This is obtained by the permutation  $\pi = (1,3,5,2,4) \in S_5$  and by its rotations and reflections. The permutation  $(1,5,3,7,2,4,6) \in S_7$  yields the *figure eight* knot. Adams et al. give more examples, and prove that all knots appear in this model.

<sup>\*</sup>Department of Mathematics, University of California, Davis, California 95616. chaim@math.ucdavis.edu

<sup>&</sup>lt;sup>†</sup>Department of Mathematics, University of California, Davis, California 95616. hass@math.ucdavis.edu

<sup>&</sup>lt;sup>‡</sup>Department of Computer Science, Hebrew University, Jerusalem 91904, Israel. nati@cs.huji.ac.il

<sup>§</sup>Department of Mathematics, Bar-Ilan University, Ramat-Gan 5290002, Israel. tahl@math.biu.ac.il

 $<sup>\</sup>P$  This project was supported by BSF 2012188. The first author thanks ICERM and the Rothschild fellowship.

**Theorem 1** ([ACD<sup>+</sup>15]). For every knot K there exists an odd  $p \in \mathbb{N}$  such that K can be realized by a p-petal diagram with a permutation  $\pi \in S_p$ .

In fact, the knot K will then have a q-petal diagram for every odd  $q \ge p$ . This follows easily by inserting two consecutive heights to the permutation, without changing the knot type. The smallest such p is denoted p(K), the *petal number* of K.

The efficiency of this representation is studied by relating it to regular *knot diagrams*, which are planar projections that are one-to-one except for finitely many transverse double points. The *crossing number*, denoted c(K), is the least number of such *crossings* in any diagram of K.

**Example.** Adams et al. [ACD<sup>+</sup>15] precisely compute the petal number for two infinite families of knots.

- 1.  $T_n = the(n, n+1)$ -torus knot,  $p(T_n) = 2n+1$ ,  $c(T_n) = n^2 1$ .
- 2.  $S_n = the(2n-1)-twist\ knot,\ p(S_n) = 2n+1,\ c(S_n) = 2n-1.$

These explicit constructions are optimal for petal representations in the following sense.

**Theorem 2** ([ACD $^+$ 15, ACSF $^+$ 15]). For every non-trivial knot K,

$$c(K) \leq \left| \frac{p(K)}{2} \right|^2 - 1.$$

If K is alternating, then

$$c(K) \leq p(K) - 2.$$

Here we consider the opposite direction and give a quantitative bound on the worst case, which turns out to be only a constant factor away from the second example above.

**Theorem 3.** For every non-trivial knot K,

$$p(K) \le 2c(K) - 1.$$

Theorem 3 is proved in Section 2 via the analysis of an efficient algorithm that transforms a regular knot diagram into a petal diagram with a suitable permutation. This, in particular, yields a constructive proof of Theorem 1.

Theorem 3 shows that (2n-1)-petal diagrams represent at least as many knots as regular knot diagrams with n crossings. Some explicit constructions are known to generate  $\Omega(2.68^n)$  different n-crossing knots [Wel91]. Consequently,

Corollary 4. There are at least  $\Omega(2.68^n)$  distinct (2n-1)-petal knots.

A natural question that applies to any random model of knots, asks for the probability of generating the unknot. This goes back to the oldest models of random knots, by Delbruck [Del61] and by Frisch and Wasserman [FW61], that are based on certain types of polygonal paths in  $\mathbb{Z}^3$  and in  $\mathbb{R}^3$ . They conjectured that the resulting knot is non-trivial with high probability, i.e., the probability of the unknot decays to zero as the number of steps grows. This was positively settled in various models by finding small localized connected summands in the prime decomposition of the knot [SW88, Pip89, SSW92, DPS94, Dia95]. Similar reasoning worked for another model, based on random planar diagrams [Cha17]. However, we don't expect this behavior of the prime decomposition in the Petaluma model, and hence we have to use another knot invariant.

The Casson invariant  $c_2(K)$  is the coefficient of  $x^2$  in the Alexander-Conway polynomial  $C_K(x) = 1 + c_2 x^2 + \dots$  [Lic97]. It is also the unique second order invariant of knots, up to affine transformations [CDM12]. In the Petaluma model we showed  $E[c_2(K_{2n+1})^k] = \mu_k n^{2k} + O(n^{2k-1})$ , and obtained formulas for the normalized limiting moments  $\mu_k$  [EHLN16]. However, it is impossible to conclude that with high probability  $c_2$  does not vanish based solely on finitely many limiting moments [KN77]. Here we overcome this difficulty.

**Theorem 5.** For every  $n \in \mathbb{N}$  and  $v \in \mathbb{Z}$ ,

$$P[c_2(K_{2n+1}) = v] \le \frac{8}{n^{1/10}}.$$

Consequently, for every knot K,

$$P\left[K_{2n+1} = K\right] \xrightarrow{n \to \infty} 0,$$

and in particular,  $K_{2n+1}$  is knotted with high probability.

Theorem 5 is proved in Section 3. Our approach involves the analysis of the formulas for the Casson invariant and for the linking number, evaluated on random knots and links. As these invariants are given by summation over all crossings, we show that a small perturbation of the heights' ordering is likely to spread their distribution over many values, and deduce that they cannot be too concentrated.

In particular, we establish a similar bound,  $P[\operatorname{lk}(L_{2m,2n}) = v] \leq 6/\sqrt{\min(m,n)}$ , for the linking number of a random (2m,2n)-petal link. See Section 3 for precise definitions and statement.

Further discussion and open questions appear at the end of each section.

## 2 Petal Number and Crossing Number

We first give a simple proof of p(K) < 4c(K), and then improve it to p(K) < 2c(K) with a more technical argument.

Proof of p(K) < 4c(K). The proof refines the construction of petal diagrams by Adams et al. [ACD<sup>+</sup>15]. Basically, we preprocess the planar embedding of a minimal-crossing knot diagram, and then run their algorithm.

Consider a knot diagram with n crossings. Travel along the knot diagram starting from some base point B. Mark each crossing as ascending (A) or descending (D), depending on whether its lower or upper strand is visited first. See Figure 3A. Note that if all the vertices have the same type then K is the unknot.

This yields two finite sets of points in the plane which can be separated by a generic simple closed curve C. We assume that C passes through B, avoids all the crossing points of the diagram, and crosses it transversely finitely many times. It simplifies the construction to assume that the point at infinity lies on C, either by choosing it accordingly or by applying an isotopy of the diagram in  $S^2$ .

Let E be any edge of the knot diagram, viewed as a 4-regular plane graph. We claim that the separating curve C can be chosen so that it does not intersect E more than twice. Indeed, if they intersect three times, then the local operation shown in Figure 2 keeps A and D separated and C connected. Note that this is the only possible configuration of three adjacent intersection points on E, up to rotations and reflections. If one of them is the base point B then we can let the new curve C pass through it again. Repeating for all 2n edges as needed, C intersects the knot at  $\leq 4n$  points.

The rest of the construction is almost unchanged from [ACD<sup>+</sup>15], and we briefly repeat its main steps. The reader is referred to [ACD<sup>+</sup>15] for more details and illustrations.

- 1. Isotope the plane diagram so that C is the y-axis, ascending crossings have positive x-coordinate, and descending crossings have negative x-coordinate.
- 2. Further isotope the knot diagram so that for  $|x| \le 1$  it consists of an even number of horizontal segments, intersecting the y-axis.
- 3. Start at  $B = (0, y_0)$  and travel along the knot diagram. The point B and the other p intersection points  $(0, y_1), \ldots, (0, y_p)$  cut the knot into p + 1 arcs. Denote  $y_{p+1} = y_0$ .
- 4. Lift the diagram to  $\mathbb{R}^3$  so that above  $(0, y_k)$  it remains a straight segment z = kx for  $|x| \le 1$ , and the angle  $\arctan(z/x)$  is non-decreasing within each arc.
- 5. Instead of lifting B to  $(0, y_0, 0)$ , with two half segments to  $(1, y_0, 0)$  and  $(-1, y_{p+1}, -(p+1))$ , connect these two points directly by a straight line segment.

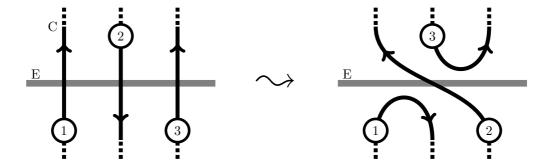


Figure 2: Reducing intersections. The cyclic ordering of parts of C is marked by 1,2,3.

Note that step 4 preserves the knot type thanks to the condition on the A and D crossings. Indeed, by the choice of line segments between arcs and lifting within them, z/x is increasing throughout our travel along the knot. Since x > 0 in each ascending point, the z-coordinate of the lifted curve rises between its two visits to such point. The case of decreasing points is similar.

It follows from the construction that the projection of the lifted knot along the y-direction to the xz-plane yields a single multi-crossing point at the origin. Moreover, the projected curve has (p-1)/2 petals contained in the first quadrant, (p-1)/2 petals in the third quadrant, and one fat petal encompassing the fourth quadrant. This is a petal diagram with p < 4n petals.

To summarize, the construction in the above proof underlies the following *petal algorithm*, cf. [ACSF<sup>+</sup>15], representing a knot by a petal diagram given a regular diagram.

- ▶ Travel along the diagram starting at some point B, and identify crossing types in  $\{A, D\}$ .
- $\blacktriangleright$  Choose a generic curve C, containing B, separating A's from D's.
- ▶ Travel along C and label with 1, ..., p all intersections with the diagram other than B.
- Travel again along the diagram and record the ordering of the labels as  $\pi \in S_p$ .

Remark. By the above argument, in the third and fourth steps one has to travel along the curve C starting from the point at infinity, and along the knot diagram starting from the base point B. However, as observed in [ACSF<sup>+</sup>15], the resulting knot type is preserved under rotations of  $\pi$  from both directions:  $K_p(\pi) = K_p(\pi \circ \rho) = K_p(\rho \circ \pi)$  where  $\rho(x) = (x+1) \mod p$ . It follows that these two starting points can be chosen arbitrarily.

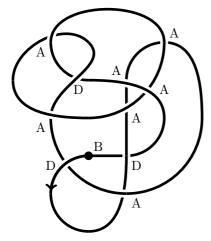
We have shown that there always exists such a C with at most 4n intersections. Now we improve the bound by choosing C even more efficiently.

Proof of p(K) < 2c(K). The upper bound is derived by better controlling the number  $\in \{0, 1, 2\}$  of intersection points on each edge. Since the curve C is separating, an edge between two vertices of type A and D contributes one point of intersection. We construct C more carefully, such that the edges that are disjoint from it can be at least as frequent as those with two intersection points.

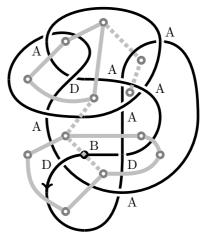
Consider a knot diagram of K with n crossings, not necessarily one that realizes the crossing number. As before, we view K as a 4-regular plane graph with a base point B on one edge, and vertices of type A or D, as in Figure 3A.

It is sufficient to prove p(K) < 2n for the case of 3-edge-connected diagrams, ones that remain connected whenever 2 edges are removed. Otherwise, find a 2-edge cut that disconnects the diagram. It follows that K is a connected sum  $K_1 \# K_2$  with diagrams of  $n_1$  and  $n_2$  crossings respectively, where  $n_1 + n_2 = n$ . By the sub-additivity of petal numbers [ACD+15, Theorem 2.4] and induction on n, we have  $p(K) < p(K_1) + p(K_2) < 2n_1 + 2n_2 = 2n$ . We note that if K is prime and given by a diagram with c(K) crossings then it is already 3-edge-connected.

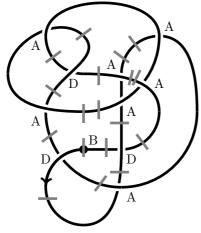
As usual, the vertices of the dual graph K' correspond to the faces of the diagram, and edges correspond to edges. K' is simple, without loops and multiple edges, since the knot diagram is



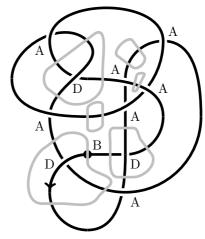
(A) Assigning A/D types to n = 10 crossings with respect to the base point B.



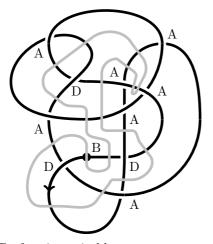
(B) The dual subgraph G with m = 5 [solid], an edge through B, extension to T [dashed].

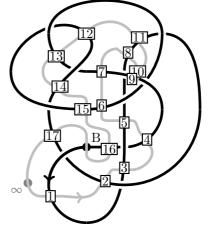


(C) Putting 18 line segments by  $G \cup T$ ,  $10 \cdot 1$  for  $A \cdot D$  edges,  $4 \cdot 2$  for  $A \cdot A / D \cdot D$ .



(D) Matching adjacent segment tips in each face yields a circle set.





(F) Labeling intersections by C yields  $\pi=1,3,5,8,11,2,17,14,12,15,6,13,7,9,10,4,16.$ 

Figure 3: Different stages of the construction in the proof of Theorem 3. Here  $K = 3_1 \# 4_1$ .

3-edge connected. It is also *bipartite* since the diagram is 4-regular and planar, so that its faces admit a checkerboard coloring.

We define a subgraph G of K', with the same set of vertices, whose edges are those that correspond to the A-D edges in the diagram. Denote by 2m the number of edges as this number must be even. Recall that we are assuming K is nontrivial, and so m > 0. Note also that there is an even number of A-D edges around each face of the knot diagram, hence the vertices of G have even degrees. G is planar, simple and bipartite since K' is. See Figure 3B for an example of such G.

Let H be a connected component of G with k>0 edges, which implies k>1 by the above. It is a corollary of Euler's formula that the number of vertices and edges in a connected simple bipartite plane graph satisfy the relation  $2v \ge e+4$ , since each face has at least four sides. Hence H has at least k/2+2 vertices, and a spanning tree with at least k/2+1 edges.

The union of spanning trees for all such H's yields a forest F in G with at least m+1 edges. By adding at most n-m edges of type A-A or D-D, we complete F to a spanning tree T of the whole (n+2)-vertex graph K'.

We now describe how to make sure that either G or T contains the edge that corresponds to the base point. If it is an A-D edge then we are fine as G contains it. If its two adjacent faces are in different connected components of G, then we can pick this edge when choosing T. Otherwise, we throw this edge into G even though its type is A-A or D-D, so that G has 2m+1 edges. Repeating the above computation with 2m+1 in place of 2m shows that in fact F has  $\geq m+2$  edges. Therefore at most n-m-1 further A-A or D-D edges were needed to construct T. See Figure 3B again for an example of this latter scenario.

In conclusion,  $G \cup T$  is connected and spans the dual graph K', with 2m edges of type A-D and at most n-m edges of type A-A or D-D.

We construct C so that it intersects the knot diagram exactly in the edges corresponding to  $G \cup T$ . We start by putting one small line segment across every A-D edge, and two small line segments across every A-A or D-D edge in  $G \cup T$ , as in Figure 3C. The total number of line segments is at most  $2m \cdot 1 + (n-m) \cdot 2 = 2n$ .

Since an even number of line segments emanate into each face, we can match their tips to each other without crossings, say by connecting adjacent ones. We have thus separated the A's from the D's by a set of disjoint embedded circles. See Figure 3D.

Different circles may be cut and reconnected together via the local moves  $\simeq \Leftrightarrow$  ) ( as long as they pass through a common face. Since the graph  $G \cup T$  connects all faces of the diagram, we can perform such moves until we end up with one long circle C, as in Figure 3E.

Since the curve C intersects each A-D edge once and each A-A or D-D edge twice, it separates the ascending and descending crossings. By construction, C intersects the knot at  $\leq 2n$  points, and visits both the base point and the point at infinity if specified. We apply to it the algorithm by Adams et al. as above. See Figure 3F.

Discussion. Several questions remain open.

- 1. How tight is Theorem 3? It is tight for c(K) = 3 or 4, but this is presently known in general only up to a factor of two, by Theorem 2.
- 2. As observed in Corollary 4 there are at least exponentially many distinct n-petal knots. Is this asymptotic estimate tight? We cannot, at present, rule out the possibility that the answer is, in fact,  $\exp(\Omega(n \log n))$ .
- 3. What is the typical crossing number of  $K_{2n+1}$  in the Petaluma model? By Theorems 2-3, the crossing number of a knot is between linear and quadratic in its petal number.

Experiments by the authors and by Adams and Kehne [AK16, Keh16] indicate that the hyperbolic volume of  $K_{2n+1}$  is typically of order  $n \log n$ , which yields a similar lower bound for the typical  $c(K_{2n+1})$ . See [DHO<sup>+</sup>14] for experiments on the hyperbolic volume and the number of crossings in a different model.

### 3 Petaluma Knots are Knotted

The proof of Theorem 5 relies on an analogous and easier statement concerning the linking number of 2-component links in the Petaluma model.

A random 2-component link  $L_{2m,2n}$  is obtained from a petal diagram as in Figure 4B, with 2m and 2n petals in the black and grey components respectively. A uniformly random permutation  $\pi \in S_{2m+2n}$  determines the height of the arcs above the center point.

Recall that the *linking number* of a 2-component link L can be defined in terms of a link diagram of L as the sum of crossing signs:  $lk(L) = \frac{1}{2} \left( \# \nearrow - \# \nearrow \right)$  where only crossings between the two components are counted. In our previous work we found the limiting distribution of the linking number in the Petaluma model [EHLN16].

The analogue of Theorem 5 for 2-component links is the following bound.

**Theorem 6.** For every  $m, n \in \mathbb{N}$  and  $v \in \mathbb{Z}$ ,

$$P\left[\operatorname{lk}\left(L_{2m,2n}\right) = v\right] \leq \frac{6}{\sqrt{\min(m,n)}}.$$

We shall use more than once in our proofs the following classical result by Erdős, known as the Littlewood–Offord problem.

**Theorem 7** ([Erd45]). Let  $a_1, \ldots, a_t \in \mathbb{R}$ . At most  $\binom{t}{\lfloor t/2 \rfloor}$  of the  $2^t$  sums  $\{\sum_{i \in I} a_i : I \subseteq \{1, \ldots, t\}\}$  are contained in any open interval of length  $\min_i |a_i|$ .

In the language of probability, if one of the  $2^t$  sums is sampled uniformly at random, then it is contained in such an interval with probability at most  $\binom{t}{|t/2|}/2^t \le 1/\sqrt{t}$ .

Proof of Theorem 6. Consider a random 2-component link  $L_{2m,2n}$ . Denote the 2m and 2n straight arcs at the center of the petal diagram by  $I = \{1, \ldots, 2m\}$  and  $J = \{2m+1, \ldots, 2m+2n\}$  respectively. As usual, let  $\pi \in S_{2m+2n}$  be the random heights of these arcs, and denote for brevity  $lk(\pi) = lk(L_{2m,2n}(\pi))$ . Perturb the petal diagram near the center point to obtain a regular link diagram.

By the crossing signs formula for the linking number,

$$lk(\pi) = \frac{1}{2} \left( \# \nwarrow - \# \nwarrow \right) = \frac{1}{2} \sum_{i \in I} \sum_{j \in J} (-1)^{i+j} \cdot \begin{cases} +1 & \pi(i) > \pi(j) \\ -1 & \pi(i) < \pi(j) \end{cases}$$

where the (i,j) term corresponds to the crossing of arc i from the first component and arc j from the second component. The sign of such a crossing depends on the heights  $\pi(i), \pi(j)$  of these two arcs, and also on their orientations as determined by the parity of i and j, see Figure 4B.

The proof of Theorem 6 goes by perturbing the permutation  $\pi$  with m+n swaps, which are transpositions of arcs with adjacent heights, such as  $\pi' = (1\ 2) \circ \pi$ . By the above formula, the effect of such swaps is  $\pm 1$  for a mixed pair of arcs, with one arc from each components, and 0 otherwise. The contributions of disjoint swaps are additive.

We proceed by the following procedure. We first pick  $\pi$  uniformly at random from all (2m+2n)! permutations. Then we obtain  $\pi'$  from  $\pi$  by swapping, via a random subset of  $\{(1\ 2), (3\ 4), \ldots\}$ , uniformly chosen from all  $2^{m+n}$  subsets. Note that  $\pi'$  still follows the uniform distribution.

Starting from  $lk(\pi)$ , each mixed pair contained in this random subset changes the linking number by  $\pm 1$ . Therefore, the probability that  $lk(\pi')$  attains a given value v is bounded by Theorem 7, in the easy special case where all  $a_i = \pm 1$ . If there are t mixed pairs in  $\pi$  then  $P[lk(\pi') = v \mid t] \leq 1/\sqrt{t}$ .

It is hence useful to derive a lower bound on t, the number of mixed pairs of arcs out of all m+n pairs under consideration. Lemma 8 below claims that the probability of having less than  $\min(m,n)/2$  mixed pairs is at most  $20/\min(m,n)$ .

Finally, we divide into two cases, according to whether or not  $t \ge \min(m, n)/2$ . Applying the union bound,

$$P[lk(\pi') = v] \le \frac{1}{\sqrt{\min(m,n)/2}} + \frac{20}{\min(m,n)} \le \frac{2+4}{\sqrt{\min(m,n)}}$$

where we use the observation that the proposition is trivially true for  $\sqrt{\min(m,n)} \le 5$ .

**Lemma 8.** Let I and J be two disjoint non-empty sets of cardinality 2m and 2n respectively. Let  $E = (e_1, \ldots, e_{m+n})$  be a random matching of  $I \cup J$ . Then the probability that less than  $\min(m, n)/2$  edges in the matching connect elements of I and J is at most  $20/\min(m, n)$ .

*Proof.* Denote by Z the count of edges that  $mix\ I$  and J, meaning that they connect an element of I with an element of J. Chebyshev's inequality for Z will be sufficient for our argument [Ros09]. We estimate the expectation and variance of Z. Denote  $Z = Z_1 + \cdots + Z_{m+n}$  where  $Z_i = 1$  if the edge  $e_i$  is mixed and 0 otherwise.

$$E[Z_i] = \frac{2m \cdot 2n}{\binom{2m+2n}{2}} \ge \frac{2mn}{(m+n)^2} \implies E[Z] \ge \frac{2mn}{m+n}$$

Note that we may assume  $m, n \ge 20$ , as otherwise the lemma clearly holds.

$$V[Z_i] = \frac{4mn}{\binom{2m+2n}{2}} - \left(\frac{4mn}{\binom{2m+2n}{2}}\right)^2 \le \frac{4mn}{2(m+n)^2 \left(1 - \frac{1}{2(m+n)}\right)} \le \frac{2mn}{(m+n)^2 \cdot \left(\frac{79}{80}\right)} \le \frac{3mn}{(m+n)^2}$$

In the covariance of  $Z_i$  and  $Z_j$  for  $i \neq j$  the terms of order  $m^2 n^2 / (m+n)^2$  cancel, and one can show by similar estimates

$$COV[Z_i, Z_j] = \frac{2\binom{2m}{2}\binom{2n}{2}}{3\binom{2m+2n}{4}} - \frac{(4mn)^2}{\binom{2m+2n}{2}^2} \le \frac{14m^2n^2}{(m+n)^5}$$

Therefore

$$V[Z] = \sum_{i=1}^{m+n} V[Z_i] + \sum_{i \neq j} COV[Z_i, Z_j] \le \frac{3mn}{m+n} + \frac{14m^2n^2}{(m+n)^3} \le \frac{10mn}{m+n}$$

By Chebyshev's inequality,

$$P\left[Z \le \frac{\min(m,n)}{2}\right] \le P\left[Z \le \frac{E[Z]}{2}\right] \le \frac{4V[Z]}{E[Z]^2} \le \frac{10(m+n)}{mn} \le \frac{20}{\min(m,n)}$$

as required.

The proof of Theorem 5 goes by random arc swaps as well, and makes use of the notion of smoothing. By properties of the Alexander–Conway polynomial, the effect of a crossing change on the Casson invariant is given by the linking number of the *smoothing* of that crossing, which is the 2-component link obtained from reconnecting the two strands. This can be summarized by the relation  $c_2(5) - c_2(5) = lk(5)$  where the rest of the diagram is the same.

Let  $\pi, \tau \in S_{2n+1}$  where  $\tau = (t \ t+1)$  is an adjacent transposition. Consider the smoothed link  $L(\pi, \tau)$  obtained from the knot  $K_{2n+1}(\pi)$  by reconnecting the two arcs at heights t and t+1. The following lemma shows that  $L(\pi, \tau)$  has a petal representation which is closely related to that of the given knot.

For such  $\pi$  and  $\tau$  we denote  $d = \lfloor |\pi^{-1}(t+1) - \pi^{-1}(t)|/2 \rfloor$ . In other words, d is half the distance between the locations of t and t+1 in  $\pi$ .

**Lemma 9.** For any  $\pi \in S_{2n+1}$  and a transposition  $\tau = (t \ t+1) \in S_{2n+1}$ , the smoothed link  $L(\pi,\tau)$  is given by  $L_{2m,2(n-m)}(\pi_t)$  for some  $\pi_t \in S_{2n}$  where m = d or n - d.

Moreover, if  $\pi$  is uniformly random, then the conditional distribution of the smoothed link given the value of m is the same as  $L_{2m,2(n-m)}(\sigma)$  for uniform  $\sigma \in S_{2n}$ .

*Proof.* Observe that knots and links given as petal diagrams are invariant under *vertical rotation*, e.g.  $K_{2n+1}(\pi) = K_{2n+1}(\rho \circ \pi)$  where  $\rho(i) = (i+1) \mod (2n+1)$ . Thus we may assume without loss of generality that t = 2n, so that the smoothing takes place between the two highest arcs in  $\mathbb{R}^3$ .

In the following argument, we make use of two familiar manipulations on petal diagrams, shown in Figure 4. First, we take outside the highest arc as in Figure 4A. Now, the arc that is at height 2n can be any of the other 2n arcs in the diagram. Mark by a dotted line the unique petal overlapping that arc in the top part of the petal projection, as in Figure 4B. One can verify that smoothing by  $\tau = (2n + 1)$  yields the 2-component petal diagram of  $L(\pi, \tau)$  shown in that figure.

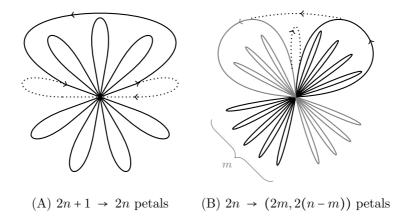


Figure 4: Manipulations of petal diagrams.

The two components have 2m and 2(n-m) petals, where m depends on which petal participates in the smoothing. This petal is determined by the distance between the locations of 2n and 2n+1 in the permutation  $\pi$ . Explicitly, m = d or n - d where  $d = \left| |\pi^{-1}(2n+1) - \pi^{-1}(2n)|/2 \right|$ .

For example, if the heights of the original knot are given by  $\pi = (2, 6, 10, 4, 9, \overline{1}, 3, 11, 8, 7, 5)$  and  $\tau = (10 \ 11)$ , then  $m = \lfloor |8 - 3|/2 \rfloor = 2$  and the two resulting components have height sequences (4, 9, 1, 3) and (8, 7, 5, 2, 6, 10), which concatenate into  $\pi_{10}$ .

Note that if the locations of 2n and 2n + 1 are adjacent in  $\pi$ , then d = 0 and the smoothing takes place within the big loop in Figure 4A. This edge case yields a two-component link with 2n and 0 petals, where the 0-petal component is a disjoint unknot.

Suppose that the locations of 2n and 2n + 1 in  $\pi$  are fixed, while the other entries of  $\pi$  are uniformly random among the (2n - 1)! possibilities. Then m is also determined, and so is the location of 2n in the permutation  $\pi_{2n}$  that describes the resulting (2m, 2(n-m))-petal 2-component link, but the other 2n - 1 entries of  $\pi_{2n}$  are uniformly random.

We claim that for such  $\pi$  the distribution of the smoothed link  $L_{2m,2(n-m)}(\pi_{2n})$  is the same as  $L_{2m,2(n-m)}(\sigma)$  where  $\sigma \in S_{2n}$  is uniform. Indeed, let  $\sigma(i) = (\pi_{2n}(i) + j) \mod 2n$ , where  $j \in \{1,2,\ldots,2n\}$  is uniformly random and independent of  $\pi$ . Such a rotation preserves the link type as mentioned above, but the resulting permutation becomes uniform in  $S_{2n}$ .

It follows that if  $\pi \in S_{2n+1}$  is uniformly random and we condition on the implied value of m, then the smoothed (2m, 2(n-m))-petal link is distributed exactly as in the Petaluma model.  $\square$ 

The following lemma explores the effect of swapping several pairs of adjacent arcs in a petal diagram on the Casson invariant. We successively apply the relation  $c_2(\%) - c_2(\%) = lk(\%)$ , and we have to account for the effect of previous swaps on each linking number.

**Lemma 10.** Let  $\pi' \in S_{2n+1}$  and let  $\pi'' = \tau_1 \circ \cdots \circ \tau_k \circ \pi'$ , where  $\tau_i = (t_i \ t_i + 1)$  are k disjoint swaps of consecutive numbers. Then

$$c_2(K_{2n+1}(\pi'')) - c_2(K_{2n+1}(\pi')) = \sum_{i=1}^k \varepsilon(\pi', \tau_i) \operatorname{lk}(L(\pi', \tau_i)) + \sum_{1 \le i < j \le k} \delta(\pi', \tau_i, \tau_j)$$

where  $\varepsilon(\pi', \tau_i) = \pm 1$  and  $|\delta(\pi', \tau_i, \tau_i)| \leq 1$ .

*Proof.* Since the variation of the Casson invariant with respect to a crossing change is the linking number of its smoothing,

$$c_2(K_{2n+1}(\tau_1 \circ \pi')) - c_2(K_{2n+1}(\pi')) = \pm lk(L(\pi', \tau_1))$$

where the sign is determined by the relative orientations of the swapped arcs. Observe that these linking numbers might depend on the swapping order, even though the swaps are disjoint.

$$lk(L(\tau_1 \circ \pi', \tau_2)) - lk(L(\pi', \tau_2)) \in \{-1, 0, 1\}.$$

Indeed, the effect of one crossing change on the linking number of a future smoothing is  $\pm 1$  or 0 depending on whether one or two branches of the smoothing occur at the crossing. Two successive swaps yield

$$c_2(K_{2n+1}(\tau_2 \circ \tau_1 \circ \pi')) - c_2(K_{2n+1}(\pi')) = \pm lk(L(\pi', \tau_1)) \pm lk(L(\pi', \tau_2)) + \delta(\pi', \tau_1, \tau_2)$$

and the general case of k swaps follows by iteration.

Lemma 10 will be applied in the proof of Theorem 5 with a random permutation and a random set of swaps. Similar to the linking number in Theorem 6, we will show that for almost all permutations, the Casson invariant avoids any particular value for almost all swap sets. In order to track the effect of potential swaps, the terms in the first sum of Lemma 10 will have to be larger than the second sum. The following lemma will supply us with many such potential swaps with large linking numbers.

**Lemma 11.** Let  $\pi \in S_{2n+1}$  be uniformly random, and let  $k \leq n/8$ . Then, the probability that  $|\operatorname{lk}(L(\pi,\tau))| < 2k^2$  for more than 7k of the following 8k swaps

$$\tau \in \{(1\ 2), (3\ 4), \dots, (16k-1\ 16k)\}$$

is at most  $3/k + 96k^2/\sqrt{n}$ .

Proof. Denote  $\tau_i = (2i-1 \ 2i)$  for  $i \in \{1, ..., 8k\}$ . By Lemma 9, the two components of  $L(\pi, \tau_i)$  have  $2m_i$  and  $2(n-m_i)$  petals, where either  $m_i$  or  $n-m_i$  is half the distance  $|\pi^{-1}(2i)-\pi^{-1}(2i-1)|$ . By Lemma 12 below, applied with N = 2n+1 and K = 8k, the probability that  $n/4 \le m_i \le 3n/4$  for less than 2k swaps is at most 3/k. We hence proceed assuming at least 2k balanced links, with the number of petals for each component bounded below by  $\min(m_i, n-m_i) \ge n/4$ .

For each balanced link, we apply Theorem 6 and conclude that the probability of  $lk(L(\pi, \tau_i))$  attaining any particular value is at most  $6/\sqrt{n/4} = 12/\sqrt{n}$ . Therefore, the probability of having a small link, with  $|lk(L(\pi, \tau_i))| < 2k^2$ , is at most  $48k^2/\sqrt{n}$ .

We need to show that with high enough probability no more than k of these 2k links are small. Note that these linking numbers might be strongly correlated. However, Markov's inequality [Ros09] guarantees that if each of 2k events occurs with probability at most p, then the probability that more than k of them occur is at most 2p. This implies that  $|\text{lk}(L(\pi, \tau_i))| < 2k^2$  for more than k of the 2k links with probability at most  $96k^2/\sqrt{n}$ .

The lemma follows by the union bound on having less than 2k balanced smoothed links and having more than k small links. In the complementary case, we have k swaps as desired.

**Lemma 12.** Let  $\pi \in S_N$  be uniformly random, and  $K \leq N/2$ . The following event holds with probability at most 24/K:

$$\#\left\{i \in \{1,\ldots,K\} : \frac{N}{4} \le |\pi^{-1}(2i) - \pi^{-1}(2i-1)| \le \frac{3N}{4}\right\} < \frac{K}{4}$$

*Proof.* Let Z be the quantity counted in the lemma. Again, we can use Chebyshev's inequality for Z. Denote  $Z = Z_1 + \cdots + Z_K$  where  $Z_i = 1$  if i is counted and 0 otherwise.

Note that the interval [N/4, 3N/4] contains between (N-1)/2 and (N+2)/2 integers, and includes  $|\pi^{-1}(2i) - \pi^{-1}(2i-1)|$  with probability at least half. Therefore  $E[Z_i] \ge 1/2$  so that  $E[Z] \ge K/2$ . Trivially  $V[Z_i] \le 1/4$ . By similar counting arguments we estimate for  $i \ne j$ ,

$$COV[Z_i, Z_j] \le \frac{(N+2)/2}{N-1} \cdot \frac{(N+2)/2}{N-3} - \left(\frac{1}{2}\right)^2 \le \frac{2.5}{N}$$

where we used the fact that for  $N \leq 48$  the lemma clearly holds. In conclusion,

$$V[Z] \le K \cdot \frac{1}{4} + K^2 \cdot \frac{2.5}{N} \le \frac{3K}{2}$$

and by Chebyshev's inequality,

$$P\left[Z \le \frac{K}{4}\right] \le P\left[Z \le \frac{E[Z]}{2}\right] \le \frac{4V[Z]}{E[Z]^2} \le \frac{24}{K}$$

as required.

Finally, we prove Theorem 5, establishing  $P[c_2 = v] \le 8/\sqrt[10]{n}$ . As mentioned above, the main idea of the proof is swapping certain entries of  $\pi \in S_{2n+1}$ , such that with high enough probability many of the potential swaps change  $c_2$  significantly. Performing a random subset of such swaps, we use the Littlewood–Offord bound on the probability that these changes add up to a value close to v. If they don't then we show that  $c_2 \neq v$  even after taking into account the error term coming from pairwise dependencies.

Proof of Theorem 5. Let  $\pi \in S_{2n+1}$  be uniformly random. Consider the 8k swaps  $(1\ 2), (3\ 4), (5\ 6), \ldots, (16k-1\ 16k)$  where  $k = \lceil \sqrt[5]{n}/8 \rceil$ . We modify  $\pi$  by a random subset of these swaps, uniformly picked from all  $2^{8k}$  subsets. Clearly, the resulting permutation, denoted  $\pi''$ , is still uniformly random.

To analyze this procedure, it is convenient to perform the swaps in a certain order. A swap  $\tau$  is called *big* if  $|\operatorname{lk}(L(\pi,\tau))| \geq 2k^2$ . We perform big swaps *after* the other ones. Lemma 11 shows that only with probability smaller than  $3/k + 96k^2/\sqrt{n}$  we wouldn't have at least k big swaps.

Denote by  $\pi'$  the intermediate permutation after the first 7k potential swaps for  $\pi$ , and before the last k potential big ones  $\tau_1, \ldots, \tau_k$  that will eventually yield  $\pi''$ . As we have made at most 7k crossing changes since we identified the big swaps,  $|\text{lk}(L(\pi', \tau_i))| \ge |\text{lk}(L(\pi, \tau_i))| - 7k$ . Assuming  $k \ge 7$ , this means  $|\text{lk}(L(\pi', \tau_i))| \ge k^2$  for all big swaps. Note that if k < 7 then  $8/\sqrt[10]{n}$  is larger than one, and the theorem is trivially true.

We apply Lemma 10 to the last k potential swaps, that yield  $\pi''$  from  $\pi'$ :

$$c_2(K_{2n+1}(\pi'')) = c_2(K_{2n+1}(\pi')) + \sum_{i=1}^k X_i \varepsilon(\pi', \tau_i) \operatorname{lk}(L(\pi', \tau_i)) + \sum_{1 \le i < j \le k} X_i X_j \delta(\pi', \tau_i, \tau_j)$$

where  $X_i = 1$  if the *i*-th big swap took place, and 0 otherwise. Here  $c_2(K_{2n+1}(\pi'))$  is some constant that doesn't depend on the *k* swaps. We then apply Theorem 7 to the first sum, with  $|a_i| \ge k^2$ . After adding this sum,  $c_2$  falls in any interval  $(v - k^2/2, v + k^2/2)$  with probability smaller than  $1/\sqrt{k}$ . The magnitude of the second sum is at most  $k(k-1)/2 < k^2/2$ . Hence v is still attained with probability at most  $1/\sqrt{k}$ .

To conclude,  $P\left[c_2\left(K_{2n+1}\right)=v\right]$  is bounded by the union of two events: having less than k big swaps, and otherwise actually attaining v for the value of  $c_2$  after swapping. With  $n \geq 8^{10}$  and  $k = \left\lceil \sqrt[5]{n}/8 \right\rceil \geq \sqrt[10]{n}$ , the probabilities add up to at most

$$P\left[c_{2}\left(K_{2n+1}\right) = v\right] \leq \frac{3}{k} + \frac{96k^{2}}{\sqrt{n}} + \frac{1}{\sqrt{k}} \leq \frac{3 + 96/7^{2} + \sqrt{8}}{\sqrt[10]{n}} \leq \frac{8}{\sqrt[10]{n}}$$

as promised.

Discussion and Questions.

1. The results in [EHLN16] and further numerical experiments [Eve] indicate that our upper bound on  $P[c_2(K_{2n+1}) = v]$  is not expected to be tight. It remains desirable to establish a bound of  $O(n^{-2})$  in Theorem 5. It is plausible that these bounds can be extended to other finite type invariants.

- 2. As for the probability mass function  $P[K_{2n+1} = K]$ , we conjecture that for every K it decays at least exponentially fast in n. Even the special case where K is the unknot is interesting. Of course, proving it would require the investigation of more invariants.
- 3. Although we couldn't show that  $K_{2n+1}$  is non-trivial by finding small summands in its decomposition, we wonder at what probability  $K_{2n+1}$  contains, say, a trefoil summand? We can show  $\Omega(n^{-3})$  but conjecture it's o(1).

In fact, the above-mentioned experiments by Adams and Kehne [AK16, Keh16] indicate that  $K_{2n+1}$  is prime with high probability. Why is this? Note that random knots are not prime in most of the considered random models.

#### References

- [ACD+15] Colin Adams, Thomas Crawford, Benjamin DeMeo, Michael Landry, Alex Tong Lin, MurphyKate Montee, Seojung Park, Saraswathi Venkatesh, and Farrah Yhee. Knot projections with a single multicrossing. Journal of Knot Theory and Its Ramifications, 24(03):1550011, 2015.
- [ACSF+15] Colin Adams, Orsola Capovilla-Searle, Jesse Freeman, Daniel Irvine, Samantha Petti, Daniel Vitek, Ashley Weber, and Sicong Zhang. Bounds on übercrossing and petal numbers for knots. *Journal of Knot Theory and Its Ramifications*, 24(02):1550012, 2015.
- [AK16] Colin Adams and Gregory Kehne. Bipyramid decompositions of multi-crossing link complements. arXiv preprint arXiv:1610.03830, 2016.
- [CDM12] Sergei Chmutov, S Duzhin, and Jacob Mostovoy. Introduction to Vassiliev knot invariants. Cambridge University Press, 2012.
- [Cha17] Harrison Chapman. Asymptotic laws for random knot diagrams. Journal of Physics A: Mathematical and Theoretical, 50(22):225001, 2017.
- [Del61] M Delbruck. Knotting problems in biology. Plant Genome Data and Information Center collection on computational molecular biology and genetics, 1961.
- [DHO+14] N Dunfield, A Hirani, M Obeidin, A Ehrenberg, S Bhattacharyya, D Lei, and Others. Random knots: a preliminary report. Slides for talk, 2014.
- [Dia95] Yuanan Diao. The knotting of equilateral polygons in  $\mathbb{R}^3$ . Journal of Knot Theory and its Ramifications, 4(02):189-196, 1995.
- [DPS94] Yuanan Diao, Nicholas Pippenger, and De Witt Sumners. On random knots. *Journal of knot theory and its ramifications*, 3(03):419–429, 1994.
- [EHLN16] Chaim Even-Zohar, Joel Hass, Nati Linial, and Tahl Nowik. Invariants of random knots and links. Discrete & Computational Geometry, 56(2):274–314, 2016.
- [Erd45] Paul Erdős. On a lemma of Littlewood and Offord. Bulletin of the American Mathematical Society, 51(12):898–902, 1945.
- [Eve] Chaim Even-Zohar. Models of random knots. submitted.
- [Eve16] Chaim Even-Zohar. The writhe of permutations and random framed knots. Random Structures & Algorithms, 2016. doi:10.1002/rsa.20704.
- [FW61] Harry L Frisch and Edel Wasserman. Chemical topology. Journal of the American Chemical Society, 83(18):3789-3795, 1961.
- [Keh16] Gregory Kehne. Bipyramid decompositions of multi-crossing link complements, 2016. Advisor: Colin Adams. available: https://unbound.williams.edu/theses/islandora/object/studenttheses:126.
- [KN77] Mark G Krein and Adolf A Nudelman. The Markov moment problem and extremal problems. Translated from the Russian by D. Louvish. Translations of Mathematical Monographs, Vol. 50, volume 417. American Mathematical Society, Providence, Rhode Island, 1977.
- [Lic97] WB Raymond Lickorish. An introduction to knot theory, volume 175. Springer, 1997.
- [Pip89] Nicholas Pippenger. Knots in random walks. Discrete Applied Mathematics, 25(3):273–278, 1989.
- [Ros09] Sheldon Ross. A First Course in Probability. Pearson, 2009.
- [SSW92] CE Soteros, DW Sumners, and SG Whittington. Entanglement complexity of graphs in Z<sup>3</sup>. Mathematical Proceedings of the Cambridge Philosophical Society, 111(01):75–91, 1992.
- [SW88] DeWitt Sumners and SG Whittington. Knots in self-avoiding walks. Journal of Physics A: Mathematical and General, 21(7):1689, 1988.
- [Wel91] Dominic JA Welsh. On the number of knots and links. Colloq. Math. Soc. Janos Bolyai, 59:1-6, 1991.