Graphs of girth at least 5 with orders between 20 and 32

Alice Miller¹ and Michael Codish²

¹ School of Computing Science, University of Glasgow, UK,

March 7, 2022

Abstract

We prove properties of extremal graphs of girth 5 and order $20 \le v \le 32$. In each case we identify the possible minimum and maximum degrees, and in some cases prove the existence of (non-trivial) embedded stars. These proofs allow for tractable search for and identification of all non isomorphic cases.

1 Introduction

In this paper we consider graphs of girth at least 5, i.e. graphs which have no 3-cycles or 4-cycles. In [9], the maximum number of edges in graphs of girth at least 5 with v vertices, $f_4(v)$, were established for $v \leq 30$, and v = 50, and the number of unique (up to isomorphism) graphs with $f_4(v)$ edges, $F_4(v)$, was caculated for $v \leq 21$ and v = 50. Note that, once $f_4(v)$ has been established, it is straightforward to generate $F_4(v)$ for n < 20 using nauty's geng tool [12].In [7] and [8] we introduce two symmetry breaking constraints for combinatorial search and illustrated their effectiveness by applying it to the problem of finding graphs with girth at least 5 (and other combinatorial problems). We were able to reproduce the results of [9] and find values $F_4(v)$ that were previously unpublished. Our symmetry breaking constraints alone were not sufficient to crack some of the harder cases. We were however able to reduce our search space by applying new theoretical results for cases v > 22.

² Department of Computer Science, Ben-Gurion University of the Negev, Israel.

In many cases we were able to identify non-trivial *embedded stars* that must be present in a graph with the maximum number of edges and girth at least 5, and fixing this embedded star made our search tractable. An outline of the proof of the existence of such stars is given in [8], but for space reasons did not include full proofs. We give the full proofs in this paper. All of the graphs for $F_4(v)$, where $20 \le v \le 32$ are presented as incidence arrays in our appendices and a full list in graph6 notation (as implemented in nauty [12]) can be obtained by contacting the authors directly.

2 Preliminary Definitions and Results

In this section we give some preliminary definitions and results that will be useful in this paper.

The girth of a graph $\Gamma = (V, E)$ is the size of the smallest cycle contained in it. Let $\mathcal{F}_k(v)$ denote the set of graphs with v vertices and girth at least k+1. Let $f_k(v)$ denote the maximum number of edges in a graph in $\mathcal{F}_k(v)$. A graph in $\mathcal{F}_k(v)$ with $f_k(v)$ edges is called extremal. The number of non-isomorphic extremal graphs in $\mathcal{F}_k(v)$ is denoted $F_k(v)$. Extremal graph problems involve discovering values of $f_k(v)$ and $f_k(v)$ and finding witnesses. In [2] the authors attribute the discovery of values $f_4(v)$ for $v \leq 24$ to [9] and for $25 \leq v \leq 30$ to [10]. In [9] the authors report values of $F_4(v)$ for $v \leq 21$. In [9] and [15] algorithms are applied to compute lower bounds on $f_4(v)$ for $11 \leq v \leq 11$ and improved upper bounds for $11 \leq v \leq 11$ for $11 \leq v \leq 11$ are available as sequences A006856 and A159847 of the On-Line Encyclopedia of Integer Sequences [13]. We have extended sequence A159847 to include values for $11 \leq v \leq 11$ following the results presented in this paper.

In the remainder of this paper, as we are only interested in graphs with girth at least 5, we abbreviate $f_4(v)$ and $F_4(v)$ to f(v) and F(v) respectively.

Definition 1 A graph $\Gamma = (V, E)$ is said to be extremal if it has girth at least 5 and any graph on V vertices with more than e = |E| edges has girth less than 5. For any v, f(v) and F(v) denote the number of edges in an extremal graph on v vertices and the number of unique extremal graphs on v vertices respectively. For any extremal graph, δ and Δ denote the minimum and maximum degree respectively.

v	f(v)	$\mid (\delta, \Delta)$
21	44	(3,5), (3,6), (4,5)
22	47	(3,5), (3,6), (3,7), (4,5)
23	50	(3,5), (3,6), (3,7), (4,5)
24	54	(4,5)
25	57	(3,5), (3,6), (3,7), (3,8), (4,5), (4,6)
26	61	(4,5), (4,6)
27	65	(4,5), (4,6)
28	68	(3,5), (3,6), (3,7), (3,8), (3,9), (4,5), (4,6)
29	72	(4,5), (4,6), (4,7)
30	76	(4,6), (4,7)
31	80	(4,6), (4,7), (5,6)
32	85	(5,6)
33	87	(2,6), (2,7), (2,8), (2,9), (2,10), (2,11), (2,12),
		(2,13), (2,14), (2,15), (2,16), (3,6), (3,7), (3,8),
		(3,9), (3,10), (4,6), (4,7), (4,8), (5,6)

Table 1: Possible values of (δ, Δ) for $22 \le v \le 32$

The following lemma, and it's proof, is from [9].

Lemma 1 If Γ is an extremal graph of order v, with e = f(v) edges, whose minimum and maximum degrees are δ and Δ respectively, then

$$e - f(v - 1) \le \delta \le \sqrt(v - 1)$$
 and $\lceil 2e/v \rceil \le \Delta \le (v - 1)/\delta$

Values of f(v) for $22 \le v \le 30$ can be found in [9], and those for v = 31 and v = 32 are given in [7]. By applying Lemma 1, and observing (by counting edges) that $\delta = \Delta$ is only possible when $v\Delta = 2f(v)$ we obtain possible values of (δ, Δ) , for $22 \le v \le 33$. These are given in Table 1

Definition 2 If Γ is a graph of girth at least 5 we say that Γ has a embedded $S_{D,[d_0-1,d_1-1,...,d_{D-1}-1]}$ star if Γ has a vertex of degree D whose children have degrees at least $d_0, d_1, \ldots, d_{D-1}$ respectively.

Note that the children and grandchildren of a vertex in a a graph of girth at least 5 are distinct, and there are no edges between the children. If Γ is such a graph and has minimum and maximum degrees δ and Δ , then any vertex x of degree Δ is the centre of a *trivial* embedded $S_{\Delta,[\delta-1,\delta-1,\dots,\delta-1]}$ star. In order to

reduce the number of isomorphic graphs produced, any combinatorial search for extremal graphs will assume a fixed position of such a star (for example, with central node as vertex 0). The purpose of this paper is to show that in some cases an extremal graph must contain larger (non-trivial) embedded stars, in some cases containing all of the vertices in the graph. This allows us to fix such a star and reduce both our search space and the number of isomorphic graphs generated.

Definition 3 A node x of an extremal graph is said to be a sink node if it has maximum degree and is the centre of an embedded star that contains all of the vertices (i.e. x is at distance at most 2 from all other vertices).

From a result in [9], no two vertices in an extremal graph of girth at least 5 are at distance greater than 3 from each other.

Definition 4 For a graph $\Gamma = (V, E)$, for any m >= 2, $S_{\Gamma,m}$ is the set of sets of m vertices that are at a distance of 3 from each other.

Lemma 2 If Γ is a graph of girth at least 5 on v vertices and contains a sink node x, then (i) Γ has an embedded $S_{\Delta,[d_0-1,d_1-1,\dots,d_{\Delta-1}-1]}$ star, where $\Delta + 1 + \sum_{i=0}^{\Delta-1} (d_i - 1) = v$. (ii) for $m \geq 2$, no element of $S_{\Gamma,m}$ contains x or more than one child of x.

Proof Follows immediately as x is at distance at most 2 from all other vertices and the children of x are at distance 2 from each other.

Lemma 3 If $\Gamma = (V, E)$ is an extremal graph and |V| = v with $\delta(\Gamma) = f(v) - f(v-1)$, then $\Gamma = (V, E)$ is constructed from an extremal graph Γ' of order v-1 by adding a new vertex x of degree δ to Γ' and δ edges from x to a set $S_{\Gamma',\delta}$.

Theorem 1 For each $20 \le v \le 32$, an extremal graph Γ must have (δ, Δ) taking one of the pairs of values indicated in Table 2. In each case, we show the number of edges (f(v)), the largest star known to be embedded in Γ , the number of distinct graphs (F(v)), and the method of proof. In all cases Lemma 3 is employed. The "method" column indicates whether the graphs were obtained from [9] (G) or, if not, whether search is employed (based on the proven existence of embedded stars) (S), and whether some (or all) graphs are constructed by hand (H). Note that S, H denotes that some of the graphs were found using search, and some by hand.

V	f(v)	(δ, Δ)	Embedded star	F(v)	method
20	41	(3, 5)	$S_{5,[3,3,3,3,2]}$	1	G
21	44	(3, 5)	$S_{5,[3,3,3,3,3]}$	3	Н
		(4,5)	$S_{5,[3,3,3,3,3]}$		
22	47	(3,5)	$S_{5,[4,3,3,3,3]}$	3	S
		(4,5)	$S_{5,[4,3,3,3,3]}$		
23	50	(3,5)	$S_{5,[4,4,3,3,3]}$	7	S
		(4,5)	$S_{5,[4,4,3,3,3]}$ or $S_{5,[4,3,3,3,3]}$		
24	54	(4,5)	$S_{5,[4,4,4,3,3]}$	1	S
25	57	(3,5)	$S_{5,[4,4,4,4,3]}$ or $S_{5,[4,4,4,3,3]}$	6	S
		(4, 5)	$ S_{5,[4,4,4,4,3]} $ or $S_{5,[4,4,4,3,3]}$		
		(4, 6)	$S_{6,[3,3,3,3,3,3]}$		
26	61	(4, 5)	$S_{5,[4,4,4,4,4]}$	2	H
27	65	(4,5)	$S_{5,[4,4,4,4,4]}$	1	H
28	68	(3,6)	$S_{6,[4,4,4,4,3,2]}$	4	S,H
		(4,5)	$ S_{5,[4,4,4,4,4]} $		
		(4,6)	$S_{6,[4,4,4,3,3,3]}$		
29	72	(4, 6)	$S_{6,[4,4,4,4,3,3]}$	1	Н
30	76	(4, 6)	$S_{6,[4,4,4,4,4,3]}$ and $S_{6,[5,4,4,4,3,3]}$	1	Н
31	80	(4,6)	$S_{6,[4,4,4,4,4,4]}$ and $S_{6,[5,4,4,4,4,3]}$	2	H,S
		(5,6)	$S_{6,[4,4,4,4,4,4]}$		
32	85	(5,6)	$S_{6,[5,4,4,4,4,4]}$	1	Н

Table 2: Embedded stars for $20 \le v \le 25$, and v = 32

Proof Follows from Theorems 2, 3, 4, 5, 6, 7, 8, 9, 10, 11, 12, 13 and 14.

Definition 5 A linear space Λ on a set of n points V is a collection $B = \{B_1, \ldots, B_b\}$ of subsets of V called blocks, such that every block has at least two points and each pair of points is in exactly one block. A prelinear space Λ is a set of blocks on V in which every block has at least two points and each pair of points is in at most one block.

Any prelinear space can be extended to a linear space, by adding suitable blocks of size 2, so we tend to use the term linear space and prelinear space interchangeably. A linear space with no blocks of size 2 is called a *proper* linear space.

Lemma 4 Let $\Gamma = (V, E)$ be a graph of girth at least 5 and

$$V_1 = \{v_0, v_2, \dots, v_{m-1}\}\$$

a subset of V. If, for all $v_i \in V_1$, b_i is the set of elements of $V \setminus V_1$ that are adjacent to v_i , then $B = \{b_i : 0 \le i \le m-1 \text{ and } |b_i| \ge 2\}$ is a (pre) linear space on $V \setminus V_1$ and no set b_i contains two vertices that are adjacent in Γ .

Proof No pair of elements in $V \setminus V_1$ can appear in more than one set b_i as Γ contains no 4-cycles, so B is a (pre) linear space. Similarly, no set b_i contains two vertices that are adjacent in Γ , as Γ contains no 3-cycles.

Note that in the context of linear spaces, we generally refer to the elements of the blocks as *points*, whereas in the context of graphs the elements of edges are vertices. When applying Lemma 4 this distinction is less clear.

Definition 6 A(v, k, 1)-packing design is a linear space on a set V where the blocks all have size k. For any v, k function P(k, v) is called the maximum packing number of k and v, and is the maximum number of blocks in such a packing design.

The following result follows from a simple counting argument (see [11]):

Lemma 5 For any $k \leq v$,

$$P(k,v) \le \lfloor v \lfloor (v-1)/(k-1) \rfloor / k \rfloor$$

The upper bound is not achievable in some cases. Absolute values for P(k, v) for $3 \le k \le 6$ and $1 \le v \le 28$ are given in Table 3. These are obtained from [14], [6], and theoretical results in [5].

The following Lemma is a direct consequence of the definition of P(k, v):

Lemma 6 No linear space on v points contains more than P(k, v) blocks of size k.

In the lemma below, the regularity of a point p (reg_p) in a linear space is the number of blocks that contain it and, for i > 0, deg_i is the number of points that have regularity i. Note that, since all the other points in the blocks containing p must be distinct, if all blocks have size r, then $reg_p \le (v-1)/(r-1)$.

v	P(3,v)	P(4,v)	P(5, v)	P(6,v)
4	1	1	0	0
5	2	1	1	0
6	4	1	1	1
7	7	2	1	1
8	8	2	1	1
9	12	3	2	1
10	13	5	2	1
11	17	6	2	2
12	20	9	3	2
13	26	13	3	2
14	28	14	4	2
15	35	15	6	3
16	37	20	6	3
17	44	20	7	3
18	48	22	9	4
19	57	25	12	4
20	60	30	16	5
21	70	31	21	7
22	73	37	21	7
23	83	40	23	8
24	88	42	24	9
25	100	50	30	10
26	104	52	30	13
27	117	54	30	14
28	121	63	33	16

Table 3: Maximum packing numbers for $k=4,\,k=5$ and k=6

Lemma 7 If $\Lambda = (V, B)$ is a linear space and, for any block $b \in B$, the weight of b, wt(b), is the sum of the regularities of the points in b, then (i) block b intersects wt(b) - |b| other blocks, and no block can have weight more than |B| + |b| - 1 and, (ii) $\Sigma_{b \in B} wt(b) = \Sigma_{i>0} i^2 deg_i$.

Proof (i) Any point p in b with regularity reg_p intersects $r_p - 1$ other blocks, and no other block contains more than one element of b, so b intersects $\Sigma_{p \in b} reg_p - 1$ other blocks, and the result follows. (ii) If we sum the weights of the blocks, for every vertex p, reg_p is counted reg_p times. So $\Sigma_{b \in B} wt(b) = \Sigma_p(reg_p^2)$. For every i > 0 there are deg_i vertices of regularity i, so $\Sigma_{b \in B} wt(b) = \Sigma_{i > 0} deg_i \cdot i^2$, as required.

Lemma 8 If Λ is a linear space on 12 points with 8 blocks of size 4, then all of the blocks intersect.

Proof There are no points of regularity greater than 3 (or the blocks containing such a point would contain 13 distinct points), and at most 4 of regularity less than 3 (if there are 5, then 22 spaces must be filled by 7 points, implying at least one point of regularity greater than 3). Suppose that there are two non-intersecting blocks, then they must each have weight at most 10 and each contain a pair of vertices of regularity at most 2 (from Lemma 7). It follows that $(deg_2, deg_3) = (4, 8)$. But then two of the blocks contain only points of regularity 3 and have weight 12 which contradicts Lemma 7.

Lemma 9 If Λ is a linear space on 13 points with 9 blocks of size 4, then (1) there is no set of 3 non-intersecting blocks. (2) There are at most 3 pairs of non-intersecting blocks.

Proof First observe that if there is a set of 3 parallel blocks or more than 1 pair of parallel blocks then no point is in at most 1 block, or removing the point leaves a linear space on at most 12 points with 8 blocks of size at least 4 with a non-intersecting pair of blocks. There is no linear space on fewer than 12 points with 8 blocks of size at least 4 [3], and if v = 12 we have a contradiction to Lemma 8. So every point is in between 2 and 4 blocks and $(deg_2, deg_3, deg_4) = (3, 10, 0), (4, 8, 1), (5, 6, 2)$ or (6, 4, 3). By Lemma 7 no block can have weight more than 12 and $\Sigma_{b \in B} wt(b) = 4deg_2 + 9deg_3 + 16deg_4$.

(1) If there is a set of 3 non-intersecting blocks, then there are 3 blocks of weight at most 10, and so $\Sigma_{b\in B}wt(b) \leq 102$. This is only possible if $(deg_2, deg_3, deg_4) = (3, 10, 0)$. But the set of 3 parallel blocks must each contain two of the vertices of degree 2, and so must intersect, which is a contradiction. (2) If there are 4 pairs of non-intersecting blocks then there are 8 blocks with weight at most 11 and $\Sigma_{b\in B}wt(b) \leq 100$, which is impossible.

Lemma 10 If Λ is a linear space on at most 16 points with 6 blocks of size 5 then either $(deg_1, deg_2, deg_3) = (3, 12, 1), deg_2 = 15, or <math>(deg_1, deg_2) = (2, 14).$

Proof No point can be in 4 blocks. If p has regularity 3 then for every block containing p there is a point of regularity 1 (as all blocks have weight at most 10, by Lemma 7). So we must solve the following set of equations/inequalities: $deg_1 + 2deg_2 + 3deg_3 = 30$; $deg_1 + deg_2 + deg_3 \le 16$, and $deg_1 \ge 3deg_3$. There are 3 solutions, giving the result required.

In the remainder of this paper we present all extremal graphs of orders $20 \le v \le 32$. In all cases, for all graphs Γ we provide the adjacency matrix, degree sequence, edge set, relevant sets $S_{\Gamma,n}$, and any other relevant material one of the appendices (A-M) to this paper.

3 Case v = 20

Theorem 2 If Γ is a graph of girth at least 5 on 20 vertices with 41 edges, then $(\delta, \Delta) = (3, 5)$ and Γ has an embedded $S_{5,[3,3,3,3,2]}$ star.

Proof There is precisely one graph on 20 vertices with 41 edges. This is stated in [9] and the graph is given in [10]. This graph is given in Figure 1 (the numbering of the vertices is our own). There are 3 embedded $S_{5,[3,3,3,3,2]}$ stars. Note that the sink nodes corresponding to these stars are precisely the vertices of degree 5, namely 0, 1 and 2.

Lemma 11 If Γ is a graph of girth at least 5 on 20 vertices with 41 edges, then $(deg_3, deg_4, deg_5) = (1, 16, 3)$ and every element of $S_{\Gamma,3}$ contains 2 vertices of degree 4 and a child of a sink node, namely the single vertex of degree 3.

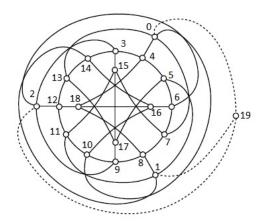


Figure 1: Extremal graph on 20 vertices with 41 edges

This graph is given in Figure 1, and is represented as an embedded star with sink node 0 in Figure 2. Note that

$$S_{\Gamma,3} = \{\{15, 16, 19\}, \{15, 18, 19\}, \{16, 17, 19\}, \{17, 18, 19\}\}$$

Since vertices 15, 16, 17, 18 all have degree 4, and 19 is a child of all roots (i.e. 0, 1 and 2), of degree 3, we are done.

4 Case v = 21

Theorem 3 If Γ is a graph of girth at least 5 on 21 vertices with 44 edges, then either $(\delta, \Delta) = (3, 5)$ or $(\delta, \Delta) = (4, 5)$. In either case, Γ has an embedded $S_{5,[3,3,3,3,3]}$ star.

Proof Let Γ be a graph of girth at least 5 with 21 vertices and 44 edges. Then Γ is extremal and, by Table 1 it follows that the possible values for the minimum and maximum degrees, δ and Δ are $(\delta, \Delta) = (3, 5)$, (3, 6), and (4, 5).

Suppose that there is a vertex of degree 3, x say. Since $\delta = f(21) - f(20)$, by Lemma 3, Γ can be constructed from the extremal graph on 20 vertices described in Lemma 11, Γ' , by adding a vertex x of degree 3 and edges from x to all vertices in an element of $S_{\Gamma',3}$. Since no element of $S_{\Gamma',3}$ contains vertices of degree 5, it follows that $\Delta = 5$. So we have $(\delta, \Delta) = (3, 5)$. Since,

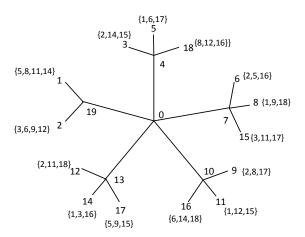


Figure 2: Extremal graph on 20 vertices with 41 edges, as a star with root 0

by Lemma 11 every element of $S_{\Gamma',3}$ contains single vertex of Γ' of degree 3 that is a child of every sink node, it follows that every sink node of Γ' is a sink node of Γ of degree 5 whose children all have degree 4. Hence there is an embedded $S_{5,[3,3,3,3,3]}$ star.

If $(\delta, \Delta) = (4, 5)$ then any node x of degree 5 must only have children of degree 4 and the result follows.

Lemma 12 If Γ is a graph on 21 vertices of girth at least 5 with 44 edges, then one of the following holds: (i) $(deg_3, deg_4, deg_5) = (1, 15, 5)$ and Γ has 3 embedded $S_{5,[3,3,3,3,3]}$ stars and is isomorphic to the graph shown in Figure 3. In this case every element of $S_{\Gamma,3}$ contains 3 vertices of degree less than 5, and the child of a root of degree 4. (ii) $(deg_3, deg_4, deg_5) = (0, 17, 4)$, all vertices of degree 5 are sink nodes and Γ is isomorphic to one of the graphs shown in Figure 4. In both cases $S_{\Gamma,3}$ is empty.

Proof From the proof of Theorem 3, $(\delta, \Delta) = (3, 5)$ or (4, 5). If $(\delta, \Delta) = (3, 5)$ then $(deg_3, deg_4, deg_5) = (1, 15, 5)$ and Γ is obtained from the extremal graph Γ' on 20 vertices shown in Figure 1, by adding an additional vertex x and

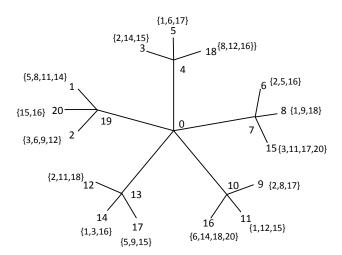


Figure 3: Extremal graph on 21 vertices with 44 edges and $(\delta, \Delta) = (3, 5)$, as a star with root 0.

edges from x to one of the sets $S_{\Gamma',3}$ identified in the proof of Lemma 11. Using nauty [12], it can be shown that all graphs constructed in this way are isomorphic to the graph shown in Figure 3 (note that in the figure (and in Figure 4) neighbours of leaf nodes are indicated as sets). In this case the sink nodes are 0, 1 and 2 and $S_{\Gamma,3} = \{\{4,9,20\},\{5,12,20\},(8,13,20\},\{17,18,19\}\}$. The result follows.

Suppose then that there is no vertex of degree 3. Then $(\delta, \Delta) = (4, 5)$ and $(deg_4, deg_5) = (17, 4)$. All vertices of degree 5 are sink nodes. By [9], we know that there are 3 extremal graphs (21, 44), so there are two graphs of this type. They must be isomorphic to the two graphs shown in Figure 4, which have been shown to be non-isomorphic. Note that graph (b) can be obtained from graph (a) by replacing edge (8, 20) with edge (11, 20) and in graph (a), the 3 grandchildren of degree 5 have the same parent, and in graph (b) two of the grandchildren of degree 5 have the same parent, and the other does not. In both cases $S_{\Gamma,3}$ is empty.

5 Case v = 22

Theorem 4 If Γ is a graph of girth at least 5 on 22 vertices with 47 edges, then either $(\delta, \Delta) = (3, 5)$ or $(\delta, \Delta) = (4, 5)$. In either case there is an embedded $S_{5,[4,3,3,3,3]}$ star.

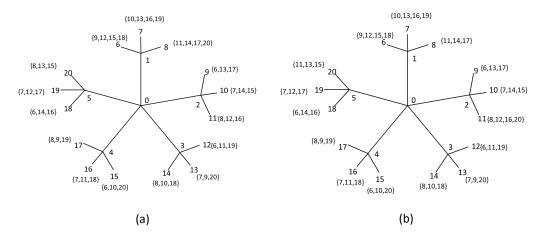


Figure 4: Extremal graphs on 21 vertices with 44 edges and $(\delta, \Delta) = (4, 5)$, as stars with root 0

Proof Since Γ is extremal, it follows from Table 1 that the values of (δ, Δ) are either (3, 5), (3, 6), (3, 7) or (4, 5).

If there is a vertex, x, of degree 3, then since $\delta = f(22) - f(21)$, by Lemma 3, Γ can be constructed from one of the extremal graphs on 21 vertices described in Lemma 12, Γ' , by adding a vertex x of degree 3 and edges from x to all vertices in an element of $S_{\Gamma',3}$. Since $S_{\Gamma',3}$ is non-empty, it follows that Γ' is the first graph defined in Lemma 12, which has a sink node of degree 5 with 4 children of degree 4. Since every element of $S_{\Gamma',3}$ only contains elements of degree less than 5, it follows that, in Γ , $\Delta = 5$. So $(\delta, \Delta) = (3, 5)$. Since every element of $S_{\Gamma',3}$ contains a child of a sink node of Γ' of degree 4, Γ has an embedded $S_{5,[4,3,3,3,3]}$ star.

Suppose then that there are no vertices of degree 3. Thus $(\delta, \Delta) = (4, 5)$ and there are 16 vertices of degree 4 and 6 of degree 5.

If there are no sink vertices, all vertices of degree 5 have 5 neighbours of degree 4 (and 20 grandchildren), and it follows from Lemma 4 that there is a linear space on the vertices of degree 4. This linear space consists of 6 blocks of size 5. Let B denote this set of blocks and Γ_4 the graph formed by the vertices of degree 4 and the edges between them. It follows from Lemma 10 that, since any vertex in V_4 that is in i blocks in B has degree 4 - i in Γ_4 , if deg_i is the number of vertices of degree i in Γ_4 , $(deg_1, deg_2, deg_3, deg_4) = (1, 12, 3, 0), (0, 15, 0, 1)$ or (0, 14, 2, 0). If, in Γ_4 , there is a chain of 4 vertices of degree 2, a - b - c - d say, then no two of a, b, c can be in the same

block of B, or there is a cycle of length at most 4. Hence two of the blocks of B contain a, two contain b and two contain c. Now similarly d is not in a block in B with b or c, so must be in both blocks of B containing a, which is not possible. So we assume there is no such chain and it follows that $(deg_1, deg_2, deg_3, deg_4) \neq (0, 15, 0, 1)$. By a similar argument, if a is a vertex of degree 1 then there is no chain a - b - c where b and c have degree 2. Hence, if $(deg_1, deg_2, deg_3, deg_4) = (1, 12, 3, 0)$ and a the vertex of degree 1, with neighbour b, either b has degree 3, or b has degree 2 and its other neighbour c has degree 3. In either case, there is a vertex of regularity 1 in the blocks that is in no block with a, hence one of the blocks on a contains no vertex of regularity 1 which is not possible (see the proof of Lemma 10).

So $(deg_1, deg_2, deg_3, deg_4) = (0, 14, 2, 0).$

Let x and y be the vertices of degree 3. Since there can be no component consisting entirely of vertices of degree 2 (or it would either contain a cycle of length 3, or a chain of at least 4 vertices of degree 2) either x and y are in different components, or Γ_4 consists of a single component. If x and y are in different components of Γ_4 then their components contain a single vertex of odd degree and all other vertices of even degree, which is not possible (the sum of the degrees in a component must be even). So Γ_4 consists of a single component and either there is a single path (of length at most 4) from x to y and cycles containing x and y respectively, or 3 paths from x and y, together containing all of the vertices of degree 2. In either case, there is a chain of at least 4 vertices of degree 2.

Lemma 13 There are 3 nonisomorphic graphs of girth at least 5 on 22 vertices with 47 edges. In one, $(\delta, \Delta) = (4, 5)$ and $(deg_4, deg_5) = (16, 6)$. In the other two, $(\delta, \Delta) = (3, 5)$ and $(deg_3, deg_4, deg_5) = (2, 12, 8)$ and (1, 14, 7) respectively. In all cases, every element of $S_{\Gamma,3}$ contains 3 vertices of degree less than 5, and contains a child of a sink node of Γ .

Proof By Theorem 4 any such graph has $(\delta, \Delta) = (3, 5)$ or $(\delta, \Delta) = (4, 5)$ and there is an embedded $S_{5,[4,3,3,3,3]}$ star. Restricting search to those cases produced a set of graphs. Isomorph elimination using nauty [12] revealed there to be three such graphs, Γ_0 with $(\delta, \Delta) = (4, 5)$, and $(deg_4, deg_5) = (16, 6)$, and Γ_1 and Γ_2 with $(\delta, \Delta) = (3, 5)$ and $(deg_3, deg_4, deg_5) = (2, 12, 8)$ and (1, 14, 7) respectively.

These graphs are shown in Figures 5-7. In each case the graph is drawn as a star about a sink node with 4 children of degree 4 and one of degree 5.

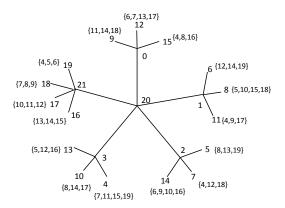


Figure 5: Extremal graph Γ_0 on 22 vertices with 44 edges as a star, $(\delta, \Delta) = (4, 5)$

The vertices adjacent to each of the grandchildren is indicated as a set. Examination of these graphs using a computer reveals that in each case every element of $S_{\Gamma,3}$ contains no vertex of degree greater than 4, and contains at least one vertex that is the child of a sink node. See Appendix C for details.

Lemma 14 If Γ is a graph of girth at least 5 on 22 vertices with 47 edges then $S_{\Gamma,3}$ contains at most 4 non-intersecting sets. If all vertices of degree 3 (if any) are contained in a single element of $S_{\Gamma,3}$ then Γ is Γ_1 or Γ_2 of Lemma 13. If in addition there are two vertices of degree 4 which have fewer than $3 - \deg_3$ neighbours of degree 4 between them, Γ is Γ_2 . In this case there are three vertices of degree 4 which have fewer than two neighbours of degree 4 and they each have one such neighbour, p, q and r respectively. No two of p, q and r are in a common element of $S_{\Gamma,3}$ with the vertex of degree 3.

Proof From examination of the graphs in Appendix C, $S_{\Gamma,3}$ has at most 4 non-intersecting sets and if $S_{\Gamma,3}$ contains a set X of 3 non-intersecting sets then Γ is graph Γ_0 or Γ_2 . Examination of the vertices of degree 4 shows that all vertices of degree 4 have at least two neighbours of degree 4 unless Γ is

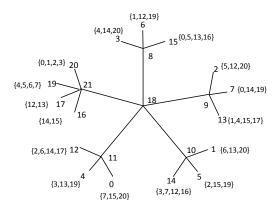


Figure 6: Extremal graph Γ_1 on 22 vertices with 44 edges as a star, $(\delta, \Delta) = (3, 5)$

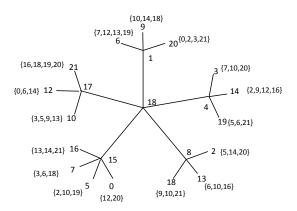


Figure 7: Extremal graph Γ_2 on 22 vertices with 44 edges as a star, $(\delta, \Delta) = (3, 5)$

 Γ_2 and the vertex is 1, 16, or 17, which have neighbours of degree 4: 12, 13 and 9 respectively. No two of these vertices are in an element of $S_{\Gamma,3}$ with the vertex of degree 3 (i.e. vertex 0).

6 Case v = 23

Theorem 5 If Γ is a graph of girth at least 5 on 23 vertices with 50 edges then $(\delta, \Delta) = (3, 5)$ and there is an embedded $S_{5,[4,4,3,3,3]}$ star or $(\delta, \Delta) = (4,5)$ and either there is an embedded $S_{5,[4,4,3,3,3]}$ star or there is no embedded $S_{5,[4,4,3,3,3]}$ star and there is an embedded $S_{5,[4,3,3,3,3]}$ star.

Proof Since Γ is extremal, it follows from Table 1 that the values of (δ, Δ) are either (3, 5), (3, 6), (3, 7) or (4, 5).

If there is a vertex, x, of degree 3, then since $\delta = f(23) - f(22)$, by Lemma 3, Γ can be constructed from one of the extremal graph on 22 vertices described in Lemma 13, Γ' , by adding a vertex x of degree 3 and edges from x to all vertices in an element of $S_{\Gamma',3}$.

Since in each case $S_{\Gamma',3}$ contains no vertex of degree greater than 4, (by Lemma 13), in $\Gamma \Delta = 5$. Hence $(\delta, \Delta) = (3, 5)$. In addition, since $S_{\Gamma',3}$ contains a child of a sink node of Γ' , it follows that Γ has a sink node of degree 5 with 2 children of degree 5 and 3 of degree 4.

If there is no vertex of degree 3 then $(\delta, \Delta) = (4, 5)$ and $(deg_4, deg_5) = (15, 8)$. If no vertex of degree 5 has any neighbour of degree 5 then there is a linear space on 15 points with 8 blocks of size 5, contradicting Lemma 6. Since every vertex of degree 5 has at least one neighbour of degree 5, the result follows.

Lemma 15 There are 7 non-isomorphic graphs on 23 vertices with 50 edges. All of the graphs contain embedded $S_{5,[4,4,3,3,3]}$ stars. For 3 of the graphs, $S_{\Gamma,4}$ is empty. The remaining 4 graphs consist of:

- 1 graph with $(\delta, \Delta) = (4, 5)$ and $(deg_4, deg_5) = (15, 8)$. Every element of $S_{\Gamma,4}$ contains 4 vertices of degree 4, including at least one child of a sink node
- 2 graphs with $(\delta, \Delta) = (3, 5)$ and $(deg_3, deg_4, deg_5) = (1, 13, 9)$. Every element of $S_{\Gamma,4}$ contains the vertex of degree 3 and 3 vertices of degree 4, including a child of a sink node.

• 1 graph with $(\delta, \Delta) = (3, 5)$ and $(deg_3, deg_4, deg_5) = (2, 11, 10)$. Every element of $S_{\Gamma,4}$ contains the two vertices of degree 3 and 2 vertices of degree 4, including a child of a sink node.

Proof (1) By Theorem 5 any such graph has $(\delta, \Delta) = (3, 5)$ and there is an embedded $S_{5,[4,4,3,3,3]}$ star or $(\delta, \Delta) = (4,5)$ and either there is an embedded $S_{5,[4,4,3,3,3]}$ star or there is no embedded $S_{5,[4,4,3,3,3]}$ star and there is an embedded $S_{5,[4,3,3,3,3]}$ star. Restricting search to those cases produced a set of graphs. Isomorph elimination using Nauty [12] revealed there to be 7 such graphs, two with $(\delta, \Delta) = (4,5)$, and $(deg_3, deg_4, deg_5) = (0,15,8)$, and 5 with $(\delta, \Delta) = (3,5)$, two of which have $(deg_3, deg_4, deg_5) = (2,11,10)$ and three of which have $(deg_3, deg_4, deg_5) = (1,13,9)$. In all cases there is an embedded $S_{5,[4,4,3,3,3]}$ star, and using a computer we have verified the structure of $S_{\Gamma,4}$ in each case. See Appendix D for details.

Lemma 16 Suppose that Γ is a graph of girth at least 5 on 23 vertices with $(\delta, \Delta) = (4, 5)$ and $\Gamma_4 = (V_4, E_4)$ the subgraph of Γ on the vertices of degree 4, then there is at most one vertex in V_4 that is in no edges in E_4 . If two vertices have degrees 0 and 1 in V_4 , then they have a common neighbour of degree 5 in Γ .

Proof From the proof of Lemma 15 there are two such graphs with $(\delta, \Delta) = (4, 5)$. Only the first of these contains a vertex of degree 4 that has no neighbours of degree 4, (vertex a say). There are two vertices that have degree 1, and each of these are in an edge in Γ with a. See Appendix D for details.

7 Case v = 24

Theorem 6 If Γ is a graph of girth at least 5 on 24 vertices with 54 edges then $(\delta, \Delta) = (4, 5)$ and there is an embedded $S_{5,[4,4,4,3,3]}$ star.

Proof From Table 1 we know that in this case all vertices have degree 4 or 5. There are 12 vertices of degree 4 and 12 vertices of degree 5. Since $\delta = f(24) - f(23)$, by Lemma 3, Γ can be constructed from one of the extremal graph on 23 vertices described in Lemma 15, Γ' , by adding a vertex

x of degree 4 and edges from x to all vertices in an element of $S_{\Gamma',4}$. In all cases, $S_{\Gamma',4}$ includes precisely one child of degree 4 of any central node of an embedded $S_{5,[4,4,3,3,3]}$ star. It follows that Γ contains an embedded $S_{5,[4,4,4,3,3]}$ star.

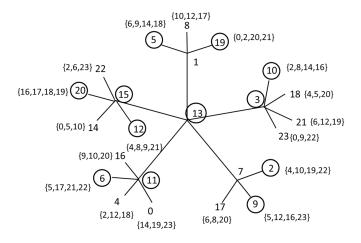
Lemma 17 (1) There is 1 graph Γ of girth at least 5 on 24 vertices with 54 edges. (2) Any element of $S_{\Gamma,3}$ contains only vertices of degree 4. (3) There are no 4 non-intersecting sets in $S_{\Gamma,3}$ for which there are are two pairs of sets with no edge between any two vertices in the same pair. (4) If X is a set of 3 non-intersecting elements of $S_{\Gamma,3}$ then at least two of the three vertices of degree 4 that are not in any set in X are in an edge with an element in a set in X.

Proof(1) By Theorem 6 $(\delta, \Delta) = (4, 5)$ and there is an embedded $S_{5,[4,4,4,3,3]}$ star. Restricting search to this case produced a set of graphs. Isomorph elimination using nauty [12] revealed there to be one such graph, with 2 sink nodes. This is shown in Figure 8 as a star about vertex 13, together with set $S_{\Gamma,3}$. Clearly all elements of $S_{\Gamma,3}$ contain only vertices of degree 4. (2) and (3) follow from observation, see Appendix E for details.

8 Case v = 25

Theorem 7 If Γ is a graph of girth at least 5 on 25 vertices with 57 edges then $(\delta, \Delta) = (3, 5)$, (4, 5) or (4, 6). If $(\delta, \Delta) = (3, 5)$ or (4, 5) then Γ has an embedded $S_{5,[4,4,4,3]}$ star or there is no embedded $S_{5,[4,4,4,3]}$ star and there is an embedded $S_{5,[4,4,4,3,3]}$ star. If $(\delta, \Delta) = (4,6)$ then $1 \leq \deg_6 \leq 2$ and there is an embedded $S_{6,[3,3,3,3,3,3]}$ star.

Proof We know from Table 1 that in this case the possible values for (δ, Δ) are (3,5), (3,6), (3,7), (3,8), (4,5) and (4,6). If there is a vertex, x, of degree 3, then since $\delta = f(25) - f(24)$, by Lemma 3, Γ can be constructed from the extremal graph on 24 vertices described in Lemma 17, Γ' , by adding a vertex x of degree 3 and edges from x to all vertices in an element of $S_{\Gamma',3}$. Since $S_{\Gamma',3}$ only contains vertices of degree 4, it follows that $(\delta, \Delta) = (3,5)$. Since Γ' contains a star [5, [4, 4, 4, 3, 3]), Γ does too, and the result for $\delta = 3$ holds. If $(\delta, \Delta) = (4,5)$ then $(deg_4, deg_5) = (11, 14)$ and the sets of vertices of degree 4 adjacent to each vertex of degree 5 form a linear space (see Lemma



 $S3 = \{\{0,7,18\}, \{0,8,18\}, \{1,4,23\}, \{1,16,22\}, \{4,14,17\}, \{4,17,23\}, \{4,14,21\}, \{8,18,22\}\}$

Figure 8: Extremal graph on 24 vertices

4) Λ . If no vertex of degree 5 has more than 2 neighbours of degree 5 then Λ consists of 14 blocks of size at least 3. It follows from [3] that Λ has at least 11 blocks of size 3 (and, correspondingly, at least 11 vertices of degree 5 have two neighbours of degree 5.

Let x be such a vertex of degree 5. Let S be the embedded $S_{5,[4,4,3,3,3]}$ star with x as root (see Figure 9). Note that A and B denote the sets of children of the two children of x of degree 5, and R the set consisting of the remaining grandchildren of x, and the vertices p_1 and p_2 that are not contained in the star. Since we have assumed that all vertices of degree 5 have at most one child of degree 5, A and B contain at most 1 vertex each of degree 5 and B contains at least 9 vertices of degree 5 and at most 2 of degree 4. Now if A contains a vertex of degree 5 then it must have at least 2 neighbours in B that do not have degree 5. So B contains exactly 9 vertices of degree 5 and 2 of degree 4. Then B must contain a vertex of degree 5, which must be adjacent to the same two elements of B, and there is a square. It follows that A and B contain no vertices of degree 5, and every element of B has degree 5. But then B must be adjacent to 3 elements of $A \cup B$ (as it can have at most 2 neighbours of degree 5), which is impossible, as there will then be

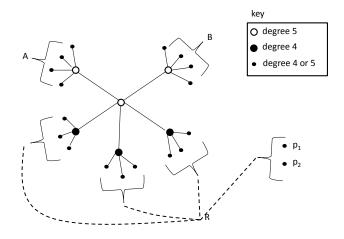


Figure 9: 25, embedded $S_{5,[4,4,3,3,3]}$ star

a square. So there is at least one vertex of degree 5 that has more than 2 neighbours of degree 5 and so Γ either has an embedded $S_{5,[4,4,4,3,3]}$ star, or has no embedded $S_{5,[4,4,4,3,3]}$ star but has an embedded $S_{5,[4,4,4,3,3]}$ star.

If $(\delta, \Delta) = (4, 6)$, any vertex of degree 6 must have 6 neighbours of degree 4, so the result follows.

Lemma 18 There are 6 graphs of girth at least 5 on 25 vertices with 57 edges. Three of the graphs have $(\delta, \Delta) = (3, 5)$ and $(\deg_3, \deg_4, \deg_5) = (1, 19, 5)$. One of these graphs has no sink node and set $S_{\Gamma,4}$ is empty. The other two have an embedded $S_{5,[4,4,4,4,3]}$ star and non-empty sets $S_{\Gamma,4}$ where every element of $S_{\Gamma,4}$ contains a child of degree 4 of a sink node, the vertex of degree 3, and 2 further vertices of degree 4. In the remaining three graphs, $(\delta, \Delta) = (4, 5)$, $(\deg_4, \deg_5) = (11, 14)$ and there is an embedded $S_{5,[4,4,4,4,3]}$ star. One of these graphs has empty set $S_{\Gamma,4}$, and for the other two $S_{\Gamma,4}$ contains a child of degree 4 of a sink node and 3 other vertices of degree 4. In addition, for each of $\Gamma_3, \ldots, \Gamma_5$, $S_{\Gamma,3}$ does not contain 3 non-intersecting elements consisting entirely of vertices of degree 4.

Proof Restricting our search to graphs with values of (δ, Δ) , with the identified embedded stars from Theorem 7 produced a set of graphs. Isomorph

elimination using nauty [12] revealed there to be six graphs, A_0, \ldots, A_5 . Using a computer the graphs were shown to satisfy the stated properties. For details see Appendix F.

Lemma 19 If Γ is a graph of girth at least 5 on 25 vertices with 57 edges and X_1 , X_2 , X_3 parallel elements of of $S_{\Gamma,3}$ then

- 1. if $(\delta, \Delta) = (4, 5)$ one of the sets must contain a vertex of degree 5
- 2. it is not possible that X_1 contains all vertices of degree 3 and there are no edges between X_1 and X_2 , or between X_1 and X_3 .

Proof Follows from examination of graphs $\Gamma_0 \dots \Gamma_5$ (and corresponding sets $S_{\Gamma,3}$) as shown in Appendix F.

9 Case v = 26

Theorem 8 If Γ is a graph of girth at least 5 on 26 vertices with 61 edges then $(\delta, \Delta) = (4, 5)$ and Γ has an embedded $S_{5,[4,4,4,4,4]}$ star.

Proof We know from Table 1 that in this case the possible values for (δ, Δ) are (4,5) and (4,6). Since in all cases $\delta = f(26) - f(25)$, by Lemma 3, Γ can be constructed from one of the extremal graphs on 25 vertices described in Lemma 18, Γ' , by adding a vertex x of degree 4 and edges from x to all vertices in an element of $S_{\Gamma',4}$. By Lemma 18, it follows that, in Γ , $(\delta, \Delta) = (4,5)$ and Γ has an embedded $S_{5,[4,4,4,4,4]}$ star.

Lemma 20 There are 2 graphs of girth at least 5 on 26 vertices with 61 edges, both have $(\delta, \Delta) = (4, 5)$. In one of these graphs, set $S_{\Gamma,4}$ is empty. In the other, $S_{\Gamma,4}$ contains 1 set, which consists of 4 vertices of degree 4, none of which is a child of a sink node. In one graph there is a unique set $X = \{X_1, X_2\}$ containing two non-intersecting elements of $S_{\Gamma,3}$ that each consist of elements of degree 4, and, for all $x_1 \in X_1$, $x_2 \in X_2$ there is no edge $(x_1, x_2) \in \Gamma$. In the other graph there is no such set X.

Proof From Theorem 8 all extremal graphs on 26 vertices can be constructed by adding a new vertex x, and edges to a set of 4 vertices that is a set in

 $S_{\Gamma',4}$, where Γ' is one of the 6 extremal graphs on 25 vertices. This produced a set of 6 graphs. Isomorph elimination using nauty [12] revealed there to be two distinct graphs, A_0, A_1 . Using a computer the graphs were shown to satisfy the stated properties. See Appendix G for details.

10 Case v = 27

Theorem 9 If Γ is a graph of girth at least 5 on 27 vertices with 65 edges then $(\delta, \Delta) = (4, 5)$ and Γ has an embedded $S_{5,[4,4,4,4,4]}$ star.

Proof We know from Table 1 that in this case the possible values for (δ, Δ) are (4,5) and (4,6). Since in all cases $\delta = f(27) - f(26)$, by Lemma 3, Γ can be constructed from an extremal graph on 26 vertices described in Lemma 20, Γ' , by adding a vertex x of degree 4 and edges from x to all vertices in an element of $S_{\Gamma',4}$. By Lemma 20 it follows that, in Γ , $(\delta, \Delta) = (4,5)$ and (since any non-empty set $S_{\Gamma',4}$ does *not* contain the child of a sink node), Γ has an embedded $S_{5,[4,4,4,4,4]}$ star.

Lemma 21 There is 1 graph of girth at least 5 on 27 vertices with 65 edges. In this graph $(\delta, \Delta) = (4, 5)$ and $S_{\Gamma,3}$ contains 5 sets, each of which contains 1 vertex of degree 4 and 2 of degree 5. All vertices of degree 5 in elements of $S_{\Gamma,3}$ are roots of an embedded $S_{5,[4,4,4,4,3]}$ star. Set $S_{\Gamma,4}$ is empty.

Proof From Theorem 9 all extremal graphs on 27 vertices can be constructed by adding a new vertex x, and edges to a set of 4 vertices that is a set in $S_{\Gamma',4}$, where Γ' is one of the 2 extremal graphs on 26 vertices. Since, by Lemma 20 only one of the extremal graphs on 26 vertices has a non-empty set $S_{\Gamma',4}$, and this contains only one set, this produces a single graph. Using a computer the graph was shown to satisfy the stated properties. See Appendix H for details.

11 Case v = 28

Theorem 10 If Γ is a graph of girth at least 5 on 28 vertices with 68 edges then $(\delta, \Delta) = (3, 6)$, $(deg_3, deg_4, deg_5, deg_6) = (1, 4, 21, 2)$, and there is an embedded $S_{6,[4,4,4,3,3]}$ star, or $(\delta, \Delta) = (4, 5)$ or (4, 6).

If $(\delta, \Delta) = (4, 5)$ then $(deg_4, deg_5) = (4, 24)$ and there is an embedded $S_{5,[4,4,4,4,4]}$ star. If $(\delta, \Delta) = (4, 6)$ then $(deg_4, deg_5, deg_6) \in \{(i, 32 - 2i, i - 4) : 5 \le i \le 13\}$ and there is an embedded $S_{6,[4,4,4,3,3,3]}$ star.

Proof We know from Table 1 that in this case the possible values for (δ, Δ) are (3,5), (3,6), (3,7), (3,8), (3,9), (4,5) or (4,6). If $\delta = 3$, by Lemma 3, Γ can be constructed from the extremal graph on 27 vertices described in Lemma 21, Γ' , by adding a vertex x of degree 3 and edges from x to all vertices in an element of $S_{\Gamma',3}$. By Lemma 21 it follows that, in Γ , $(\delta, \Delta) = (3,6)$, $(deg_3, deg_4, deg_5, deg_6) = (1,4,21,2)$, and there is an embedded $S_{6,[4,4,4,4,3,2]}$ star.

If $(\delta, \Delta) = (4, 5)$ then $(deg_4, deg_5) = (4, 24)$ and there are at most 16 edges from the vertices of degree 4 to the vertices of degree 5. Hence at least one vertex of degree 5 has no neighbours of degree 4 and the result follows.

If $(\delta, \Delta) = (4, 6)$ then, since $deg_4 > 0$ and $deg_6 > 0$, $(deg_4, deg_5, deg_6) \in \{(i, 32 - 2i, i - 4) : 5 \le i \le 16\}$. A vertex of degree 6 can have at most one neighbour of degree 6, and so has at least 5 edges to the set S containing the vertices of degrees 4 and 5. It follows that there is a linear space on $deg_4 + deg_5$ points containing at least deg_6 blocks of size 5. It follows from Lemma 6 that this does not hold when $i \ge 14$.

If there is no embedded $S_{6,[4,4,4,3,3,3]}$ star then every vertex of size 6 has at least 4 neighbours of degree 4. This is only possible if there is a linear space on deg_4 points that has at least deg_6 blocks of size at least 4. By Lemma 6, this does not hold if $5 < deg_4 \le 11$. So there is an embedded $S_{6,[4,4,4,3,3,3]}$ star except possibly where $deg_4 = 5$, 12 or 13.

Suppose that $deg_4 = 5$ then $(deg_4, deg_5, deg_6) = (5, 22, 1)$. If there is no embedded $S_{6,[4,4,4,3,3,3]}$ star the vertex x of degree 6 is adjacent to at least 4 of the vertices of degree 4. There are 3 cases to consider: x is adjacent to 5 vertices of degree 4 and 1 of degree 5; x is adjacent to 4 vertices of degree 4 and there is a further edge among the vertices of degree 4; and x is adjacent to 4 vertices of degree 4 and there is no further edge among the vertices of degree 4. In all cases, let T denote the set of edges from the vertices of degree 5 to the vertices of degree 4 and 6. In the first two cases, |T| = 16 and it follows that the graph Γ_5 on the 22 vertices of degree 5 has 47 edges and is extremal.

In the first case, each of the vertices of degree 4 are in edges with 3 of the vertices of degree 5. Since all of the vertices of degree 4 are adjacent to x, it follows that $S_{\Gamma_5,3}$ contains 5 non-intersecting sets. This is not possible by Lemma 14.

In the second case, let Γ_5 be one of the extremal graphs Γ_0 , Γ_1 , Γ_2 described in Lemma 13. Let x be the vertex of degree 6 and $\{a, b, c, d, e\}$ the vertices of degree 5, where x is adjacent to a, b, c and d, and d and e are adjacent. Let A, B, C, D, E and X be the sets of vertices in V_5 that are adjacent to a, b, c, d, e and x in Γ . Note that each of these sets contain vertices that have degree at most 4 in Γ_5 , |A| = |B| = |C| = |E| = 3, and |D| = |X| = 2. Sets |A|, |B|, |C|, |D| and |X| do not intersect, and any element that is in two of the sets is in E. It follows that E contains all of the vertices of degree 3 in Γ_5 and all of the vertices of degree 4 in Γ_5 are in precisely one of the sets. Set X must contain 2 elements of degree 4, p and q say, that are not in edges with any element in sets A, B, C or D (or there is a square). So any neighbour of degree 4 of p or q must be in set E, with the vertex of degree 3 in Γ_5 , and p and q have at most 2 neighbours of degree 4 between them. By Lemma 14 this is not possible.

If x is adjacent to 4 vertices of degree 4 and there is no further edge among the vertices of degree 4, then let $\Sigma = \{a, b, c, d\}$ denote the set of vertices of degree 4 adjacent to x, e the remaining vertex of degree 4, and X the set of two vertices of degree 5 that are adjacent to x. Let $\Gamma_{5,e}$ denote the graph formed by removing $x \cup \Sigma$. Then $\Gamma_{5,e}$ has 23 vertices and 50 edges, is extremal and has vertices of degree 4 or 5. The vertices that have degree 4 in $\Gamma_{5,e}$ are those that are in an edge in Γ with an element of Σ , vertices in X and e. By an argument similar to the above, the elements of X must have at most 1 neighbour (i.e. e) of degree 4 In $\Gamma_{5,e}$. But Lemma 16 the elements of X have a common neighbour in $\Gamma_{5,e}$. Since, in Γ , both elements of X are adjacent to x, there is a cycle of length 4. This is a contradiction, so if $(deg_4, deg_5, deg_6) = (5, 22, 1)$ there is an embedded $S_{6,[4,4,4,3,3,3]}$ star.

Suppose that $(deg_4, deg_5, deg_6) = (12, 8, 8)$. If there is no embedded $S_{6,[4,4,4,3,3,3]}$ star every vertex of degree 6 is adjacent to at least 4 vertices of degree 4. So there is a linear space on 12 points containing 8 blocks of size at least 4. It follows from [3] that there must be 12 blocks of size exactly 4. There is one such linear space, and all of the blocks intersect, by Lemma 8. It follows that no two vertices of degree 6 can be adjacent to each other, or adjacent to a common vertex of degree 5. Since every vertex is adjacent to two vertices of degree 5 this is impossible. So if $(deg_4, deg_5, deg_6) = (12, 8, 8)$ there is an embedded $S_{6,[4,4,4,3,3,3]}$ star.

Suppose that $(deg_4, deg_5, deg_6) = (13, 6, 9)$. If there is no embedded

 $S_{6,[4,4,4,3,3,3]}$ star every vertex of degree 6 is adjacent to at least 4 vertices of degree 4. So there is a linear space Λ on 13 points containing 9 blocks of size at least 4. Since there is no linear space on 13 points with a block of size 5 and 8 blocks of size at least 4, there are exactly 36 edges from the vertices of degree 6 to the vertices of degree 4. By Lemma 9, Λ has no set of 3 non-intersecting blocks so no vertex of degree 6 has two neighbours of degree 6, and so is in at least one edge with a vertex of degree 5. Hence there are at least 9 edges from the vertices of degree 6 to the vertices of degree 5. If a vertex of degree 5 is in two edges with vertices of degree 6, the corresponding blocks in Λ must not intersect (or there is a square). By Lemma 9, Λ has at most 3 pairs of non-intersecting blocks and it follows that there are exactly 9 edges from the vertices of degree 6 to the vertices of degree 5, and every vertex of degree 6 is in one edge with another vertex of degree 6. This is not possible (the sum of the degrees in the graph on the vertices of degree 6 must be even).

Lemma 22 There are 4 graphs of girth at least 5 on 28 vertices with 68 edges.

- There is one graph for which (δ, Δ) = (3,6). Here (deg₃, deg₄, deg₅, deg₆) = (1,4,21,2) and every element of S_{Γ,4} contains the vertex of degree 3, 1 vertex of degree 4 and 2 of degree 5. Both vertices of degree 6 are sink nodes, and the centre of embedded S_{6,[4,4,4,4,3,2]} stars.
- There is one graph for which $(\delta, \Delta) = (4, 5)$. Set $S_{\Gamma,4}$ is empty.
- There are 2 graphs for which (δ, Δ) = (4,6). In each case there are embedded S_{6,[444,333]} star. In the first graph (deg₄, deg₅, deg₆) = (6, 20, 2) and every element of S_{Γ,4} contains 2 vertices of degree 4 and 2 of degree 5, and in the second, (deg₄, deg₅, deg₆) = (7, 18, 3) and every element of S_{Γ,4} contains 3 vertices of degree 4 and 1 of degree 5. In both cases, for every sink node p, every element of S_{Γ,4} contains exactly 1 vertex of degree 4 adjacent to p.

Proof (1) From Theorem 10 all extremal graphs on 28 vertices with $\delta = 3$ can be constructed by adding a new vertex x, and edges to a set of 3 vertices that is a set in $S_{\Gamma',3}$, where Γ' is the extremal graph on 27 vertices. Since, by Lemma 21 there is one graph Γ' and 5 sets $S_{\Gamma',3}$, there are 5 graphs to check. Using nauty it was shown that all of these graphs are isomorphic, so

there is only one graph in this case. Using a computer the graph was shown to satisfy the stated property.

(2) If $(\delta, \Delta) = (4, 5)$ then $(deg_4, deg_5) = (4, 24)$. If there are e edges amongst the vertices of degree 4 then there are 16 - 2e between vertices of degree 4 and vertices of degree 5, and 52 + e among the vertices of degree 5. It follows that $e \leq 2$.

If e = 2 then the graph on the vertices of degree 5 (Γ') has 54 edges and is extremal. If x is a vertex in Γ of degree 4 that is in no edges with other vertices of degree 4, then the graph on the vertices of degree 5 and x has 25 vertices and 58 edges, which is not possible. So there are two parallel edges on the vertices of degree 4. The sets of vertices of degree 5 adjacent to each of the vertices of degree 4 must not intersect (as Γ' contains no vertex of degree less than 4) and for each pair of adjacent vertices of degree 4 there is no edge between their neighbours of degree 5 (or there is a square). It follows that $S_{\Gamma',3}$ contains 4 non-intersecting elements for which there are are two pairs with no edge between either of the pairs. This is not possible by Lemma 17.

If e = 0 then restricting search to this case showed there to be no graphs. The search in this case took 13 hours.

If e=1 then suppose that v_1 and v_2 are adjacent. The graph Γ' with vertices $V\setminus\{v_1,v_2\}$ has 26 vertices and 61 edges, so is maximal. The sets of three vertices of degree 5 adjacent to v_1 and v_2 respectively must be distinct and there must be no edge between these sets. So $S_{\Gamma',3}$ contains a pair of non-intersecting sets that have no edges between them. By Lemma 20 there is one maximal graph Γ' for which $S_{\Gamma',3}$ contains such a pair, and one suitable pair $((X_1, X_2)$ say). Hence, since Γ is constructed from Γ' by adding a new pair of adjacent vertices v_1 and v_2 with edges to the vertices in X_1 and X_2 , there is one graph Γ .

(3) Let Γ be a graph with $(\delta, \Delta) = (4, 6)$. By the proof of Theorem 10 $(deg_4, deg_5, deg_6) \in \{(i, 32 - 2i, i - 4) : 5 \le i \le 16\}$. If there is an edge between two vertices, v_1 and v_2 of degree 4, then removing the vertices and all edges on them leaves an extremal graph on 26 vertices. Since neither extremal graph on 26 vertices has any vertices of degree 6, it follows that the sets of vertices adjacent to v_1 (that are not v_2) and to v_2 (that are not v_1) are elements of $S_{\Gamma',3}$ that are parallel, have no edges between them, and contain at least one vertex of degree 5. Only one of the extremal graphs on 26 vertices have such a pair of sets, and there are 3 such pairs. These lead to two

non-isomorphic extremal graphs Γ which have $(deg_4, deg_5, deg_6) = (6, 20, 2)$ and $(deg_4, deg_5, deg_6) = (7, 18, 3)$ respectively.

Let us assume then that there are no edges amongst the vertices of degree 4. If a vertex v_1 of degree 5 has 2 neighbours, q_1 , q_2 say, of degree 4, then removing v_1 , q_1 and q_2 leaves an extremal graph on 25 vertices (with 57 edges), Γ' say. Let X_1 , X_2 and X_3 be the remaining neighbours of v_1 , q_1 and q_2 in Γ . Then X_1 , X_2 and X_3 are parallel elements of $S_{\Gamma',3}$ for which there are no edges between X_1 and X_2 , or between X_1 and X_3 . In addition, since Γ has no vertices of degree 3, any vertex of degree 3 in Γ' must be in X_1 , X_2 or X_3 . Since there are no edges between vertices of degree 4 in Γ , if follows that all of the vertices of degree 3 in Γ' are in X_1 . There is no suitable extremal graph Γ' , by Lemma 19. So in Γ no vertex of degree 5 has more than 1 neighbour of degree 4.

Consider the embedded $S_{6,[4,4,4,3,3,3]}$ star, with root p. Three of its children have degree 4 and all other vertices of degree 4 must be grandchildren, with parents having degree 5 (as there are no edges between vertices of degree 4). No two of these grandchildren can have the same parent (as no vertex of degree 5 has more than one child of degree 4). It follows that $i \leq 6$.

If i=5 then all of the grandchildren have degree 4 or 5. Any grandchild x of degree 4 must have 3 edges to vertices of degree 5 which don't have a parent of degree 4. It follows x has edges to two vertices with the same parent, and there is a square.

If i=6 a similar argument shows that all of the grandchildren of degree 4 must have edges to the grandchild p_2 of degree 6, and p_2 has a parent of degree 4 (or a similar argument applies). So we have the situation illustrated in Figure 10. Note that p_2 is adjacent to all of the grandchildren of degree 4 and two of the grandchildren of degree 5, x_1 and x_2 . Now the grandchildren of degree 4 are each adjacent to p_2 and two of the grandchildren of degree 5 that have a parent of degree 5. Thus the vertices in π_1 and π_2 are at a distance greater than 2 from p_2 unless they are adjacent to x_1 or x_2 . At most two elements of $\pi_1 \cup \pi_2$ can have edges to x_1 or x_2 , so at least two vertices are at a distance greater than 2 from p_2 , which is impossible as p_2 is the root of an embedded $S_{6,[4,4,4,3,3,3]}$ star (which contains 27 of the vertices).

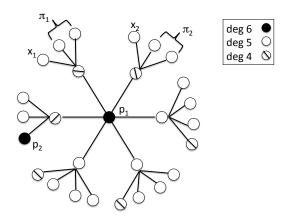


Figure 10: Embedded star, i = 6, no edges between vertices of degree 4

12 Case v = 29

Theorem 11 If Γ is a graph of girth at least 5 on 29 vertices with 72 edges then $(\delta, \Delta) = (4, 6)$ and Γ has an embedded $S_{6,[4,4,4,4,3,3]}$ star.

Proof We know from Table 1 that in this case the possible values for (δ, Δ) are (4,5), (4,6) and (4,7). Since in all cases $\delta = f(29) - f(28)$, Γ is constructed from an extremal graph on 28 vertices, Γ' , by adding a new vertex x of degree 4 and 4 edges from x to a set $S_{\Gamma',4}$. By Lemma 22 there are 4 possibilities for Γ' . (i) Γ' has $(deg_3, deg_4, deg_5, deg_6) = (1,4,21,2)$. In this case, all elements of $S_{\Gamma',4}$ contain the vertex of degree 3, which is a child of the root of a $S_{6,[4,4,4,4,3,2]}$ star, and no vertex of degree 6 – the result follows. (ii) Γ' has $(deg_4, deg_5) = (4,24)$. In this case $S_{\Gamma',4}$ is empty, so this case is impossible. (iii) Γ' has $(deg_4, deg_5, deg_6) = (6,20,2)$ or (7,18,3) then all elements of $S_{\Gamma',4}$ contain a child of degree 4 of a root of a $S_{6,[4,4,4,3,3,3]}$ star and no vertex of degree 6, and the result follows.

Lemma 23 There is 1 graph of girth at least 5 on 29 vertices with 72 edges. In this graph $(\delta, \Delta) = (4, 6)$ and $(deg_4, deg_5, deg_6) = (5, 20, 4)$. Set $S_{\Gamma,4}$ contains 2 sets, each of which contains 2 vertices of degree 4 and 2 of degree 5.

Proof From Theorem 11 any extremal graph Γ on 29 vertices can be constructed by adding a new vertex x, and edges to a set of 4 vertices that is a

set in $S_{\Gamma',4}$, where Γ' is one of the 4 extremal graphs on 28 vertices. There are 7 potential graphs Γ . All of these graphs are shown to be isomorphic, using nauty, and the single graph was shown to satisfy the stated property.

13 Case v = 30

Theorem 12 If Γ is a graph of girth at least 5 on 30 vertices with 76 edges then $(\delta, \Delta) = (4, 6)$ and Γ has an embedded $S_{6,[4,4,4,4,3]}$ star and an embedded $S_{6,[5,4,4,4,3,3]}$ star.

Proof We know from Table 1 that in this case the possible values for (δ, Δ) are (4,6) and (4,7). Since in all cases $\delta = f(30) - f(29)$, Γ is constructed from the extremal graph on 29 vertices, Γ' , by adding a new vertex x of degree 4 and 4 edges from x to a set in $S_{\Gamma',4}$. By Lemma 23, Γ' has $(deg_4, deg_5, deg_6) = (5,20,4)$. In this case, all elements of $S_{\Gamma',4}$ contain two vertices of degree 4 and two of degree 5. So clearly, in Γ , $(\delta, \Delta) = (4,6)$ and $(deg_4, deg_5, deg_6) = (4,20,6)$. Both elements of $S_{\Gamma',4}$ contain the child of an embedded $S_{6,[4,4,4,4,3,3]}$ star of Γ' of degree 4, and the child of another embedded $S_{6,[4,4,4,4,3,3]}$ star of Γ' of degree 5. The result follows.

Lemma 24 There is 1 graph of girth at least 5 on 30 vertices with 76 edges. In this graph $(\delta, \Delta) = (4, 6)$ and $(deg_4, deg_5, deg_6) = (4, 20, 6)$. Set $S_{\Gamma,4}$ contains 2 sets, each of which contains 2 vertices of degree 4 and 2 of degree 5, and $S_{\Gamma,5}$ is empty.

Proof From Theorem 12 any extremal graph Γ on 30 vertices can be constructed by adding a new vertex x, and edges to a set of 4 vertices that is a set in $S_{\Gamma',4}$, where Γ' is the extremal graphs on 29 vertices. There are 2 potential graphs Γ , which are shown to be isomorphic, using nauty, and the single graph was shown to satisfy the stated properties.

14 Case v = 31

Theorem 13 If Γ is a graph of girth at least 5 on 31 vertices then Γ has at most 80 edges. If Γ has 80 edges then either $(\delta, \Delta) = (4, 6)$ and Γ has

an embedded $S_{6,[4,4,4,4,4,4]}$ star and an embedded $S_{6,[5,4,4,4,4,3]}$ star, or $(\delta, \Delta) = (5,6)$ and Γ has an embedded $S_{6,[4,4,4,4,4,4]}$ star.

Proof Suppose that Γ had 81 edges, then we must have $\delta = 5$. Since the extremal graph Γ' on 29 vertices with 76 edges has empty set $S_{\Gamma',5}$, this is not possible. So there are at most 80 edges. We know from Table 1 that in this case the possible values for (δ, Δ) are (4, 6), (4, 7) and (5, 6).

If $\delta=4$ then since $\delta=f(31)-f(30)$, Γ is constructed from the extremal graph on 30 vertices, Γ' , by adding a new vertex x of degree 4 and 4 edges from x to a set from $S_{\Gamma',4}$. By Lemma 24 Γ' has $(deg_4, deg_5, deg_6)=(4,20,6)$. All elements of $S_{\Gamma',4}$ contain two vertices of degree 4 and two of degree 5. So clearly, in Γ , $(\delta, \Delta)=(4,6)$ and $(deg_4, deg_5, deg_6)=(3,20,8)$. By Appendix K, Γ' has two embedded $S_{6,[4,4,4,4,4,3]}$ stars, each of which has children from both elements, s_1 and s_2 say, of $S_{\Gamma',4}$. In the first star the child from s_1 has degree 4 and the child from s_2 has degree 5, and in the second star, the reverse is true. The result follows.

If $(\delta, \Delta) = (5, 6)$ then $(deg_5, deg_6) = (26, 5)$. Every vertex of degree 6 has 6 neighbours of degree 5.

Lemma 25 There are 2 graphs of girth at least 5 on 31 vertices with 80 edges. In the first graph $(\delta, \Delta) = (4, 6)$, $(deg_4, deg_5, deg_6) = (3, 20, 8)$ and set $S_{\Gamma,5}$ contains one element, which consists of 2 vertices of degree 5 and 3 of degree 4. In the second, $(\delta, \Delta) = (5, 6)$ $(deg_5, deg_6) = (26, 5)$ and $S_{\Gamma,5}$ contains one element, which consists of 5 vertices of degree 5.

Proof From Theorem 13 any extremal graph Γ on 31 vertices can either be constructed by adding a new vertex x, and edges to a set of 4 vertices that is a set in $S_{\Gamma',4}$, where Γ' is the extremal graphs on 30 vertices, or has $(\delta, \Delta) = (5, 6)$ and an embedded $S_{6,[4,4,4,4,4]}$ star. In the first case there are 2 potential graphs Γ , which are shown to be isomorphic, using nauty, and the single graph was shown to satisfy the stated property. When $(\delta, \Delta) = (5, 6)$ restricting search to this case, and fixing the embedded $S_{6,[4,4,4,4,4]}$ produced 720 graphs. Applying nauty revealed there to be 1 unique graph, which satisfies the stated property.

15 Case v = 32

Theorem 14 If Γ is a graph of girth at least 5 on 32 vertices with 85 edges then there is an embedded $S_{6,[5,4,4,4,4,4]}$ star.

Proof We know from Table 1 that in this case all vertices have degree 5 or 6. There are 22 vertices of degree 5 and 10 vertices of degree 6.

Suppose that no vertex of degree 6 has a neighbour of degree 6. Then every vertex of degree 6 has 6 neighbours of degree 5. The sets of neighbours of each of the vertices of degree 6 form a linear space on 22 points with 10 blocks of size 6, contradicting Lemma 6.

Lemma 26 There is 1 graph of girth at least 5 on 32 vertices with 85 edges. In this graph $(\delta, \Delta) = (5, 6)$, $(deg_5, deg_6) = (22, 10)$ and $S_{\Gamma,3}$ is empty. Every element of $S_{\Gamma,2}$ contains 2 vertices of degree 5, at least one of which is the child of an embedded $S_{6,[5,4,4,4,4,4]}$ star.

Proof From Theorem 14 all extremal graphs on 32 vertices has $(\delta, \Delta) = (5,6)$ and an embedded $S_{6,[5,4,4,4,4,4]}$ star. Restricting search to this case and applying nauty revealed there to be 1 graph. Alternatively, since $\delta = f(v) - f(v-1)$ we can construct all graphs by adding a new vertex x and edges to a set of 5 vertices that is a set in $S_{\Gamma',5}$, where Γ' is an extremal graph on 30 vertices. There are two such graphs, and in each case $S_{\Gamma',5}$ contains 1 element. So there are 2 potential graphs. These are shown to be isomorphic.

Appendix A

The extremal graph (20, 41). Note that Γ_0 has $(deg_3, deg_4, deg_5) = (1, 16, 3)$. Γ_0 has incidence array:

Edge set is:

$$(0,4), (0,7), (0,10), (0,13), (0,19), (1,5), (1,8), (1,11), \\ (1,14), (1,19), (2,3), (2,6), (2,9), (2,12), (2,19), \\ (3,4), (3,14), (3,15), (4,5), (4,18), (5,6), (5,17), \\ (6,7), (6,16), (7,8), (7,15), (8,9), (8,18), (9,10), \\ (9,17), (10,11), (10,16), (11,12), (11,15), (12,13), \\ (12,18), (13,14), (13,17), (14,16), (15,17), (16,18)$$

Set $S_{\Gamma_0,3}$ is given below. All elements contain vertex 19 of degree 3, and two other vertices of degree 4.

$$S_{\Gamma_0,3} = \{(15,16,19)(15,18,19)(16,17,19)(17,18,19)\}$$

Appendix B

The 3 extremal graphs (21, 44). Note that graph Γ_0 has $(deg_3, deg_4, deg_5) = (1, 15, 5)$, and graphs Γ_1 and Γ_2 have $(deg_4, deg_5) = (17, 4)$.

 Γ_0 has incidence array:

$$(5, 5, 5, 4, 4, 4, 4, 4, 4, 4, 4, 4, 4, 4, 5, 5, 4, 4, 4, 3)$$

Edge set is:

$$(0,4), (0,7), (0,10), (0,13), (0,19), (1,5), (1,8), (1,11), \\ (1,14), (1,19), (2,3), (2,6), (2,9), (2,12), (2,19), (3,4), \\ (3,14), (3,15), (4,5), (4,18), (5,6), (5,17), (6,7), \\ (6,16), (7,8), (7,15), (8,9), (8,18), (9,10), (9,17), \\ (10,11), (10,16), (11,12), (11,15), (12,13), (12,18), (13,14), \\ (13,17), (14,16), (15,17), (15,20), (16,18), (16,20), (19,20) \\ \end{cases}$$

Set $S_{\Gamma_0,3}$ is given below. All elements contain vertices of degree 3 or 4.

$$S_{\Gamma_0,3} = \{(4,9,20)(5,12,20)(8,13,20)(17,18,19)\}$$

 Γ_1 has incidence array:

$$(5, 4, 4, 4, 4, 4, 5, 5, 5, 4, 4, 4, 4, 4, 4, 4, 4, 4, 4, 4, 4, 4)$$

Edge set is:

$$(0,1), (0,2), (0,3), (0,4), (0,5), (1,6), (1,7), (1,8), \\ (2,9), (2,10), (2,11), (3,12), (3,13), (3,14), (4,15), (4,16), \\ (4,17), (5,18), (5,19), (5,20), (6,9), (6,12), (6,15), \\ (6,18), (7,10), (7,13), (7,16), (7,19), (8,11), (8,14), \\ (8,17), (8,20), (9,13), (9,17), (10,14), (10,15), (11,12), \\ (11,16), (12,19), (13,20), (14,18), (15,20), (16,18), (17,19) \\ \end{cases}$$

Set $S_{\Gamma_1,3}$ is empty.

 Γ_2 has incidence array:

$$(5, 4, 4, 4, 4, 4, 5, 5, 4, 4, 4, 5, 4, 4, 4, 4, 4, 4, 4, 4, 4, 4, 4)$$

Edge set is:

$$(0,1), (0,2), (0,3), (0,4), (0,5), (1,6), (1,7), (1,8), \\ (2,9), (2,10), (2,11), (3,12), (3,13), (3,14), (4,15), (4,16), \\ (4,17), (5,18), (5,19), (5,20), (6,9), (6,12), (6,15), \\ (6,18), (7,10), (7,13), (7,16), (7,19), (8,11), (8,14), \\ (8,17), (9,13), (9,17), (10,14), (10,15), (11,12), (11,16), \\ (11,20), (12,19), (13,20), (14,18), (15,20), (16,18), (17,19) \\ \end{cases}$$

Sets $S_{\Gamma,3}$ is empty.

Appendix C

The 3 extremal graphs (22, 47). Note that graph Γ_0 has $(deg_4, deg_5) = (16, 6)$, graph Γ_1 has $(deg_3, deg_4, deg_5) = (2, 12, 8)$ and graph Γ_2 has $(deg_3, deg_4, deg_5) = (1, 14, 7)$.

 Γ_0 has incidence array:

and degree sequence:

$$(4, 4, 4, 4, 5, 4, 4, 4, 5, 4, 4, 4, 5, 4, 5, 4, 4, 4, 4, 4, 5, 5)$$

Edge set is:

```
(0,9), (0,12), (0,15), (0,20), (1,6), (1,8), (1,11), (1,20), \\ (2,5), (2,7), (2,14), (2,20), (3,4), (3,10), (3,13), (3,20), \\ (4,7), (4,11), (4,15), (4,19), (5,8), (5,13), (5,19), (6,12), \\ (6,14), (6,19), (7,12), (7,18), (8,10), (8,15), (8,18), (9,11), \\ (9,14), (9,18), (10,14), (10,17), (11,17), (12,13), (12,17), (13,16), \\ (14,16), (15,16), (16,21), (17,21), (18,21), (19,21), (20,21) \\ \end{cases}
```

The sink nodes are vertices 20 and 21, which have sets of children $\{0, 1, 2, 3, 21\}$ and $\{16, 17, 18, 19, 20\}$.

Set $S_{\Gamma_0,3}$ is given below. All elements of $S_{\Gamma_0,3}$ contain no vertex of degree 5, and contain at least one child of a sink node.

$$S_{\Gamma_0,3} = \{(0,10,19), (1,7,16), (2,15,17), (3,6,18)\}$$

Note the elements of $S_{\Gamma_0,3}$ do not intersect.

The neighbourhoods of each vertex of degree 4 are given below, with vertices of degree 5 shown in bold. It can be seen that every vertex of degree 4 has at least two neighbours of degree 4.

```
Nb(0) = 9, 12, 15, 20

Nb(1) = 6, 8, 11, 20

Nb(2) = 5, 7, 14, 20

Nb(3) = 4, 10, 13, 20

Nb(5) = 2, 8, 13, 19

Nb(6) = 1, 12, 14, 19

Nb(7) = 2, 4, 12, 18

Nb(9) = 0, 11, 14, 18

Nb(10) = 3, 8, 14, 17

Nb(11) = 1, 4, 9, 17


Nb(13) = 3, 5, 12, 16

Nb(15) = 0, 4, 8, 16
```

$$Nb(16) = 13, \mathbf{14}, 15, \mathbf{21}$$

 $Nb(17) = 10, 11, \mathbf{12}, \mathbf{21}$
 $Nb(18) = 7, \mathbf{8}, 9, \mathbf{21}$
 $Nb(19) = \mathbf{4}, 5, 6, \mathbf{21}$

 Γ_1 has incidence array:



and degree sequence:

$$(4, 4, 4, 4, 4, 4, 4, 4, 4, 4, 4, 5, 5, 5, 5, 5, 3, 3, 5, 5, 5, 5)$$

Edge set is:

$$(0,7), (0,11), (0,15), (0,20), (1,6), (1,10), (1,13), (1,20), \\ (2,5), (2,9), (2,12), (2,20), (3,4), (3,8), (3,14), (3,20), \\ (4,11), (4,13), (4,19), (5,10), (5,15), (5,19), (6,8), (6,12), \\ (6,19), (7,9), (7,14), (7,19), (8,15), (8,18), (9,13), (9,18), \\ (10,14), (10,18), (11,12), (11,18), (12,14), (12,17), (13,15), (13,17), \\ (14,16), (15,16), (16,21), (17,21), (18,21), (19,21), (20,21) \\ \end{cases}$$

The sink nodes are vertices 18, 19, 20 and 21, which have sets of children $\{8, 9, 10, 11, 21\}$, $\{4, 5, 6, 7, 21\}$, $\{0, 1, 2, 3, 21\}$ and $\{16, 17, 18, 19, 20\}$. respectively.

Set $S_{\Gamma_1,3}$ is given below. All elements contain no vertex of degree 5 and contains at least one child of a sink node. No element of $S_{\Gamma_1,3}$ contains both vertices of degree 3 (16 and 17).

$$S_{\Gamma_1,3} = \{(0,10,17), (1,11,16), (2,4,16), (3,5,17), (6,9,16), (7,8,17)\}$$

 Γ_2 has incidence array:

and degree sequence:

$$(3, 4, 4, 4, 4, 4, 5, 4, 4, 4, 5, 5, 4, 4, 5, 5, 4, 4, 4, 4, 5, 5)$$

Edge set is:

$$(0,12), (0,15), (0,20), (1,6), (1,9), (1,11), (1,20), (2,5), \\ (2,8), (2,14), (2,20), (3,4), (3,7), (3,10), (3,20), (4,11), \\ (4,14), (4,19), (5,10), (5,15), (5,19), (6,7), (6,12), (6,13), \\ (6,19), (7,15), (7,18), (8,11), (8,13), (8,18), (9,10), (9,14), \\ (9,18), (10,13), (10,17), (11,15), (11,17), (12,14), (12,17), (13,16), \\ (14,16), (15,16), (16,21), (17,21), (18,21), (19,21), (20,21) \\ \end{cases}$$

The sink nodes are vertices 11 and 21, which have sets of children $\{1, 4, 8, 15, 17\}$ and $\{16, 17, 18, 19, 20\}$.

Sets $S_{\Gamma_2,3}$ is given below. All elements of degree 5 are highlighted in bold. Every element of $S_{\Gamma_2,3}$ contains no vertex of degree 5 and contains at least one child of a sink node.

$$S_{\Gamma_2,3} = \{(0,4,13), (0,4,18), (0,8,19), (0,9,19), (2,7,17), (3,8,12), (5,12,18)\}$$

The neighbourhoods of each vertex of degree 4 are given below, with vertices of degree 5 shown in bold. It can be seen that every vertex of degree

4 has at least two neighbours of degree 4 or 3, except vertices 1, 16 and 17.

Nb(1) = 6, 9, 11, 20 Nb(2) = 5, 8, 14, 20 Nb(3) = 4, 7, 10, 20 Nb(4) = 3, 11, 14, 19 Nb(5) = 2, 10, 15, 19 Nb(7) = 3, 6, 15, 18 Nb(8) = 2, 11, 13, 18 Nb(9) = 1, 10, 14, 18 Nb(12) = 0, 6, 14, 17 Nb(13) = 6, 8, 10, 16 Nb(16) = 13, 14, 15, 21 Nb(17) = 10, 11, 12, 21 Nb(18) = 7, 8, 9, 21Nb(19) = 4, 5, 6, 21

The set of vertices of degree less than 5 that are adjacent to 1, 16 and 17 is $\{9, 13, 12\}$. No two of these vertices are in an element of $S_{\Gamma_2,3}$ with the vertex of degree 3 (0).

Appendix D

The 7 extremal graphs (23, 50). Note that graphs $\Gamma_0 - \Gamma_1$ have $(deg_3, deg_4, deg_5) = (0, 15, 8)$, graphs $\Gamma_2 - \Gamma_4$ have $(deg_3, deg_4, deg_5) = (1, 13, 9)$ and graphs $\Gamma_5 - \Gamma_6$ have $(deg_3, deg_4, deg_5) = (2, 11, 10)$.

 Γ_0 has incidence array:

$$(4, 4, 4, 4, 4, 4, 4, 5, 4, 4, 5, 4, 4, 5, 4, 5, 5, 4, 4, 4, 5, 5, 5)$$

Edge set is:

$$(0,7), (0,10), (0,16), (0,21), (1,6), (1,9), (1,15), (1,21), (2,5), \\ (2,13), (2,14), (2,21), (3,4), (3,8), (3,12), (3,21), (4,10), (4,13), \\ (4,20), (5,8), (5,15), (5,20), (6,11), (6,16), (6,20), (7,9), (7,12), \\ (7,14), (7,20), (8,16), (8,19), (9,13), (9,19), (10,11), (10,15), (10,19), \\ (11,14), (11,18), (12,15), (12,18), (13,16), (13,18), (14,17), \\ (15,17), (16,17), (17,22), (18,22), (19,22), (20,22), (21,22) \\ \end{cases}$$

The sink nodes are vertices 20 and 22, which have sets of children $\{4, 5, 6, 7, 22\}$ and $\{17, 18, 19, 20, 21\}$.

Sets $S_{\Gamma_0,3}$ and $S_{\Gamma_0,4}$ are given below. Neither set has elements containing vertices of degree 5. Every element of $S_{\Gamma_0,4}$ contains at least one child of a sink node.

$$S_{\Gamma_0,3} = \{(0,5,18), (1,4,14), (1,8,14), (1,8,18), (2,6,12), (2,6,19), (2,12,19), (3,9,11), (3,9,17), (5,9,11), (6,12,19)\}$$


 $S_{\Gamma_0,4} = \{(2,6,12,19)\}$

The subgraph on vertices of degree 4 has vertex set $\{0, 1, 2, 3, 4, 5, 6, 8, 9, 11, 12, 14, 17, 18, 19\}$ and degree sequence

$$(0, 2, 2, 3, 1, 2, 2, 3, 2, 3, 2, 3, 1, 2, 2)$$

. The only vertex of degree 0 in this subgraph is vertex 0. This vertex has a common neighbour of degree 5 with the vertices of degree 1 in the subgraph (vertices 4 and 17), namely 10 and 17 respectively.

 Γ_1 has incidence array:



and degree sequence:

$$(4, 4, 4, 5, 5, 4, 4, 4, 4, 5, 4, 4, 5, 4, 4, 4, 5, 4, 4, 4, 5, 5, 5)$$

Edge set is:

$$(0,7), (0,13), (0,16), (0,21), (1,6), (1,10), (1,12), (1,21), (2,5), \\ (2,9), (2,15), (2,21), (3,4), (3,8), (3,11), (3,14), (3,21), (4,10), \\ (4,13), (4,15), (4,20), (5,8), (5,16), (5,20), (6,9), (6,11), (6,20), \\ (7,12), (7,14), (7,20), (8,12), (8,19), (9,13), (9,14), (9,19), (10,16), \\ (10,19), (11,16), (11,18), (12,15), (12,18), (13,18), (14,17), \\ (15,17), (16,17), (17,22), (18,22), (19,22), (20,22), (21,22) \end{cases}$$

Sets $S_{\Gamma_1,3}$ and $S_{\Gamma_1,4}$ are given below. Vertices of degree 5 are written in bold.

$$S_{\Gamma_{1},3} = \{(0,6,8), (0,6,15), (0,15,19), (1,5,13), (1,5,14), (1,13,17), (2,7,10), (2,7,11), (2,10,18), (5,14,18), (6,8,17), (7,11,19), (8,13,17), (\mathbf{9},\mathbf{12},\mathbf{16}), (10,14,18), (11,15,19), \}$$

$$S_{\Gamma_{1},4} = \{\}$$

 Γ_2 has incidence array:

and degree sequence:

$$(4, 4, 4, 4, 4, 4, 3, 4, 5, 4, 5, 4, 5, 5, 5, 4, 5, 4, 4, 4, 5, 5, 5)$$

Edge set is:

$$(0,7), (0,10), (0,16), (0,21), (1,6), (1,9), (1,13), (1,21), (2,5), \\ (2,12), (2,15), (2,21), (3,4), (3,8), (3,14), (3,21), (4,10), (4,12), \\ (4,20), (5,8), (5,11), (5,20), (6,16), (6,20), (7,13), (7,14), (7,20), \\ (8,13), (8,16), (8,19), (9,12), (9,14), (9,19), (10,11), (10,15), (10,19), \\ (11,14), (11,18), (12,16), (12,18), (13,15), (13,18), (14,17), \\ (15,17), (16,17), (17,22), (18,22), (19,22), (20,22), (21,22) \\ \end{cases}$$

Sets $S_{\Gamma_2,3}$ and $S_{\Gamma_2,4}$ are given below. Vertices of degree 5 are written in bold.

$$S_{\Gamma_2,3} = \{(0,5,9), (1,4,17), (1,5,17), (2,6,14), (2,6,19), (2,7,19), (3,6,15), (3,6,18), (9,15,20)\}$$

 $S_{\Gamma_2,4} = \{\}$

 Γ_3 has incidence array:

$$(4, 4, 5, 4, 4, 3, 4, 5, 5, 4, 5, 5, 4, 4, 4, 4, 5, 4, 4, 4, 5, 5, 5)$$

Edge set is:

$$(0,7), (0,10), (0,13), (0,21), (1,6), (1,9), (1,16), (1,21), (2,5), \\ (2,8), (2,12), (2,15), (2,21), (3,4), (3,11), (3,14), (3,21), (4,13), \\ (4,16), (4,20), (5,10), (5,20), (6,8), (6,11), (6,20), (7,9), (7,12), \\ (7,14), (7,20), (8,13), (8,14), (8,19), (9,15), (9,19), (10,11), (10,16), \\ (10,19), (11,15), (11,18), (12,16), (12,18), (13,18), (14,17), \\ (15,17), (16,17), (17,22), (18,22), (19,22), (20,22), (21,22) \\ \end{cases}$$

The sink nodes are vertices 21 and 22, which have sets of children $\{0, 1, 2, 3, 22\}$ and $\{17, 18, 19, 20, 21\}$

Sets $S_{\Gamma_3,3}$ and $S_{\Gamma_3,4}$ are given below. Neither set has elements containing vertices of degree 5. Every element of $S_{\Gamma_3,4}$ contains the vertex of degree 3 at least one vertex of degree 4 that is the child of a sink node.

$$S_{\Gamma_3,3} = \{(0,6,17), (1,5,13), (1,5,14), (1,5,18), (1,14,18), (3,5,9), (3,12,19), (5,9,13), (5,9,18), (5,13,17), (5,14,18)\}$$

 $S_{\Gamma_3,4} = \{(1,5,14,18)\}$

 Γ_4 has incidence array:

$$(4, 5, 4, 3, 4, 4, 4, 4, 5, 4, 5, 5, 4, 5, 4, 5, 4, 4, 4, 4, 5, 5, 5)$$

Edge set is:

$$(0,7), (0,10), (0,13), (0,21), (1,6), (1,9), (1,12), (1,16), (1,21),\\ (2,5), (2,8), (2,11), (2,21), (3,4), (3,15), (3,21), (4,9), (4,13),\\ (4,20), (5,10), (5,16), (5,20), (6,8), (6,15), (6,20), (7,11), (7,14),\\ (7,20), (8,13), (8,14), (8,19), (9,11), (9,19), (10,12), (10,15), (10,19),\\ (11,15), (11,18), (12,14), (12,18), (13,16), (13,18), (14,17),\\ (15,17), (16,17), (17,22), (18,22), (19,22), (20,22), (21,22)$$

There is one sink node, vertex 22 which has set of children {17, 18, 19, 20, 21}.

Sets $S_{\Gamma_4,3}$ and $S_{\Gamma_4,4}$ are given below. Neither set has elements containing vertices of degree 5. All elements of $S_{\Gamma_4,4}$ contain the vertex of degree 3 at least vertex of degree 4 that is child of a sink node 4.

$$S_{\Gamma_{4,3}} = \{(0,9,17), (2,4,12), (2,4,17), (3,5,14), (3,5,18), (3,7,16), (3,7,19), (3,16,19), (5,9,14), (7,16,19)\}$$

$$S_{\Gamma_{4,4}} = \{(3,7,16,19)\}$$

 Γ_5 has incidence array:

$$(3, 4, 4, 4, 3, 4, 4, 4, 5, 5, 5, 4, 5, 5, 5, 5, 4, 4, 4, 4, 5, 5, 5)$$

Edge set is:

$$(0,10), (0,13), (0,21), (1,7), (1,9), (1,16), (1,21), (2,6), (2,12), \\ (2,15), (2,21), (3,5), (3,8), (3,14), (3,21), (4,10), (4,15), (4,20), \\ (5,9), (5,12), (5,20), (6,8), (6,11), (6,20), (7,13), (7,14), (7,20), \\ (8,13), (8,16), (8,19), (9,11), (9,15), (9,19), (10,12), (10,14), (10,19), \\ (11,14), (11,18), (12,16), (12,18), (13,15), (13,18), (14,17), \\ (15,17), (16,17), (17,22), (18,22), (19,22), (20,22), (21,22) \\ \end{cases}$$

Sets $S_{\Gamma_5,3}$ and $S_{\Gamma_5,4}$ are given below. Vertices of degree 5 are written in bold.

$$S_{\Gamma_5,3} = \{(0,5,17), (0,6,17), (0,11,16), (0,16,\mathbf{20}), (1,4,18), (1,6,\mathbf{10}), (2,7,19), (3,4,18), (4,11,16), (4,11,\mathbf{21})\}$$

$$S_{\Gamma_5,4} = \{\}$$

 Γ_6 has incidence array:

$$(4, 5, 4, 4, 4, 4, 4, 4, 4, 4, 5, 5, 3, 5, 5, 5, 3, 4, 5, 5, 5, 5)$$

Edge set is:

$$(0,7), (0,11), (0,14), (0,21), (1,6), (1,10), (1,13), (1,16), (1,21), \\ (2,5), (2,9), (2,15), (2,21), (3,4), (3,8), (3,12), (3,21), (4,11), \\ (4,16), (4,20), (5,10), (5,14), (5,20), (6,8), (6,15), (6,20), (7,9), \\ (7,12), (7,20), (8,14), (8,19), (9,16), (9,19), (10,12), (10,19), (11,13), \\ (11,15), (11,19), (12,15), (12,18), (13,18), (14,16), (14,18), \\ (15,17), (16,17), (17,22), (18,22), (19,22), (20,22), (21,22) \\ \end{cases}$$

The sink nodes are vertices 19, 21 and 22, which have sets of children $\{8, 9, 10, 11, 22\}$, $\{0, 1, 2, 3, 22\}$ and $\{17, 18, 19, 20, 21\}$.

Sets $S_{\Gamma_6,3}$ and $S_{\Gamma_6,4}$ are given below. Neither set has elements containing vertices of degree 5. All elements of $S_{\Gamma_6,4}$ contain the two vertices of degree 3 and at least one vertex of degree 4 that is the child of a sink node.


$$S_{\Gamma_{6,3}} = \{(0, 10, 17), (2, 4, 18), (2, 8, 13), (3, 5, 13), (3, 5, 17), (3, 9, 13), (3, 13, 17), (5, 13, 17), (6, 9, 18), (7, 8, 13), (7, 8, 17), (7, 13, 17), (8, 13, 17), \}$$

$$S_{\Gamma_{6,4}} = \{(3, 5, 13, 17), (7, 8, 13, 17)\}$$

Appendix E

The extremal graph (24, 54). Here $(deg_4, deg_5) = (12, 12)$

 Γ_0 has incidence array:



and degree sequence:

$$(4, 4, 5, 5, 4, 5, 5, 4, 4, 5, 5, 5, 5, 5, 5, 4, 5, 4, 4, 4, 5, 5, 4, 4, 4)$$

Edge set is:

$$(0,11), (0,14), (0,19), (0,23), (1,5), (1,8), (1,13), (1,19), (2,4), (2,7), \\ (2,10), (2,19), (2,22), (3,10), (3,13), (3,18), (3,21), (3,23), (4,11), (4,12), \\ (4,18), (5,6), (5,9), (5,14), (5,18), (6,11), (6,17), (6,21), (6,22), (7,9), \\ (7,13), (7,17), (8,10), (8,12), (8,17), (9,12), (9,16), (9,23), (10,14), \\ (10,16), (11,13), (11,16), (12,15), (12,21), (13,15), (14,15), (15,20), \\ (15,22), (16,20), (17,20), (18,20), (19,20), (19,21), (22,23), \\ \end{cases}$$

Set $S_{\Gamma_0,3}$ is given below. Elements of $S_{\Gamma_0,3}$ contain only vertices of degree 4.

$$S_{\Gamma_0,3} = \{(0,7,18), (0,8,18), (1,4,23), (1,16,22), (4,14,17), (4,17,23), (7,14,21), (8,18,22)\}$$

The subgraph on the vertices of degree 4, Γ_4 , has vertex set

$$V_4 = \{0, 1, 4, 7, 8, 14, 16, 17, 18, 21, 22, 23\}$$

Non-intersecting sets	vertices missed
(0,7,18), (1,16,22), (4,14,17)	8, 21, 23
(0,7,18), (1,16,22), (4,17,23)	8, 14, 21
(0,8,18), (1,4,23), (7,14,21)	16, 17, 22
(0,8,18), (1,16,22), (4,14,17)	7, 21, 23
(0,8,18), (1,16,22), (4,17,23)	7, 14, 21
(0,8,18), (1,16,22), (7,14,21)	4, 17, 23
(0,8,18), (4,17,23), (7,14,21)	1, 16, 22
(1,4,23), (7,14,21), (8,18,22)	0, 16, 17
(1, 16, 22), (4, 17, 23), (7, 14, 21)	0, 8, 18
(4, 17, 23), (7, 14, 21), (8, 18, 22)	0, 1, 16

Table 4: Sets of 3 non-intersecting elements of $S_{\Gamma,3}$ and the points missed by those elements

and edge set $E_4 = \{(0, 14), (0, 23), (1, 8), (4, 18), (7, 17), (8, 17), (22, 23)\}.$

The only set of 4 non-intersecting elements of $S_{\Gamma_0,3}$ is

$$X = \{(0, 8, 18), (1, 16, 22), (4, 17, 23), (7, 14, 21)\}\$$


The only pair $X_1, X_2 \in X$ such that for all $x_1 \in X_1, x_2 \in X_2$ there is no edge $(x_1, x_2) \in \Gamma$ is $X_1 = (1, 16, 22)$ and $X_2 = (7, 14, 21)$.

There are 10 sets of 3 non-intersecting elements of $S_{\Gamma,3}$. These are shown in Table 4. In each case, at least 2 of the vertices of degree 4 not contained in any set are in an edge with a vertex that is in one of the sets.

Appendix F

The 6 extremal graphs on 25 vertices. In each case there are 57 edges. Graphs $\Gamma_0, \ldots, \Gamma_2$ have $(deg_3, deg_4, deg_5) = (1, 9, 15)$ and graphs $\Gamma_3, \ldots, \Gamma_5$ have $(deg_4, deg_5) = (11, 14)$.

 Γ_0 has incidence array:



$$(4, 4, 4, 5, 3, 4, 5, 5, 4, 5, 4, 4, 5, 5, 5, 5, 5, 5, 5, 4, 4, 5, 5, 5, 5, 5)$$

Edge set is:

$$(0,11), (0,17), (0,22), (0,24), (1,7), (1,10), (1,14), (1,22), (2,6), (2,9), \\ (2,13), (2,22), (3,5), (3,8), (3,12), (3,16), (3,22), (4,14), (4,16), (4,21), \\ (5,9), (5,21), (5,24), (6,11), (6,12), (6,15), (6,21), (7,8), (7,13), (7,17), \\ (7,21), (8,15), (8,20), (9,14), (9,17), (9,20), (10,12), (10,20), (10,24), \\ (11,16), (11,20), (12,17), (12,19), (13,16), (13,19), (13,24), (14,15), (14,19), \\ (15,18), (15,24), (16,18), (17,18), (18,23), (19,23), (20,23), (21,23), (22,23)$$

Sets $S_{\Gamma_0,3}$ and $S_{\Gamma_0,4}$ are given below. Neither set has elements containing vertices of degree 5.


$$S_{\Gamma_0,3} = \{(0,4,8), (0,8,19), (1,5,11), (1,5,18), (2,4,8), \\ (2,4,10), (2,10,18), (5,11,19)\}$$

$$S_{\Gamma_0,4} = \{\}$$

Note that the only sets of 3 parallel elements from $S_{\Gamma_0,3}$ which contain the vertex of degree 3 (i.e. 4) in the first set and for which neither of the other sets contain a neighbour of the vertex of degree 3 (i.e. 14, 16 or 21) are: are: (0,4,8), (1,5,11), (2,10,18); (0,4,8), (2,10,18), (5,11,19); (2,4,10),

(0, 8, 19), (1, 5, 11) and (2, 4, 10), (0, 8, 19), (1, 5, 18). In all cases there is an edge from the first set to one of the other sets (via edge (0, 11) or (1, 10)).

 Γ_1 has incidence array:



and degree sequence:

Edge set is:

$$(0,7), (0,11), (0,17), (0,22), (1,6), (1,10), (1,16), (1,22), (2,5), (2,9), \\ (2,14), (2,15), (2,22), (3,4), (3,13), (3,22), (3,24), (4,11), (4,14), (4,16), \\ (4,21), (5,10), (5,12), (5,21), (6,8), (6,15), (6,21), (6,24), (7,9), (7,13), \\ (7,21), (8,14), (8,20), (9,16), (9,20), (9,24), (10,13), (10,17), (10,20), \\ (11,12), (11,15), (11,20), (12,19), (12,24), (13,15), (13,19), (14,17), (14,19), \\ (15,18), (16,18), (17,18), (17,24), (18,23), (19,23), (20,23), (21,23), (22,23)$$

The sink nodes are vertices 2 and 15 and 22, which have sets of children $\{5, 9, 14, 15, 22\}$ and $\{2, 6, 11, 13, 18\}$.

Sets $S_{\Gamma_{1,3}}$ and $S_{\Gamma_{1,4}}$ are given below. Vertices of degree 5 are written in bold. Every element of $S_{\Gamma_{1,4}}$ contains the vertex of degree 3 (8), a child of a sink node, and two other vertices of degree 4.

$$S_{\Gamma_1,3} = \{(0,5,8), (0,5,16), (0,6,19), (0,8,16), (0,16,19), (1,7,12), (1,7,14), (3,5,8), (3,5,18), (3,8,18), (5,8,16), (5,8,18), (7,8,12), (7,8,18),$$


$$(7, 12, 18), (8, 12, 16), (8, 12, 18), (8, 12, 22), (8, 13, 16)$$

 $S_{\Gamma_{1,4}} = \{(0, 5, 8, 16)(3, 5, 8, 18)(7, 8, 12, 18)\}$

Note that the only sets of 3 parallel elements from $S_{\Gamma_0,3}$ which contain the vertex of degree 3 (i.e. 8) in the first set and for which neither of the other sets contain a neighbour of the vertex of degree 3 (i.e. 6, 14 or 20) are: (3,8,18), (0,5,16), (1,7,12); (0,8,16), (1,7,12), (3,5,18); (3,5,8), (0,16,19), (1,7,12); (3,8,18), (0,16,19), (1,7,12); (5,8,18), (0,16,19), (1,7,12); (3,5,8), (0,16,19), (7,12,18); (7,8,12), (0,16,19), (3,5,18); (8,12,22), (0,16,19), (3,5,18); and (8,13,16), (1,7,12), (3,5,18).

In all cases there is an edge from the first set to one of the other sets (via edge (16, 18) or (5, 12)).

Γ_2 has incidence array:



and degree sequence:

$$(4, 4, 5, 4, 4, 4, 5, 5, 3, 4, 5, 5, 5, 4, 5, 5, 5, 5, 4, 4, 5, 5, 5, 5, 5)$$

$$(0,7), (0,11), (0,17), (0,22), (1,6), (1,14), (1,22), (1,24), (2,5), (2,10), \\ (2,13), (2,16), (2,22), (3,4), (3,9), (3,15), (3,22), (4,10), (4,21), (4,24), \\ (5,12), (5,15), (5,21), (6,9), (6,13), (6,17), (6,21), (7,8), (7,14), (7,16), \\ (7,21), (8,12), (8,20), (9,16), (9,20), (10,14), (10,17), (10,20), (11,13), \\ (11,15), (11,20), (11,24), (12,17), (12,19), (12,24), (13,19), (14,15), (14,19), \\ (15,18), (16,18), (16,24), (17,18), (18,23), (19,23), (20,23), (21,23), (22,23)$$

The sink node is vertex 10 which has set of children $\{2, 4, 14, 17, 20\}$.

Sets $S_{\Gamma_2,3}$ and $S_{\Gamma_2,4}$ are given below. Vertices of degree 5 are written in bold. Every element of $S_{\Gamma_2,4}$ contains the vertex of degree 3 (8), a child of a sink node, and two other vertices of degree 4.

$$S_{\Gamma_2,3} = \{(0,4,19), (0,5,9), (0,9,19), (1,5,20), (1,8,18), (3,7,13), (3,8,13), (4,8,13), (4,8,18), (4,13,18), (6,8,15), (8,13,18), \}$$

$$S_{\Gamma_2,4} = \{(4,8,13,18)\}$$

Note that the only sets of 3 parallel elements from $S_{\Gamma_0,3}$ which contain the vertex of degree 3 (i.e. 8) in the first set and for which neither of the other sets contain a neighbour of the vertex of degree 3 (i.e. 7, 12 or 20) are: (6,8,15), (0,5,9), (4,13,18) and (6,8,15), (0,9,19), (4,13,18). In both cases there is an edge from the first set to one of the other sets (via edge (6,13)).

 Γ_3 has incidence array:

and degree sequence:

$$(4, 5, 4, 4, 4, 5, 4, 5, 5, 4, 4, 5, 4, 4, 5, 5, 5, 5, 5, 4, 4, 5, 5, 5, 5, 5)$$

$$(0,11), (0,17), (0,22), (0,24), (1,7), (1,10), (1,14), (1,16), (1,22), (2,6), (2,9), (2,15), (2,22), (3,5), (3,8), (3,13), (3,22), (4,11), (4,14), (4,15), (4,21), (5,10), (5,12), (5,17), (5,21), (6,8), (6,16), (6,21), (7,9), (7,13), (6,16), (6,$$

```
(7,21), (7,24), (8,14), (8,20), (8,24), (9,17), (9,20), (10,15), (10,20), (11,13), (11,16), (11,20), (12,16), (12,19), (12,24), (13,19), (14,17), (14,19), (15,18), (15,24), (16,18), (17,18), (18,23), (19,23), (20,23), (21,23), (22,23)
```

The sink node is vertex 1 which has set of children $\{7, 10, 14, 16, 22\}$

Sets $S_{\Gamma_3,3}$ and $S_{\Gamma_3,4}$ are given below. Vertices of degree 5 are written in bold. Every element of $S_{\Gamma_3,4}$ contains a child of the sink node, and three other vertices of degree 4.

$$S_{\Gamma_3,3} = \{(0,6,10), (0,6,19), (0,10,19), (2,5,\mathbf{11}), (3,4,9), (3,9,\mathbf{16}), (4,9,12), (4,12,\mathbf{22}), (6,10,13), (6,10,19), (6,13,\mathbf{17})\}$$

$$S_{\Gamma_3,4} = \{(0,6,10,19)\}$$

Note that

- 1. $S_{\Gamma_3,3}$ does not contain 3 non-intersecting sets consisting entirely of vertices of degree 4.
- 2. The only pairs of elements of $S_{\Gamma_3,3}$ that are parallel and have no edges between them are:

$$((0,6,10),(3,4,9)),$$

 $((0,6,10),(4,9,12)),$
 $((0,6,19),(3,4,9)),$
 $((0,10,19),(3,4,9)),$
 $((0,10,19),(3,9,16)),$
 $((3,4,9),(6,10,19)),$
 $((4,9,12),(6,10,13)),$
 $((4,12,22),(6,10,13))$ and
 $((4,12,22),(6,13,17)).$

If there is a set X_1 , X_2 , X_3 of mutually parallel elements of $S_{\Gamma_3,3}$ where there are no edges from X_1 to X_2 or X_3 , then there would be two pairs of triples from the list above which intersect in one triple, and where the other two triples are distinct. This is not the case.

 Γ_4 has incidence array:

and degree sequence:

$$(4, 4, 5, 5, 5, 4, 4, 4, 4, 4, 5, 4, 5, 4, 5, 5, 5, 5, 4, 4, 5, 5, 5, 5, 5)$$

Edge set is:

$$(0,7), (0,11), (0,17), (0,22), (1,6), (1,14), (1,16), (1,22), (2,5), (2,10), \\ (2,13), (2,22), (2,24), (3,4), (3,9), (3,12), (3,15), (3,22), (4,8), (4,13), \\ (4,17), (4,21), (5,9), (5,16), (5,21), (6,10), (6,15), (6,21), (7,12), (7,21), \\ (7,24), (8,16), (8,20), (8,24), (9,14), (9,20), (10,12), (10,17), (10,20), \\ (11,13), (11,15), (11,20), (12,16), (12,19), (13,19), (14,17), (14,19), (14,24), \\ (15,18), (15,24), (16,18), (17,18), (18,23), (19,23), (20,23), (21,23), (22,23)$$

The sink nodes are vertices 3 and 10 which have sets of children $\{4, 9, 12, 15, 22\}$ and $\{2, 6, 12, 17, 17\}$.

Sets $S_{\Gamma_4,3}$ and $S_{\Gamma_4,4}$ are given below. Vertices of degree 5 are written in bold. Every element of $S_{\Gamma_4,4}$ contains a child of the sink node, and three other vertices of degree 4.

$$S_{\Gamma_4,3} = \{(0,5,19), (0,6,8), (0,6,9), (0,6,19), (0,8,19), (1,7,13), (1,7,20), (5,15,19), (6,8,19), (6,9,13), (7,9,13), (7,9,18), (7,13,18), (9,13,18), (11,14,21), \}$$

$$S_{\Gamma_4,4} = \{(0,6,8,19), (7,9,13,18)\}$$

Note that

- 1. $S_{\Gamma_4,3}$ does not contain 3 non-intersecting sets consisting entirely of vertices of degree 4.
- 2. The only pairs of elements of $S_{\Gamma_4,3}$ that are parallel and have no edges between them are:

$$((0,6,8),(9,13,18)),((1,7,20),(5,15,19))$$
 and $((6,8,19),(7,9,18)).$

If there is a set X_1 , X_2 , X_3 of mutually parallel elements of $S_{\Gamma_3,3}$ where there are no edges from X_1 to X_2 or X_3 , then there would be two pairs of triples from the list above which intersect in one triple, and where the other two triples are distinct. This is not the case.

Γ_5 has incidence array:

and degree sequence:

$$(4, 5, 4, 4, 5, 5, 4, 5, 4, 5, 4, 5, 5, 5, 5, 5, 4, 5, 4, 4, 4, 5, 5, 5, 5, 4)$$

```
(0,7), (0,11), (0,14), (0,22), (1,6), (1,10), (1,13), (1,17), (1,22), (2,5), \\ (2,12), (2,22), (2,24), (3,4), (3,9), (3,16), (3,22), (4,11), (4,13), (4,15), \\ (4,21), (5,8), (5,14), (5,17), (5,21), (6,9), (6,12), (6,21), (7,10), (7,16), \\ (7,21), (7,24), (8,13), (8,16), (8,20), (9,14), (9,20), (9,24), (10,15), \\ (10,20), (11,12), (11,17), (11,20), (12,16), (12,19), (13,19), (13,24), (14,15), \\ (14,19), (15,18), (16,18), (17,18), (18,23), (19,23), (20,23), (21,23), (22,23) \\ \end{cases}
```

The sink node is vertex 21 which has set of children $\{4, 5, 6, 7, 23\}$.

Sets $S_{\Gamma_5,3}$ and $S_{\Gamma_5,4}$ are given below. Vertices of degree 5 are written in bold.

$$S_{\Gamma_5,3} = \{(0,6,8), (0,6,18), (0,\mathbf{13},18), (\mathbf{1},\mathbf{14},\mathbf{16}), (3,\mathbf{5},10), \\ (3,10,19), (3,17,19), (6,8,15), (\mathbf{7},17,19), (8,15,\mathbf{22})\}$$

$$S_{\Gamma_5,4} = \{\}$$

Note that

- 1. $S_{\Gamma_5,3}$ does not contain 3 non-intersecting sets consisting entirely of vertices of degree 4.
- 2. The only pairs of elements of $S_{\Gamma_3,3}$ that are parallel and have no edges between them are:

$$((0,6,8,),(3,10,19)),$$

$$((0,6,8,),(3,17,19),$$

$$((0,6,18,),(3,5,10),$$

$$((0,6,18,),(3,10,19),$$

$$((0,13,18,),(3,5,10),$$

$$((3,17,19,),(6,8,15),$$

$$((6,8,15,),(7,17,19),$$


$$((7,17,19,),(8,15,22).$$

If there is a set X_1 , X_2 , X_3 of mutually parallel elements of $S_{\Gamma_3,3}$ where there are no edges from X_1 to X_2 or X_3 , then there would be two pairs of triples from the list above which intersect in one triple, and where the other two triples are distinct. This is not the case.

Appendix G

The 2 extremal graphs on 26 vertices. In each case there are 61 edges and $(deg_4, deg_5) = (8, 18)$.

 Γ_0 has incidence array:



$$(5, 4, 5, 4, 5, 5, 5, 4, 4, 5, 5, 5, 5, 5, 5, 5, 5, 5, 4, 4, 5, 5, 5, 5, 5, 4)$$

Edge set is:

$$(0,7), (0,11), (0,17), (0,22), (0,25), (1,6), (1,10), (1,16), (1,22), (2,5), (2,9), (2,14), (2,15), (2,22), (3,4), (3,13), (3,22), (3,24), (4,11), (4,14), (4,16), (4,21), (5,10), (5,12), (5,21), (5,25), (6,8), (6,15), (6,21), (6,24), (7,9), (7,13), (7,21), (8,14), (8,20), (8,25), (9,16), (9,20), (9,24), (10,13), (10,17), (10,20), (11,12), (11,15), (11,20), (12,19), (12,24), (13,15), (13,19), (14,17), (14,19), (15,18), (16,18), (16,25), (17,18), (17,24), (18,23), (19,23), (20,23), (21,23), (22,23)$$

The sink node is vertex 2 which has set of children $\{5, 9, 14, 15, 22\}$.


Sets $S_{\Gamma_0,3}$ and $S_{\Gamma_0,4}$ are given below. Vertices of degree 5 are written in bold. Note that no element of $S_{\Gamma_0,4}$ contains a child of the sink node.

$$S_{\Gamma_0,3} = \{(\mathbf{0}, \mathbf{6}, 19), (1, 7, 12), (1, 7, \mathbf{14}), (3, \mathbf{5}, 18), (3, 8, 18), (7, 8, 12), (7, 8, 18), (7, 12, 18), (8, 12, 18), (8, 12, \mathbf{22}), \}$$

 $S_{\Gamma_0,4} = \{(7, 8, 12, 18)\}$

The pairs of elements from $S_{\Gamma_0,3}$ that are parallel and have no edges between them are: $((\mathbf{0}, \mathbf{6}, 19), (3, \mathbf{5}, 18)), ((1, 7, 12), (3, 8, 18)), ((1, 7, \mathbf{14}), (3, \mathbf{5}, 18))$ and $((1, 7, \mathbf{14}), (\mathbf{23}, \mathbf{24}, 25))$. Only one of these pairs consists entirely of vertices of degree 4, namely ((1, 7, 12), (3, 8, 18)).

 Γ_1 has incidence array:



and degree sequence:

Edge set is:

$$(0,7), (0,11), (0,17), (0,22), (1,6), (1,10), (1,16), (1,22), (2,5), \\ (2,9), (2,14), (2,15), (2,22), (3,4), (3,13), (3,22), (3,24), (3,25), \\ (4,11), (4,14), (4,16), (4,21), (5,10), (5,12), (5,21), (5,25), (6,8), \\ (6,15), (6,21), (6,24), (7,9), (7,13), (7,21), (8,14), (8,20), (8,25), \\ (9,16), (9,20), (9,24), (10,13), (10,17), (10,20), (11,12), (11,15), (11,20), \\ (12,19), (12,24), (13,15), (13,19), (14,17), (14,19), (15,18), (16,18), \\ (17,18), (17,24), (18,23), (18,25), (19,23), (20,23)(21,23), (22,23)$$

Sets $S_{\Gamma_1,3}$ and $S_{\Gamma_1,4}$ are given below. Vertices of degree 5 are written in bold.

$$S_{\Gamma_{1},3} = \{(0, \mathbf{5}, 16), (0, \mathbf{6}, 19), (0, 8, 16), (0, 16, 19), (0, 19, 25), (1, 7, 12), (1, 7, \mathbf{14}), (1, 7, 25), (1, \mathbf{11}, 25), (1, 19, 25), (7, 8, 12), (7, 12, \mathbf{18}), (8, 12, 16), (8, 12, \mathbf{22}), (8, 13, 16), (\mathbf{9}, 19, 25)\}$$


$$S_{\Gamma_{1},4} = \{\}$$

Note that $S_{\Gamma_1,3}$ has no pair of distinct sets that consist of vertices of degree 4 and have no edges between them.

Appendix H

The 1 extremal graph on 27 vertices. There are 65 edges and $(deg_4, deg_5) = (5, 22)$.

 Γ_0 has incidence array:



and degree sequence:

Edge set is:

$$(0,7), (0,11), (0,17), (0,22), (0,25), (1,6), (1,10), (1,16), (1,22), (2,5), \\ (2,9), (2,14), (2,15), (2,22), (3,4), (3,13), (3,22), (3,24), (4,11), (4,14), \\ (4,16), (4,21), (5,10), (5,12), (5,21), (5,25), (6,8), (6,15), (6,21), (6,24), \\ (7,9), (7,13), (7,21), (7,26), (8,14), (8,20), (8,25), (8,26), (9,16), (9,20), \\ (9,24), (10,13), (10,17), (10,20), (11,12), (11,15), (11,20), (12,19), (12,24), \\ (12,26), (13,15), (13,19), (14,17), (14,19), (15,18), (16,18), (16,25), \\ (17,18), (17,24), (18,23), (18,26), (19,23), (20,23), (21,23), (22,23)$$

Sets $S_{\Gamma_0,3}$ and $S_{\Gamma_0,4}$ are given below. Vertices of degree 5 are written in bold.

$$S_{\Gamma_0,3} = \{(\mathbf{0}, \mathbf{6}, 19), (1, \mathbf{7}, \mathbf{14}), (3, \mathbf{5}, \mathbf{18}), (\mathbf{4}, \mathbf{10}, 26), (\mathbf{23}, \mathbf{24}, 25)\}$$


 $S_{\Gamma_0,4} = \{\}$

All of the vertices of degree 5 in $S_{\Gamma_0,3}$ have 4 neighbours of degree 5 and one of degree 4.

Appendix I

The 4 extremal graph on 28 vertices. There are 68 edges. Graph Γ_0 has $(deg_3, deg_4, deg_5) = (1, 4, 21, 2)$, Γ_1 has $(deg_4, deg_5) = (4, 24)$, Γ_2 has $(deg_4, deg_5, deg_6) = (6, 20, 2)$ and Γ_3 has $(deg_4, deg_5, deg_6) = (7, 18, 3)$.

 Γ_0 has incidence array:



and degree sequence:

```
(0,7), (0,11), (0,17), (0,22), (0,25), (0,27), (1,6), (1,10), (1,16), (1,22), (2,5), (2,9), (2,14), (2,15), (2,22), (3,4), (3,13), (3,22), (3,24), (4,11), (4,14), (4,16), (4,21), (5,10), (5,12), (5,21), (5,25), (6,8), (6,15), (6,21), (6,24), (6,27), (7,9), (7,13), (7,21), (7,26), (8,14), (8,20), (8,25), (8,26), (9,16), (9,20), (9,24), (10,13), (10,17), (10,20), (11,12), (11,15), (11,20), (12,19), (12,24), (12,26), (13,15), (13,19), (14,17), (14,19), (15,18), (16,18), (16,25), (17,18), (17,24), (18,23), (18,26), (19,23), (19,27), (20,23), (21,23), (22,23), (22,23), (22,23), (22,23), (22,23), (22,23), (22,23), (22,23), (22,23), (22,23), (22,23), (22,23), (22,23), (22,23), (22,23), (22,23), (22,23), (22,23), (22,23), (22,23), (22,23), (22,23), (22,23), (22,23), (22,23), (22,23), (22,23), (22,23), (22,23), (22,23), (22,23), (22,23), (22,23), (22,23), (22,23), (22,23), (22,23), (22,23), (22,23), (22,23), (22,23), (22,23), (22,23), (22,23), (22,23), (22,23), (22,23), (22,23), (22,23), (22,23), (22,23), (22,23), (22,23), (22,23), (22,23), (22,23), (22,23), (22,23), (22,23), (22,23), (22,23), (22,23), (22,23), (22,23), (22,23), (22,23), (22,23), (22,23), (22,23), (22,23), (22,23), (22,23), (22,23), (22,23), (22,23), (22,23), (22,23), (22,23), (22,23), (22,23), (22,23), (22,23), (22,23), (22,23), (22,23), (22,23), (22,23), (22,23), (22,23), (22,23), (22,23), (22,23), (22,23), (22,23), (22,23), (22,23), (22,23), (22,23), (22,23), (22,23), (22,23), (22,23), (22,23), (22,23), (22,23), (22,23), (22,23), (22,23), (22,23), (22,23), (22,23), (22,23), (22,23), (22,23), (22,23), (22,23), (22,23), (22,23), (22,23), (22,23), (22,23), (22,23), (22,23), (22,23), (22,23), (22,23), (22,23), (22,23), (22,23), (22,23), (22,23), (22,23), (22,23), (22,23), (22,23), (22,23), (22,23), (22,23), (22,23), (22,23), (22,23), (22,23), (22,23), (22,23), (22,23), (22,23), (22,23), (22,23), (22,23), (22,23), (22,23), (22,23), (22,23), (22,23), (22,23), (22,23), (22,23), (22,23), (22,23), (22,23), (22,23), (22,23), (22,23), (22,23), (22,23), (22,23
```


All vertices of degree 5 are the root of an embedded $S_{5,[4,4,4,4,4]}$ star.

Sets $S_{\Gamma_0,3}$ and $S_{\Gamma_0,4}$ are given below. Vertices of degree 5 are written in bold. Note that both elements of $S_{\Gamma_0,4}$ contain the vertex of degree 3 (i.e. 27), which is adjacent to the vertex of degree 6 (i.e. 0).

$$S_{\Gamma_0,3} = \{(1, 7, 14), (2, 26, 27), (3, 5, 18), (3, 5, 27), (3, 18, 27), (3, 20, 27), (3, 26, 27), (4, 10, 26), (4, 10, 27), (4, 26, 27), (5, 18, 27), (10, 26, 27), (23, 24, 25)\}$$

$$S_{\Gamma_0,4} = \{(3, 5, 18, 27)(4, 10, 26, 27)\}$$

 Γ_1 has incidence array:



and degree sequence:


$$(0,7), (0,11), (0,17), (0,22), (0,25), (1,6), (1,10), (1,16), (1,22), (1,26), (2,5), (2,9), (2,14), (2,15), (2,22), (3,4), (3,13), (3,22), (3,24), (3,27), (4,11), (4,14), (4,16), (4,21), (5,10), (5,12), (5,21), (5,25), (6,8), (6,15), (6,21), (6,24), (7,9), (7,13), (7,21), (7,26), (8,14), (8,20), (8,25), (8,27), (9,16), (9,20), (9,24), (10,13), (10,17), (10,20), (11,12), (11,15), (11,20), (12,19), (12,24), (12,26), (13,15), (13,19), (14,17), (14,19), (15,18), (16,18), (16,25), (17,18), (17,24), (18,23), (18,27), (19,23), (20,23), (21,23), (22,23), (26,27), (26,27), (20,21$$

Sets $S_{\Gamma_{1},3}$ and $S_{\Gamma_{1},4}$ are given below. Vertices of degree 5 are written in bold.

$$S_{\Gamma_1,3} = \{(\mathbf{0}, \mathbf{6}, 19), (\mathbf{0}, 19, 27), (\mathbf{8}, \mathbf{12}, \mathbf{22}), (\mathbf{9}, 19, 27), (\mathbf{15}, 25, 26), (\mathbf{23}, \mathbf{24}, 25), (\mathbf{23}, 25, 26)\}$$

 $S_{\Gamma_1,4} = \{\}$

 Γ_2 has incidence array:



and degree sequence:

$$(5, 5, 5, 5, 5, 6, 5, 5, 4, 5, 5, 5, 4, 5, 6, 5, 5, 5, 5, 4, 5, 5, 5, 5, 5, 4, 4, 4)$$

Edge set is:

$$(0,7), (0,11), (0,17), (0,22), (0,25), (1,6), (1,10), (1,16), (1,22), (1,26), (2,5), (2,9), (2,14), (2,15), (2,22), (3,4), (3,13), (3,22), (3,24), (3,27), (4,11), (4,14), (4,16), (4,21), (5,10), (5,12), (5,21), (5,25), (5,27), (6,8), (6,15), (6,21), (6,24), (7,9), (7,13), (7,21), (7,26), (8,14), (8,20), (8,25), (9,16), (9,20), (9,24), (10,13), (10,17), (10,20), (11,12), (11,15), (11,20), (12,19), (12,24), (13,15), (13,19), (14,17), (14,19), (14,26), (15,18), (16,18), (16,25), (17,18), (17,24), (18,23), (18,27), (19,23), (20,23), (21,23), (22,23), (26,27)$$


Vertices of degree 6 are 5 and 14. Sets $S_{\Gamma_2,3}$ and $S_{\Gamma_2,4}$ are given below. Vertices of degree 5 are written in bold. Elements of both sets contain only

vertices of degree 4 and 5. Note that for every vertex p of degree 6 (5 and 14) all 3 elements of $S_{\Gamma_2,4}$ contain precisely one vertex (of degree 4) adjacent to p. (If p = 5, vertices adjacent to p in the elements of $S_{\Gamma_2,4}$ are 27, 12 and 25 respectively, and if p = 14, vertices adjacent to p in the elements of $S_{\Gamma_2,4}$ are 19, 8 and 26 respectively.

$$S_{\Gamma_2,3} = \{(\mathbf{0}, \mathbf{6}, 19), (\mathbf{0}, \mathbf{6}, 27), (\mathbf{0}, 19, 27), (\mathbf{6}, 19, 27), (\mathbf{7}, 8, 12), (\mathbf{7}, 8, \mathbf{18}), (\mathbf{7}, 12, \mathbf{18}), (8, 12, \mathbf{18}), (8, 12, \mathbf{22}), (\mathbf{9}, 19, 27), (\mathbf{15}, 25, 26), (\mathbf{23}, \mathbf{24}, \mathbf{25}), (\mathbf{23}, \mathbf{24}, 26), (\mathbf{23}, 25, 26), (\mathbf{24}, 25, 26)\}$$

$$S_{\Gamma_2,4} = \{(\mathbf{0}, \mathbf{6}, 19, 27)(\mathbf{7}, 8, 12, \mathbf{18})(\mathbf{23}, \mathbf{24}, 25, 26)\}$$

 Γ_3 has incidence array:



and degree sequence:

$$(0,7), (0,11), (0,17), (0,22), (0,25), (0,26), (1,6), (1,10), (1,16), (1,22), (2,5), (2,9), (2,14), (2,15), (2,22), (3,4), (3,13), (3,22), (3,24), (3,27), (4,11), (4,14), (4,16), (4,21), (5,10), (5,12), (5,21), (5,25), (5,27), (6,8), (6,15), (6,21), (6,24), (6,26), (7,9), (7,13), (7,21), (8,14), (8,20), (8,25), (9,16), (9,20), (9,24), (10,13), (10,17), (10,20), (11,12), (11,15), (11,20), (12,19), (12,24$$

$$(13, 15), (13, 19), (14, 17), (14, 19), (15, 18), (16, 18), (16, 25), (17, 18), (17, 24), (18, 23), (18, 27), (19, 23), (19, 26), (20, 23), (21, 23), (22, 23), (26, 27),$$


Vertices of degree 6 are 0, 5 and 6. Sets $S_{\Gamma_3,3}$ and $S_{\Gamma_3,4}$ are given below. Vertices of degree 5 are written in bold. Elements of both sets contain only vertices of degree 4 and 5. Note that for every vertex p of degree 6 (0, 5 and 6) both elements of $S_{\Gamma_3,4}$ contain precisely one vertex (of degree 4) adjacent to p. (If p=0, vertices adjacent to p in the elements of $S_{\Gamma_3,4}$ are 7 in both cases, if p=5 or p=6 vertices adjacent to p in the elements of $S_{\Gamma_3,4}$ are 1, and 8 respectively.

```
S_{\Gamma_3,3} = \{(1,7,12), (1,7,14), (1,7,27), (1,11,27), (1,14,27), (4,10,26), (7,8,12), (7,8,18), (7,8,27), (7,12,18), (7,14,27), (8,12,18), (8,12,22), (23,24,25)\}
S_{\Gamma_3,4} = \{(1,7,14,27)(7,8,12,18)\}
```

Appendix J

The 1 extremal graph on 29 vertices. There are 72 edges and $(deg_4, deg_5, deg_6) = (5, 20, 4)$.

 Γ_0 has incidence array:



Edge set is:

```
(0,7), (0,11), (0,17), (0,22), (0,25), (0,27), (1,6), (1,10), (1,16), (1,22), \\ (2,5), (2,9), (2,14), (2,15), (2,22), (3,4), (3,13), (3,22), (3,24), (3,28), \\ (4,11), (4,14), (4,16), (4,21), (5,10), (5,12), (5,21), (5,25), (5,28), (6,8), \\ (6,15), (6,21), (6,24), (6,27), (7,9), (7,13), (7,21), (7,26), (8,14), \\ (8,20), (8,25), (8,26), (9,16), (9,20), (9,24), (10,13), (10,17), (10,20), \\ (11,12), (11,15), (11,20), (12,19), (12,24), (12,26), (13,15), (13,19), \\ (14,17), (14,19), (15,18), (16,18), (16,25), (17,18), (17,24), (18,23), \\ (18,26), (18,28), (19,23), (19,27), (20,23), (21,23), (22,23), (27,28) \\ \end{cases}
```

Sets $S_{\Gamma,3}$ and $S_{\Gamma,4}$ are given below. Vertices of degree 5 are written in bold, all other elements have degree 4..


$$S_{\Gamma_0,3} = \{(1, \mathbf{7}, \mathbf{14}), (1, \mathbf{7}, 28), (1, \mathbf{11}, 28), (1, \mathbf{14}, 28), (2, 26, 27), (\mathbf{4}, \mathbf{10}, 26), (\mathbf{4}, \mathbf{10}, 27), (\mathbf{4}, 26, 27), (\mathbf{7}, \mathbf{14}, 28), (10, 26, 27)(\mathbf{23}, \mathbf{24}, 25)\}$$

$$S_{\Gamma_0,4} = \{(1, \mathbf{7}, \mathbf{14}, 28)(\mathbf{4}, \mathbf{10}, 26, 27)\}$$

Appendix K

The 1 extremal graph on 30 vertices. There are 76 edges and $(deg_4, deg_5, deg_6) = (4, 20, 6)$.

 Γ_0 has incidence array:



Edge set is:

$$(0,7), (0,11), (0,17), (0,22), (0,25), (0,27), (1,6), (1,10),\\ (1,16), (1,22), (1,29), (2,5), (2,9), (2,14), (2,15), (2,22),\\ (3,4), (3,13), (3,22), (3,24), (3,28), (4,11), (4,14), (4,16),\\ (4,21), (5,10), (5,12), (5,21), (5,25), (5,28), (6,8), (6,15),\\ (6,21), (6,24), (6,27), (7,9), (7,13), (7,21), (7,26), (7,29),\\ (8,14), (8,20), (8,25), (8,26), (9,16), (9,20), (9,24), (10,13),\\ (10,17), (10,20), (11,12), (11,15), (11,20), (12,19), (12,24),\\ (12,26), (13,15), (13,19), (14,17), (14,19), (14,29), (15,18),\\ (16,18), (16,25), (17,18), (17,24), (18,23), (18,26), (18,28),\\ (19,23), (19,27), (20,23), (21,23), (22,23), (27,28), (28,29)$$

Sets $S_{\Gamma,3}$ and $S_{\Gamma,4}$ are given below. Vertices of degree 5 are written in bold. Elements of $S_{\Gamma,4}$ contain two vertices of degree 4 and two of degree 5.

$$S_{\Gamma_0,3} = \{(\mathbf{2}, 26, 27), (\mathbf{4}, \mathbf{10}, 26), (\mathbf{4}, \mathbf{10}, 27), (\mathbf{4}, 26, 27), (\mathbf{10}, 26, 27), (\mathbf{15}, 25, 29), (\mathbf{23}, \mathbf{24}, 25), (\mathbf{23}, \mathbf{24}, 29), (\mathbf{23}, 25, 29), (\mathbf{24}, 25, 29)\}$$


 $S_{\Gamma_0,4} = \{(\mathbf{4}, \mathbf{10}, 26, 27)(\mathbf{23}, \mathbf{24}, 25, 29)\}$

Let $s_1 = (\mathbf{4}, \mathbf{10}, 26, 27)$ and $s_2 = (\mathbf{23}, \mathbf{24}, 25, 29)$ (the two elements of $S_{\Gamma_0, 4}$ respectively). Consider the embedded $S_{6,[4,4,4,4,4,3]}$ stars with roots 6 and 14 respectively. The first star has children 27 and 24 which are from s_1 and s_2 respectively, with degrees 4 and 5, and the second star has children 4 and 29 which are from s_1 and s_2 respectively, with degrees 5 and 4 respectively.

Appendix L

The 2 extremal graph on 31 vertices. There are 80 edges. Graph Γ_0 has $(deg_4, deg_5, deg_6) = (3, 20, 8)$ and Γ_1 has $(deg_5, deg_6) = (26, 5)$.

 Γ_0 has incidence array:



and degree sequence:


$$(0,7), (0,11), (0,17), (0,22), (0,25), (0,27), (1,6), (1,10), (1,16), (1,22), (1,29), (2,5), (2,9), (2,14), (2,15), (2,22), (3,4), (3,13), (3,22), (3,24), (3,28), (4,11), (4,14), (4,16), (4,21), (4,30), (5,10), (5,12), (5,21), (5,25), (5,28), (6,8), (6,15), (6,21), (6,24), (6$$

$$(6,27), (7,9), (7,13), (7,21), (7,26), (7,29), (8,14), (8,20),\\ (8,25), (8,26), (9,16), (9,20), (9,24), (10,13), (10,17), (10,20),\\ (10,30), (11,12), (11,15), (11,20), (12,19), (12,24), (12,26), (13,15),\\ (13,19), (14,17), (14,19), (14,29), (15,18), (16,18), (16,25),\\ (17,18), (17,24), (18,23), (18,26), (18,28), (19,23), (19,27),\\ (20,23), (21,23), (22,23), (26,30), (27,28), (27,30), (28,29)$$

Set $S_{\Gamma_0,5}$ is given below. Vertices of degree 5 are written in bold, all other vertices have degree 4.

$$S_{\Gamma_0,5} = \{(\mathbf{23}, \mathbf{24}, 25, 29, 30)\}$$

 Γ_1 has incidence array:



and degree sequence:

$$(0, 11), (0, 15), (0, 19), (0, 23), (0, 29), (1, 7), (1, 10), (1, 14), (1, 18), (1, 29), (2, 6), (2, 9), (2, 17), (2, 22), (2, 29), (3, 5), (3, 8), (3, 13),$$

```
(3,21), (3,29), (4,10), (4,13), (4,16), (4,22), (4,28), (5,11), (5,17),\\ (5,20), (5,28), (6,8), (6,15), (6,18), (6,28), (7,9), (7,12),\\ (7,23), (7,28), (8,14), (8,16), (8,23), (8,27), (9,13), (9,19),\\ (9,20), (9,27), (10,15), (10,17), (10,21), (10,27), (11,12), (11,18),\\ (11,22), (11,27), (12,16), (12,21), (12,26), (13,18), (13,26), (14,19),\\ (14,22), (14,26), (15,20), (15,26), (16,20), (16,25), (17,23),\\ (17,25), (18,25), (19,21), (19,25), (20,24), (21,24), (22,24),\\ (23,24), (24,30), (25,30), (26,30), (27,30), (28,30), (29,30)
```


Set $S_{\Gamma_1,5}$ is given below. Vertices of degree 5 are written in bold.

$$S_{\Gamma_1,5} = \{(\mathbf{3}, \mathbf{7}, \mathbf{15}, \mathbf{22}, \mathbf{25})\}$$

Appendix M

The 1 extremal graph on 32 vertices. There are 85 edges and $(deg_5, deg_6) = (22, 10)$.

 Γ_0 has incidence array:



Edge set is:

```
(0,7), (0,11), (0,17), (0,22), (0,25), (0,27), (1,6), (1,10), (1,16),\\ (1,22), (1,29), (2,5), (2,9), (2,14), (2,15), (2,22), (3,4), (3,13),\\ (3,22), (3,24), (3,28), (4,11), (4,14), (4,16), (4,21), (4,30), (5,10),\\ (5,12), (5,21), (5,25), (5,28), (6,8), (6,15), (6,21), (6,24), (6,27),\\ (7,9), (7,13), (7,21), (7,26), (7,29), (8,14), (8,20),\\ (8,25), (8,26), (9,16), (9,20), (9,24), (10,13), (10,17),\\ (10,20), (10,30), (11,12), (11,15), (11,20), (12,19), (12,24),\\ (12,26), (13,15), (13,19), (14,17), (14,19), (14,29), (15,18),\\ (16,18), (16,25), (17,18), (17,24), (18,23), (18,26), (18,28),\\ (19,23), (19,27), (20,23), (21,23), (22,23), (23,31), (24,31),\\ (25,31), (26,30), (27,28), (27,30), (28,29), (29,31), (30,31)
```

Sets $S_{\Gamma_0,j}$, for j > 2 are empty.

```
S_{\Gamma_0,2} = \{(1,11), (1,12), (1,19), (1,26), (2,26), (2,27), (2,30), (2,31), (3,8), (3,20), (3,25), (3,26), (8,13), (8,22), (8,28), (9,19), (9,27), (9,28), (9,30), (11,28), (11,29), (11,31), (12,16), (12,22), (12,29), (13,16), (13,25), (13,31), (15,25), (15,29), (15,30), (15,31), (16,19), (16,27), (17,21), (19,25), (20,27), (20,28), (20,29), (22,26), (22,30)\}
```

References

[1] E. Abajo, Camino Balbuena, and Ana Diánez. New families of graphs without short cycles and large size. *Discrete Applied Mathematics*, 158(11):1127–1135, 2010.

- [2] E. Abajo and Ana Diánez. Exact values of $ex(\nu; \{C_3, C_4, ..., C_n\})$. Discrete Applied Mathematics, 158(17):1869–1878, 2010.
- [3] A. Betten and D. Betten. Linear spaces on at most 12 points. *Journal of Combinatorial Designs*, 7:119–145, 1997. see downloaded papers.
- [4] N. H. Bong. Some new upper bounds of $ex(n; \{C_3, C_4\})$. AKCE International Journal of Graphs and Combinatorics. Online edition at https://doi.org/10.1016/j.akcej.2017.03.006, 2017.
- [5] A. Brouwer. Optimal packings of K_4 's into a K_n . Journal of Combinatorial Theory, Series A, 26:278–297, 1979.
- [6] A. Brouwer, N. Sloane, and W. Smith. A new table of constant weight codes. *IEEE Transactions on Information Theory*, 36(6):81–93, 1990.
- [7] M. Codish, A. Miller, P. Prosser, and P. Stuckey. Breaking symmetries in graph representation. In *Proceedings of the International Joint Conference on Artificial Intelligence (IJCAI 2013)*, pages 510–516, Beijing, China, 2013.
- [8] M. Codish, A. Miller, P. Prosser, and P. Stuckey. Generic symmetry breaking constraints for graphs. 2017. Under review.
- [9] D. Garnick, Y. Kwong, Harris, and F. Lazebnik. Extremal graphs without three-cycles or four-cycles. *Journal of Graph Theory*, 17(5):633–645, 1993.
- [10] D. Garnick and A. Nieuwejaar. Non-isomorphic extremal graphs without three-cycles or four-cycles. *Journal of Combinatorial Mathematics and Combinatorial Computing*, 12:33–56, 1992.
- [11] S. Johnson. A new upper bound for error-correcting codes. *IEEE Transactions on Information Theory*, 8:203–207, 1962.
- [12] B. McKay. *nauty* user's guide (version 1.5). Technical Report TR-CS-90-02, Australian National University, Computer Science Department, 1990.
- [13] The on-line encyclopedia of integer sequences. published electronically at http://oeis.org, 2010.

- [14] J. Spencer. Maximal consistent families of triples. *Journal of Combinatorial Theory*, 5:1–8, 1968.
- [15] Ping Wang, Gerhard W. Dueck, and S. MacMillan. Using simulated annealing to construct extremal graphs. *Discrete Mathematics*, 235(1-3):125–135, 2001.