An empirical equation for the change in internal energy during isothermal compression and expansion in the design of a supercritical Stirling cycle heat engine

Matthew David Marko mattdmarko@gmail.com

Orcid ID: 0000-0002-6775-7636

NAVAIR, US Navy, Lakehurst NJ 08733 USA

ABSTRACT

The Stirling thermodynamic heat engine cycle is modified, where instead of an ideal gas, a real, supercritical, monatomic working fluid subjected to temperature-dependent intermolecular attractive forces is used. An empirical equation is derived to determine the internal energy change of real gases undergoing isothermal compression and expansion. This empirical equation is used to improve on the thermodynamic efficiency of a Stirling cycle heat engine with supercritical xenon gas. The empirical equation for the change in internal energy predicted is compared to experimental measurements of vaporizing steam, xenon, argon, krypton, nitrogen, methane, ethane, propane, normal butane, and iso-butane, and the close match validates this new definition of temperature-dependent real gas internal energy, as well as the thermodynamic feasibility of the modified supercritical Stirling cycle heat engine.

I. INTRODUCTION

From well before recorded human history, man has quested for different sources of energy for survival and comfort. Today, the need for useful energy plays a role in almost all aspects of society. Certainly, there is a benefit to having an efficient source of mechanical energy. When designing an engine, heat pump, or other thermodynamic cycle, one can not get around the laws of thermodynamics. Prevalent is the first law¹⁻⁴, which stipulates the conservation of energy; no energy can be created or destroyed. The second law is a result of the fact that heat can only flow from hot to cold, and not cold to hot; as a result, heat transfer processes ultimately result in thermodynamic disorder known as entropy throughout the universe¹⁻⁴. These two natural limitations have to be recognized in the design of a thermodynamic machine to achieve a net mechanical work output.

II. EXISTING DEFINITION OF INTERNAL ENERGY MODEL

The kinetic gas theory^{3,5} is a well-established model to predict the internal energy of an ideal gas. Internal energy, by definition, is the summation of the kinetic energy from all of the random molecular motion within a fluid, as well as any potential energy from intermolecular forces. In the kinetic model, the gas is assumed to be ideal, where there is

no potential energy, and the equation of state is 1-4,6

$$P \cdot v = R \cdot T,\tag{1}$$

where P (Pa) is the pressure, v (m³/kg) is the specific volume, T (K) is the absolute temperature, and R (J/kg·K) is the specific gas constant, where

$$R = \frac{R_u}{M_m},\tag{2}$$

where M_m (kg/M) is the molar mass, and R_u is the universal gas constant (8.314 J/M·K) defined as

$$R_u = A \cdot \kappa, \tag{3}$$

where A is Avogadro's Number 6.02214·10²³, and κ is Boltzman's Constant 1.38·10⁻²³ (J/K). For the kinetic model to be applicable, the gas must be ideal, where all of the molecules are moving independent of each other, and there is no interaction between different gas molecules, either by collision or intermolecular forces³.

The internal energy of an ideal gas is comprised solely of the kinetic energy and is only affected by the temperature. For a real gas, however, the intermolecular forces affect the behavior of the molecules^{1-4,7-12}. The impacts of these forces increase as the molecules move closer together, and as the specific volume v (m³/kg) of the fluid decreases. The current equation for the change in specific internal energy u (J/kg) for a real gas is based on the assumptions of entropy^{1,2}

$$\delta u = C_V \cdot \delta T + \left\{ T \cdot \left(\frac{\partial P}{\partial T} \right)_V - P \right\} \cdot \delta v, \tag{4}$$

where C_V (J/kg·K) is the specific heat capacity at a constant volume. For a monatomic ideal gas, the specific heat capacity is

$$C_V = \frac{3}{2} \cdot R.$$

The derivation of equation 4 originates from the first law of thermodynamics. The first law of thermodynamics states that energy can not be created or destroyed, and that the change

in internal energy equals the heat and work input into the working fluid 1-4

$$\delta u = q - \delta w,\tag{5}$$

where δu (J/kg) is the change in specific internal energy, q (J/kg) is the specific heat transferred, and w (J/kg) is the specific work applied across the boundary^{1–4}

$$\delta w = P \cdot \delta v. \tag{6}$$

The change in specific entropy δs (J/kg·K) is defined as ^{1–4}

$$\delta s = \frac{q}{T},\tag{7}$$

where T (K) is the absolute temperature, and q (J/kg) represent the specific heat. This equation is the basis for the second law of thermodynamics, as it represents the disorder generated by a heat transfer process. It is a fundamental law of the universe that heat always flows from a hot source to a cold sink, and never from the cold to the hot mass. The simple reason for this is the fact that due to kinetic theory^{2,3}, the square root of the temperature T (K) is proportional to average velocity of a particle v_m (m/s)

$$v_m = \sqrt{\frac{3 \cdot \kappa \cdot T}{m_m}},\tag{8}$$

where κ represents the Boltzman's Constant and m_m (kg) is the mass of a molecule. When there is heat transfer, the higher velocity particle from the hotter matter transmits energy when it impacts the lower velocity molecule. The significance of equation 7 is that it defines the idealized Carnot efficiency η_C of a heat engine²

$$\eta_C = \frac{W_{out}}{Q_{in}} = \frac{Q_{in} - Q_{out}}{Q_{in}} = 1 - \frac{T_L}{T_H},$$
(9)

where W_{out} (J/kg) is the net work output, Q_{in} (J/kg) and Q_{out} (J/kg) are the heat input and output at the hot T_H (K) and cold T_L (K) temperatures, and η_C represents the efficiency of

a heat engine where there is no increase in entropy $\delta s = 0$,

$$\delta s = \frac{Q_{in}}{T_H} - \frac{Q_{out}}{T_L} = 0,$$
$$\frac{Q_{out}}{Q_{in}} = \frac{T_L}{T_H},$$

and thus

$$\eta_C = \frac{Q_{in} - Q_{out}}{Q_{in}} = 1 - \frac{Q_{out}}{Q_{in}} = 1 - \frac{T_L}{T_H}.$$

Using equation 7, the first law defined in equation 5 can then be written as

$$\delta u = T \cdot \delta s - P \cdot \delta v. \tag{10}$$

Expanding the partial derivatives of the entropy yields

$$\delta s = \left(\frac{\partial s}{\partial T}\right)_V \cdot \delta T + \left(\frac{\partial s}{\partial V}\right)_T \cdot \delta v,\tag{11}$$

and due to the symmetry of the second derivative of the Helmholtz free energy 2,3

$$\left(\frac{\partial s}{\partial V}\right)_T = \left(\frac{\partial P}{\partial T}\right)_V. \tag{12}$$

By plugging equation 12 into equation 11, and then plugging equation 11 into equation 10, and then defining the specific heat capacity

$$T \cdot (\frac{\partial s}{\partial T})_V \cdot \delta T = (\frac{q}{T})_V \cdot \delta T = C_V \cdot T, \tag{13}$$

one can get equation 4.

One of the earliest equations of state is Van der Waals (VDW) equation $^{1-3,13,14}$

$$(P + \frac{a}{v^2}) \cdot (v - b) = R \cdot T, \tag{14}$$

where P (Pa) is the pressure, v (m³/kg) is the specific volume, R (J/kg·K) is the specific gas constant, T (K) is the absolute temperature, and a (Pa·m⁶/kg²) and b (m³/kg) are the

gas specifics VDW constants, where

$$a = \frac{27 \cdot R^2 \cdot T_c^2}{64 \cdot P_c} = 3 \cdot v_c^2 \cdot P_c,$$

$$b = \frac{R \cdot T_c}{8 \cdot P_c} = \frac{v_c}{3},$$

$$(15)$$

where P_c (Pa), T_c (K), and v_c (m³/kg) are the critical pressure, temperature, and specific volume, where the first and second derivative of the pressure as a function of volume are zero

$$\left(\frac{\partial P}{\partial v}\right)_T = \left(\frac{\partial^2 P}{\partial v^2}\right)_T = 0,$$

and at temperatures greater than T_c , gas is the only possible phase of the fluid.

If the VDW equation of state were plugged into equation 4 to find the change in internal energy^{1,2}

$$\delta u = C_V \cdot \delta T + \frac{a}{v^2} \cdot \delta v. \tag{16}$$

This equation represents the change in kinetic energy as a function of temperature $C_V \cdot \delta T$, and potential energy as a function of volume $\frac{a}{v^2} \cdot \delta v$, for the total change in internal energy Δu (J/kg)

$$\Delta u = \int_{T_1}^{T_2} C_V \cdot \delta T + \int_{v_1}^{v_2} \frac{a}{v^2} \cdot \delta v.,$$

$$= C_V \cdot (T_2 - T_1) + a \cdot (\frac{1}{v_1} - \frac{1}{v_2}).$$
(17)

The first term represents the kinetic portion of the internal energy, whereas the second term represents the potential energy.

The second law of thermodynamics states that the disorder in the universe, as defined by the entropy equation 7, must always increase. As heat always flows from hot to cold, and can never flow from cold to hot, it is self-evidence that on a macroscopic level for an ideal gas devoid of any intermolecular forces, every heat transfer process contributes to the overall disorder in the universe. While it has been demonstrated theoretically that at the quantum level nano-scale heat engines with thermodynamic efficiencies greater than the Carnot efficiency are feasible 15-17, to date the Carnot efficiency has consistently been

observed to be a maximum limit for practical heat engines.

III. SUPERCRITICAL STIRLING CYCLE HEAT ENGINE

A Stirling engine cycle is defined by isothermal compression at the cold sink (stage 1-2), isochoric heating from the cold to the hot temperature (stage 2-3), isothermal expansion at the hot source (stage 3-4), and isochoric cooling back from the hot temperature to the cold temperature (stage 4-1). In order that the ideal gas Stirling engine achieve maximum efficiency, there must be perfect regeneration from the isochoric cooling to the isochoric heating. This is thermodynamically possible (though difficult in practice) as the specific heat of an ideal gas is constant regardless of volume, and thus $Q_{23} = Q_{41}$ over the same temperature range. Provided there is this perfect regeneration, $Q_{in} = Q_{34}$ and $Q_{out} = Q_{12}$. For an ideal gas subject to the equation of state defined in equation 1 undergoing isothermal expansion², the heat input $q_{\delta T=0}$ (J/kg)

$$q_{\delta T=0} = R \cdot T \cdot log(\frac{V_2}{V_1}), \tag{18}$$

and thus the efficiency of an ideal gas Stirling engine is

$$\eta = 1 - \left(\frac{Q_{out}}{Q_{in}}\right) = 1 - \left(\frac{Q_{12}}{Q_{34}}\right) = 1 - \left(\frac{R \cdot T_L \cdot log(\frac{V_2}{V_1})}{R \cdot T_H \cdot log(\frac{V_2}{V_1})}\right) = 1 - \left(\frac{T_L}{T_H}\right),\tag{19}$$

which is the Carnot efficiency defined in equation 9.

Equation 18 no longer applies when a working fluid is no longer an ideal gas (equation 1) but a real fluid subjected to intermolecular forces such as the Van der Waal forces. In addition to the Van der Waal equation of state (equation 14), there are several empirical equations of state for real gases that are far more accurate, including the Redlich-Kwong¹⁸, Peng-Robinson^{19,20}, and Benedict-Webb-Rubin^{2,21,22}. One of these equations of state, or preferably direct experimental measurements, is necessary in order to properly design a real-life heat engine utilizing a real working fluid subjected to intermolecular forces.

All of these empirical (excluding the Van der Waal equation 14) equations of state show a temperature dependence on the pressure reduction due to the attractive intermolecular forces; these forces (and thus the pressure reduction) are weaker at hotter temperatures. While the strong Keesom force is temperature dependent^{7,8}, this temperature dependence

on the intermolecular attractive force has also been observed in non-polar molecules such as monatomic fluids, which are only subjected to the weak London or Dispersion force^{9–12}, which have been demonstrated to also have a temperature dependence¹².

The author proposes a hypothetical, novel definition of the change in internal energy for a real fluid undergoing isothermal compression and expansion, different from the currently accepted definition defined in equation 4, and applied to the Van der Waal equation of state in equation 16-17. Due to this temperature dependence in the intermolecular force, the author proposes equation 20 for the change in internal energy of a real fluid undergoing isothermal ($\Delta T = 0$) compression and expansion

$$\Delta u = \frac{a'}{\sqrt{T}} \cdot (\frac{1}{v_1} - \frac{1}{v_2}),$$

$$a' = \frac{R^2 \cdot T_c^{2.5}}{9 \cdot (2^{\frac{1}{3}} - 1) \cdot P_c}.$$
(20)

Equation 20 is a novel empirical equation, and is not derived from any equation of state. It must be noted, however, that a' is the exact same coefficient for the attractive component of the intermolecular forces defined with the Redlich-Kwong¹⁸ equation of state. Just like gravity has been observed to be an entropic force^{23–28}, it can be expected that this temperature-dependent attractive intermolecular force can impact the entropy generated as a result of thermodynamic processes involving real working fluids.

The author proposes a Stirling engine, using supercritical xenon gas as the working fluid. The reduced specific volume at top and bottom dead center are $V_R = 0.83701$ and $V_R = 8.3701$, whereas the reduced specific temperatures are $T_R = 1.029$ and $T_R = 1.7193$ at the low and hot temperature range. Xenon²⁹ has a molar mass of 131.3 g/mole, a critical pressure of 5.84 MPa, a critical temperature of 289.734 K, and a critical specific volume of 0.91 cm³/g; therefore the temperature of this Stirling engine ranges between 25°C and 225°C, and the specific volume ranges between 0.76161 cm³/g and 7.6161 cm³/g. The intermolecular attractive parameter a' defined in equation 20 (and also in the Redlich-Kwong¹⁸ equation of state) is thus 419.3652 Pa·K^{0.5}·m⁶·kg⁻² for xenon. Using referenced experimental $P \cdot v \cdot T$ data from 1951 tabulated in Table I^{29,30}, the pressures can be obtained, and are both plotted on Figure 1 and the values at each stage is tabulated in Table II.

By integrating the pressure and the change in volume during the isothermal compression of stage 1-2 and the isothermal expansion of stage 3-4, the work (equation 6) input W_{in}

$v (\mathrm{cm}^3/\mathrm{g})$	25°C	$225^{\circ}\mathrm{C}$
7.6161	2.1727	3.9934
5.0774	3.0438	5.8897
3.8081	3.7861	7.7319
3.0465	4.4114	9.5302
2.5387	4.9315	11.295
2.1760	5.3573	13.0388
1.9040	5.7028	14.7664
1.6925	5.9782	16.4967
1.5232	6.195	18.2369
1.2694	6.497	21.8082
1.0880	6.6844	25.5886
0.9520	6.8212	29.7186
0.8462	6.9509	34.3188
0.7616	7.1313	39.7052

Table I. Experimental pressure data (in MPa) of supercritical xenon gas as a function of specific volume $v \text{ (cm}^3/\text{g)}$, for both a constant temperatures of 25°C and 225°C collected in 1951^{29,30}.

Stage	P (MPa)	$v \text{ (cm}^3/\text{g)}$	T (°C)	P_R	v_R	T_R
1	2.1727	7.6161	25	0.37204	8.3701	1.029
2	7.1313	0.76161	25	1.2211	0.83701	1.029
3	39.7052	0.76161	225	6.7988	0.83701	1.7193
4	3.9934	7.6161	225	0.6838	8.3701	1.7193

Table II. Pressure P (MPa), specific volume v (cm³/g), temperature T (°C), reduced pressure P_R , reduced specific volume v_R , and reduced temperature T_R , for the Stirling cycle heat engine utilizing supercritical xenon gas as the working fluid, and the referenced experimental $P \cdot v \cdot T$ data from 1951^{29,30} tabulated in Table I.

(J/kg) and output W_{out} (J/kg) can be determined

$$W_{in} = 27, 135,$$

$$W_{out} = 67, 152,$$

and by using the proposed equation 20 for the change in internal energy during isothermal compression δu_{12} (J/kg) and isothermal expansion δu_{34} (J/kg)

$$\delta u_{12} = 28,700,$$

$$\delta u_{34} = 22,203,$$

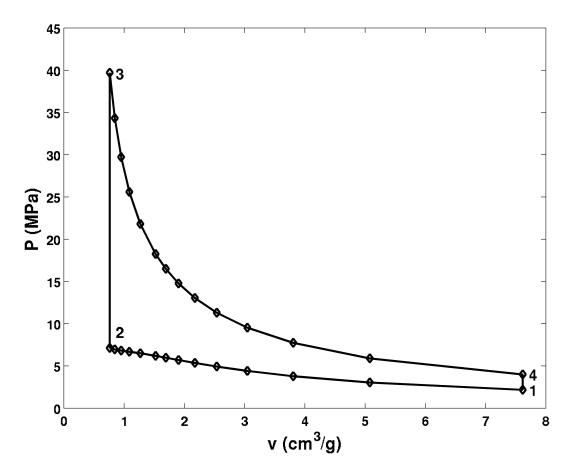


Figure 1. Pressure (MPa) versus specific volume (cm³/g) for the Stirling cycle heat engine utilizing supercritical xenon gas as the working fluid, and the referenced experimental $P \cdot v \cdot T$ data from $1951^{29,30}$. The diamonds represent experimental data points tabulated in Table I.

the isothermal heat output Q_{12} (J/kg) and input Q_{34} (J/kg) can be determined

$$Q_{12} = W_{in} + \delta u_{12} = 55,835,$$

$$Q_{34} = W_{out} + \delta u_{34} = 89,355,$$

This engine assumes perfect regeneration, where all of the heat output from isochoric cooling Q_{41} (J/kg) is used for isochoric heating Q_{23} (J/kg). This is extremely difficult to practically implement, but absolutely possible thermodynamically. For an ideal gas $Q_{23} = Q_{41}$; for a real gas this is not the case. In order to determine the difference in heat needed from the hot source δQ_{23} (J/kg)

$$\delta Q_{23} = Q_{23} - Q_{41} = Q_{12} - Q_{34} + W_{out} - W_{in} = \delta u_{12} - \delta u_{34} = 6,497,$$

and this additional heating requirement can be used to find the heat input Q_{in} (J/kg) and output Q_{out} (J/kg) of this engine

$$Q_{in} = Q_{34} + \delta Q_{23} = 95,852,$$

 $Q_{out} = Q_{12} = 55,835.$

The heat input and output can be used to find the thermodynamic efficiency of this heat engine

$$\eta_{HE} = 1 - \frac{Q_{out}}{Q_{in}} = 1 - \frac{55,835}{95,852} = 41.749\%,$$

which exceeds by 4% the theoretical ideal-gas Stirling-cycle efficiency defined in equation 19

$$\eta = 1 - \frac{T_L}{T_H} = 1 - \frac{1.029}{1.7193} = 40.149\%.$$

This Stirling cycle example demonstrates that, provided the theoretical description for the change in internal energy of a real fluid during isothermal compression or expansion defined in equation 20 is valid, the temperature dependence of intermolecular attractive forces can be used to improve the thermodynamic efficiency of a Stirling cycle heat engine with a supercritical real gas as its working fluid.

IV. EXPERIMENTAL VERIFICATION

The author claims that equation 20 is in fact a valid description of the change in internal energy of a real fluid during isothermal compression or expansion, based on an abundance of experimental data available within the literature, specifically due to experimental measurements of the enthalpy of vaporization for a variety of fluids. One limitation of all of the existing equation of state functions are that they cannot be used to represent the change in the fluid from liquid to gas. For example, following the Van der Waal equation of state, for a constant temperature, the pressure will increase with decreasing volume, but decreasing in the rate of increase until eventually the pressure will decrease with decreasing volume, until it reaches an inflection point, and eventually the decreasing pressure stops, and the pressure increases dramatically with decreasing volume; this fluid is a liquid at this point. It is physically impossible for a stable pressure decrease with decreasing volume, and this

is not observed experimentally. Once the gas is compressed isothermally to the point it is saturated, further isothermal compression will maintain a constant pressure, and the fluid will exist as two stable states of liquid and gas. The internal energy u (J/kg), enthalpy h (J/kg), entropy s (J/kg·K), and specific volume v (m³/kg) are proportional to the quality of the liquid^{1,2}

$$u = (1 - \chi) \cdot u_{liquid} + \chi \cdot u_{gas},$$

$$h = (1 - \chi) \cdot h_{liquid} + \chi \cdot h_{gas},$$

$$s = (1 - \chi) \cdot s_{liquid} + \chi \cdot s_{gas},$$

$$v = (1 - \chi) \cdot v_{liquid} + \chi \cdot v_{gas},$$
(21)

where χ is the quality, the mass ratio of the gas in the mixture

$$\chi = \frac{mass_{gas}}{mass_{liquid} + mass_{gas}}. (22)$$

This sudden change in the equation of state at the point of phase change from liquid to gas is explained with *Maxwell's Construction*. For two phases of a fluid to remain stable together, the Gibbs Free energy G (J/kg) remains constant for both the liquid and gas state of the fluid. The Gibbs Free energy is defined as^{1–4}

$$G = u + P \cdot v - T \cdot s,$$

$$= A + P \cdot v,$$

$$= h - T \cdot s.$$
(23)

where A (J/kg) is the Helmholtz free energy. Another feature of Maxwell's Construction is that the total work applied from the liquid to gas phase equals the value of the equation of state^{1,2}

$$\int_{v_{liquid}}^{v_{gas}} P_{EoS} \cdot dv = P_V \cdot (v_{gas} - v_{liquid}),$$

where P_{EoS} (Pa) is the pressure as defined by the equation of state of the fluid, and P_V (Pa) is the constant pressure of condensation and vaporization, and therefore measurements of the enthalpy of vaporization can be used as a valid measurement for the change in internal

energy of a real fluid, simply by subtracting the work applied on the fluid

$$\delta u = H_V - P_V \cdot (v_{gas} - v_{liquid}) \tag{24}$$

In 1938, an effort by the National Bureau of Standards was made to experimentally measure the enthalpy of vaporization H_V (J/kg) of water, ranging from 0°C to 200°C³¹

$$H_V = 2500.5 - 2.3233 \cdot (T - 273.15) - 10^{\chi},$$

$$\chi = 5.1463 - 1540/T.$$
(25)

The saturated pressure was obtained with the Goff Gratch equation from 1946^{32} , and specific volumes for saturated liquid water and saturated gaseous steam were obtained by using published data^{33–35}.

Steam³⁶ has a critical pressure of 22.064 MPa, a critical temperature of 647.14 K, a molar mass of 18.02 g/mole, and a critical density of 322 kg/m³. The intermolecular attractive parameter a' defined in equation 20 (and also in the Redlich-Kwong¹⁸ equation of state) is thus $4.3971 \cdot 10^4$ Pa·K^{0.5}·m⁶·kg⁻². The functions of both the experimental change in specific internal energy from equation 24 utilizing the empirical equation 25 for the value of H_V , and the calculated change in specific internal energy defined in equation 20, is plotted on the left side of Figure 2. The mean error between these two data functions is 4.6472%; the maximum error of all the data points is 10.7343% near the triple point. The coefficient of determination value of these two functions is $R^2 = 0.99691$, demonstrating that these two functions match remarkably, and providing experimental validation to equation 20.

In addition to water, experimental measurements of the enthalpy of vaporization for argon, krypton, and xenon^{37,38} have been published, along with the pressure and specific volumes measured during evaporation. Utilizing the published critical properties for these noble gases^{2,22,39-41} to solve equation 20, the results have been tabulated in Table III, and a remarkable match has been observed for all three noble gases, providing further experimental validation to demonstrate that equation 20 is applicable for real (and non-polar) fluids in general, and not exclusively steam.

Finally, thermodynamic tables based on existing experimental measurements were previously published for xenon²⁹, argon²², nitrogen⁴², methane, ethane, propane, normal butane, and iso-butane⁴³, to realize the equation of state and enthalpy of vaporization of these fluids.

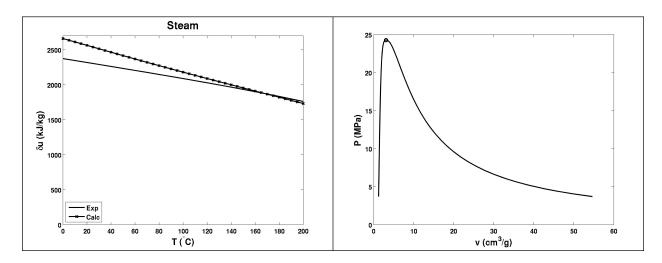


Figure 2. Plotted on the left, the change in internal energy δu (kJ/kg) during vaporization of steam, both the calculated internal energy change with equation 20 (dashed line), as well as the experimental data that forms the basis of empirical equation 25 (solid line). The change in internal energy was found from the enthalpy using equation 24^{31} , and subtracting the saturated pressure P (MPa)³² and specific volumes v (cm³/g)^{33–35} plotted on the right.

Fluid	Argon ³⁷	Argon ³⁷	Argon ³⁷	Argon ³⁸	Krypton ³⁸	Xenon ³⁸
T (K)	129.4	139.833	145.372	87.29	119.93	165.13
P (bar)	19.68	31.44	39.28	1.01	1.03	0.39
$V_l \text{ (cm}^3/\text{g)}$	0.93	1.06	1.18	0.72	0.41	0.34
$V_g \text{ (cm}^3/\text{g)}$	9.97	5.65	3.99	173.42	113.51	100.05
Exp Hv (kJ/kg)	110.55	85.27	64.08	163.126	107.748	96.24
P*dV (kJ/kg)	17.79	14.43	11.07	17.475	11.609	3.852
Molar Mass (g/mole)	39.948	39.948	39.948	39.948	83.798	131.293
R (J/kg·C)	208.1	208.1	208.1	208.1	99.2	63.3
T_c (K)	150.687	150.687	150.687	150.687	209.41	289.77
$P_c \text{ (MPa)}$	4.863	4.863	4.863	4.863	5.520	5.841
a' $(\text{Pa}\cdot\text{K}^{0.5}\cdot\text{m}^6\cdot\text{kg}^{-2})$	1062.1	1062.1	1062.1	1062.1	485.875	419.78
Exp $\delta u (kJ/kg)$	92.765	70.84	53.01	145.65	96.14	92.39
Theory δu (kJ/kg)	90.95	69.07	52.43	157.98	106.66	95.67
Error (%)	1.99	2.56	1.10	7.80	9.86	3.43

Table III. Comparison of the predicted change in internal energy δu (kJ/kg) with equation 20 with the experimentally measured enthalpy of vaporization of monatomic fluids argon, krypton, and xenon^{37,38}.

In all of these fluids, the change in internal energy during vaporization closely matches with the predicted change in internal energy for isothermal expansion as defined by equation 20. The results are plotted in Figure 3, and tabulated in Table IV. All of the results show little average error and a high coefficient of determination R^2 , and the error is predominantly near the triple point when the fluid is about to solidify. The error is close to negligible for hotter temperatures. This demonstration experimentally validated equation 20 as an accurate representation of the isothermal change in internal energy for ten different fluids.

Fluid	Mean % Error	Max % Error	R^2
Steam ^{31,33}	4.6471	10.7326	0.99692
Xenon ²⁹	3.2529	10.767	0.98877
Argon ²²	3.2749	10.4469	0.98952
Nitrogen ⁴²	4.9127	9.1253	0.98538
Methane ⁴³	4.9672	16.3029	0.97713
Ethane ⁴³	7.9522	20.4914	0.95352
Propane ⁴³	8.8375	16.0174	0.96625
Iso-Butane ⁴³	10.9058	16.8838	0.96608
Normal Butane ⁴³	10.9574	17.111	0.96377

Table IV. Tabulated percent % error and coefficient of determination R^2 between the predicted change in internal energy δu (kJ/kg) with equation 20; compared to the published, empirically derived thermodynamic tables of the enthalpy of vaporization 29,31,33,42,43 .

V. CONCLUSION

This effort has demonstrated that the change in internal energy of a real fluid undergoing isothermal compression or expansion will be inverse proportional to the square root of the temperature, as defined in equation 20. This is validated by significant experimental data available in the literature regarding the enthalpy of vaporization of ten different fluids, including steam, xenon, argon, krypton, nitrogen, methane, ethane, propane, and both normal and iso-butane. It can reasonably be assumed that equation 20 is applicable for super-critical fluids, and it was used to find the change in internal energy during the isothermal compression and expansion of a Stirling cycle heat engine utilizing supercritical xenon gas as a working fluid. This heat engine, which used actual experimental measurements for the pressure, rather than an equation of state, was predicted to have a theoretical efficiency that exceeded the ideal gas thermodynamic efficiency by 4%. With this redefined change in internal energy, it can be inferred that the temperature-dependent intermolecular attractive forces can have the effect of improving the thermodynamic efficiency of practical Stirling engines utilizing a supercritical gas as its working fluid.

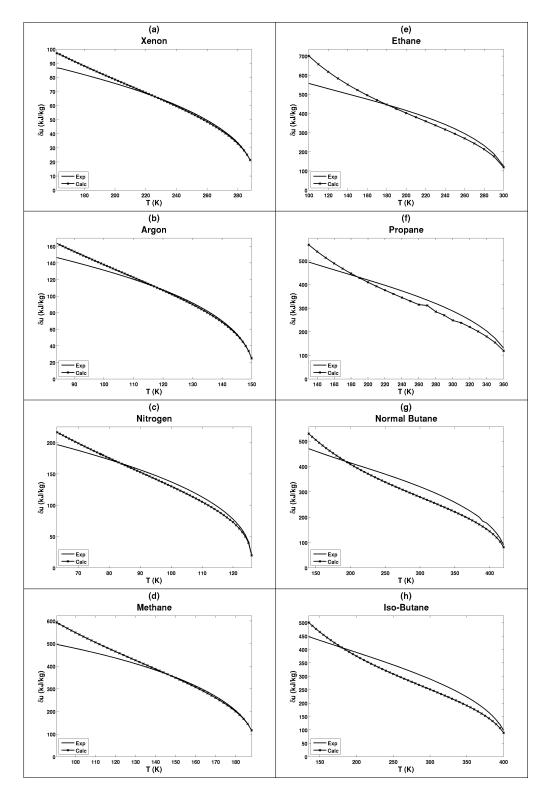


Figure 3. Change in internal energy δu (kJ/kg) of (a) xenon²⁹, (b) argon²², (c) nitrogen⁴², (d) methane, (e) ethane, (f) propane, (g) normal butane, and (h) iso-butane⁴³ during vaporization, both the calculated internal energy change with equation 20 (dashed line); compared to the published, empirically derived thermodynamic tables of the enthalpy of vaporization (solid line).

PATENTS

The author is the inventor on the following inventions filed with the USPTO: Isochoric Heat Pump Cycle, Condensing Stirling Cycle Heat Engine, and Supercritical Stirling Cycle Heat Engine.

COMPETING INTERESTS

The author declares no conflict of interest.

ACKNOWLEDGMENTS

The author would like to thank Mollie Marko and Michael Clark for useful discussions.

REFERENCES

- ¹Enrico Fermi. *Thermodynamics*. Dover Publications Inc, New York, NY, 1936.
- ²Yunus A. Çengel and Michael A. Boles. *Thermodynamics, An Engineering Approach Sixth Edition*. McGraw Hill Higher Education, Columbus OH, 2008.
- ³Daniel V. Schroeder. An Introduction to Thermal Physics. Addison Wesley Longman, Boston MA, 2000.
- ⁴Terrell L. Hill. An Introduction to Statistical Thermodynamics. Dover Publications, 1960, 1960.
- ⁵M. Born and H.S. Green. A general kinetic theory of liquids, the molecular distribution functions. *Proceedings of the Royal Society of London Series A Mathematical and Physical Sciences*, 188, 1946.
- ⁶R. K. Pathria. *Statistical Mechanics*, 2nd *Edition*. Butterworth-Heinemann, 30 Corporate Drive, Suite 400, Burlington, MA 01803 USA, 1972.
- ⁷Fabio L. Leite, Carolina C. Bueno, Alessandra L. Da Róz, Ervino C. Ziemath, and Osvaldo N. Oliveira Jr. Theoretical models for surface forces and adhesion and their measurement using atomic force microscopy. *MDPI Molecular Sciences*, 13:12773–12856, 2012.

- ⁸W.H. Keesom. The second viral coefficient for rigid spherical molecules, whose mutual attraction is equivalent to that of a quadruplet placed at their centre. *Royal Netherlands Academy of Arts and Sciences Proceedings*, 18 I:636–646, 1915.
- ⁹F. London. The General Theory of Molecular Forces. *Transactions of the Faraday Society*, 33:8–26, 1937.
- ¹⁰Roger H. French. Origins and Applications of London Dispersion Forces and Hamaker Constants in Ceramics. *Journal of the American Ceramic Society*, 83(9):2117–2146, 2000.
- ¹¹A. D. McLachlan. Retarded Dispersion Forces in Dielectrics at Finite Temperatures.
 Proceedings of the Royal Society of London. Series A, Mathematical and Physical Sciences,
 274(1356):80–90, 1963.
- ¹²M. H. Hawton and V. V. Paranjape and J. Mahanty. Temperature dependence of dispersion interaction, Application to van der Waals forces and the polaron. *Physical Review B*, 26(4):1682–1688, 1982.
- ¹³The Equation of State for Gases and Liquids. Johannes d. van der waals. *Nobel Lecture*, 1910.
- ¹⁴Mario N. Berberan-Santos, Evgeny N. Bodunov, and Lionello Pogliani. The van der waals equation: analytical and approximate solutions. *Journal of Mathematical Chemistry*, 43(4):1437–1457, 2008.
- ¹⁵J. Rossnagel, F. Schmidt-Kaler O. Abah, K. Singer, , and E. Lutz. Nanoscale heat engine beyond the carnot limit. *Physical Review Letters*, 112:030602, 22 January 2014.
- ¹⁶Jan Klaers, Stefan Faelt, Atac Imamoglu, and Emre Togan. Squeezed thermal reservoirs as a resource for a nanomechanical engine beyond the carnot limit. *Physical Review X*, 7:031044, 13 September 2017.
- ¹⁷Nelly Huei Ying Ng, Mischa Prebin Woods, and Stephanie Wehner. Surpassing the carnot efficiency by extracting imperfect work. *New Journal of Physics*, 19:113005, 7 November 2017.
- ¹⁸Otto Redlich and J. N. S. Kwong. On the thermodynamics of solutions. v. an equation of state. fugacities of gaseous solutions. *Chemical Reviews*, 44(a):233–244, 1949.
- ¹⁹Ding-Yu Peng and Donald B. Robinson. A new two-constant equation of state. *Industrial* and Engineering Chemistry Fundamentals, 75(1):59–64, 1976.
- ²⁰Kenneth S. Pitzer. Phase equilibria and fluid properties in the chemical industry. *American Chemical Society Symposium Series*, 60.

- ²¹Manson Benedict, George B. Webb, and Louis C. Rubin. An empirical equation for thermodynamic properties of light hydrocarbons and their mixtures i. methane, ethane, propane and nbutane. *AIP Journal of Chemical Physics*, 8:334, 1940.
- ²²Richard B. Stewart and Richard T. Jacobsen. Thermodynamic properties of argon from the triple point to 1200 k with pressures to 1000 mpa. *Journal of Physical Chemistry Reference Data*, 18(1):639–798, 1989.
- ²³Rongjia Yang. Is gravity entropic force. MDPI Entropy, 16:4483–4488, 2014.
- ²⁴Takashi Torii. Violation of the third law of black hole thermodynamics in higher curvature gravity. *MDPI Entropy*, 14:2291–2301, 2012.
- ²⁵Oyvind Gron. Entropy and gravity. MDPI Entropy, 14:2456–2477, 2012.
- ²⁶Jeroen Schoenmaker. Historical and physical account on entropy and perspectives on the second law of thermodynamics for astrophysical and cosmological systems. MDPI Entropy, 16:4430–4442, 2014.
- ²⁷Alessandro Pesci. Entropy bounds and field equations. *MDPI Entropy*, 17:5799–5810, 2015.
- ²⁸Er Shi, Xiaoqin Sun, Yecong He, and Changwei Jiang. Effect of a magnetic quadrupole field on entropy generation in thermomagnetic convection of paramagnetic fluid with and without a gravitational field. MDPI Entropy, 19:96, 2017.
- ²⁹O. Sifner and J. Klomfar. Thermodynamic properties of xenon from the triple point to 800 k with pressures up to 350 mpa. *Journal of Physical Chemistry Reference Data*, 23(1):63–152, 1994.
- ³⁰James A. Beattie, Roland J. Barriault, and James S. Brierley. The compressibility of gaseous xenon. ii. the virial coefficients and potential parameters of xenon. *Journal of Chemical Physics*, 19:1222, 1951.
- ³¹Nathan S. Osborne, Harold F. Stimson, and Defoe C. Ginnings. Measurements of heat capacity and heat of vaporization of water in the range 0 to 100 C. Part of Journal of Research of the National Bureau of Standards, 23:197–260, 1939.
- ³²D. M. Murphy and T. Koop. Review of the vapor pressures of ice and supercooled water for atmospheric applications. Q. J. R. Meteorological Society, 131:1539–1565, 2005.
- ³³Nathan S. Osborne, Harold F. Stimson, and Defoe C. Ginnings. Thermal properties of saturated water and steam. *Journal of Research of the National Bureau of Standards*, 23:261–270, 1939.

- ³⁴N. S. Osborne, H. F. Stimson, and D. C. Ginnings. Calorimetric determination of the thermodynamic properties of saturated water in both the liquid and gaseous states from 100 to 374 C. J. Research NBS, 18(389):983, 1937.
- ³⁵Leighton B. Smith and Frederick G. Keyes. The volumes of unit mass of liquid water and their correlation as a function of pressure and temperature. *Procedures of American Academy of Arts and Sciences*, 69:285, 1934.
- ³⁶H. Sato, K. Watanabe, J.M.H Levelt Sengers, J.S. Gallagher, P.G. Hill, J. Straub, and W. Wagner. Sixteen thousand evaluated experimental thermodynamic property data for water and steam. *Journal of Physical Chemistry Reference Data*, 20(5):1023–1044, 1991.
- ³⁷Kwan Y Kim. Calorimetric studies on argon and hexafluoro ethane and a generalized correlation of maxima in isobaric heat capacity. *PhD Thesis, Department of Chemical Engineering, University of Michigan*, 1974.
- ³⁸H. H. Chen, C. C. Lim, and Ronald A. Aziz. The enthalpy of vaporization and internal energy of liquid argon, krypton, and xenon determined from vapor pressures. *Journal of Chemical Thermodynamics*, 7:191–199, 1975.
- ³⁹Ch. Tegeler, R. Span, and W. Wagner. A new equation of state for argon covering the fluid region for temperatures from the melting line to 700 k at pressures up to 1000 mpa. Journal of Physical Chemistry Reference Data, 28(3):779–850, 1999.
- ⁴⁰William D. McCain Jr and Waldemar T. Ziegler. The critical temperature, critical pressure, and vapor pressure of argon. *Journal of Chemical and Engineering Data*, 12(2):199–202, 1967.
- ⁴¹M. A. Anisimov, A. T. Berestov, L. S. Veksler, B. A. Kovalchuk, and V. A. Smirnov. Scaling theory and the equation of state of argon in a wide region around the critical point. *Soviet Physics JETP*, 39(2):359–365, 1974.
- ⁴²Richard T. Jacobsen and Richard B. Stewart. Thermodynamic properties of nitrogen including liquid and vapor phases from 63k to 2000k with pressures to 10,000 bar. *Journal of Physical Chemistry Reference Data*, 2(4):757–922, 1973.
- ⁴³B. A. Younglove and J. F. Ely. Thermophysical properties of fluids, methane, ethane, propane, isobutane, and normal butane. *Journal of Physical Chemistry Reference Data*, 16(4):577–798, 1987.