# A NOVEL PARTITIONING METHOD FOR ACCELERATING THE BLOCK CIMMINO ALGORITHM $^{\ast}$

F. SUKRU TORUN <sup>†</sup>, MURAT MANGUOGLU <sup>‡</sup>§, AND CEVDET AYKANAT <sup>¶</sup>

Abstract. We propose a novel block-row partitioning method in order to improve the convergence rate of the block Cimmino algorithm for solving general sparse linear systems of equations. The convergence rate of the block Cimmino algorithm depends on the orthogonality among the block rows obtained by the partitioning method. The proposed method takes numerical orthogonality among block rows into account by proposing a row inner-product graph model of the coefficient matrix. In the graph partitioning formulation defined on this graph model, the partitioning objective of minimizing the cutsize directly corresponds to minimizing the sum of inter-block inner products between block rows thus leading to an improvement in the eigenvalue spectrum of the iteration matrix. This in turn leads to a significant reduction in the number of iterations required for convergence. Extensive experiments conducted on a large set of matrices confirm the validity of the proposed method against a state-of-the-art method.

**Key words.** row projection methods, block Cimmino algorithm, Krylov subspace methods, row inner-product graph, graph partitioning

AMS subject classifications. 65F10, 65F50, 05C50, 05C70

1. Introduction. Row projection methods are a class of iterative linear system solvers [13, 14, 36] that are used for solving linear system of equations of the form

$$(1.1) Ax = f,$$

where A is an  $n \times n$  sparse nonsymmetric nonsingular matrix, x and f are column vectors of size n. In these methods, the solution is computed through successive projections onto rows of A. There are mainly two major variations known as Kacmarz [35] and Cimmino [18]. Kaczmarz obtains the solution through a product of orthogonal projections whereas Cimmino reaches the solution through a sum of orthogonal projections. Cimmino is known to be more amenable to parallelism than Kaczmarz [14]. However, Kaczmarz can be still parallelized via block Kaczmarz [36], CARP [32] or multi-coloring [27]. The required number of iterations for Cimmino algorithm, however, could be quite large. One alternative variation is the block Cimmino [7] which is a block row projection method. Iterative block Cimmino has been studied extensively in [7, 9, 14, 17, 23, 25, 26]. A pseudo-direct version of block Cimmino based on the augmented block row projections is proposed in [24]. However as in any other direct solver [3, 12, 40, 44], this approach also suffers from extensive memory requirement due to fill-in.

In the block Cimmino scheme, the linear system (1.1) is partitioned into K block

<sup>\*</sup>Submitted to the editors January 3, 2018.

Funding: The work of the first author was supported by the Scientific and Technological Research Council of Turkey (TUBITAK), under the program BIDEB-2211. The second author would like to thank Alexander von Humboldt Foundation for support of a research stay at TU-Berlin.

 $<sup>^\</sup>dagger Department$  of Computer Engineering, Ankara Yıldırım Beyazıt University, 06010, Ankara, Turkey (ftorun@ybu.edu.tr).

<sup>&</sup>lt;sup>‡</sup>Institut für Mathematik, Technische Universität Berlin, 10623 Berlin, Germany.

<sup>§</sup>Department of Computer Engineering, Middle East Technical University, 06800 Ankara, Turkey (manguoglu@ceng.metu.edu.tr).

<sup>¶</sup>Department of Computer Engineering, Bilkent University, 06800 Ankara, Turkey (aykanat@cs.bilkent.edu.tr).

rows, where  $K \leq n$ , as follows:

(1.2) 
$$\begin{pmatrix} A_1 \\ A_2 \\ \vdots \\ A_K \end{pmatrix} x = \begin{pmatrix} f_1 \\ f_2 \\ \vdots \\ f_K \end{pmatrix}.$$

In (1.2), the coefficient matrix and right-hand side vector are partitioned conformably. Here  $A_i$  is a submatrix of size  $m_i \times n$  and  $f_i$  is a subvector of size  $m_i$ , for i = 1, 2, ..., K, where

$$(1.3) n = \sum_{i=1}^{K} m_i.$$

The block Cimmino scheme is given in Algorithm 1.1, where  $A_i^+$  is the Moore-Penrose pseudoinverse of  $A_i$  and it is defined as

$$A_i^+ = A_i^T (A_i A_i^T)^{-1}.$$

In Algorithm 1.1,  $A_i^+$  is used for the sake of the clarity of the notation and it is never computed explicitly. In fact, at line 4 of Algorithm 1.1, the minimum norm solution of an underdetermined linear least squares problem is obtained via the augmented system approach as discussed later. In Algorithm 1.1,  $\delta_i$  vectors, which are of size n, can be computed independently in parallel without any communication, hence the block Cimmino algorithm is quite suitable for parallel computing platforms. At line 6, the solution is updated by the sum of projections which is scaled by the relaxation parameter  $(\omega)$ . In the parallel Cimmino algorithm, communication is required only for summing up the  $\delta_i$ s.

## Algorithm 1.1 Block Cimmino method

```
1: Choose x^{(0)}
2: while t = 0, 1, 2, \ldots, until convergence do
      for i=1,\ldots,K do
3:
      \delta_i = A_i^+(f_i - A_i x^{(t)}) end for
4:
```

5:

6: 
$$x^{(t+1)} = x^{(t)} + \omega \sum_{i=1}^{K} \delta_i$$

7: end while

An iteration of block Cimmino method can be reformulated as follows:

(1.5) 
$$x^{(t+1)} = x^{(t)} + \omega \sum_{i=1}^{K} A_i^+ (f_i - A_i x^{(t)})$$
$$= \left(I - \omega \sum_{i=1}^{K} A_i^+ A_i\right) x^{(t)} + \omega \sum_{i=1}^{K} A_i^+ f_i$$
$$= (I - \omega H) x^{(t)} + \omega \sum_{i=1}^{K} A_i^+ f_i$$
$$= Q x^{(t)} + \omega \sum_{i=1}^{K} A_i^+ f_i,$$

where Q is the iteration matrix for block Cimmino algorithm.  $\omega H = I - Q$  is the sum of  $\mathcal{P}_{\mathcal{R}}(A_i^T)$ s (projections onto  $A_i^T$ ) and it is defined by

(1.6) 
$$\omega H = \omega \sum_{i=1}^{K} \mathcal{P}_{\mathcal{R}}(A_i^T) = \omega \sum_{i=1}^{K} A_i^+ A_i.$$

The projections in block Cimmino iterations can be calculated using several approaches, such as normal equations [31], seminormal equations [30, 31], QR factorization [31] and augmented system [6, 31]. The normal and seminormal equation approaches are not considered since they have the potential of introducing numerical difficulties that can be disastrous [21, 30] in some cases when the problem is ill-conditioned. Although the QR factorization is numerically more stable, it is computationally expensive. Therefore we use the augmented system approach, which requires the solution of a sparse linear systems that can be done effectively by using a sparse direct solver [7]. Note that if submatrix  $A_i$  is in a column overlapped block diagonal form, one could also use the algorithm in [45]. However, this approach is not considered since we assume no structure for the coefficient matrix.

In the augmented system approach, we obtain the solution of (1.7) by solving the linear system (1.8),

$$(1.7) A_i \delta_i = r_i (r_i = f_i - A_i x^{(t)})$$

$$\begin{pmatrix} I & A_i^T \\ A_i & 0 \end{pmatrix} \begin{pmatrix} \delta_i \\ \varsigma_i \end{pmatrix} = \begin{pmatrix} 0 \\ r_i \end{pmatrix}.$$

Hence, the solution of the augmented system gives  $\delta_i$ .

1.1. The Conjugate Gradient acceleration of block Cimmino method. Convergence rate of the block Cimmino algorithm is known to be slow [14]. In [14], the Conjugate Gradient (CG) method is proposed to accelerate the row projection method. It is also reported that the CG accelerated Cimmino method competes favorably compared to classical preconditioned Generalized Minimum Residual (GMRES) and Conjugate Gradient on Normal Equations (CGNE) for the solution of nonsymmetric linear systems that arise in an elliptic partial differential equation. On the other hand, it should be noted that the main motivation of block Cimmino algorithm is its amenability of parallelism [23].

The iteration scheme of the block Cimmino (1.5) gives

(1.9) 
$$x^{(t+1)} = (I - \omega H)x^{(t)} + \omega \sum_{i=1}^{K} A_i^{+} f_i,$$

where the H matrix is symmetric and positive definite according to (1.6) if A is square and full rank. Hence, one can solve the following system using CG,

$$(1.10) \omega H x = \omega \xi,$$

where  $\xi = \sum_{i=1}^K A_i^+ f_i$  and x is the solution vector of the system (1.1). Note that since  $\omega$  appears on both sides of (1.10), it does not affect the convergence of CG. Algorithm 1.2 is the pseudocode for the CG accelerated block Cimmino method [47], which is in fact the classical CG applied on the system given in (1.10). In the second line of the algorithm, the initial residual is computed in the same way as the first iteration of Algorithm 1.1. The matrix vector multiplications in the CG is expressed as the solution of K independent underdetermined systems at line 5 which can be done in parallel and need to be summed to obtain  $\psi^{(t)}$  by using an all-reduce operation.

## Algorithm 1.2 Conjugate Gradient acceleration of block Cimmino method

```
1: Choose x^{(0)}

2: r^{(0)} = \xi - \sum_{i=1}^{K} A_i^+ A_i \ x^{(0)}

3: p^{(0)} = r^{(0)}

4: while t = 0, 1, 2, \ldots, until convergence do

5: \psi^{(t)} = \sum_{i=1}^{K} A_i^+ A_i \ p^{(t)}

6: \alpha^{(t)} = (r^{(t)} r^{(t)})/(p^{(t)} \psi^{(t)})

7: x^{(t+1)} = x^{(t)} + \alpha^{(t)} p^{(t)}

8: r^{(t+1)} = r^{(t)} - \alpha^{(t)} \psi^{(t)}

9: \beta^{(t)} = (r^{(t+1)} r^{(t+1)})/(r^{(t)} r^{(t)})

10: p^{(t+1)} = r^{(t+1)} + \beta^{(t)} p^{(t)}

11: end while
```

1.2. The effect of partitioning. The convergence rate of CG accelerated block Cimmino algorithm is essentially the convergence rate of CG applied on (1.10). A well-known upper bound on the convergence rate can be given in terms of the extreme eigenvalues ( $\lambda_{min}$  and  $\lambda_{max}$ ) of the coefficient matrix. Let

(1.11) 
$$\kappa = \frac{\lambda_{max}}{\lambda_{min}}$$

be the 2-norm condition number of H. Then, as in [31], an upper bound on the convergence rate of the CG accelerated block Cimmino can be given by

(1.12) 
$$\frac{||x^{(t)} - x^*||_H}{||x^{(0)} - x^*||_H} \le 2\left(\frac{\sqrt{\kappa} - 1}{\sqrt{\kappa} + 1}\right)^t$$

where  $x^*$  is the exact solution and  $||y||_H = y^T H y$ . Furthermore, it was shown that the convergence rate of CG not only depends on the extreme eigenvalues but also on the separation between those extreme eigenvalues and interior eigenvalues [46] as well the clustering of the internal eigenvalues [34]. In summary, the convergence rate of the CG accelerated block Cimmino depends on the extreme eigenvalues and the number of clusters as well as the quality of the clustering.

Therefore, the partitioning of the coefficient matrix A into block rows is crucial for improving the convergence rate of the CG accelerated block Cimmino algorithm, since it can improve the eigenvalue distribution of H. Note that the eigenvalues of H is only affected by the block-row partitioning of the coefficient matrix A and independent of any column ordering [23].

Let the QR factorization of  $A_i^T$  be defined as

$$(1.13) Q_i R_i = A_i^T,$$

where the matrices  $Q_i$  and  $R_i$  have dimensions of  $n \times m_i$  and  $m_i \times m_i$ , respectively. Then, the H matrix can be written as follows [7];

(1.14) 
$$H = \sum_{i=1}^{K} A_i^T (A_i A_i^T)^{-1} A_i$$
$$= \sum_{i=1}^{K} Q_i Q_i^T$$
$$= (Q_1, \dots, Q_K) (Q_1, \dots, Q_K)^T.$$

Since the eigenvalue spectrum of matrix  $(Q_1, \ldots, Q_K)(Q_1, \ldots, Q_K)^T$  is the same as the eigenvalue spectrum of matrix  $(Q_1, \ldots, Q_K)^T(Q_1, \ldots, Q_K)$  [29], H is similar to

(1.15) 
$$\begin{pmatrix} I_{m_1 \times m_1} & Q_1^T Q_2 & \dots & Q_1^T Q_K \\ Q_2^T Q_1 & I_{m_2 \times m_2} & \dots & Q_2^T Q_K \\ \vdots & \dots & \ddots & \vdots \\ Q_K^T Q_1 & Q_K^T Q_2 & \dots & I_{m_K \times m_K} \end{pmatrix},$$

where the singular values of matrix  $Q_i^T Q_j$  represent the principal angles between the subspaces spanned by the rows of  $A_i$  and  $A_j$  [11]. Hence, the smaller the off-diagonals of the matrix (1.15), the more eigenvalues of H will be clustered around one by the Gershgorin theorem [28]. Therefore, the convergence rate of the block Cimmino method highly depends on the orthogonality among  $A_i$  blocks. If  $A_i$  blocks are more orthogonal to each other, row inner products between blocks would be small and hence the eigenvalues will be clustered around one. Consequently, CG is expected to converge in a fewer number of iterations.

In the literature, Cuthill-Mckee (CM) [19] based partitioning strategies [23, 43, 47] are utilized to define block rows using CM level set information on the normal equations of the original matrix. These strategies benefit from the level sets of CM for creating the desired number of block rows. In CM, nodes in a level set have the same distance from the starting node and these nodes have neighbors only in the previous and the next level sets. Therefore permuted matrix based on the ordering of the level sets constitutes a block tridiagonal structure. These strategies may suffer from not reaching the desired the number of block rows due to smaller number of level sets. They also suffer from obtaining quite unbalanced partitions due to a relatively larger sizes of some level sets. Numerical values are only considered when dropping based filtering strategy is used. Although filtering small elements on normal equations before applying CM allows more freedom in partitioning by increasing the number of level sets, however, it does not hold the properties of the strict two-block partitioning [9, 43, 47]. In addition, it is difficult to determine the best filtering threshold value a priori and find a common threshold which is "good" for all matrices.

In recent studies [23, 47], a hypergraph partitioning method is used to find a "good" block-row partitioning for the CG accelerated block Cimmino algorithm. It is reported that it performs better than CM based methods (with or without filtering small elements). In hypergraph partitioning, the partitioning objective of minimizing the cutsize corresponds to minimizing the number of linking columns among row blocks, where a linking column refers to a column that contains nonzeros in more than one block row. This in turn loosely relates to increasing the structural orthogonality [39] among row blocks. Here, two rows are considered to be structurally more orthogonal if they have fewer nonzeros in the same columns. This measure depends on only nonzero counts and ignores the numerical values of nonzeros.

In this work, we propose a novel graph theoretical block-row partitioning method for the CG accelerated block Cimmino algorithm. For this purpose, we introduce a row inner-product graph model of a given matrix A and then the problem of finding a "good" block-row partitioning is formulated as a graph partitioning problem on this graph model. The proposed method takes the numerical orthogonality between

block rows of A into account. In the proposed method, the partitioning objective of minimizing the cutsize directly corresponds to minimizing the sum of inter-block inner products between block rows thus leading to an improvement in the eigenvalue spectrum of H.

The validity of the proposed method is confirmed against two baseline methods by conducting experiments on a large set of matrices that arise in a variety of real life applications. One of the two baseline methods is the state-of-the-art hypergraph partitioning method introduced in [23]. We conduct experiments to study the effect of the partitioning on the eigenvalue spectrum of H. We also conduct experiments to compare the performance of three methods in terms of the number of CG iterations and parallel CG time to solution. The results of these experiments show that the proposed partitioning method is significantly better than both baseline methods in terms of all of these performance metrics. Finally, we compare the preprocessing overheads of the methods and show that the proposed method incurs much less overhead than the hypergraph partitioning method, thus allowing a better amortization.

The rest of the paper is organized as follows. Section 2 presents the proposed partitioning method and its implementation. In section 3, we present and discuss the experimental results. Finally, the paper is concluded with conclusions and directions for future research in section 4.

- 2. The proposed partitioning method. In this section, we first describe the row inner-product graph model and then show that finding a "good" block-row partitioning can be formulated as a graph partitioning problem on this graph model. Finally, we give the implementation details for the construction and partitioning of the graph model. We refer the reader to Appendix A for a short background on graph partitioning.
- **2.1.** Row inner-product graph model. In the row-inner product graph  $\mathcal{G}_{RIP}(A) = (\mathcal{V}, \mathcal{E})$  of matrix A, vertices represent the rows of matrix A and edges represent nonzero inner products between rows. That is,  $\mathcal{V}$  contains vertex  $v_i$  for each row  $\mathbf{r}_i$  of matrix A.  $\mathcal{E}$  contains an edge  $(v_i, v_j)$  only if the inner product of rows  $\mathbf{r}_i$  and  $\mathbf{r}_j$  is nonzero. That is,

(2.1) 
$$\mathcal{E} = \{ (v_i, v_j) \mid \mathbf{r}_i \mathbf{r}_i^T \neq 0 \}.$$

Each vertex  $v_i$  can be associated with a unit weight or a weight that is equal to the number of nonzeros in row  $r_i$ , that is

$$(2.2) w(v_i) = 1 or w(v_i) = nnz(\mathbf{r}_i),$$

respectively. Each edge  $(v_i, v_j)$  is associated with a cost equal to the absolute value of the respective inner product. That is,

(2.3) 
$$cost(v_i, v_j) = |\mathbf{r}_i \mathbf{r}_j^T| \text{ for all } (v_i, v_j) \in \mathcal{E}.$$

If we prescale the rows of coefficient matrix A such that each row has a unit 2-norm, then the cost of edge  $(v_i, v_j)$  will correspond to the cosine of the angle between the pair of rows  $\mathbf{r}_i$  and  $\mathbf{r}_j$ . Therefore we prescale the matrix and the right-hand side vector in order to improve the effectiveness of the proposed graph model. We note that the convergence of block Cimmino algorithm is independent of row scaling [25, 43, 47].

This graph is topologically equivalent to the standard graph representation of the symmetric matrix resulting from the sparse matrix-matrix multiplication operation

 $C = AA^T$ . That is, the sparsity pattern of C corresponds to the adjacency matrix representation of  $\mathcal{G}_{RIP}$ . Each nonzero  $c_{ij}$  of the resulting matrix C incurs an edge  $(v_i, v_j)$ . Since each nonzero entry  $c_{ij}$  of C is computed as the inner product of row  $\mathbf{r}_i$  and row  $\mathbf{r}_j$ , the absolute value of the nonzero  $c_{ij}$  determines the cost of the respective edge  $(v_i, v_j)$ . That is, since  $c_{ij} = \mathbf{r}_i \mathbf{r}_j^T$ , we have  $cost(v_i, v_j) = |c_{ij}|$ .

Figure 1a shows a  $12 \times 12$  sample sparse matrix that contains 38 nonzeros. Note that for the sake of clarity of presentation, rows of the sample matrix A are not prescaled. Figure 1b depicts the proposed row inner-product graph  $\mathcal{G}_{RIP}$  for this sample matrix. As seen in Figure 1b,  $\mathcal{G}_{RIP}$  contains 12 vertices each of which corresponds to a row and 35 edges each of which corresponds to a nonzero row inner product. For example, the inner product of rows  $\mathbf{r}_2$  and  $\mathbf{r}_4$  is nonzero where  $\mathbf{r}_2\mathbf{r}_4^T = (9\times12) + (6\times18) = 216$  so that  $\mathcal{G}_{RIP}$  contains the edge  $(v_2, v_4)$  with  $cost(v_2, v_4) = 216$ . In Figure 1b, edges with cost larger than 100 are shown with thick lines in order to make such high inner-product values more visible.

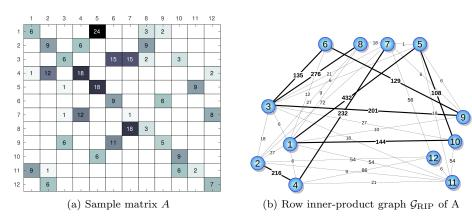


Fig. 1. Row inner-product graph model.

Figure 4a shows the resulting matrix C of the sparse matrix-matrix multiplication  $C = AA^T$ . Only the off-diagonal nonzero entries together with their values are shown since the values of the diagonal entries do not affect  $\mathcal{G}_{RIP}$ . The cells that contain nonzeros larger than 100 are shown with black background in order to make such high values more visible. Comparison of Figures 1b and 4a shows that the topology of the standard graph model  $\mathcal{G}(C)$  of matrix  $C = AA^T$  is equivalent to the topology of  $\mathcal{G}_{RIP}$ . As also seen in Figure 4a, the values of the nonzero entries of matrix C are equal to the costs of respective edges of  $\mathcal{G}_{RIP}$ . For example nonzero  $c_{24}$  with a value 216 incurs an edge  $(v_2, v_4)$  with  $cost(v_2, v_4) = 216$ .

**2.2.** Block-row partitioning via partitioning  $\mathcal{G}_{RIP}$ . A K-way partition  $\Pi = \{\mathcal{V}_1, \mathcal{V}_2, \dots, \mathcal{V}_K\}$  of  $\mathcal{G}_{RIP}$  can be decoded as a partial permutation on the rows of A to induce a permuted matrix  $A^{\Pi}$ , where

(2.4) 
$$A^{\Pi} = PA = \begin{bmatrix} A_1^{\Pi} \\ \vdots \\ A_k^{\Pi} \\ \vdots \\ A_K^{\Pi} \end{bmatrix} = \begin{bmatrix} \mathcal{R}_1 \\ \vdots \\ \mathcal{R}_k \\ \vdots \\ \mathcal{R}_K \end{bmatrix}.$$

Here, P denotes the row permutation matrix which is defined by the K-way partition

 $\Pi$  as follows: the rows associated with the vertices in  $\mathcal{V}_{k+1}$  are ordered after the rows associated with the vertices in  $\mathcal{V}_k$  for  $k=1,2,\ldots,K-1$ . That is, the block-row  $\mathcal{R}_k$  contains the set of rows corresponding to the set of vertices in part  $\mathcal{V}_k$  of partition  $\Pi$ , where ordering of the rows within block row  $\mathcal{R}_k$  is arbitrary for each  $k=1,2,\ldots,K$ . Note that we use the notation  $\mathcal{R}_k$  to denote both  $k^{th}$  block row  $A_k^{\Pi}$  and the set of rows in  $A_k^{\Pi}$ . Since the column permutation does not affect the convergence of block Cimmino algorithm [23], the original column ordering of A is maintained.

Consider a partition  $\Pi$  of  $\mathcal{G}_{RIP}$ . The weight  $W_k$  of a part  $\mathcal{V}_k$  is either equal to the number of rows or number of nonzeros in block row  $\mathcal{R}_k$  depending on the vertex weighting scheme used according to (2.2). That is,

(2.5) 
$$W_k = |\mathcal{R}_k| \text{ or } W_k = \sum_{r_i \in \mathcal{R}_k} nnz(\mathbf{r}_i).$$

Therefore in partitioning  $\mathcal{G}_{RIP}$ , the partitioning constraint of maintaining balance among part weights according to (A.2) corresponds to maintaining balance on either the number of rows or the number of nonzeros among the block rows.

Consider a partition  $\Pi$  of  $\mathcal{G}_{RIP}$ . A cut edge  $(v_i, v_j)$  between parts  $\mathcal{V}_k$  and  $\mathcal{V}_m$  represents a nonzero inter-block inner product  $r_i r_j^T$  between block rows  $\mathcal{R}_k$  and  $\mathcal{R}_m$ . Therefore the cutsize of  $\Pi$  (given in (A.3)) is equal to

$$(2.6) \quad \text{cutsize}(\Pi) \triangleq \sum_{(v_i, v_j) \in \mathcal{E}_{cut}} cost(v_i, v_j) = \sum_{1 \leq k < m \leq K} \sum_{\substack{v_i \in \mathcal{V}_k \\ v_j \in \mathcal{V}_m}} cost(v_i, v_j)$$

$$= \sum_{1 \leq k < m \leq K} \sum_{\substack{r_i \in \mathcal{R}_k \\ r_j \in \mathcal{R}_m}} \left| \mathbf{r}_i \mathbf{r}_j^T \right|,$$

which corresponds to the total sum of the inter-block inner products (interIP( $\Pi$ )). So, in partitioning  $\mathcal{G}_{RIP}$ , the partitioning objective of minimizing the cutsize corresponds to minimizing the sum of inter-block inner products between block rows. Therefore this partitioning objective corresponds to making the block rows numerically more orthogonal to each other. This way, we expect this method to yield a faster convergence in the CG accelerated block Cimmino algorithm.

We introduce Figures 2 and 3 in order to clarify the proposed graph partitioning method for block-row partitioning. Figure 2a shows a straightforward 3-way block-row partition  $\{\mathcal{R}_1^s, \mathcal{R}_2^s, R_3^s\}$  of the sample matrix A given in Figure 1a, where the first four, the second four and the third four consecutive rows in the original order constitute the block rows  $\mathcal{R}_1^s, \mathcal{R}_2^s$  and  $\mathcal{R}_3^s$ , respectively. Figure 2b shows the 3-way vertex partition  $\Pi^s(\mathcal{V}) = \{\mathcal{V}_1^s, \mathcal{V}_2^s, \mathcal{V}_3^s\}$  of  $\mathcal{G}_{\text{RIP}}$  that corresponds to this straightforward 3-way block-row partition. Figure 3a shows a "good" 3-way vertex partition  $\Pi^g(\mathcal{V}) = \{\mathcal{V}_1^g, \mathcal{V}_2^g, \mathcal{V}_3^g\}$  of  $\mathcal{G}_{\text{RIP}}$  obtained by using the graph partitioning tool METIS [38]. Figure 3b shows the permuted  $A^{\Pi}$  matrix and block-row partition  $\{\mathcal{R}_1^g, \mathcal{R}_2^g, \mathcal{R}_3^g\}$  induced by the 3-way vertex partition  $\Pi^g(\mathcal{V})$ .

As seen in Figures 2 and 3, both straightforward and "good" block-row partitions achieve perfect balance on the row counts of blocks by having exactly four rows per block. The quality difference between straightforward and "good" block-row partitions can be easily seen by comparing the 3-way partitions of  $\mathcal{G}_{RIP}$  in Figures 2b and 3a, respectively. As seen in Figure 2b, eight out of nine thick edges remain on the cut of  $\Pi^s(\mathcal{V})$ , whereas all of the nine thick edges remain internal in  $\Pi^g(\mathcal{V})$  as seen in Figure 3a.

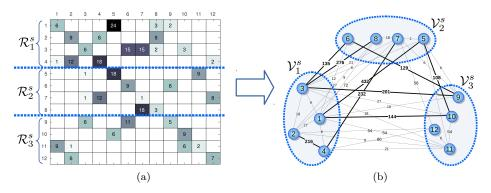


Fig. 2. (a) Straightforward 3-way row partition of A and (b) 3-way partition  $\Pi^s(\mathcal{V})$  of  $\mathcal{G}_{RIP}(A)$  induced by Figure 2a.

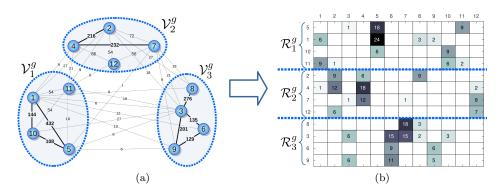


Fig. 3. (a) "Good" 3-way partition  $\Pi^g(\mathcal{V})$  of  $\mathcal{G}_{RIP}(A)$  and (b) 3-way row partition of A induced by Figure 3a.

Figure 4 shows the  $3 \times 3$  block-checkerboard partitioning of the resulting matrix  $C = AA^T$  induced by straightforward and "good" block-row partitioning of the sample matrix A in Figures 2a and 3b, respectively. Note that both rows and columns of the C matrix are partitioned conformably with the row partitions of the A matrix. The comparison of Figures 4a and 4b shows that large nonzeros (dark cells) are scattered across the off-diagonal blocks of matrix C for the straightforward partitioning, whereas large nonzeros (dark cells) are clustered to the diagonal blocks of C for the "good" partitioning.

We introduce Figure 5 to compare the quality of the straightforward and "good" block-row partitions in terms of inter-block row-inner-product sums. In the figure, each off-diagonal entry  $\mathrm{ip}_{km}$  of the  $3\times 3$  IP matrix shows the sum of the inter-block row inner-products between the respective block rows  $\mathcal{R}_k$  and  $\mathcal{R}_m$ . That is,

(2.7) 
$$ip_{km} \triangleq \sum_{\substack{\mathbf{r}_i \in \mathcal{R}_k \\ \mathbf{r}_j \in \mathcal{R}_m}} |\mathbf{r}_i \mathbf{r}_j^T| \text{ for } k \neq m.$$

As seen in Figure 5,  $ip_{12}^s = 1,222$  for the straightforward partition, whereas  $ip_{12}^g = 70$  for the "good" partition. Note that  $ip_{km}$  is also equal to the sum of the absolute values of the nonzeros of the off-diagonal block  $C_{km}$  at the  $k^{th}$  row block and  $m^{th}$ 

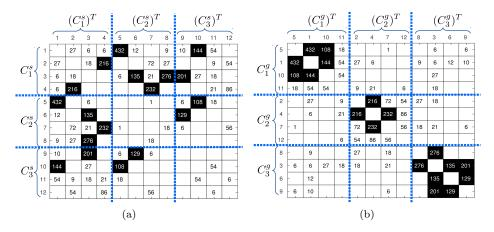


Fig. 4.  $3 \times 3$  block-checkerboard partition of matrix  $C = AA^T$  induced by 3-way (a) straightforward (Figure 2a) and (b) "good" (Figure 3b) block-row partitions of matrix A.




Fig. 5. Inter-block row-inner-product matrix  $IP(\Pi)$  for (a) straightforward and (b) "good" block-row partitions.

column block of the C matrix, i.e.,

(2.8) 
$$ip_{km} = \sum_{\substack{\mathbf{r}_i \in R_k \\ \mathbf{r}_j \in R_m}} |c_{ij}|.$$

Therefore the total sum of inter-block inner products is

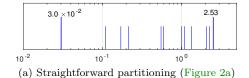
(2.9) 
$$interIP(\Pi^s) = ip_{12}^s + ip_{13}^s + ip_{23}^s = 1,222 + 624 + 323 = 2,169$$

for the straightforward partition, whereas for the "good" partition it is

(2.10) interIP(
$$\Pi^g$$
) = 70 + 94 + 90 = 254.

Figures 6a and 6b, respectively show the eigenvalue spectrum of H for the straightforward and "good" partitionings. As seen in the figures, for the straightforward partitioning the eigenvalues reside in the interval  $[3.0\times10^{-2},2.53]$ , whereas for "good" partitioning the eigenvalues reside in the interval  $[5.1\times10^{-1},1.55]$ . As seen in Figure 6b, after using  $\mathcal{G}_{\text{RIP}}$  partitioning the eigenvalues are much better clustered around 1 and the smallest eigenvalue is much larger than that of the straightforward partitioning method.

**2.3. Implementation.** Implementation of the proposed partitioning method consists of two stages which are constructing  $\mathcal{G}_{RIP}$  and partitioning  $\mathcal{G}_{RIP}$ .



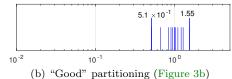


Fig. 6. Eigenvalue spectrum of H for the block-row partitionings of the sample matrix given in Figure 1a.

Constructing  $\mathcal{G}_{RIP}$ : For constructing  $\mathcal{G}_{RIP}$ , we choose to use basic sparse matrix-matrix multiplication (SpGEMM) [33] kernel due to existing efficient implementations. The edges of the  $\mathcal{G}_{RIP}$  are obtained from the nonzeros of the  $C = AA^T$  matrix, whereas their weights are obtained from the absolute values of those nonzeros.

Note that when matrix A has dense column(s), the corresponding matrix  $C = AA^T$  will be quite dense. In other words, when a column has nz nonzeros, corresponding C matrix will have at least  $nz^2$  nonzeros. For example, Figure 7a shows a  $25 \times 25$  sparse matrix A which has a dense column having 23 nonzero entries. As seen in Figure 7b, matrix  $AA^T$  is dense as it has 531 nonzero entries. Clearly, large number of nonzeros in C (i.e., large number of edges in  $\mathcal{G}_{RIP}$ ) increases the memory requirement and computation cost of SpGEMM as well as the time requirement for partitioning  $\mathcal{G}_{RIP}$ .

In order to alleviate the aforementioned problem, we propose the following methodology for sparsifying C. We identify a column A(:,i) (in MATLAB [41] notation) of an  $n \times n$  matrix A as a dense column if it contains more than  $\sqrt{n}$  nonzeros  $(nnz(A(:,i)) > \sqrt{n})$ . Given A, we extract a sparse matrix  $\tilde{A}$  by keeping the largest (in absolute value)  $\sqrt{n}$  nonzeros of dense columns of A. That is, the smallest  $nnz(A(:,i)) - \sqrt{n}$  entries of a dense A-matrix column A(:,i) is ignored during constructing column  $\tilde{A}(:,i)$  of  $\tilde{A}$ . Hence, the SpGEMM operation is performed on  $\tilde{A}$  to obtain sparsified resulting matrix  $\tilde{C} = \tilde{A}\tilde{A}^T$ . This will lead to a sparsified  $\tilde{\mathcal{G}}_{RIP}$  graph. For example, Figure 7c shows this sparsity pattern of a sparse matrix  $\tilde{A}$  which is extracted from A by keeping 5 largest nonzeros in the dense column of A. As seen in Figure 7d, matrix  $\tilde{C} = \tilde{A}\tilde{A}^T$  is very sparse with respect to Figure 7b. Note that both  $\tilde{A}$  and  $\tilde{C}$  are used only for constructing  $\tilde{\mathcal{G}}_{RIP}$  of A. After the partitioning stage, both matrices are discarded. In the rest of the paper,  $\tilde{\mathcal{G}}_{RIP}$  will be referred to as  $\mathcal{G}_{RIP}$  for the sake of the simplicity of presentation.

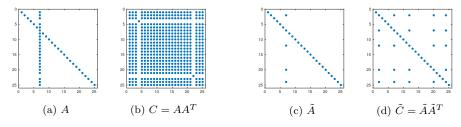


Fig. 7. Nonzero patterns of A,  $AA^T$ ,  $\tilde{A}$  and  $\tilde{A}\tilde{A}^T$ .

**Partitioning**  $\mathcal{G}_{RIP}$ : We use multilevel graph partitioning tool METIS [38] for partitioning  $\mathcal{G}_{RIP}$ . In order to compute integer edge weights required by METIS, we multiply the floating-point edge cost values with  $\alpha$  and round them up to the nearest integer value;  $wgt(v_i, v_j) = \lceil \alpha \times cost(v_i, v_j) \rceil$ , where  $\alpha$  is a sufficiently large integer. Here,  $cost(v_i, v_j)$  is the edge cost computed according to (2.3) and  $wgt(v_i, v_j)$  is the weight of the respective edge provided to METIS. Since the rows of matrix A are

prescaled to have 2-norm equal to one in the preprocessing phase, each edge cost  $cost(v_i, v_j)$  should be in the range (0, 1] and the resulting edge weight  $wgt(v_i, v_j)$  will be an integer in the range  $[1, \alpha]$ .

### 3. Experimental Results.

3.1. Experimental Framework. In the experiments, we used the CG accelerated block Cimmino implementation available in ABCD Solver v1.0 [48]. In ABCD Solver, we used MUMPS 5.1.2 [3] sparse direct solver to factorize the systems in (1.8) once and solve the system iteratively. We note that the proposed scheme is designed for the classical block Cimmino by improving the numerical orthogonality between blocks and it does not intend to improve the structural orthogonality. Hence, it is not applicable to the augmented block Cimmino algorithm that is also available in the ABCD Solver where the number of the augmented columns depends only on structural orthogonality.

We adopted the same matrix scaling procedure [4] as in ABCD Solver. This is a parallel iterative procedure which scales the columns and rows of A so that the absolute value of largest entry in each column and row is one. We first perform row and column scaling in order to avoid problems due to poor scaling of the input matrix. Then, we also perform row scaling on A to have 2-norm equal to exactly one, so that the actual values in  $AA^T$  would then correspond to cosines of the angles between pairs of rows in A [23, 47]. We note that H is numerically independent of row scaling. However the column scaling affects H and it can be considered as preconditioner [43, 47].

ABCD Solver includes a stabilized block-CG accelerated block Cimmino algorithm [9] especially for solving systems with multiple right-hand side vectors. Since the classical CG is guaranteed to converge [42] for systems where the coefficient matrix is symmetric and positive definite and its convergence theory is well-established, in this work we utilized the classical CG accelerated block Cimmino in Algorithm 1.2 for solving sparse linear system of equations with single right-hand side vector rather than the block-CG acceleration.

In parallel CG accelerated block Cimmino algorithm, the work distribution among processors is performed in exactly the same way as in ABCD Solver. That is, if the number of row blocks is larger than the number of processors, row-blocks are distributed among processors so that each processor has equal workload in terms of number of rows. If the number of row-blocks is smaller than the number of processors, master-slave computational approach [5, 23, 24] is adopted. Each master processor owns a distinct row-block and responsible for inner-product and matrix-vector computations. Each slave processor is a supplementary processor which helps the specific master processor in the factorization and solution steps of MUMPS. After the analysis phase of MUMPS, slave processors are mapped to some master processors according to the information of FLOP estimation in the analysis phase.

In all experiments with the CG accelerated block Cimmino, we use the normwise backward error [8] at iteration t

(3.1) 
$$\gamma^{(t)} = \frac{\|Ax^{(t)} - f\|_{\infty}}{\|A\|_{\infty} \|x^{(t)}\|_{1} + \|f\|_{\infty}} < 10^{-10}$$

as the stopping criterion and we use 10,000 as the maximum number of iterations. The right-hand side vectors of the systems are obtained by multiplying the coefficient matrices with a vector whose elements are all one. In all instances, the CG iterations are started from the zero vector.

In the experiments, we have compared the performance of the proposed partitioning method (GP) against two baseline partitioning methods already available in ABCD Solver. The first baseline method, which is referred to as uniform partitioning (UP) method in ABCD Solver, partitions the rows of the coefficient matrix into a given number of block rows with almost equal number of rows without any permutation on the rows of A. Note that UP method is the same as the straightforward partitioning method mentioned in section 2.

The second baseline method is the hypergraph partitioning (HP) method [23]. This method uses the column-net model [15] of sparse matrix A in which rows and columns are respectively represented by vertices and hyperedges both with unit weights [23]. Each hyperedge connects the set of vertices corresponding to the rows that have a nonzero on the respective column. In the HP method, a K-way partition of the vertices of the column-net model is used to find K block rows. The partitioning constraint of maintaining balance on part weights corresponds to finding block rows with equal number of rows.

CM-based partitioning strategies [23, 43, 47] are also considered as another baseline approach. However, our experiments showed that CM-based strategies fail in producing the desired number of balanced partitions and achieving convergence for most of the test instances. Due to a significantly larger number of failures of CM-based strategies compared to UP and HP, UP and HP are selected as a much better baseline algorithms.

The HP method in ABCD Solver uses the multilevel hypergraph partitioning tool PaToH [16] for partitioning the column-net model of matrix A. Here, we use the same parameters for PaToH specified in ABCD Solver. That is, the final imbalance (i.e.,  $\epsilon$  in (A.2)) and initial imbalance (imbalance ratio of the coarsest hypergraph) parameters in PaToH are set to 50% and 100%, respectively. The other parameters are left as default of PaToH as in ABCD Solver.

Parallel block Cimmino solution times on some real problems are experimented by using PaToH with different imbalance ratios in [23]. It is reported that although partitioning with weak balancing reduces greatly the number of interconnections which leads to decrease in the number of iterations, however, it increases the parallel solution time because of highly unbalanced computational workload among processors. Therefore, finding "good" partition imbalance ratios can be important for the parallel performance of block Cimmino. Due to the space limitation, the impact of different imbalance ratios on the parallel performance is left as a future work.

In the proposed GP method, as mentioned in subsection 2.3, the multilevel graph partitioning tool METIS is used to partition the row inner-product graph model  $\mathcal{G}_{\text{RIP}}$  of A. The imbalance parameter of METIS is set to 10% and k-way option is used. For the sake of a fair comparison between HP and GP methods, unit vertex weights are used in  $\mathcal{G}_{\text{RIP}}$ . The other parameters are left as default of METIS. Since both PaToH and METIS use randomized algorithms, we report the results of the geometric mean of 5 experiments with different seeds for each instance.

Here and hereafter, we use GP, HP and UP to refer to the respective block-row partitioning method as well as ABCD Solver that utilizes the regular block Cimmino algorithm for solving the systems partitioned by the respective method.

The extensive numerical experiments were conducted on a shared memory system. The shared memory system is a four socket 64-core computer that contains four AMD Opteron 6376 processors, where each processor has 16 cores running at 2.3GHz and a total of 64GB of DDR3 memory. Due to memory bandwidth limitations of the platform, experiments are performed with 32 cores.

ABCD Solver [48] is implemented in C/C++ programming language with MPI-OpenMP based hybrid parallelism. Furthermore, an additional parallelism level can be incorporated with multithreaded BLAS/LAPACK libraries. However, in the experiments, we used pure MPI-based parallelism which gives the best performance for our computing system.

**3.2.** Effect of block-row partitioning on eigenvalue spectrum of H. The convergence rate of the CG accelerated block Cimmino algorithm is related to the eigenvalue spectrum of H. By the nature of the block Cimmino algorithm, most of the eigenvalues of H are clustered around 1, but there can be some eigenvalues at extremes of the spectrum.

In this subsection, we conduct experiments to study the effect of the partitioning on the eigenvalue spectrum of H by comparing the proposed GP method against UP and HP. In these experiments, in order to be able to compute the eigenvalue spectrum requiring reasonable amount of time and memory, we use four small nonsymmetric sparse matrices: sherman3, GT01R, gemat11 and LeGresley\_4908 from SuiteSparse Matrix Collection [20]. The first and the second matrices arise in Computational Fluid Dynamics problems, whereas the third and fourth matrices arise in Power Network problems. We partition the matrices into 8 block rows for all of the three partitioning methods UP, HP and GP.

Figure 8 shows the eigenvalue spectrum of H obtained by UP, HP and GP methods for each test instance. The figure also reports the number of CG iterations (iters) required for convergence as well as the smallest and largest eigenvalues of H. As seen in the figure, both HP and GP methods achieve significantly better clustering of the eigenvalues around 1 compared to UP. This experimental finding is reflected to remarkable decrease in the number of CG iterations attained by both HP and GP over UP.

In the comparison of HP and GP, GP achieves better eigenvalue clustering and hence better convergence rate than HP for all instances. For sherman3, GT01R, gemat11 and LeGresley\_4908 instances, the better clustering quality attained by GP over HP leads to significant improvement in the convergence rate by 66%, 39%, 61% and 15%, respectively.

3.3. Dataset for Performance Analysis. For the following experiments, we selected all nonsingular nonsymmetric square matrices whose dimensions are between 50,000 and 5,000,000 rows and columns from the SuiteSparse Matrix Collection [20]. The number of matrices based on this criteria turns out to be 112. Only the HV15R and cage14 matrices are excluded due to memory limitations. We have observed that at least one of the three partitioning methods was able to converge in 76 instances out of these 110 in less than 10,000 CG iterations. Table 1 shows the properties of those 76 matrices that are used in the experiments. We note that the main advantage of the block Cimmino algorithm is its amenability to parallelism and requirement of less storage compared to direct methods. It would not be competitive for the smallest problems in the dataset against direct solvers or classical preconditioned iterative solvers.

In Table 1, the matrices are displayed in increasing sorted order according to their sizes. The matrices are partitioned into a number of partitions where each row block has approximately 20,000 rows if n > 100,000 or 10,000 rows if n < 100,000. Thus in our dataset, the smallest matrix is partitioned into 6 row blocks whereas the largest matrix is partitioned into 235 row blocks.

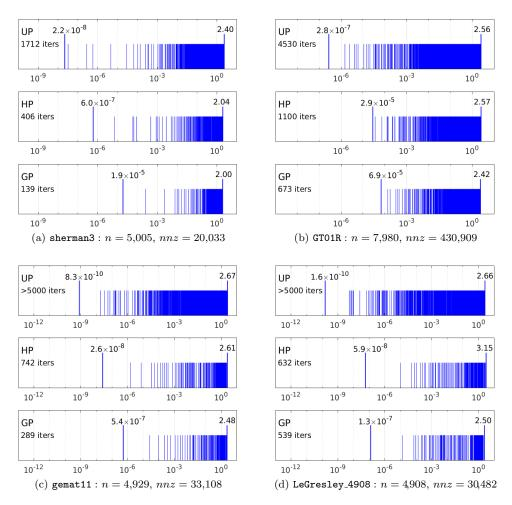


Fig. 8. Eigenvalue spectrum of H (with the smallest and largest eigenvalues) and the number of CG iterations (iters) required for convergence.

**3.4.** Convergence and parallel performance. In this subsection, we study the performance of the proposed GP method against UP and HP in terms of the number of CG iterations and parallel CG time to solution.

Table 2 shows the number of CG iterations and parallel CG time for each matrix. In the table, "F" denotes that an algorithm fails to reach the desired backward error in 10,000 iterations for the respective matrix instance. As seen in Table 2, UP and HP fail to converge in 26 and 18 test instances, respectively, whereas GP does not fail in any test instance.

In Table 2, the best result for each test instances is shown in bold. As seen in the table, out of 76 instances, the proposed GP method achieves the fastest convergence in 58 instances, whereas HP and UP achieve the fastest convergence in only 8 and 11 instances, respectively. As also seen in Table 2, GP achieves the fastest iterative solution time in 56 instances, whereas HP and UP achieve the fastest solution time in 11 and 9 instances, respectively.

Figure 9 shows the performance profiles [22] of 76 matrix instances which compare multiple methods over a set of test instances. A performance profile is used to

Table 1

Matrix properties (n: number of rows/columns, nnz: number of nonzeros)

Matrix name	n	nnz	Matrix name	n	nnz
rajat26	51,032	247,528	dc3	116,835	766,396
ecl32	51,993	380,415	trans4	116,835	749,800
2D_54019_highK	54,019	486,129	trans5	116,835	749,800
bayer01	57,735	275,094	matrix-new_3	$125,\!329$	893,984
$TSOPF\_RS\_b39\_c30$	60,098	1,079,986	cage12	130,228	2,032,536
venkat01	$62,\!424$	1,717,792	FEM_3D_thermal2	147,900	3,489,300
venkat25	$62,\!424$	1,717,763	para-4	153,226	2,930,882
venkat50	$62,\!424$	1,717,777	para-10	155,924	2,094,873
$laminar\_duct3D$	67,173	3,788,857	para-5	155,924	2,094,873
lhr71c	70,304	1,528,092	para-6	155,924	2,094,873
shyy161	76,480	329,762	para-7	155,924	2,094,873
$circuit_4$	80,209	$307,\!604$	para-8	155,924	2,094,873
epb3	84,617	$463,\!625$	para-9	155,924	2,094,873
poisson3Db	85,623	2,374,949	crashbasis	160,000	1,750,416
rajat20	86,916	604,299	majorbasis	160,000	1,750,416
rajat25	87,190	$606,\!489$	ohne2	181,343	$6,\!869,\!939$
rajat28	87,190	$606,\!489$	hvdc2	189,860	1,339,638
$LeGresley_87936$	87,936	$593,\!276$	shar_te2-b3	200,200	800,800
rajat16	94,294	476,766	stomach	$213,\!360$	3,021,648
ASIC_100ks	99,190	578,890	torso3	$259,\!156$	4,429,042
ASIC_100k	99,340	$940,\!621$	ASIC_320ks	$321,\!671$	1,316,085
$matrix_{-}9$	$103,\!430$	$1,\!205,\!518$	ASIC_320k	321,821	1,931,828
hcircuit	$105,\!676$	$513,\!072$	ML_Laplace	377,002	27,582,698
lung2	109,460	$492,\!564$	RM07R	381,689	37,464,962
rajat23	$110,\!355$	$555,\!441$	language	399,130	1,216,334
Baumann	$112,\!211$	$748,\!331$	CoupCons3D	416,800	$17,\!277,\!420$
barrier2-1	113,076	$2,\!129,\!496$	largebasis	440,020	5,240,084
barrier2-2	113,076	$2,\!129,\!496$	cage13	$445,\!315$	7,479,343
barrier2-3	113,076	$2,\!129,\!496$	rajat30	643,994	$6,\!175,\!244$
barrier2-4	113,076	$2,\!129,\!496$	ASIC_680k	$682,\!862$	2,638,997
barrier2-10	$115,\!625$	$2,\!158,\!759$	atmosmodd	$1,\!270,\!432$	8,814,880
barrier2-11	$115,\!625$	$2,\!158,\!759$	atmosmodj	$1,\!270,\!432$	8,814,880
barrier2-12	115,625	$2,\!158,\!759$	Hamrle3	1,447,360	$5,\!514,\!242$
barrier2-9	115,625	$2,\!158,\!759$	atmosmodl	$1,\!489,\!752$	$10,\!319,\!760$
torso2	115,967	$1,\!033,\!473$	atmosmodm	$1,\!489,\!752$	$10,\!319,\!760$
torso1	$116,\!158$	8,516,500	memchip	2,707,524	13,343,948
dc1	116,835	$766,\!396$	circuit5M_dc	$3,\!523,\!317$	$14,\!865,\!409$
dc2	116,835	766,396	rajat31	4,690,002	20,316,253

compare multiple methods with respect to the best performing method for each test instance and report the fraction of the test instances in which performance is within a factor of that of the best method. For example, in Figure 9a a point (abscissa=2, ordinate=0.40) on the performance curve of a method refers to the fact that the performance of the respective method is no worse than that of the best method by a factor of 2 in approximately 40% of the instances. If a method is closer to the top-left corner, then it achieves a better performance.

In Figures 9a and 9b, we show the performance profiles in terms of the number of CG iterations and parallel CG times, respectively. As seen in Figure 9a, the number of CG iterations required by GP for convergence does not exceed that of the best method by a factor of 2 in approximately 95% of the instances, whereas HP and UP

	# of CG iterations			Parallel CG time to soln.		
Matrix name	UP	HP	GP	UP	HP	GP
rajat26	F	3303	245	F	62.4	8.4
ecl32 2D_54019_highK	$5307 \\ 42$	1253 <b>4</b>	314	246.0	36.8 <b>0.1</b>	10.1
bayer01	$\frac{42}{2408}$	382	9 <b>131</b>	0.9 63.8	8.7	0.2 <b>3.4</b>
TŠOPF_RS_b39_c30	676	262	473	24.9	4.6	8.0
venkat01	54	37	34	1.8	0.9	0.9
venkat25 venkat50	$915 \\ 1609$	$\frac{625}{975}$	599 970	$30.8 \\ 56.2$	$14.3 \\ 23.5$	$\frac{14.4}{23.7}$
laminar_duct3D	466	630	394	29.6	39.0	23.0
lhr71c	F	6164	4166	F	193.3	136.5
shyy161 circuit_4	<b>13</b> F	$\frac{20}{256}$	15 <b>183</b>	<b>0.4</b> F	$0.6 \\ 15.5$	0.5 1 <b>2.3</b>
epb3	2583	3089	2318	87.7	100.9	77.9
poisson3Db	4797	983	715	715.0	51.9	41.0
rajat20	$\frac{629}{1172}$	$\frac{641}{937}$	$\begin{array}{c} 322 \\ 448 \end{array}$	81.5 121.0	$40.9 \\ 62.6$	$\frac{34.6}{48.9}$
rajat25 rajat28	556	369	207	86.3	22.3	21.2
LeGresley_87936	F	7625	3102	F	266.5	122.2
rajat16	6834	1022	180	835.0	68.5	20.0
ASIC_100ks ASIC_100k	F 76	23 324	45 <b>49</b>	F 22.7	1.0 93.5	2.1 <b>13.4</b>
matrix_9	3944	F	9276	272.0	55.5 F	704.0
hcircuit	2061	2477	460	591.0	136.5	32.7
lung2 rajat23	<b>12</b> F	12 7770	13 <b>501</b>	0.9 F	$\frac{0.8}{465.6}$	0.9 <b>33.4</b>
Baumann	732	1551	1340	$47.4^{\Gamma}$	86.5	89.8
barrier2-1	F	F	1219	$\mathbf{F}$	$\mathbf{F}$	145.1
barrier2-2	F	F	1024	F	F	99.8
barrier2-3 barrier2-4	F F	F F	$1013 \\ 1360$	F F	F F	$106.1 \\ 116.0$
barrier2-10	F	F	1206	F	F	135.8
barrier2-11	F	F	1169	F	F	125.7
barrier2-12 barrier2-9	F F	F F	$\frac{1139}{1306}$	F F	F F	$116.1 \\ 136.2$
torso2	16	14	1500	0.7	0.6	0.7
torso1	F	4376	9200	F	322.1	833.7
dc1 dc2	$\frac{629}{478}$	$\frac{2059}{1313}$	83 68	255.0 $170.3$	$745.4 \\ 504.0$	$\begin{array}{c} 32.9 \\ 22.4 \end{array}$
dc3	2172	3329	90	793.0	1220.1	$\frac{22.4}{31.9}$
trans4	292	1416	23	105.9	452.1	5.8
trans5	1006	4533	$\begin{array}{c} 33 \\ 6707 \end{array}$	368.7	1693.1	8.5
matrix-new_3 cage12	F <b>9</b>	$9739 \\ 12$	10	F <b>1.7</b>	$709.7 \\ 3.1$	519.4 2.2
FEM_3D_thermal2	67	54	45	4.9	4.3	3.8
para-4	7675	F	3546	1600.0	F	423.4
para-10 para-5	F F	F F	$5565 \\ 5054$	F F	F F	$588.6 \\ 610.5$
para-6	F	F	5019	F	F	574.1
para-7	$\mathbf{F}$	$\mathbf{F}$	4576	$\mathbf{F}$	F	508.6
para-8 para-9	F F	F F	$\begin{array}{c} 4973 \\ 5667 \end{array}$	F F	F F	$\begin{array}{c} 535.7 \\ 682.0 \end{array}$
crashbasis	68	17	21	10.0	1.1	1.4
majorbasis	48	16	18	6.6	1.0	1.2
ohne2	2623	F 5622	3881	F	2103.1	820.8
hvdc2 shar_te2-b3	F <b>23</b>	27	<b>3042</b> 26	F 9.3	$446.7 \\ 8.9$	$\substack{262.1\\8.8}$
stomach	8	11	9	1.1	1.4	1.3
torso3	22	30	11	5.2	7.0	3.1
ASIC_320ks ASIC_320k	F 114	$\frac{20}{37}$	$\begin{array}{c} 2 \\ 11 \end{array}$	F 56.9	$\frac{4.5}{40.4}$	$\begin{array}{c} 0.6 \\ 8.0 \end{array}$
ML_Laplace	8615	9136	8438	3890.3	4220.8	4215.4
RM07R	F	$\mathbf{F}$	3944	F	F	10200.0
language	974	661	$\frac{453}{107}$	335.0	196.4	159.0
CoupCons3D largebasis	$\frac{277}{1155}$	$\frac{132}{701}$	348	$100.0 \\ 549.1$	57.8 $174.8$	$\begin{array}{c} 48.3 \\ 88.3 \end{array}$
cage13	10	13	12	6.7	14.7	10.6
rajat30	157	200	61	229.0	274.5	86.3
ASIC_680k atmosmodd	$10 \\ 744$	$\frac{19}{2055}$	2 1183	11.3 <b>869.2</b>	$38.2 \\ 2115.2$	<b>3.5</b> 1279.6
atmosmodj	787	$\frac{2035}{2235}$	1253	994.0	2323.2	1293.1
Hamrle3	F	2394	2010	F	2375.8	2012.9
atmosmodl	$\frac{1206}{1164}$	805 607	379	1800.6	1005.3	484.0
atmosmodm memchip	$\frac{1164}{3278}$	$697 \\ 1002$	$\begin{array}{c} 202 \\ 379 \end{array}$	1730.0 $7450.3$	871.4 $1589.9$	$\begin{array}{c} 257.6 \\ 862.3 \end{array}$
circuit5M_dc	173	58	10	512.0	143.6	23.4
rajat31	2840	2767	1500	9590.1	9456.2	5166.6
Number of bests	11	8	58	9	11	56

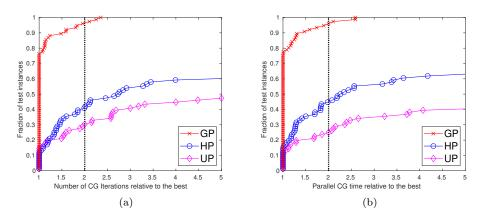


Fig. 9. Performance profiles for (a) convergence rate and (b) parallel CG time.

achieve the same relative performance compared to the best method in approximately 42% and 30% of the instances, respectively. As seen in Figure 9b, the CG time using GP is not slower than that of the best method by a factor of 2 in approximately 95% of instances. Whereas HP and UP achieve the same relative performance compared to the best method in approximately 45% and 23% of the instances, respectively. Figures 9a and 9b show that the CG time is directly proportional to the number of CG iterations as expected.

It is clear that GP mainly aims at improving the convergence rate, whereas HP mainly aims at reducing total communication volume. We made additional measurements in order to discuss this trade off between these two methods. Due to the lack of space, here we only summarize the average results using 32 processors. Although GP incurs 44% more total communication volume than HP per iteration this results in only 6% increase the per-iteration execution time. Here, the per-iteration execution time for a given instance shows the overall parallelization efficiency attained by the respective partitioning method irregardless of its convergence performance. This experimental finding can be attributed to several other factors affecting the communication overhead in addition to the total communication volume as well as the fact that per-iteration execution time is dominated by the computational cost of local solution of the linear systems via a direct solver in block Cimmino. On average, although GP incurs only 6% more per-iteration time than HP, GP requires 59% smaller number of iterations for convergence than HP. This explains the significant overall performance improvement achieved by GP against HP.

3.5. Preprocessing Overhead and Amortization. In this subsection, we analyze the relative preprocessing overhead of the three methods UP, HP and GP in order to find out whether the intelligent partitioning methods HP and GP are amortized. For all of the three block-row partitioning methods, the preprocessing overhead includes matrix scaling, block-row partitioning, creating the submatrices corresponding to these block rows and distributing these submatrices among processors. Recall that the partitioning for UP is straightforward and hence it incurs only negligible additional cost to the preprocessing overhead. On the other hand, intelligent partitioning algorithms utilized in HP and GP incur considerable amount of cost to the overall preprocessing overhead. Furthermore, for GP, construction of row inner-product graph also incurs significant amount of cost.

In Table 3, we display total preprocessing time and total execution time for all

three methods for each one of the 76 test instances. In the table, total execution time is the sum of the total preprocessing and the total solution time. Here the total solution time includes parallel factorization and parallel CG solution times. Note that the factorization in block Cimmino algorithm in ABCD Solver is performed by parallel sparse direct solver MUMPS [3]. The factorization, which needs to be performed only once, involves symbolic and numerical factorizations of the coefficient matrices of the augmented systems that arise in the block Cimmino algorithm. Note that this factorization process is embarrassingly parallel since the factorization of the coefficient matrices of the augmented systems are done independently. Recall that MUMPS is also used during the iterative solution stage, where at each iteration a linear system is solved using the factors of the augmented systems that were computed during the factorization stage.

As seen in Table 3, in terms of the preprocessing time, UP is the clear winner in all of the 76 instances as expected, whereas GP incurs much less preprocessing time than HP in all except 7 instances. As also seen in Table 3, comparing all three methods, GP achieves the smallest total execution time in 57 instances, whereas UP and HP respectively achieve the smallest total execution time in only 15 and 4 instances.

In the relative comparison of GP and UP, GP incurs only 209% more preprocessing time than UP, on average, which leads GP to achieve less total execution time than UP in 61 out of 76 instances. In other words, compared to UP, the sequential implementation of GP amortizes its preprocessing cost for those 61 instances by reducing the number of CG iterations sufficiently. That is, GP amortizes its preprocessing cost for the solution of those 61 instances even if we solve only one linear system with a single right-hand side vector. Note that in many applications in which sparse linear systems arise, the solution of consecutive linear systems are required where the coefficient matrix remains the same but the right-hand side vectors change. In such applications, the amortization performance of the proposed GP method will further improve. For example, the amortization performance of GP will improve from 61 to 64 instances for solving only two consecutive linear systems.

In Figures 10a and 10b, we show the performance profiles in terms of the preprocessing time and the total execution time, respectively. As seen in Figure 10a, the preprocessing overhead incurred by GP remains no worse than that of the best method UP by a factor of 4 in approximately 77% of instances. As seen in Figure 10b, the total execution time attained by GP does not exceed that of the best method by a factor of 2 in 96% of the instances. On the other hand, HP and UP achieves the same relative performance compared to the best method only in approximately 44% and 33% of the instances, respectively.

4. Conclusion and future work. In this paper, we proposed a novel partitioning method in order to improve the CG accelerated block Cimmino algorithm. The proposed partitioning method takes the numerical orthogonality between block rows of the coefficient matrix into account. The experiments on a large set of real world systems show that the proposed method improves the convergence rate of the CG accelerated block Cimmino compared to the state-of-the-art hypergraph partitioning method. Moreover, it requires not only less preprocessing time and fewer number of CG iterations, but also much less total execution time than the hypergraph partitioning method.

As a future work, we consider two issues: further reducing the number of iterations through preconditioning and reducing the preprocessing overhead through parallelization.

 $\label{table 3} \mbox{ Table 3 }$  Preprocessing time and total execution time (including preprocessing) in seconds

	Total an	Total execution time				
Matrix name		cessing tin				
:-+96	UP 0.12	0.53	GP 0.52	UP F	63.7	9.3
rajat26 ecl32	0.12	0.98	0.52 $0.54$	246.7	39.3	11.8
2D_54019_highK	0.22	0.69	0.50	1.5	1.4	1.3
bayer01	0.14	0.41	0.39	64.4	9.7	4.0
TSOPF_RS_b39_c30 venkat01	$0.47 \\ 0.75$	$0.93 \\ 2.02$	$0.87 \\ 1.44$	26.1 3.0	<b>6.2</b> 3.4	9.4 <b>2.8</b>
venkat25	0.67	2.05	1.55	32.0	16.9	16.7
venkat50	0.76	2.07	1.46	57.3	26.0	25.8
laminar_duct3D lhr71c	$\frac{1.30}{0.60}$	$\frac{5.89}{1.82}$	$\frac{4.63}{1.68}$	34.3 F	53.8 $197.0$	$33.8 \\ 140.3$
shyy161	0.16	0.50	0.32	1.2	1.7	1.5
circuit_4	0.16	0.79	1.13	F	16.6	13.1
epb3 poisson3Db	$0.21 \\ 1.10$	$0.70 \\ 6.02$	$0.44 \\ 5.08$	88.3 $723.0$	$102.1 \\ 60.2$	$\begin{array}{c} 78.7 \\ 48.6 \end{array}$
rajat20	0.31	2.05	2.05	83.0	44.1	37.8
rajat25	0.28	2.10	2.01	122.1	66.5	49.9
rajat28	0.30	2.02	2.06	87.9	25.8	$24.4 \\ 123.5$
LeGresley_87936 rajat16	$0.35 \\ 0.24$	$0.88 \\ 1.97$	$0.64 \\ 1.82$	F 836.5	$294.7 \\ 71.8$	$\begin{array}{c} 123.5 \\ 22.9 \end{array}$
ASIC_100ks	0.37	1.50	1.32	F	3.1	4.1
ASIC_100k	0.51	2.24	1.62	27.7	99.5	18.2
matrix_9 hcircuit	$0.57 \\ 0.27$	$\frac{2.19}{0.73}$	$\frac{1.81}{0.81}$	<b>275.0</b> 593.4	F 137.8	753.9 <b>34.2</b>
lung2	0.24	0.73	0.46	1.6	1.8	1.9
rajat23	0.31	1.12	1.77	F	467.9	37.9
Baumann barrier2-1	$0.39 \\ 1.10$	$\frac{1.39}{4.40}$	$0.81 \\ 3.58$	<b>49.4</b> F	89.5 F	92.5 <b>150.2</b>
barrier2-2	1.10	4.40	3.56	F	F	109.0
barrier2-3	1.10	4.42	3.45	F	$\underline{\mathbf{F}}$	121.0
barrier2-4 barrier2-10	$\frac{1.10}{1.20}$	$4.35 \\ 4.42$	$\frac{3.58}{3.61}$	F F	F F	$125.8 \\ 147.2$
barrier2-10	$\frac{1.20}{1.20}$	$\frac{4.42}{4.40}$	$\frac{3.61}{3.66}$	F	F	136.3
barrier2-12	1.10	4.47	3.61	F	F	128.0
barrier2-9	1.10	4.32	3.54	F	F	145.7
torso2 torso1	$0.46 \\ 3.10$	$\frac{1.17}{35.19}$	$0.86 \\ 7.59$	1.8 F	2.6 <b>421.5</b>	$\frac{2.4}{983.1}$
dc1	0.37	1.82	1.49	287.7	752.9	51.3
dc2	0.35	1.77	1.44	204.0	514.1	30.3
dc3 $trans4$	$0.37 \\ 0.39$	$\frac{1.80}{2.01}$	$\frac{1.51}{1.54}$	828.1 129.5	$1233.9 \\ 462.0$	$\begin{array}{c} 48.5 \\ 9.9 \end{array}$
trans5	0.40	2.05	1.42	377.3	1705.9	12.4
matrix-new_3	0.42	1.90	1.37	F	715.0	524.1
cage12 FEM_3D_thermal2	$0.97 \\ 1.40$	$\frac{5.47}{4.90}$	$\frac{3.99}{3.75}$	$23.9 \\ 8.3$	$64.2 \\ 11.6$	$33.6 \\ 10.3$
para-4	1.40	6.62	4.99	1605.4	F	478.3
para-10	1.00	4.45	3.07	F	$\mathbf{F}$	673.6
para-5	0.91	4.82	3.20	F F	F F	619.7
para-6 para-7	$\frac{1.10}{1.00}$	$\frac{4.57}{4.62}$	$\frac{3.13}{3.20}$	F	r F	$610.2 \\ 552.0$
para-8	1.10	4.57	3.07	F	F	608.8
para-9	1.00	4.72	3.23	F	F	691.2
crashbasis majorbasis	$0.84 \\ 0.72$	$\frac{2.50}{2.40}$	$\frac{2.01}{2.11}$	13.2 9.6	$5.2 \\ 5.1$	$\begin{array}{c} 5.1 \\ 5.0 \end{array}$
ohne2	2.40	12.24	9.27	F	2128.6	843.9
hvdc2	0.79	1.82	1.34	F	449.4	264.2
shar_te2-b3 stomach	$0.16 \\ 1.20$	$\frac{2.97}{5.12}$	$\frac{3.10}{3.21}$	$24.2 \\ 5.1$	$35.2 \\ 9.5$	$35.8 \\ 7.8$
torso3	1.90	9.27	4.90	14.1	25.5	17.4
$ASIC_320ks$	1.10	3.02	3.02	F	8.7	5.2
ASIC_320k ML_Laplace	$\frac{1.30}{9.30}$	$12.45 \\ 58.70$	$\frac{5.34}{29.05}$	61.9 <b>3913.4</b>	64.9 $4269.0$	<b>20.4</b> 4288.5
RM07R	14.00	110.00	69.14	5915.4 F	4209.0 F	10727.5
language	1.20	4.50	4.32	338.5	204.8	160.3
CoupCons3D	6.40	32.72	17.66	109.5 553.1	103.0	84.5
largebasis cage13	$\frac{2.20}{4.20}$	$\frac{6.37}{30.25}$	$\frac{4.61}{17.10}$	78.6	$182.9 \\ 301.1$	98.8 217.3
rajat30	2.90	19.71	14.99	326.9	350.0	127.5
ASIC_680k	2.60	16.21	7.79	19.3	228.2	23.8
atmosmodd atmosmodj	$\frac{5.60}{6.80}$	$\frac{36.38}{36.17}$	$11.97 \\ 12.29$	$881.9 \\ 1006.7$	$2165.8 \\ 2372.9$	$1464.6 \\ 1535.1$
Hamrle3	4.70	20.00	9.92	F	2406.8	2469.9
atmosmodl	7.20	45.18	14.71	1815.8	1067.0	585.5
atmosmodm memchip	$8.00 \\ 10.00$	$45.68 \\ 43.12$	$\frac{14.07}{20.15}$	1747.3 $7476.3$	934.9 $1640.0$	$333.2 \\ 893.4$
circuit5M_dc	16.00	58.06	25.95	540.3	209.7	64.5
rajat31	25.00	74.36	37.53	9634.0	9539.1	5220.2
Geometric means				N <b>15</b>	umber of b $4$	
0.9 4.2 2.9				19	4	57

HP

UP

(b)

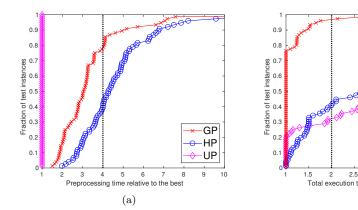


Fig. 10. Performance profiles for (a) preprocessing time and (b) total execution time for GP, HP and UP methods.

Even though the H matrix is not available explicitly, it could be still possible to obtain a preconditioner, further reducing the required number of CG iterations. One viable option could be using sparse approximate inverse type preconditioner where the coefficient matrix does not need to be available explicitly. This approach could be viable especially when consecutive linear systems are needed to be solved with the same coefficient matrix.

The proposed method involves two computational stages, namely constructing row inner-product graph via computing SpGEMM operation and partitioning this graph. For parallelizing the first stage, parallel SpGEMM [1, 2, 10] operation could be used to construct local subgraphs on each processor. For parallelizing the second stage, a parallel graph partitioning tool ParMETIS [37] could be used. In each processor, the local subgraphs generated in parallel in the first stage could be used as input for ParMETIS.

Appendix A. Graph and Graph Partitioning. An undirected graph  $\mathcal{G} = (\mathcal{V}, \mathcal{E})$  consists of a set of vertices  $\mathcal{V}$  and a set of edges  $\mathcal{E}$ . Each edge  $(v_i, v_j) \in \mathcal{E}$  connects a pair of distinct vertices  $v_i$  and  $v_j$ . Each vertex  $v_i \in \mathcal{V}$  can be assigned a weight shown as  $w(v_i)$  and each edge  $(v_i, v_j) \in \mathcal{E}$  can be assigned a cost shown as  $cost(v_i, v_j)$ .

 $\Pi = \{\mathcal{V}_1, \mathcal{V}_2, \dots, \mathcal{V}_K\}$  is defined as a K-way vertex partition of  $\mathcal{G}$  if parts are mutually disjoint and exhaustive. An edge  $(v_i, v_j)$  is said to be cut if the vertices  $v_i$  and  $v_j$  belong to different vertex parts and uncut otherwise. The set of cut edges of a partition  $\Pi$  is denoted as  $\mathcal{E}_{\text{cut}}$ . In a given partition  $\Pi$  of  $\mathcal{G}$ , the weight  $W_k$  of a part  $\mathcal{V}_k$  is defined as the sum of the weights of the vertices in  $\mathcal{V}_k$ , i.e.,

(A.1) 
$$W_k \triangleq \sum_{v_i \in \mathcal{V}_k} w(v_i).$$

In the graph partitioning problem, the partitioning constraint is to maintain a given balance condition on the part weights, i.e.,

(A.2) 
$$W_k \leq W_{avg}(1+\epsilon) \text{ for } k=1,2...,K, \text{ where } W_{avg} = \sum_{v_i \in \mathcal{V}} w(v_i)/K.$$

Here  $\epsilon$  is the predefined maximum imbalance ratio. The partitioning objective is to

minimize the cutsize defined as the sum of the costs of the cut edges, i.e.,

(A.3) 
$$\operatorname{cutsize}(\Pi) \triangleq \sum_{(v_i, v_j) \in \mathcal{E}_{cut}} \operatorname{cost}(v_i, v_j).$$

**Acknowledgments.** This work was done when the first author was at Bilkent University, Ankara, Turkey and was revised when the first author was at IRIT-CNRS, Toulouse, France.

#### REFERENCES

- K. AKBUDAK AND C. AYKANAT, Simultaneous input and output matrix partitioning for outerproduct-parallel sparse matrix-matrix multiplication, SIAM Journal on Scientific Computing, 36 (2014), pp. C568-C590.
- K. Akbudak and C. Aykanat, Exploiting locality in sparse matrix-matrix multiplication on many-core architectures, IEEE Transactions on Parallel and Distributed Systems, (2017).
- [3] P. R. AMESTOY, I. DUFF, J. KOSTER, AND J.-Y. L'EXCELLENT, A fully asynchronous multifrontal solver using distributed dynamic scheduling, SIAM Journal on Matrix Analysis and Applications, 23 (2001), pp. 15–41.
- [4] P. R. AMESTOY, I. DUFF, D. RUIZ, AND B. UÇAR, A parallel matrix scaling algorithm, in International Conference on High Performance Computing for Computational Science, Springer, 2008, pp. 301–313.
- [5] M. ARIOLI, A. DRUMMOND, I. DUFF, AND D. RUIZ, Parallel block iterative solvers for heterogeneous computing environments, in Algorithms and Parallel VLSI Architectures III, Elsevier, 1995, pp. 97–108.
- [6] M. ARIOLI, I. DUFF, AND P. P. DE RIJK, On the augmented system approach to sparse leastsquares problems, Numerische Mathematik, 55 (1989), pp. 667–684.
- [7] M. ARIOLI, I. DUFF, J. NOAILLES, AND D. RUIZ, A block projection method for sparse matrices, SIAM Journal on Scientific and Statistical Computing, 13 (1992), pp. 47–70.
- [8] M. ARIOLI, I. DUFF, AND D. RUIZ, Stopping criteria for iterative solvers, SIAM Journal on Matrix Analysis and Applications, 13 (1992), pp. 138-144.
- [9] M. ARIOLI, I. DUFF, D. RUIZ, AND M. SADKANE, Block lanczos techniques for accelerating the block cimmino method, SIAM Journal on Scientific Computing, 16 (1995), pp. 1478–1511.
- [10] A. AZAD, G. BALLARD, A. BULUC, J. DEMMEL, L. GRIGORI, O. SCHWARTZ, S. TOLEDO, AND S. WILLIAMS, Exploiting multiple levels of parallelism in sparse matrix-matrix multiplication, SIAM Journal on Scientific Computing, 38 (2016), pp. C624–C651.
- [11] Å. BJÖRCK AND G. H. GOLUB, Numerical methods for computing angles between linear subspaces, Mathematics of computation, 27 (1973), pp. 579–594.
- [12] E. S. BOLUKBASI AND M. MANGUOGLU, A multithreaded recursive and nonrecursive parallel sparse direct solver, in Advances in Computational Fluid-Structure Interaction and Flow Simulation, Springer International Publishing, 2016, pp. 283–292.
- [13] R. B. Bramley, Row projection methods for linear systems, PhD thesis, University of Illinois at Urbana-Champaign, 1989.
- [14] R. B. BRAMLEY AND A. SAMEH, Row projection methods for large nonsymmetric linear systems, SIAM Journal on Scientific and Statistical Computing, 13 (1992), pp. 168–193.
- [15] U. V. CATALYUREK AND C. AYKANAT, Hypergraph-partitioning-based decomposition for parallel sparse-matrix vector multiplication, IEEE Transactions on parallel and distributed systems, 10 (1999), pp. 673–693.
- [16] U. V. CATALYUREK AND C. AYKANAT, Patch: A multilevel hypergraph partitioning tool, Tech. Rep. BU-CE-9915, (1999).
- [17] Y. Censor, Parallel application of block-iterative methods in medical imaging and radiation therapy, Mathematical Programming, 42 (1988), pp. 307–325.
- [18] G. CIMMINO AND C. N. DELLE RICERCHE, Calcolo approssimato per le soluzioni dei sistemi di equazioni lineari, Istituto per le applicazioni del calcolo, 1938.
- [19] E. CUTHILL AND J. MCKEE, Reducing the bandwidth of sparse symmetric matrices, in Proceedings of the 1969 24th national conference, ACM, 1969, pp. 157–172.
- [20] T. A. DAVIS AND Y. Hu, The university of florida sparse matrix collection, ACM Trans. Math. Softw., 38 (2011), pp. 1:1-1:25.
- [21] J. W. Demmel and N. J. Higham, Improved error bounds for underdetermined system solvers, SIAM Journal on Matrix Analysis and Applications, 14 (1993), pp. 1–14.

- [22] E. D. DOLAN AND J. J. MORÉ, Benchmarking optimization software with performance profiles, Mathematical programming, 91 (2002), pp. 201–213.
- [23] L. DRUMMOND, I. DUFF, R. GUIVARCH, D. RUIZ, AND M. ZENADI, Partitioning strategies for the block cimmino algorithm, Journal of Engineering Mathematics, 93 (2015), pp. 21–39.
- [24] I. DUFF, R. GUIVARCH, D. RUIZ, AND M. ZENADI, The augmented block cimmino distributed method, SIAM Journal on Scientific Computing, 37 (2015), pp. A1248-A1269.
- [25] T. Elfving, Block-iterative methods for consistent and inconsistent linear equations, Numerische Mathematik, 35 (1980), pp. 1–12.
- [26] T. ELFVING AND T. NIKAZAD, Properties of a class of block-iterative methods, Inverse Problems, 25 (2009), p. 115011.
- [27] M. GALGON, L. KRAEMER, J. THIES, A. BASERMANN, AND B. LANG, On the parallel iterative solution of linear systems arising in the feast algorithm for computing inner eigenvalues, Parallel Computing, 49 (2015), pp. 153–163.
- [28] S. A. Gershgorin, Uber die abgrenzung der eigenwerte einer matrix, Bulletin de l'Académie des Sciences de l'URSS. Classe des sciences mathématiques et na, (1931), pp. 749–754.
- [29] G. GOLUB AND W. KAHAN, Calculating the singular values and pseudo-inverse of a matrix, Journal of the Society for Industrial and Applied Mathematics, Series B: Numerical Analysis, 2 (1965), pp. 205–224.
- [30] G. H. GOLUB AND M. A. SAUNDERS, Linear least squares and quadratic programming, tech. report, Stanford University, Stanford, CA, USA, 1969.
- [31] G. H. GOLUB AND C. F. VAN LOAN, Matrix computations, John Hopkins University Press, 1983, p. 530.
- [32] D. GORDON AND R. GORDON, Component-averaged row projections: A robust, block-parallel scheme for sparse linear systems, SIAM Journal on Scientific Computing, 27 (2005), pp. 1092–1117.
- [33] F. G. Gustavson, Two fast algorithms for sparse matrices: Multiplication and permuted transposition, ACM Transactions on Mathematical Software (TOMS), 4 (1978), pp. 250–269.
- [34] A. Jennings, Influence of the eigenvalue spectrum on the convergence rate of the conjugate gradient method, IMA Journal of Applied Mathematics, 20 (1977), pp. 61–72.
- [35] S. Kaczmarz, Angenäherte auflösung von systemen linearer gleichungen, Bulletin International de lAcademie Polonaise des Sciences et des Lettres, 35 (1937), pp. 355–357.
- [36] C. Kamath and A. Sameh, A projection method for solving nonsymmetric linear systems on multiprocessors, Parallel Computing, 9 (1989), pp. 291–312.
- [37] G. KARYPIS AND V. KUMAR, A parallel algorithm for multilevel graph partitioning and sparse matrix ordering, Journal of Parallel and Distributed Computing, 48 (1998), pp. 71–95.
- [38] G. KARYPIS AND V. KUMAR, Metis: Unstructured Graph Partitioning and Sparse Matrix Ordering System, Version 5.1. http://www.cs.umn.edu/~metis, 2013.
- [39] N. LI AND Y. SAAD, Miqr: A multilevel incomplete qr preconditioner for large sparse least-squares problems, SIAM journal on matrix analysis and applications, 28 (2006), pp. 524–550.
- [40] X. S. Li, An overview of superlu: Algorithms, implementation, and user interface, ACM Transactions on Mathematical Software (TOMS), 31 (2005), pp. 302–325.
- [41] MATLAB, version 8.6.0 (R2015b), The MathWorks Inc., Natick, Massachusetts, 2015.
- [42] D. P. O'LEARY, The block conjugate gradient algorithm and related methods, Linear algebra and its applications, 29 (1980), pp. 293–322.
- [43] D. Ruiz, Solution of large sparse unsymmetric linear systems with a block iterative method in a multiprocessor environment, CERFACS TH/PA/9, 6 (1992).
- [44] O. SCHENK AND K. GÄRTNER, Solving unsymmetric sparse systems of linear equations with pardiso, Future Generation Computer Systems, 20 (2004), pp. 475–487.
- [45] F. S. TORUN, M. MANGUOGLU, AND C. AYKANAT, Parallel minimum norm solution of sparse block diagonal column overlapped underdetermined systems, ACM Transactions on Mathematical Software (TOMS), 43 (2017), p. 31.
- [46] A. VAN DER SLUIS AND H. A. VAN DER VORST, The rate of convergence of conjugate gradients, Numerische Mathematik, 48 (1986), pp. 543–560.
- [47] M. ZENADI, Méthodes hybrides pour la résolution de grands systèmes linéaires creux sur calculateurs parallèles, PhD thesis, École Doctorale Mathématiques, Informatique et Télécommunications (Toulouse); 142547247, 2013.
- [48] M. ZENADI, D. RUIZ, AND R. GUIVARCH, The augmented block cimmino distributed solver. http://abcd.enseeiht.fr/, 2015. ABCD Solver v1.0-beta.