IMPACT OF MASSIVE NEUTRINOS AND DARK RADIATION ON THE HIGH-REDSHIFT COSMIC WEB: I. LYMAN- α FOREST OBSERVABLES

Graziano Rossi

Department of Physics and Astronomy, Sejong University, Seoul, 143-747, Korea; graziano@sejong.ac.kr Draft version December 4, 2017

ABSTRACT

With upcoming high-quality data from surveys such as the Extended Barvon Oscillation Spectroscopic Survey or the Dark Energy Spectroscopic Instrument, improving the theoretical modeling and gaining a deeper understanding of the effects of neutrinos and dark radiation on structure formation at small scales are necessary, to obtain robust constraints free from systematic biases. Using a novel suite of hydrodynamical simulations that incorporate dark matter, baryons, massive neutrinos, and dark radiation, we present a detailed study of their impact on Lyman- α (Ly α) forest observables. In particular, we accurately measure the tomographic evolution of the shape and amplitude of the small-scale matter and flux power spectra and search for unique signatures along with preferred scales where a neutrino mass detection may be feasible. We then investigate the thermal state of the intergalactic medium (IGM) through the temperature-density relation. Our findings suggest that at $k \sim 5h \text{Mpc}^{-1}$ the suppression on the matter power spectrum induced by $\sum m_{\nu} = 0.1$ eV neutrinos can reach ~ 4% at $z \sim 3$ when compared to a massless neutrino cosmology, and ~ 10% if a massless sterile neutrino is included; surprisingly, we also find good agreement (~ 2%) with some analytic predictions. For the 1D flux power spectrum $P_{\mathcal{F}}^{1D}$, the highest response to free-streaming effects is achieved at $k \sim 0.005 \text{ [km/s]}^{-1}$ when $\sum m_{\nu} = 0.1 \text{ eV}$; this k-limit falls in the Ly α forest regime, making the small-scale P_F^{1D} an excellent probe for detecting neutrino and dark radiation imprints. Our results indicate that the IGM at $z \sim 3$ provides the best sensitivity to active and sterile neutrinos. Subject headings: cosmology: large-scale structure of universe, theory – methods: numerical, statistical – neutrinos – astroparticle physics

1. INTRODUCTION

The recent confirmation through oscillation experiments that neutrinos are massive particles (Nobel Prize in Physics 2015) has triggered an intense and renewed activity in neutrino science: pursuing the physics associated with neutrino mass is currently considered one of the five major science drivers, as highlighted in the report of the 2014 USA Particle Physics Project Prioritization Panel (P5; see also Abazajian et al. 2015a,b). Massive neutrinos are a neat indication of physics beyond the standard model, and of the possible existence of new energy scales. Hence, the minimal six-parameter ACDM concordance cosmological scenario dominated by cold dark matter (CDM) and a dark energy (DE) component in the form of a cosmological constant Λ , as constrained by the latest Planck satellite data and Sloan Digital Sky Survey (SDSS) observations (Alam et al. 2017: Ata et al. 2017), needs to be extended accordingly. Besides explaining a number of cosmological challenges. massive neutrinos can also shed light on several unconfirmed experimental anomalies (see, e.g., Forero et al. 2014, Gonzalez-Garcia et al. 2014, Drewes & Garbrecht 2017, and Forastieri et al. 2017 for recent developments). In particular, right-handed massive neutrinos can generate the observed baryon asymmetry of the universe via leptogenesis (i.e., T2K or DUNE experiments; Abe et al. 2011, DUNE Collaboration et al. 2015) and represent a natural dark matter (DM) candidate, although they could not make up for all the DM energy density (Davis

Corresponding Author: Graziano Rossi (graziano@sejong.ac.kr)

et al. 1985; Dodelson & Widrow 1994; Shi & Fuller 1999; Boyarsky et al. 2009; Canetti et al. 2013a,b; Adhikari et al. 2017). Determining the absolute neutrino mass scale, hierarchy, and number of effective neutrino species, as well as the intriguing possibility of additional sterile neutrino components or more exotic extra radiation degrees of freedom or 'hidden' neutrino interactions, is thus a central goal in modern cosmology – at the interface between astrophysics and particle physics.

Flavor oscillations provide no information on the absolute neutrino mass scale (see for example Mangano et al. 2005, 2007), but only a measurement of the differences of squared neutrino masses $\Delta m_{12}^2 = m_2^2 - m_1^2$ and $\Delta m_{31}^2 = m_3^2 - m_1^2$, the relevant ones for solar and atmospheric neutrinos, respectively – as well as constraints on the leptonic mixing angles and phases. Hence, oscillation experiments are insensitive to individual neutrino masses, since the knowledge of $\Delta m_{21}^2 > 0$ and $|\Delta m_{31}^2|$ leads to the possibility of either normal hierarchy (NH) or inverted hierarchy (IH), with $\Delta_{21}^2 \simeq +7.5 \times 10^{-5} \text{ eV}^2$ and $\Delta m_{32}^2 \simeq \pm 2.5 \times 10^{-3} \text{ eV}^2$, leaving one neutrino mass always unconstrained. In the NH configuration, the minimal sum of neutrino masses is $\sum m_{\nu} = 0.057$ eV, while in the IH configuration the minimal summed mass is $\sum m_{\nu} = 0.097$ eV. In principle, current or planned neutrino β decay (i.e., KATRIN, Mainz Neutrino Mass Experiment, Troitsk; KATRIN Collaboration 2001; Kraus et al. 2005, Aseev et al. 2011), – sensitive to the electron neutrino mass – or neutrinoless double β decay experiments (i.e., Cuoricino, KamLAND, AMoRE, GERDA, Cuore: Andreotti et al. 2011, Gando et al. 2011, Bhang

et al. 2012, Ackermann et al. 2013, CUORE Collaboration et al. 2014), sensitive to the effective Majorana mass, may be able to eventually elucidate these key scientific issues. To this end, cosmology offers crucial complementary information with respect to particle physics measurements, being sensitive (at least to first order) to the total neutrino mass $\sum m_{\nu}$, the number of effective neutrino species $N_{\rm eff}$, and ultimately their mass hierarchy ordering.

Cosmological neutrinos can be studied with a variety of tracers and techniques, spanning a wide range of scales. An extensive literature is available on this subject: for reviews see Lesgourgues & Pastor (2006) and Lesgourgues et. al (2013), and references therein. Traditionally, the standard route for characterizing neutrino properties is the cosmic microwave background (CMB), especially by exploiting the early integrated Sachs–Wolfe (ISW) effect in polarization maps and via CMB gravitational lensing (see, e.g., Hinshaw et al. 2013; Battye et al. 2015; Planck Collaboration et al. 2016a, 2016b, 2016c; Archidiacono et al. 2017). Several other baryonic tracers of the largescale structure (LSS) are sensitive to neutrino effects, in particular galaxy clusters via the Sunyaev-Zel'dovich (SZ) effect, cosmic shear through weak lensing, the 3D matter power spectrum from galaxy surveys, and the Lyman- α (Ly α) forest – a collection of absorption features in the spectra of distant guasars blueward of the $Lv\alpha$ emission line. The latter probe, along with its major observables (i.e., matter and flux power spectra; see in particular Croft et al. 1998, 2002, 2016; Mandelbaum et al. 2003; McDonald et al. 2005, 2006; Seljak et al. 2005, 2006; Busca et al. 2013; Slosar et al. 2013; Arinyo-i-Prats et al. 2015; Lee et al. 2015; Iršič et al. 2017a,b; Walther et al. 2017), is the primary focus of the present work.

As a unique tracer of the high-redshift universe complementary to lower-z probes, the $Ly\alpha$ forest has recently gained considerable statistical power thanks to high-quality data from the SDSS (York et al. 2000; Dawson et al. 2013, 2016; Blanton et al. 2017). The latest SDSS Data Release 12 (DR12) 3D correlation measurements of the baryon acoustic oscillation (BAO) feature at z = 2.3 in the Ly α flux fluctuations by Bautista et al. (2017) have also provided a better understanding of several systematics, including astrophysical contaminants and imperfections in the instrument and data reduction that could potentially distort $Ly\alpha$ -derived results. Future data from the Stage IV ground-based Dark Energy Spectroscopic Instrument (DESI; Levi et al. 2013) are expected to significantly enhance the statistical power of the Ly α forest, and in particular increase the Dark Energy Task Force figure of merit (DETF FoM) for BAO science over Stage-III galaxy BAO combined measurements by at least 20% (DESI Collaboration et al. 2016a, 2016b).

The Ly α forest is highly sensitive to neutrino masses and additional dark radiation components such as sterile neutrinos (i.e., when N_{eff} departs from its canonical value), via significant attenuation effects on the matter and flux power spectra at small scales (Seljak et al. 2005; Brandbyge et al. 2008; Saito et al. 2008; Viel et al. 2010; Rossi et al. 2014, 2015; Rossi 2015). In Section 3, we briefly revisit those effects at the linear level, while for the rest of the paper (Sections 4–6) we concentrate on fully nonlinear scales – but often express our results in terms of departures from linear theory predictions. Noticeably, models where $N_{\rm eff} \neq 3.046$ remain still relatively poorly explored, and in recent work (Rossi et al. 2015) we used some analytical approximations to investigate such noncanonical scenarios. If sterile neutrinos are present in the primordial plasma during or after big bang nucleosynthesis (BBN), they affect N_{eff} in the primordial plasma, which is constrained at the epoch of photon decoupling via CMB and BBN observations on the abundance of light elements; if sterile neutrinos come into thermal equilibrium while being relativistic, they directly contribute to $N_{\rm eff}$ – while to avoid effects on $N_{\rm eff}$, they must have decayed before BBN (see Cyburt 2004; Mangano & Serpico 2011; Cooke et al. 2014; Cyburt et al. 2015; Nollett & Steigman 2015). More generally, extra radiation shifts the redshift of matter-radiation equality and changes the expansion rate during the CMB epoch; hence, a clear detection of any discrepancy from $N_{\rm eff} = 3.046$ would represent a major result – pointing to either sterile neutrinos, decaying particles, nonstandard thermal history, or even more sophisticated dark energy properties. Here we deepen our previous study on nonstandard $N_{\rm eff}$ models by carrying out, for the first time, full hydrodynamical simulations with massive neutrinos combined with dark radiation in the form of sterile neutrinos; we then quantify in detail the impact of extra dark components on the matter and $Lv\alpha$ flux power spectra as a function of scale and redshift, without copying with any simplifying assumptions, thus opening the door to obtaining reliable $N_{\rm eff}$ constraints via high-z LSS probes, as well as more robust upper bounds on $\sum m_{\nu}$. We also briefly investigate how the thermal state of the intergalactic medium (IGM) is modified in the presence of massive neutrinos and noncanonical N_{eff} values (i.e., through the temperature-density relation), and search for unique signatures of massive neutrinos at small scales.

To this end, accurate high-resolution hydrodynamical simulations are necessary for interpreting Ly α forest data and for controlling systematics that can spoil constraints on $\sum m_{\nu}$ and N_{eff} (e.g., baryonic effects can mimic small neutrino masses), although the inclusion of massive neutrinos and extra dark radiation in such simulations is a nontrivial subject, as pointed out in our previous works (Rossi et al. 2014, 2015). Specifically for this study, we develop a novel suite of state-of-the-art high-resolution hydrodynamical simulations that include massive neutrinos and dark radiation (as detailed in Section 2), by adopting a particle-based implementation where neutrinos are treated with smoothed particle hydrodynamics (SPH) techniques as an additional component on top of gas and dark matter; for alternative implementations, see Brandbyge & Hannestad (2010), Ali-Hamoud & Bird (2013), Upadhye et al. (2016), Banerjee & Dalal (2016), Emberson et al (2016), Mummery et al. (2017). In previous works, we have proven our simulations to be very successful in constraining neutrino masses and $N_{\rm eff}$. Building on those studies, we improve our methodology at several levels (see again Section 2 for details), in order to resolve more accurately small-scale nonlinear physics and reproduce all the main aspects of the $Ly\alpha$ forest at the quality level of the SDSS-IV Extended Baryon Oscillation Spectroscopic Survey (eBOSS; Dawson et al. 2016, Blanton et al. 2017) or future deep Ly α surveys (i.e., DESI) with high fidelity; this is especially crucial for characterizing the growth of structures at high redshift, via the small-scale matter and flux power spectra.

The remarkable potential of the $Ly\alpha$ forest is in fact the ability to reach small scales, still inaccessible to other probes owing to uncertainty on nonlinear structure formation (especially in the presence of massive neutrinos and dark radiation). This represents a crucial aspect, in view of future large-volume LSS surveys. In particular, all the conclusions regarding the concordance ACDM model are drawn from large-scale observations, despite targeted small-scale CMB experiments such as the Atacama Cosmology Telescope (ACT; Sievers et al. 2013, Louis et al. 2017) or the South Pole Telescope (SPT; Hou et al. 2014; de Haan et al. 2016). Improving the understanding of the processes governing small-scale nonlinear clustering is thus a necessary task for interpreting upcoming high-quality data and will allow one to break degeneracies and contribute to tightening $\sum m_{\nu}$ and $N_{\rm eff}$ constraints derived from LSS probes. In addition, well-known discrepancies between purely CDM scenarios as described in N-body simulations and observations at small scales (such as the missing satellite problem, the cusp-core problem, and the dwarf satellite abundance) may be alleviated or perhaps even resolved if the combined effects of baryonic physics and of massive/sterile neutrinos are properly taken into account. The present study is an effort in this direction, functional to sharpen the understanding of the impact of neutrinos and dark radiation on high-redshift cosmic structures at small scales, particularly relevant for small neutrino masses approaching the normal mass hierarchy regime (i.e. $\sum m_{\nu} = 0.1$ eV, a limit that represents the focus of this work): accurately quantifying the impact of such small masses on the $Ly\alpha$ forest key observables is necessary, since they will have different effects on the cosmological evolution, as well as repercussions on cosmological observables.

Upper bounds on $\sum m_{\nu}$ are in fact closer to the min-imum value allowed by the IH, and currently the Ly α forest in synergy with CMB data provides among the strongest reported constraints in the literature on the summed neutrino mass and the number of effective neutrino species. By combining Baryon Oscillation Spectroscopic Survey (BOSS; Dawson et al. 2013) Ly α forest and BAO measurements with CMB results (Planck 2013+ACT+SPT+WMAP polarization) and exploiting the orthogonality of those probes in parameter space, we recently obtained $\sum m_{\nu} < 0.14 \text{ eV}$ and $N_{\text{eff}} = 2.88 \pm 0.20$ (Palanque-Delabrouille et al. 2015a; Rossi et al. 2015), while the use of Planck (2015) data pushed the limit down to $\sum m_{\nu} < 0.12$ eV (Palanque-Delabrouille et al. 2015b). $\overleftarrow{\text{Our}}$ results improved on the pioneering Ly α forest work by Seljak et al. (2005, 2006) and McDonald et al. (2006), who used a sample of 3035 moderateresolution forest spectra from the SDSS at z = 2.2 - 4.2together with WMAP 3 yr CMB data and obtained a limit of $\sum m_{\nu} < 0.17$ eV at the 95% confidence level (CL). However, those bounds are heavily based on numerical simulations and on the details of the statistical analysis adopted to deal with a combination of datasets: their robustness deserve further attention, and in this work we focus on the first aspect. Other techniques that involve different LSS tracers rather than the $Ly\alpha$

forest are capable of approaching similar upper bounds. For example, the latest final cosmological analysis of the SDSS DR12 combined galaxy sample by the BOSS team (Alam et al. 2017) has obtained a 95% upper limit of $\sum m_{\nu} < 0.16$ eV, assuming flat Λ CDM – but see also Riemer-Sørensen et al. (2014), Ade et al. (2016a), Cuesta et al. (2016), Pellejero-Ibanez et al. (2017), and Vagnozzi et al. (2017).

Hence, while it is reassuring that radically different techniques seem to point toward similar upper bounds on $\sum m_{\nu}$, progress in the characterization of systematics, progress in the small-scale modeling, and a deeper theoretical understanding of neutrino mass and dark radiation effects on cosmological observables are necessary for a reliable use of LSS data to robustly constrain $\sum m_{\nu}$ and $N_{\rm eff}$. This is especially true for the Ly α forest, as its role appears to be critical in sharpening those constraints, but current results are heavily based on numerics and on details related to statistical analysis techniques. Advancement in the modeling and a careful understanding of small neutrino mass effects on key $Ly\alpha$ observables (particularly on the flux power spectrum) and of possible systematics (notably the impact of the complex smallscale IGM physics) is needed to improve the robustness of all Ly α -based studies. This is precisely the aim of the current work, which pushes further the studies presented in Rossi et al (2014, 2015) with a better suite of highresolution hydrodynamical simulations and the novelty of noncanonical $N_{\rm eff}$ scenarios. The goal is also to try to identify unique signatures of massive neutrinos and dark radiation that cannot be easily mimicked (for example the 'spoon-like' effect), along with preferred scales where a neutrino mass detection may be feasible, by performing a careful study with state-of-the-art hydrodynamical simulations. Our work will be useful for interpreting upcoming high-quality data from eBOSS or DESI and synergetic to particle physics experiments.

The layout of the paper is organized as follows. Section 2 provides a concise description of the new simulations used in this study – a subset of the Sejong Suite – and of various technical improvements, along with useful visualizations. Section 3 briefly addresses the impact of massive neutrinos and dark radiation on the matter power spectrum at the linear level. The subsequent sections are focused on the effects of massive neutrinos and dark radiation in the small-scale nonlinear regime, having the $Ly\alpha$ forest as the main target. Specifically, Section 4 quantifies the effects on the 3D total matter power spectrum, discusses the characteristic 'spoon-like' feature, provides several novel theoretical insights, and highlights preferential nonlinear scales for detecting massive neutrinos. Section 5 is centered on the most used Ly α forest observable, namely, the 1D flux power spectrum, and presents small-scale tomographic measurements across different zof its shape and amplitude in the presence of massive neutrinos and dark radiation - essential for characterizing the growth of structures in the nonlinear regime; the section also addresses how the 'spoon-like' feature induced by massive and/or sterile neutrinos on the matter power spectrum propagates into the IGM flux and individuates scales with optimal sensitivity to active or sterile neutrinos. Section 6 briefly characterizes the impact of massive neutrinos and dark radiation on IGM observables, and in particular on the well-established $T - \rho$ relation. Finally, Section 7 summarizes our main results and highlights ongoing and future research directions.

2. SUPPORTING SIMULATION SUITE

The simulations considered in this study are a subset of a new state-of-the-art larger suite of hydrodynamical simulations termed the *Sejong Suite*, described in detail in G. Rossi (2017, in preparation). In what follows, we provide a short technical overview of the supporting simulation suite, including the basic parameters and pipeline, and show some visualizations from selected snapshots.

2.1. Supporting Simulation Suite: General Description

The supporting hydrodynamical simulations presented here are akin in philosophy and strategy to those developed in Rossi et al. (2014), although they contain several improvements at various levels (in particular, efficiency of the pipeline, resolution, grid and step size accuracy, cosmology, and reionization history). They are produced with a modified version of Gadget-3 (GAlaxies with Dark matter and Gas intEracT; Springel et al. 2001, Springel 2005) that is used for evolving Euler hydrodynamical equations and primordial chemistry – along with cooling and some externally specified ultraviolet (UV) background – and interfaced with the code for Anisotropies in the Microwave Background (CAMB; Lewis et al. 2000) and a modified version of second-order Lagrangian perturbation theory (2LPT; Crocce et al. 2006) for determining the initial conditions. Following our previous work, neutrinos are treated with SPH techniques as an additional component, via a particle-based implementation. This methodology is now common to several other related studies (i.e., Viel et al. 2010; Villaescusa et al. 2014, 2017; Castorina et al. 2015; Carbone et al. 2016) and represents a neat way of incorporating massive neutrinos within the SPH framework. The approach is particularly suitable for our main goals, as we need to resolve small nonlinear scales and reproduce with high fidelity all the main aspects of the $Ly\alpha$ forest – without relying on any approximation – to accurately characterize the scale dependence of the total matter and flux power spectra due to nonlinear evolution, along with the response of the power spectrum to isolated variations in individual parameters. No approximation is also made for models with noncanonical N_{eff} values, but a full hydrodynamical treatment is always carried out.

The major parameters for the reference cosmology (also common to the various runs, except for $\sum m_{\nu}$ and $N_{\rm eff}$) are listed in Table 1, and organized into two main categories: cosmological (upper block) and astrophysical (middle block). They are consistent with the latest Planck (2015) results – i.e., TT+lowP+lensing 68% limits - and with the SDSS DR12 flat-ACDM cosmology. For the first category, we use the spectral index of the primordial density fluctuations $n_{\rm s}$, the amplitude of the matter power spectrum σ_8 , the matter density $\Omega_{\rm m}$, the Hubble constant H_0 , the total neutrino mass $\sum m_{\nu}$ if nonzero, and the number of effective neutrino species $N_{\rm eff}$. For the second category, we consider the IGM normalization temperature $T_0(z)$ and the logarithmic slope $\gamma(z)$ at z = 3 – although practically T_0 and γ are set by two related quantities that alter the amplitude and density dependence of the photoionization heating rates. We

 TABLE 1

 Parameters of the supporting simulation suite (reference cosmology).

Parameter	Value		
$n_{ m s}$	0.968		
$\sigma_8(z=0)$	0.815		
$\Omega_{ m m}$	0.308		
$H_0 \; [{\rm km \; s^{-1} Mpc^{-1}}]$	67.8		
$\sum m_{\nu} [\text{eV}]$	0.0		
N_{eff}	3.046		
$T_0(z=3)$ [K]	15000		
$\gamma(z=3)$	1.3		
$ au_{ m A}$	0.0025		
$ au_{ m S}$	3.7		
$\Omega_{ m b}h^2$	0.02226		
$\Omega_{ m b}$	0.048424		
$\Omega_{ m c}$	0.25958		
$\Omega_{ m c} h^2$	0.119324		
$\Omega_{ m m}$	0.308		
Ω_{Λ}	0.692		
$A_{ m S}$	2.139×10^{-9}		
$z_{ m re}$	8.8		

also take into account two additional parameters that do not enter directly in the simulations but that are used to provide the normalization of the flux power spectrum via the effective optical depth, namely, $\tau_{\rm A}$ and $\tau_{\rm S}$. The lower block of the same table shows some relevant additional or derived parameters, such as the baryon, CDM, matter, and cosmological constant densities ($\Omega_{\rm b}, \Omega_{\rm c}, \Omega_{\rm m}, \Omega_{\Lambda}$); the initial amplitude of primordial fluctuations $A_{\rm S}$; and the reionization redshift $z_{\rm re}$.

The full list of simulations used in this work is reported in Table 2, along with corresponding details such as resolution, box size, mean particle separation, gravitational softening length (set to 1/30 of the mean interparticle spacing for all the species considered), values of σ_8 at z = 0, neutrino mass, and number of effective neutrino species. Aside from the standard reference cosmology (indicated as 'Best Guess' or 'BG'), all our simulations contain different degrees of summed neutrino mass (runs abbreviated with 'NU') and additional dark radiation contributions (runs indicated as 'DR'), the latter in the form of a massless sterile neutrino thermalized with active neutrinos. Specifically, while our central model has only a massless neutrino component (i.e., $\sum m_{\nu} = 0$ eV, $N_{\text{eff}} = 3.046$), the other scenar-ios incorporate three degenerate massive neutrinos with $\sum m_{\nu} = 0.1, 0.2, 0.3, 0.4$ eV, respectively, and whenever indicated they also contain an additional massless sterile neutrino thermalized with active neutrinos, so that $N_{\rm eff} = 4.046$. When we include massive neutrinos, we always keep $\Omega_{\Lambda} + \Omega_{m} = 1$ (i.e., flat geometry) and vary the extra neutrino energy density component Ω_{ν} to the detriment of Ω_c . The runs with the extra label 'VIS' are small-box simulations only made for visualization purposes and carried out until z = 0 with increased redshift outputs.

TABLE 2 LIST OF SUPPORTING SIMULATIONS – BEST GUESS (BG), NEUTRINOS (NU), AND DARK RADIATION (DR) RUNS.

Simulation	M_{ν} [eV]	N_{eff}	$\sigma_8(z=0)$	Boxes $[h^{-1}Mpc]$	$N_{\rm p}^{1/3}$	Mean Particle Separation $[h^{-1}Mpc]$	Softening Length $[h^{-1}kpc]$
BG_NORM a/b/c	0	3.046	0.8150	25/100/100	256/512/832	0.0976/0.1953/0.1202	3.25/6.51/4.01
BG_UN a	0	3.046	0.8150	25	256	0.0976	3.25
NU_NORM 01 a	0.1	3.046	0.8150	25	256	0.0976	3.25
NU_NORM 02 a	0.2	3.046	0.8150	25	256	0.0976	3.25
NU_NORM 03 a/c	0.3	3.046	0.8150	25/100	256/832	0.0976/0.1202	3.25/4.01
NU_NORM 04 a	0.4	3.046	0.8150	25	256	0.0976	3.25
NU_UN 01 $a/b/c$	0.1	3.046	0.7926	25/100/100	256/512/832	0.0976/0.1953/0.1202	3.25/6.51/4.01
NU_UN 02 a	0.2	3.046	0.7674	25	256	0.0976	3.25
NU_UN 03 $a/b/c$	0.3	3.046	0.7423	25/100/100	256/512/832	0.0976/0.1953/0.1202	3.25/6.51/4.01
NU_UN 04 a	0.4	3.046	0.7179	25	256	0.0976	3.25
DR_NORM BG a/c	0+s	4.046	0.8150	25/100	256/832	0.0976/0.1202	3.25/4.01
DR_NORM 01 a	0.1 + s	4.046	0.8150	25	256	0.0976	3.25
DR_NORM 02 a	0.2+s	4.046	0.8150	25	256	0.0976	3.25
DR_NORM 03 a/c	0.3+s	4.046	0.8150	25/100	256/832	0.0976/0.1202	3.25/4.01
DR_NORM 04 a	0.4+s	4.046	0.8150	25	256	0.0976	3.25
DR_UN BG a	0+s	4.046	0.7583	25	256	0.0976	3.25
DR_UN 01 $a/b/c$	0.1 + s	4.046	0.7375	25/100/100	256/512/832	0.0976/0.1953/0.1202	3.25/6.51/4.01
DR_UN 02 a	0.2+s	4.046	0.7140	25	256	0.0976	3.25
DR_UN 03 $a/b/c$	0.3+s	4.046	0.6908	25/100/100	256/512/832	0.0976/0.1953/0.1202	3.25/6.51/4.01
DR_UN 04 a	0.4+s	4.046	0.6682	25	256	0.0976	3.25
BG_VIS_NORM a	0	3.046	0.8150	25	208	0.1202	4.01
NU_VIS_NORM 03 a	0.3	3.046	0.8150	25	208	0.1202	4.01
NU_VIS_UN 03 a	0.3	3.046	0.7423	25	208	0.1202	4.01
DR_VIS_UN 03 a	0.3 + s	4.046	0.6908	25	208	0.1202	4.01

We adopt two different normalization conventions for our simulation suite: with the term 'NORM' we indicate those runs that are constructed to have σ_8 at the present epoch consistent with the value derived in the Planck (2015) cosmology, i.e., $\sigma_8(z=0) = 0.815$; with the term 'UN' we refer instead to those simulations that are made with A_S kept fixed as in the 'Best Guess' cosmology, so that the various σ_8 values at the present epoch will differ from Planck (2015), depending on the degree of neutrino mass and dark radiation components. In particular, we make extensive use of the latter runs here, in order to quantify the effect of neutrinos and dark radiation on the main Ly α forest observables relative to the reference cosmology (see Lesgourgues & Pastor 2006, for theoretical reasons on why the 'UN' choice is best suited).

Transfer functions per component and power spectra are obtained from CAMB, and initial conditions are fixed at z = 33 with 2LPT. Output snapshots are created at regular intervals in redshift in the range of z = 5.0 - 2.0, with $\Delta z = 0.2$. For some particular runs we also reach z = 0 and/or produce additional snapshots at every redshift interval of $\Delta z = 0.1$. The gas is assumed to be of primordial composition with a helium mass fraction of Y = 0.24 and with no metals or evolution of elementary abundances; it is photoionised and heated by a spatially uniform ionizing background. We use the same simplified criterion for star formation adopted in Rossi et al. (2014, 2015), and include the most relevant effects of baryonic physics that impact the IGM, so that the thermal history in the simulations is consistent with the temperature measurements of Becker et al. (2011).

As specified in Table 2, we consider different box sizes and resolutions, varying from 25 to $100h^{-1}$ Mpc, and a maximum number of particles of 3×832^3 . Periodic boundary conditions are assumed in all the runs. For characterizing most of the relevant Ly α observables, in this study we focus mainly on simulations with a $100h^{-1}$ Mpc box and either 512^3 or 832^3 – sufficient for our purposes. In the post-processing phase, we extract lines of sights from simulation snapshots and create skewers for the Ly α forest, with the photoionization rate fixed by requiring the effective optical depth at each redshift to follow the empirical power law $\tau_{\rm eff}(z) = \tau_{\rm A}(1+z)^{\tau_{\rm S}}$, with $\tau_{\rm A} = 0.0025$ and $\tau_{\rm S} = 3.7$. Given our largest $100h^{-1}$ Mpc box size, the average spacing between sightlines isf $10h^{-1}$ kpc – far smaller than the scale probed by the Ly α forest. We also extract particle samples for studying the $T - \rho$ relation in the presence of massive neutrinos and dark radiation.

All the simulations were produced at the Korea Institute of Science and Technology Information (KISTI) using the Tachyon 2 supercomputer, under allocations KSC- 2016-G2-0004 and KSC- 2017-G2-0008 that allowed us to use up to 2176 dedicated cores for 6 months on an exclusive queue. Tachyon 2 is a SUN Blade 6275 machine with Intel Xeon x5570 Nehalem 2.93GHz CPUs on an Infiniband 4x QDR network, having a total of 25,408 cores grouped into eight-core nodes, with 24 GB of memory per node. Our heaviest runs use all 2176 cores, with an average clock time of about 3 days per simulation (excluding post-processing). We devised a customized, flexible, and efficient pipeline able to produce end-to-end simulations with an integrated script in a fully automated way - in order to avoid human error in the process. All the details of the simulation are preselected by the user, and the specifics of a simulation are organized by categories with a unique identifier associated (G. Rossi 2017, in preparation).

2.2. High-redshift Cosmic Web: Visualizations

The combined effect of baryons, dark matter, neutrinos, and dark radiation at high redshifts and small scales remains still poorly explored; in particular, small neutrino masses will have a different influence on the cosmo-

Graziano Rossi (2017)

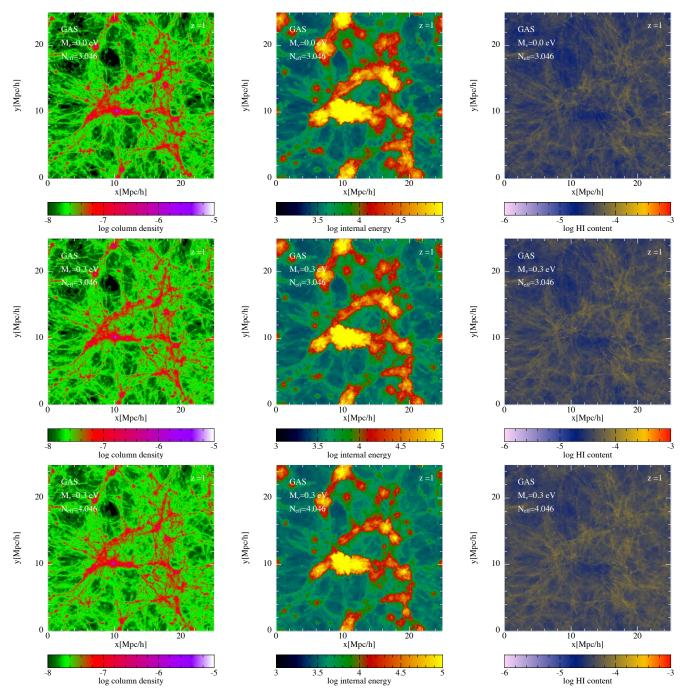


FIG. 1.— Gas density (left panels), internal energy (middle panels), and HI content (right panels), obtained from simulation snapshots at z = 1, when the box size is $25h^{-1}$ Mpc and the resolution is characterized by 208^3 particles/type. Top panels represent our reference or baseline model (BG), namely, a massless neutrino cosmology with a canonical value for the number of effective neutrino species $N_{\text{eff}} = 3.046$. Middle panels refer to a model in which $N_{\text{eff}} = 3.046$, but with three massive neutrinos of total mass $\sum m_{\nu} = 0.3$ eV. Bottom panels show the effect of an additional sterile neutrino thermalized with active neutrinos, so that $N_{\text{eff}} = 4.046$ – thus departing from its canonical value. Differences in the cosmic web morphology, albeit small, are clearly visible.

logical evolution and, thus, a different impact on cosmological observables. In addition, departures of $N_{\rm eff}$ from the canonical value of 3.046, due to nonstandard neutrino features or to the contribution of other relativistic relics, have a non-negligible repercussion for the subsequent cosmological structure formation.

Figure 1 shows simulated examples of the gas density (left panels), internal energy/temperature (middle panels), and HI content (right panels) in a massless neutrino cosmology with a standard number of effective neutrino species $N_{\rm eff} = 3.046$ (our baseline model 'BG'; upper panels), and in scenarios where three degenerate massive neutrinos of total mass $\sum m_{\nu} = 0.3$ eV are present while $N_{\rm eff}$ is still equal to the canonical value (central panels), or when $\sum m_{\nu} = 0.3$ eV but $N_{\rm eff} = 4.046$ owing to the presence of an additional massless sterile neutrino thermalized with active neutrinos (bottom panels).¹ The

¹ Throughout the paper, we will use interchangeably the nota-

redshift considered is z = 1. While the simulations used only for display purposes have a relatively low resolution $(208^3 \text{ particles/type})$ on a $25h^{-1}$ Mpc box size, differences in the large-scale gaseous distribution among the various models are already clearly perceptible. Recall in particular that the main effect of $N_{\rm eff}$ is to fix the Hubble expansion rate through its contribution to the total energy density, and this in turn changes the freezing temperature of the neutron-to-proton ratio. Note that the normalization of these simulations is such that the σ_8 values in massive or massive plus sterile neutrino cosmologies at the present epoch differ from that of the baseline Planck (2015) cosmology, depending on the degree of neutrino mass and dark radiation components; this choice corresponds to the second convention adopted here and previously explained – labeled as "UN" in Table 2.

3. MASSIVE NEUTRINOS AND DARK RADIATION: LINEAR EVOLUTION

While the effects of neutrinos and dark radiation at small nonlinear scales remain still poorly explored, the impact of massive neutrinos at the linear level – and how their free streaming affects the evolution of cosmological perturbations – is well known (see again Lesgourgues & Pastor 2006; Lesgourgues et al. 2013, for reviews). In what follows, we briefly address how and to what degree the combined presence of massive neutrinos and dark radiation alters the total linear matter power spectrum and its shape, as well as the angular power spectrum – key observables at large cosmological scales. This will be useful later on for relative comparisons with the nonlinear evolution regime, as provided by numerical simulation results: the damping of the matter density and flux power spectra caused by the joint effects of massive neutrinos and dark radiation at those small nonlinear scales is our major focus, in order to identify peculiar neutrino signatures in cosmic structures and preferred mass- and redshift-dependent scales where neutrino effects are maximized. It is important to consider the matter and angular power spectra *jointly* (see Figure 2), as in the case of the CMB and for a minimal ACDM model extended to accommodate massive neutrinos (i.e., impact on angular power) it is not possible to completely eliminate neutrino mass effects by simply fine-tuning other parameters, even though neutrinos only have an indirect repercussion through the background evolution. This is no longer true for the LSS, and therefore the nondegeneracy of the CMB to neutrino mass effects may be used to disentangle degeneracies that could arise at the level of the matter or flux power spectra.

3.1. Global Framework

In our analysis, we always assume (unless specified otherwise) that all the models considered share the same values of $\omega_{\rm m} = \Omega_{\rm m} h^2$, $\omega_{\rm b} = \Omega_{\rm b} h^2$, Ω_{Λ} , $A_{\rm s}$, $n_{\rm s}$, and τ , where h is the Hubble parameter and τ the reionization optical depth, while the other quantities have been defined before. The difference when massive neutrinos are included relies on the value of $\omega_{\nu} = \Omega_{\nu} h^2$ and $\omega_{\rm c} = \Omega_{\rm c} h^2$, with $\omega_{\rm c} = \omega_{\rm m} - \omega_{\rm b} - \omega_{\nu}$, that can be parameterized by $f_{\nu} = \Omega_{\nu} / \Omega_{\rm m}$, where the energy density of neutrinos in

tion $\sum m_{\nu}$ or M_{ν} to indicate the summed neutrino mass, and we denote with $m_{\nu,i}$ the individual neutrino masses.

terms of the critical value of the energy density (valid also for nondegenerate neutrinos) is

$$\Omega_{\nu} = \frac{\rho_{\nu}}{\rho_{\rm c}} = \frac{\sum_{\rm i} m_{\nu,\rm i}}{93.14 \ h^2 {\rm eV}}.$$
 (1)

This is the same convention adopted in Lesgourgues & Pastor (2006), which allows one to clearly isolate neutrino and/or dark radiation effects from variations of other parameters. In addition, the global normalization is such that σ_8 is different at z = 0 for all the simulations containing massive neutrinos and dark radiation with respect to the BG reference simulation having only massless neutrinos – which corresponds to fixing A_s for all the models (convention 'UN' previously mentioned).

3.2. Massive Neutrinos: Characteristic Linear Scales

Two characteristic scales are particularly relevant for determining neutrino properties at the linear level: the time $z_{\rm NR}$ (or wavenumber $k_{\rm NR}$) at which neutrinos become nonrelativistic, and their comoving freestreaming length $\lambda_{\rm FS}$ (or wavenumber $k_{\rm FS}$) – the latter defined in analogy to the Jeans length by simply replacing the sound speed with the neutrino thermal velocity $v_{\rm th}$. When neutrinos become nonrelativistic – approximately at $z_{
m NR} \sim 2000 (m_{
m }/{
m eV})$ and $k_{
m NR} \simeq$ $0.018 \Omega_{\rm m}^{1/2} (m_{\nu}/{\rm eV})^{1/2} h {\rm Mpc}^{-1}$ – they behave as a collisionless fluid and free-stream with a characteristic average thermal velocity $v_{\rm th} \simeq 150(1+z)(1 {\rm eV}/m_{\nu}) \ km {\rm s}^{-1}$ which depends on their individual masses m_{ν} and redshift and defines the horizon $v_{\rm th}/H$ of a neutrino particle.² They also acquire a characteristic free-streaming wavelength $\lambda_{\rm FS}(z) = 2\pi a(z)/k_{\rm FS}(z)$, where a(z) is the expansion factor of the universe and the comoving freestreaming wavenumber is given by (e.g., Lesgourgues & Pastor 2006):

$$k_{\rm FS}(z) = \sqrt{\frac{4\pi G\bar{\rho}(z)a^2(z)}{v_{\rm th}^2(z)}}$$
(2)

$$\sim 0.82 \frac{\sqrt{\Omega_{\Lambda} + \Omega_{\rm m}(1+z)^3}}{(1+z)^2} \left(\frac{m_{\nu}}{1\,{\rm eV}}\right) h\,{\rm Mpc}^{-1}.$$

Since current upper bounds on the total neutrino mass are approaching the interesting level of $\sum m_{\nu} = 0.1$ eV, here we only focus on nonrelativistic neutrinos with at most $\sum m_{\nu} = 0.4$ eV. For the smallest total neutrino mass considered in our simulations (i.e., $\sum m_{\nu} = 0.1$ eV), the nonrelativistic transition occurs around $z_{\rm NR} \sim 200$ deep in the matter-domination era, corresponding to $k_{\rm NR} \sim 0.00316 \ h{\rm Mpc}^{-1}$, and in the redshifts of interest for Ly α forest studies their thermal velocity ranges from $v_{\rm th}(z=5) \simeq 9000 \ {\rm kms}^{-1}$ to $v_{\rm th}(z=2) \simeq 4500 \ {\rm kms}^{-1}$. This implies that they propagate without scattering with a free-streaming length $\lambda_{\rm FS}(z=5) = 56.35 \ h^{-1}{\rm Mpc}$ to $\lambda_{\rm FS}(z=2) = 76.97 \ h^{-1}{\rm Mpc}$, corresponding to comoving free-streaming wave numbers $k_{\rm FS}(z=5) =$ $0.019 \ h{\rm Mpc}^{-1}$ and $k_{\rm FS}(z=2) = 0.027 \ h{\rm Mpc}^{-1}$ in our Planck (2015) fiducial cosmology.

² All the formulae in this section, although specified for individual neutrino masses m_{ν} , are also valid for a degenerate summed mass $\sum m_{\nu}$, by simply replacing m_{ν} with $\sum m_{\nu}$ in those expressions.

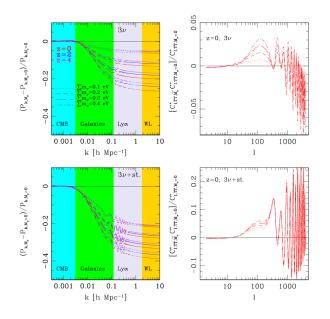


FIG. 2.— Linear effects of massive neutrinos (top panels, $N_{\rm eff}$ = 3.046) and additional thermalized dark radiation in the form of a massless sterile neutrino (bottom panels; $N_{\rm eff}$ = 4.046) at different redshift and for different values of the total neutrino mass, as specified in the figure. Left panels show the fractional total linear matter power spectra, and right panels display the angular power spectra at z = 0; both are normalized by corresponding measurements in the the massless neutrino fiducial cosmology. The characteristic mass- and z-dependent suppression of power at small scales caused by massive neutrinos is clearly visible, and in terms of angular power spectra the additional sterile neutrino only, as small-scale perturbations are boosted owing to dilation effects before recombination and the early ISW effect after recombination. See the main text for more details.

After the nonrelativistic transition and during matter domination, the neutrino component behaves as an extra subdominant DM component: the free-streaming length continues to increase, but much slower than the scale factor, and the comoving free-streaming wavenumber passes through a minimum $k_{\rm NR}$ at the time of transition. Modes with $k < k_{\rm NR}$ are never affected by free streaming and behave as pure Λ CDM modes. In the Ly α regime and for the range of neutrino masses considered in our simulations, the free-streaming condition is always satisfied; hence, neutrinos can simply be treated as collisionless particles like DM, with a phase space distribution isotropic following a Fermi-Dirac distribution and a nonzero anisotropic stress.

3.3. Neutrino and Dark Radiation: Effects on the Linear Matter and Angular Power Spectra

Massive neutrinos alter the evolution of other perturbations (baryons, CDM, photons) via effects from their homogeneous density and pressure, and by direct gravitational backreaction at the level of their density, pressure, and velocity perturbations (see Figures 1-4): the former impacts Friedmann equations since it involves the expansion factor, whereas the latter changes the evolution of metric perturbations. In essence, during matter and Λ -domination neutrinos slow down the growth of matter perturbations, damping small-scale neutrino fluctuations when $\lambda < \lambda_{\rm FS}$ as a physical result of free streaming – and thus do not contribute to gravitational clustering, but

affect the homogeneous expansion. The suppression of perturbation growth is due to a later equality $a_{\rm eq}$ shifted by a factor $1/(1 - f_{\nu})$ induced by massive neutrinos, and because on scales $k \gg k_{\rm NR}$ (a condition always satisfied in our regime of interest) the massive neutrino component reduces the fluctuations of CDM.

Massive neutrinos cause a delay in the radiation/matter equality because the time of equality $a_{\rm eq}/a_0 = \omega_{\rm r}/(1 - f_{\nu}\omega_{\rm m})$ is fixed by $\omega_{\rm m} = \Omega_{\rm m}h^2 = (\Omega_{\rm c} + \Omega_{\rm b} + \Omega_{\nu})h^2$ alone – since the radiation density $\omega_{\rm r}$ (including three massless neutrinos) is determined by the CMB temperature (see again Lesgourgues & Pastor 2006). Clearly, an additional neutrino component reduces the denominator in the expression for $a_{\rm eq}/a_0$, and therefore $a_{\rm eq}$ increases and $z_{\rm eq}$ becomes smaller, meaning a late equality; note that if $f_{\nu}\omega_{\rm m}$ decreases, the matter power spectrum P(k, z) is suppressed on small scales relative to large scales, and the global normalization also increases as $P(k,z) \propto 1/\Omega_{\rm m}^2$. The net effect of postponing equality is to amplify P(k) only for small k (i.e., at large scales) and to dump fluctuations on small scales as evident from Figure 2. The left panels in the figure show the fractional ratio of the linear total (i.e., CDM+baryons+neutrinos) matter power spectrum in massive neutrino cosmologies (top panels) and in massive plus sterile neutrino cosmologies (CDM+baryons+neutrinos+dark radiation; bottom panels), normalized by the reference standard massless neutrino case having $N_{\text{eff}} = 3.046$, as a function of the comoving wavenumber k. In all panels, the neutrino mass is varied from $\sum m_{\nu} = 0.1$ eV to $\sum m_{\nu} = 0.4$ eV (different line styles), but in the top ones $N_{\rm eff} = 3.046$ while in the bottom ones a thermalized massless sterile neutrino is added to the three massive neutrinos so that $N_{\rm eff} = 4.046$. The evolution with redshift is also shown with different colors, for z = 0, 2, 4, respectively. In addition, in the panels we identify four different regions corresponding to the k-intervals mapped by four complementary cosmological probes (from left to right: CMB, galaxies, $Ly\alpha$, weak lensing) that are sensitive to the matter power spectrum at different scales. The characteristic mass- and redshift-dependent suppression is clearly noticeable from the figure. Note that the baryonic oscillations in P(k) are small but still visible between $k = 0.05h^{-1}$ Mpc and $k = 0.2h^{-1}$ Mpc. Those oscillations are more pronounced in noncanonical $N_{\rm eff}$ models (bottom left panel) because they are determined by pre-recombination physics where an additional radiation component has more impact. The presence of a thermalized sterile neutrino causes an enhanced suppression of power and more wiggles particularly in the $Ly\alpha$ regime, which is then ideal for constraining even more exotic neutrino or dark radiation properties.

Effects on the corresponding angular power spectra (right panels in Figure 2) are perhaps less intuitive, as they are related mainly to the physical evolution before recombination, when neutrinos in our mass range are still ultrarelativistic – so repercussions are only at the background level, as the impact on the baryon-photon acoustic oscillations is the same as in Λ CDM. However, they are still quite significant. In fact, a later equality has the main effect to enhance higher CMB peaks, especially for the first and third ones. This is clearly

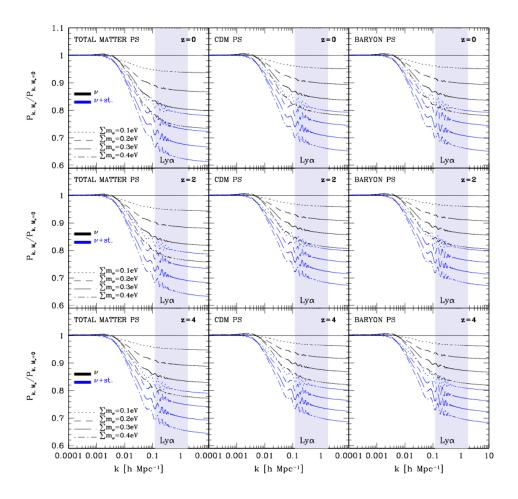


FIG. 3.— Linear total matter power spectrum (left panels), CDM (middle panels), and baryon (right panels) power spectra for three degenerate massive neutrinos ($N_{\rm eff} = 3.046$) and for cosmologies that also contain an additional sterile neutrino ($N_{\rm eff} = 4.046$), as a function of redshift (i.e., z = 0, 2, 4) and for different summed neutrino mass values. The gray areas in the figure denote the range of interest for Ly α forest studies.

evident from the figure, where we plot again fractional ratios of the total (i.e., CDM+baryons+neutrinos) angular power spectrum in massive neutrino cosmologies (top panels) and in massive plus sterile neutrino cosmologies (CDM+baryons+neutrinos+dark radiation; bottom panels), normalized by the reference standard massless neutrino case having $N_{\text{eff}} = 3.046$ when z = 0. In the various panels, the same line styles refer to corresponding neutrino masses considered, as specified in the plot. Besides the relevant enhancement of small-scale perturbations around the first acoustic peak, a later equality implies a slight increase of size of sound horizon at recombination, since the sound horizon depends on the time of equality a_{eq} and on the baryon density at later times: this will have some displacement effects on the BAO scale (see Peloso et al. 2015). We also note that the presence of an additional sterile neutrino along with three degenerate massive neutrinos essentially suppresses the first peak and enhances the others, making the situation very different and clearly distinguishable from the case of three massive neutrinos only: small-scale perturbations are boosted, due to dilation effects before recombination and the early ISW effect after recombination.

Figure 3 summarizes more clearly all the effects pre-

viously discussed, by displaying ratios of total matter linear power spectra and of individual components (i.e., baryons, CDM) with respect to the reference massless neutrino cosmology. It is then possible to appreciate more clearly the redshift evolution and how neutrinos and additional dark radiation affect the shape and scale dependence of the matter power spectra, even at the level of the gas and CDM distribution (a key quantity that sets the halo mass function and bias). This is achieved by fixing the redshift in the various panels, as indicated in the figure (z = 0, 1, 2), and showing with different colors the case of three degenerate massive neutrinos (black) and three neutrinos plus a sterile (blue), and different mass cuts with different line styles. As evident from the figure, there is a slight redshift evolution in addition to a significant suppression enhancement at small scale when $N_{\rm eff}$ is different from its canonical value. Also, as expected, CDM and baryons are affected in a very similar way by neutrinos, for all the reasons previously explained – related to pre-recombination physics.

Finally, Figure 4 shows individual linear power spectra $P_{k,i}$ in tomographic redshift bins, normalized by their corresponding total linear matter power spectra $P_{k,total}$ – where the index *i* indicates, in turn, baryons (dashed

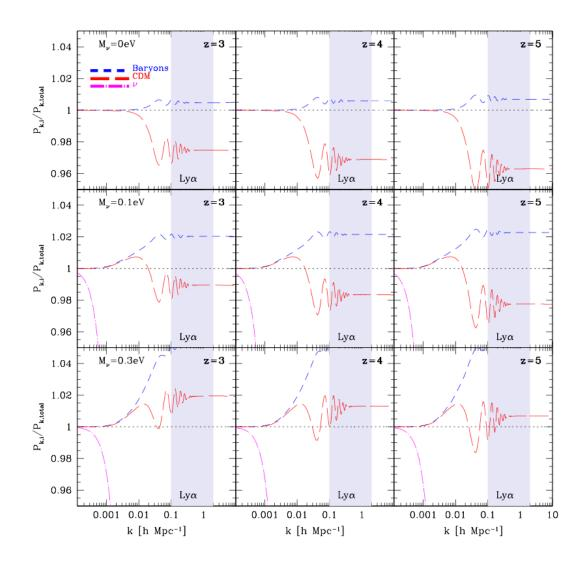


FIG. 4.— Tomographic shape evolution of individual linear power spectra $P_{k,i}$, normalized by their corresponding total linear matter power spectra $P_{k,total}$. The index *i* stands in turn for baryons (dashed lines), CDM (long-dashed lines), and massive neutrinos if present (dot-dashed lines). Different redshift intervals are considered, as specified in the figure, for the BG cosmology (top panels) and in massive neutrino cosmologies with $\sum m_{\nu} = 0.1$ eV and 0.3 eV (middle and bottom panels, respectively).

lines), CDM (long-dashed lines), and massive neutrinos (dot-dashed lines). The top panels refer to the BG cosmology with only massless neutrinos, while the middle and bottom panels assume a massive neutrino cosmology with $\sum m_{\nu} = 0.1$ eV and 0.3 eV, respectively. From left to right, the redshift intervals considered are z = 3, 4, 5. As clearly seen, baryons, CDM, and neutrinos contribute to the tomographic evolution of the total matter power spectrum shape differently, and their role is particularly relevant at Ly α forest scales (gray areas in the figure).

Having characterized how neutrinos and dark radiation alter the linear matter and angular power spectra at different redshifts and mass scales, we then proceed to investigate how these effects propagate into the small-scale nonlinear regime.³

4. NONLINEAR EVOLUTION WITH MASSIVE NEUTRINOS AND DARK RADIATION: MATTER POWER SPECTRUM

Linear theory is unable to capture several key aspects of the evolution of cosmic structures at small scales, where the role of baryons is critical. In this section, we show that it is imperative to take nonlinear effects and baryonic physics into account, in order to reliably characterize the impact of massive neutrinos and dark radiation at scales relevant for the $Ly\alpha$ forest: baryonic effects can in fact mimic neutrino- or dark-radiation-induced suppressions. High-resolution hydrodynamical simulations with additional components besides dark matter and baryons (i.e., neutrinos, dark radiation) are necessary for this task. In what follows, we quantify the impact of massive neutrinos and dark radiation on the small-scale nonlinear 3D matter power spectrum and on its individual components, discuss the shape and tomography of the matter power spectrum deep in the nonlinear regime,

 $^{^3}$ Note that, even in the nonlinear regime, we will often express our results in terms of departures from linear theory.

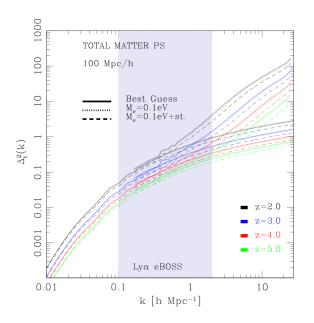


FIG. 5.— Examples of dimensionless 3D total matter power spectra in massless (solid lines), massive (dotted lines), and massive plus sterile neutrino cosmologies (dashed lines) when $\sum m_{\nu} = 0.1$ eV and $N_{\rm eff} = 3.046$ or $N_{\rm eff} = 4.046$ in the latter case. Both linear and nonlinear predictions are shown, as well as redshift evolution effects when z = 2, 3, 4, 5 – indicated by different colors. Nonlinear measurements are obtained from simulations with a $100h^{-1}{\rm Mpc}$ box and 832^3 particle/type resolution.

provide novel theoretical insights in the context of the halo model framework, and revisit the 'spoon-like' effect in the presence of baryons, neutrinos, and dark radiation – much more pronounced for nonstandard $N_{\rm eff}$ scenarios. We then close the section with a brief discussion of the most relevant nonlinear scales where the sensitivity to massive neutrinos and dark radiation is maximized.

4.1. Massive Neutrinos, Dark Radiation, and Nonlinear Matter Power Spectrum: Shape and Tomography

The overall shape of the 3D total matter power spectrum $P_{\rm t}(k,z)$ across a variety of k-ranges and redshift intervals – in the linear $(P_t^L; \text{ large scales})$ and nonlinear $(P_t^{\text{NL}}; \text{ small scales})$ regime – is one of the key observables for constraining small neutrino masses and additional dark radiation components with cosmological techniques applied at different scales. This is because at the linear level, in absence of massive neutrinos and extra dark radiation, the matter fluctuations obey a scaleindependent equation of evolution (Lesgourgues & Pastor 2006). Hence, during both matter and Λ -domination, the corresponding $P_t^{\rm L}(k,z)$ shape is effectively redshift independent for modes well inside the Hubble radius and therefore not informative; instead, the power spectrum amplitude grows as a^2 or $[ag(a)]^2$ in the matter or Λ -domination epochs, respectively, with g(a) the distortion factor previously defined. This is no longer the case when massive neutrinos or additional dark radiation components are present, as they induce a scaledependent distortion of the power spectrum shape, along with a combined evolution in the $P_t(k, z)$ amplitude. In the small-scale nonlinear regime these effects are amplified in a nontrivial way, and thus it is important to accurately characterize $P_{\rm t}^{\rm NL}(k,z)$ across redshift slices at small scales in different cosmological scenarios via highresolution numerical simulations, as well as understand the physics that sets the global power spectrum shape in that regime. Tomographic measurements of $P_{\rm t}(k,z)$ shapes and amplitudes across z-intervals for a range of k-values will then be pivotal in constraining neutrino masses and nonstandard $N_{\rm eff}$ models from state-of-theart datasets.

To this end, Figure 5 shows examples of dimensionless total matter power spectra – defined as $\Delta_t^2(k) =$ $k^{3}P_{t}(k)/2\pi^{2}$ – when z = 2, 3, 4, 5 (indicated with different colors), for the BG reference model that contains only massless neutrinos (solid lines), for a model with a summed neutrino mass $\sum m_{\nu} = 0.1$ eV (dotted lines), and when an additional massless sterile neutrino thermalized with active neutrinos is present so that $N_{\rm eff} = 4.046$ (dashed lines). Linear theory predictions are also displayed (lower curves in the figure), while the almost straight lines at high k are nonlinear measurements from hydrodynamical simulations having a box size of $100h^{-1}$ Mpc and a resolution of 832^3 particles per type (see Table 2). The light-gray area indicated in the figure, approximately in the range of 0.1 < k < 2 with k in units of $h \text{Mpc}^{-1}$, represents the main focus of the present work: it is of particular interest for $Ly\alpha$ forest and IGM-related flux studies, especially considering the sensitivity of eBOSS.

Significant small-scale departures from linear theory are clearly visible in Figure 5, in the range where nonlinear effects and baryonic physics play a crucial role – even for a very small neutrino mass. In fact, baryonic effects can mimic neutrino- or dark-radiation-induced suppressions, particularly when $\sum m_{\nu} = 0.1 \text{ eV} - \text{a limit}$ that is approaching the normal mass hierarchy regime. In addition, the dark matter nonlinear clustering, along with its tomographic evolution, plays a critical role in shaping the total matter power spectrum. Hence, neglecting baryons and using linear theory extrapolations in this regime are incorrect approximations that will mislead cosmological results obtained from the small-scale total matter power spectrum. On the contrary, although computationally expensive, resolving the complex hydrodynamics coupled with CDM and neutrino nonlinear effects at those k-scales with high-resolution simulations is a necessary step, in order to eventually obtain robust cosmological parameter constraints and neutrino mass upper bounds free from systematic biases.

4.2. The "Spoon-Like" Effect

Although neutrinos are elusive particles with extremely weak interactions and large comoving free-streaming lengths, their abundance is such that they may impact cosmological structure formation significantly and leave a distinct trace in cosmic structures according to their mass; the same is true if additional dark radiation components are also present, for example, in the form of sterile neutrinos. Therefore, it is interesting to search for unique signatures imprinted in the cosmic web by these elusive particles and/or extra radiation, especially at small nonlinear scales and high z, which in turn can be used to constrain their key properties. A natural starting point is to investigate whether or not the 3D total matter power spectrum $P_t^{\rm NL}(k, z)$ is affected by the presence of massive or sterile neutrinos, in such a way that cannot be

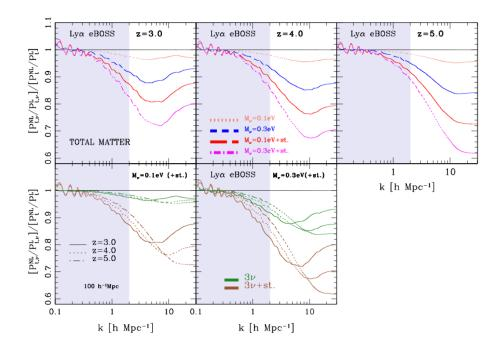


FIG. 6.— Characteristic 'spoon-like' effect on the 3D total matter power spectrum caused by the presence of massive neutrinos and dark radiation, as measured from our hydrodynamical simulations. Top panels show the feature at fixed redshift (from left to right, z = 3, 4, 5, respectively) and varying neutrino mass; bottom panels address its tomographic redshift evolution at fixed neutrino mass – $\sum m_{\nu} = 0.1$ eV (bottom left) and $\sum m_{\nu} = 0.3$ eV (bottom right). See the text for more details.

easily mimicked. In fact, while at the level of the CMB it is not possible to completely eliminate neutrino mass or dark radiation effects by simply fine-tuning other cosmological parameters, LSS degeneracies could instead arise when one considers the nonlinear matter or flux power spectra: a typical example is the well-known $\sigma_8-\sum m_{\nu}$ degeneracy.

To this end, a neat way of quantifying how neutrinos and dark radiation alter the total matter power spectrum (including all the relevant components) is achieved by plotting ratios of power spectra as measured in massive and massless neutrino cosmologies, respectively, which produce the characteristic 'spoon-like effect' (see in particular Agarwal & Feldman 2011; Bird et al. 2012; Wagner et al. 2012; Rossi et al. 2014). Figure 6 shows examples of this feature as measured from our new hydrodynamical simulations. On the y-axis we actually display a better quantity, namely, the ratio $\Delta \tilde{\mathcal{P}}_{\nu} = [(P_{t,\nu}^{\rm NL}/P_{t,\nu}^{\rm L})/(P_{t}^{\rm NL}/P_{t}^{\rm L})]$ of nonlinear power spectra in cosmologies with and without massive neutrinos and/or extra dark radiation, normalized by the corresponding linear matter power spectra related to the different models considered. In this way, the departures from unity as a function of wavenumber k displayed in the figure are entirely due to nonlinear effects and thus completely missed by linear evolution. Specifically, the top panels in Figure 6 show $\Delta \tilde{\mathcal{P}}_{\nu}$ at fixed redshift (from left to right, z = 3, 4, 5, respectively) and varying neutrino mass for two massive neutrino cosmologies, as well as for two nonstandard dark radiation models; dotted lines refer to $\sum m_{\nu} = 0.1$ eV, dashed lines are for $\sum m_{\nu} = 0.3$ eV – in both cases with $N_{\text{eff}} = 3.046$ – while long-dashed and dot-dashed line styles are used for similar models

that in addition also contain a sterile neutrino, so that $N_{\rm eff} = 4.046$. The bottom panels display the tomographic redshift evolution of the 'spoon-like' feature at fixed neutrino mass; in the left one $\sum m_{\nu} = 0.1$ eV, while in the right one $\sum m_{\nu} = 0.3$ eV. In both panels, the addition of a sterile neutrino on top of massive neutrinos (so that $N_{\text{eff}} = 4.046$) is also shown, with identical line styles to those in the upper part of the figure. In a similar fashion, Figure 7 displays the spoon-like feature, but in terms of individual matter power spectrum components. The top panels show the baryonic contribution at z = 3, 4, 5 (from left to right) for the same cosmological models considered in the previous figure; the bottom panels display the CDM component alone. The behavior of baryons and CDM closely follows that of the total matter power spectrum, and from the plot one can clearly appreciate the fundamental contribution of baryons at small scales, as well as the nonlinear CDM clustering.

Several interesting aspects related to the impact of massive neutrinos and dark radiation on the high-z cosmic web can be inferred from these measurements, since Figures 6 and 7 clearly display the nonlinear mass-dependent and redshift-dependent suppression of power induced by neutrinos and/or dark radiation to the 3D $P_{\rm t}^{\rm NL}(k,z)$, with respect to a reference massless neutrino cosmology. First, the magnitude of this effect is a function of the neutrino mass and of the amount of dark radiation. In general, the 'spoon-like' feature is more pronounced for nonstandard $N_{\rm eff}$ models, and its depth increases with increasing neutrino mass: higher values of $\sum m_{\nu}$ would clearly affect structure formation more significantly, by damping small-scale fluctuations and delaying structure formation at those scales. At fixed red-

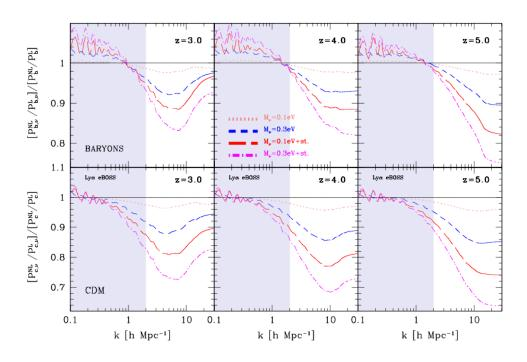


FIG. 7.— The 'spoon-like' feature as seen in the nonlinear baryon power spectrum (top panels) and in the CDM power spectrum (bottom panels), as measured from our hydrodynamical simulations. From left to right, different tomographic redshift intervals are shown (z = 3, 4, 5, respectively), for the same cosmological models considered in Figure 6 – indicated with similar line styles.

shift, the position (i.e., k-scale) of the minimum of the spoon-like suppression appears to be almost independent of $\sum m_{\nu}$ or N_{eff} , while its amplitude is instead sensitive to the actual neutrino mass and amount of dark radiation. When $\sum m_{\nu} = 0.1$ eV the maximal suppression at z = 3 is ~ 4% at $k \sim 5h \text{Mpc}^{-1}$, while for $\sum m_{\nu} = 0.3$ eV the suppression is around 12% at the same scale; if an additional sterile neutrino is also added so that $N_{\rm eff} = 4.046$, then the effect is more dramatic, with a maximal suppression of $\sim 18\%$ or $\sim 28\%$, respectively, for the same neutrino total mass limits. The power spectrum suppression increases with redshift, for example, reaching about 20% at z = 5 when $\sum m_{\nu} = 0.3$ eV, and $\sim 38\%$ at the same redshift and for a similar mass limit when $N_{\rm eff} = 4.046$, but at a much smaller scale corresponding to $k \sim 14 h \text{Mpc}^{-1}$. For a fixed neutrino mass, there is instead a tomographic evolution of the minimum of the 'spoon-like' feature, also almost independent of $\sum m_{\nu}$ or N_{eff} : with increasing redshift, its position shifts to smaller scales, from $k \sim 5h \text{Mpc}^{-1}$ (z = 3), to $k \sim 9h \text{Mpc}^{-1}$ (z = 4), to $k \sim 14h \text{Mpc}^{-1}$ (z = 5). In the next subsection we will provide some theoretical arguments on why this is finding is interesting, in the context of the halo model: essentially, it is related to the halo formation times in massive neutrino and dark radiation cosmologies. Therefore, the amplitude and position of the maximal suppression of the 'spoon-like' effect caused by neutrinos and dark radiation on the total matter power spectrum define a characteristic nonlinear scale (see Section 4.4) that potentially can be useful for determining or constraining the properties of neutrinos (particularly their mass) along with the number of effective neutrino species using LSS observables. We also note that the most interesting part of the 'spoon-like' feature (namely,

the maximal suppression of power) lies in a k-range likely too small to be mapped by $Ly\alpha$ forest probes, but weaklensing tomography will be able to reach those scales.

4.3. Halo Model Interpretations

High-resolution hydrodynamical simulations with multiple components, in standard and nonstandard cosmological scenarios, are currently the best and most accurate tool to quantify the impact of massive neutrinos and dark radiation at small scales, where resolving baryonic physics is imperative. Analytical frameworks such as the halo model are still inaccurate to be used for cosmological applications, in order to meet the required accuracy demanded by state-of-the-art datasets; for extensions of the halo model formalism to massive neutrinos, see, e.g., Abazajian et al. (2005) and Massara et al. (2014). An example is provided in the top panels of Figure 8, where we confront our measurements obtained from hydrodynamical simulations with analogous halo model predictions as given by Halofit (we use here the implementation by Takahashi et. al 2012, extended to neutrinos). In the y-axis, we plot ratios of total matter power spectra for a given cosmology as provided by the halo model and as measured from our simulations – in percentage terms. Specifically, the top left panel displays the BG cosmology (dotted line) along with two massive neutrino models having $\sum m_{\nu} = 0.1$ eV (dashed line) and $\sum m_{\nu} = 0.3$ eV (long-dashed line). The top right panel shows similar models, but, as usual, with the addition of a sterile neutrino (dot-dashed purple and cyan lines), so that $N_{\rm eff} = 4.046$. As evident from the figure, in the relevant $Ly\alpha$ forest regime departures of the analytic model predictions from actual simulation measurements can reach up to $\sim 20\%$ or more, regardless of the particular frame-

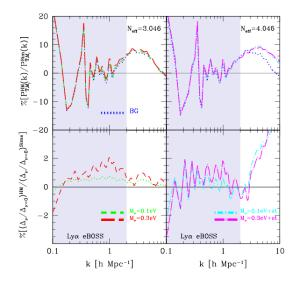


FIG. 8.— Comparison between halo model predictions of total matter power spectrum ratios (expressed in percentage terms), and actual measurements from our hydrodynamical simulations. Top panels consider massive neutrino models having $\sum m_{\nu} = 0.1$ eV (left panel, dashed line) and $\sum m_{\nu} = 0.3$ eV (left panel, long-dashed line), and similar models but with the addition of a sterile neutrino (right panel), as well as the BG reference cosmology. Bottom panels display rational differences in terms of the 'spoon-like' feature. Halo model predictions are discrepant up to ~ 20% or more, regardless of the particular framework considered, with if compared with numerical results. However, in terms of the characteristic 'spoon-like' feature they appear to be within 2% of our hydrodynamical measurements in the Ly α regime of interest.

work considered – while we need to achieve percentageor subpercentage-level accuracy for meeting the demand of future surveys.

However, analytical frameworks are still somewhat useful because they may provide physical intuition, for example, in interpreting some aspects of the 'spoon-like' feature previously discussed (see in particular Massara et al. 2014) – although one should not forget all the simplifying assumptions that come along with the analytics. To this end, in the language of the halo model, the one-halo term dominates over the two-halo term at scales $k > 1h \text{Mpc}^{-1}$ of interest here; hence, one can just focus on this term to understand the physical meaning of the 'spoon-like' suppression of power, since from our Figures 6 and 7 it is evident that the most relevant part of the feature occurs at $k \gg 1h \text{Mpc}^{-1}$. In principle, in a cosmology with massive neutrinos, one should characterize the contributions to the total matter power spectrum provided by all the relevant individual components (i.e., CDM, baryons, neutrinos; see for example Figures 4 or 7) as well as their cross-correlations; however, at small scales, the neutrino and cross-power spectrum contributions are subdominant, and therefore the main role is played by the combination of baryons and CDM, along with the suppression of power induced by massive neutrinos. Although individual DM halos of all sizes/masses contribute to the 1-halo term, in a CDM-dominated hierarchical structure formation scenario small structures are formed first; this means that in general small-mass halos are more relevant in shaping the one-halo term at high z (when structures are still virializing) than highermass halos. In addition, the free streaming of neutrinos

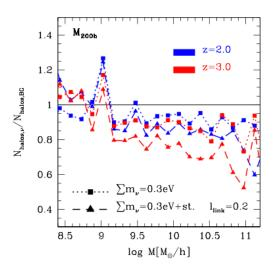


FIG. 9.— Number of ROCKSTAR halos in logarithmic mass bins of $\Delta \log M = 0.15$ at z = 2.0 (blue) and z = 3.0 (red), in a massive neutrino cosmology with $\sum m_{\nu} = 0.3$ eV (squares and dotted lines), and in a model with an additional sterile neutrino so that $N_{\rm eff} = 4.046$ (triangles and dashed lines), normalized by the corresponding number of halos in the reference BG scenario. Halos are extracted from three simulations having a $25h^{-1}{\rm Mpc}$ box size and 256^3 particles per type, as an illustrative example.

damps density fluctuations at small scales, and delays structure formation according to the total mass $\sum m_{\nu}$.

Therefore, while the impact of massive neutrinos and dark radiation on structure formation at small scales depends on a complex combination of aspects (primarily on the joint influence of baryonic physics, gas properties, and nonlinear effects), the general trend is that at any given redshift there is a lack of larger structures in scenarios with $\sum m_{\nu} \neq 0$, with respect to a massless neutrino cosmology – and even more so in nonstandard dark radiation models when $N_{\rm eff} = 4.046$, because in the latter case the delay in the radiation/matter equality is more significant as we explained in Section 3; the fraction of low-mass structures is instead comparable across different cosmological models, but generally with a slightly higher number of low-mass halos when the neutrino mass is increased or $N_{\rm eff} \neq 3.046$ (although for low-mass halos the formation histories are more complex). We address all these aspects in detail in a dedicated forthcoming study, and we anticipate some results in Figure 9 as an illustrative example. Specifically, the figure shows the number of halos N_{halos} in logarithmic mass bins of $\Delta \log M = 0.15$, with M expressed in $h^{-1}M_{\odot}$ units, in a massive neutrino cosmology with $\sum m_{\nu} = 0.3$ eV (squares and dotted lines) and in a model with an additional sterile neutrino so that $N_{\rm eff} = 4.046$ (triangles and dashed lines), normalized by the corresponding halo counts in the reference BG scenario. Two redshifts are considered (z = 2.0 and z = 3.0), as indicated with different colors in the figure. Halos are extracted from three simulations having a $25h^{-1}$ Mpc box size and 256^3 particles per type, with the Robust Overdensity Calculation using K-Space Topologically Adaptive Refinement halo finder (ROCKSTAR; Behroozi et al. 2013), assuming a linking length $l_{link} = 0.2$ and halo masses computed with spherical overdensities according to a density threshold

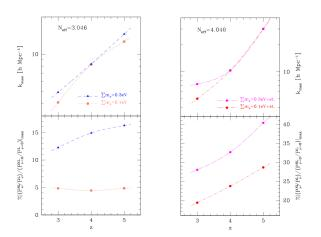


FIG. 10.— Characteristic nonlinear scales for neutrino and dark radiation models, as inferred from the 'spoon-like effect' on the 3D total matter power spectrum. Top panels display the wavenumber $k_{\rm max}$ that corresponds to the minimum of the spoon-like feature. namely, the maximum departure from the corresponding nonlinear massless neutrino cosmology - which identifies the best regime to search for small-scale neutrino or dark radiation imprints on the high-z cosmic web. Bottom panels show the corresponding magnitude of the effect at the given k_{\max} , in percentage ratios, in terms of power spectrum departures from the BG nonlinear expectation. relative to the background (M_{200b}) . Neglecting the dependence on more complex details such as halo identification methods, halo finder algorithms, linking length adopted, or the presence of substructures, the clear trend seen is the suppression of power at the higher end of the mass function previously discussed. Therefore, the 'spoon-like' feature (and in particular its minimum) is directly related to the halo formation times in the massive neutrino and/or dark radiation cosmology, including the small-scale critical effects of baryons; this is why, for example, the minimum of this feature moves to larger scales at smaller redshift, as pointed out before. Hence, this feature defines an interesting characteristic nonlinear scale as we briefly discuss in the last part of this section.

Perhaps surprisingly, halo model predictions of the spoon-like feature appear to be much more accurate than estimates of individual total matter power spectra, as evident from the bottom panels of Figure 8. Those panels display how halo-model-based theoretical predictions differ from analogous measurements of the spoon-like feature from our hydrodynamical simulations, for the same models considered in the top panels. Essentially, in terms of 3D total matter power spectrum ratios in massive and massless neutrino cosmologies (left panel), departures from analytical predictions are within 2% in the Ly α regime of interest, and only slightly higher when sterile neutrinos are also included (right panel). Even more interestingly, at smaller scales in the weak-lensing regime they seem to be more accurate for a massive neutrino cosmology.

4.4. Massive Neutrinos and Dark Radiation: Characteristic Nonlinear Scales

The 'spoon-like' feature previously discussed, as well as its close relation with halo formation times and hence the building of the halo mass function in massive neutrino cosmologies or dark radiation models, suggests an interesting characteristic nonlinear scale related to active or sterile neutrinos. Specifically, the combination of the

wavenumber k_{max} at which the minimum (i.e., the maximal nonlinear departure from a corresponding massless neutrino cosmology) of this feature occurs and the overall amplitude of the effect across tomographic redshift bins could be useful for identifying unique signatures of massive neutrinos and dark radiation that cannot be easily mimicked, along with preferred scales where a neutrino mass detection may be feasible. Figure 10 shows an example of this scale as measured from our hydrodynamical simulations, for massive neutrino cosmologies with $\sum m_{\nu} = 0.1$ eV and 0.3 eV (left panels), respectively, and for massive plus sterile neutrino cosmologies with $N_{\rm eff} = 4.046$ (right panels). Line styles are the same as in Figures 6 and 7, and refer to identical models. Specifically, the top panels display k_{max} at which the minimum of the 'spoon-like feature' occurs, as a function of redshift. The bottom panels show the magnitude of this effect at the corresponding k_{\max} , namely, the actual nonlinear departure in terms of the total matter power spectrum (in percentage), with respect to a massless neutrino cosmology. The small-scale regime identified by $k_{\rm max}$ is where the effect of massive neutrinos is much more pronounced, and therefore it represents the most sensitive place to search for neutrino signatures; clearly, this regime requires an accurate control over systematics and in particular over baryonic physics, which plays a critical role here. The close connection with halo formation times at high redshift makes this scale interesting, especially for $Ly\alpha$ -forest-related studies, because it is at high z where most of the difference between standard and nonstandard cosmological scenarios lies. Therefore, the combination of the maximal amplitude and position of the spoon-like feature in tomographic redshift bins and its close connection with halo formation times can be useful for identifying unique neutrino imprints on the cosmic web that, in turn, can define or constrain neutrino key properties, distinguish nonstandard scenarios from standard models, and help in disentangling possible degeneracies. Next, we investigate how the spoon-like feature propagates into the 1D flux power spectrum.

5. NONLINEAR EVOLUTION WITH MASSIVE NEUTRINOS AND DARK RADIATION: FLUX POWER SPECTRUM

The 1D flux power spectrum represents a key $Ly\alpha$ forest observable, being highly sensitive to a wide range of cosmological and astrophysical parameters and neutrino masses – as the neutrino free streaming induces a characteristic redshift- and mass-dependent suppression of power that also affects the properties of the transmitted flux fraction. At small scales, its use remains still limited owing to the nontrivial impact of nonlinearities and baryonic physics; a careful modeling thus requires sophisticated high-resolution hydrodynamical simulations. Currently, there is strong interest in understanding the small-scale properties of the 1D flux power spectrum and in characterizing the impact of neutrinos and dark radiation on its shape and amplitude. This is precisely the goal of this section. After recalling some useful theoretical background and the connection with the matter power spectrum, we present measurements of the smallscale 1D flux power spectrum in the presence of massive neutrinos and dark radiation as derived from our new simulation suite and quantify the small-scale tomographic imprints of neutrinos (active and sterile) on the transmitted flux. We also show how the 'spoon-like' feature induced by massive and/or sterile neutrinos on the matter power spectrum propagates into the IGM flux, and we conclude by pointing out relevant nonlinear scales where the sensitivity to massive neutrinos and dark radiation is maximized in terms of the 1D flux statistics.

5.1. Flux Power Spectrum: Theoretical Aspects

We are interested in the flux power spectrum of the redshift-space fluctuation $\delta_{\mathcal{F}}$, which at small scales depends on the complicated nonlinear evolution of the IGM and is not simply related to the total matter power spectrum, due to nonlinearities in the flux-density relation. The flux overdensity $\delta_{\mathcal{F}}$ is defined as

$$\delta_{\mathcal{F}} = \mathcal{F}/\bar{\mathcal{F}} - 1, \qquad (3)$$

where $\mathcal{F} = \exp(-\tau)$ is the transmitted Ly α flux treated as a continuum field, $\bar{\mathcal{F}}$ is the mean flux, and τ is the IGM optical depth. The 3D flux power spectrum is simply the Fourier transform of $\delta_{\mathcal{F}}$ (indicated with the tilde symbol), namely,

$$P_{\mathcal{F}}^{3\mathrm{D}}(k,\mu,z) = |\tilde{\delta}_{\mathcal{F}}(k,\mu,z)|^2 \tag{4}$$

with $k^2 = k_{\parallel}^2 + k_{\perp}^2$, $\mu = k_{\parallel}/k$, and k the Fourier wavevector decomposed in its parallel (k_{\parallel}) and perpendicular (k_{\perp}) components along and across the line of sight (LOS) from the observer to the source. The connection with the 1D flux power spectrum is given by

$$P_{\mathcal{F}}^{1\mathrm{D}}(k_{\parallel},z) = \frac{1}{2\pi} \int_0^\infty k_{\perp} P_{\mathcal{F}}^{3\mathrm{D}}(k_{\parallel},k_{\perp},z) \mathrm{d}k_{\perp}.$$
 (5)

The flux \mathcal{F} that defines $\delta_{\mathcal{F}}$ is estimated via the optical depth τ , that at redshift z can be expressed as (Peebles 1993):

$$\tau(u,z) = \frac{\sigma_{0\alpha}c}{H(z)} \int_{-\infty}^{+\infty} n_{\rm HI}(x,z) \mathcal{G}[u - x - v_{\rm p\parallel}(x,z), \Sigma(x,z)] \mathrm{d}x$$
(6)

with u and x the redshift- and real-space coordinates, respectively, $\sigma_{0\alpha}$ the hydrogen Ly α cross section, c the speed of light in vacuum, H(z) the Hubble parameter at z, $n_{\rm HI}(x, z)$ the neutral hydrogen density in real space, $v_{\rm p\parallel}(x, z)$ the IGM peculiar velocity along the LOS, $\Sigma(x, z)$ the IGM velocity dispersion in units of c, and \mathcal{G} the Voigt profile. The neutral hydrogen density in real space $n_{HI}(x, z)$ depends on the mean IGM density and on the hydrogen photoionization rate, as well as on the IGM temperature and overdensity. The IGM velocity dispersion is defined as

$$\Sigma(x,z) = \sqrt{\frac{2k_{\rm B}T(x,z)}{mc^2}} \tag{7}$$

with T(x, z) the IGM temperature and $k_{\rm B}$ the Boltzmann constant, and in general the Voigt profile is is well approximated by the Gaussian:

$$\mathcal{G} = \frac{1}{\Sigma\sqrt{\pi}} \exp\left\{-\left[(u - x - v_{\mathrm{p}\parallel})/\Sigma\right]^2\right\}$$
(8)

in the regime of interest of the $Ly\alpha$ forest.⁴ In this work,

we accurately estimate $\tau(u, z)$ at any z directly from our hydrodynamical simulations, by computing $n_{\rm HI}(x, z)$, $v_{\rm p\parallel}(x, z)$, and T(x, z) at each redshift interval with SPH techniques.

5.2. Connections with the Matter Power Spectrum

At small scales, the flux power spectrum can only be accurately estimated via high-resolution hydrodynamical simulations, because the properties of the Ly α flux distribution depend on the complex IGM spatial distribution, peculiar velocity field, and thermal properties of the gas. The connection with the total matter power spectrum requires detailed knowledge of the gas-to-matter and peculiar velocity biases, of the nature of the ionizing background radiation, of the fluctuations in the temperature– density relation of the gas and its evolution, and so forth. However, at sufficiently larger scales, the connection with the underlying matter density field is much simpler and can be treated with linear theory. Specifically, at large scales, the flux overdensity can be expressed in its most general form as

$$\delta_{\mathcal{F}} = b_{\mathcal{F},\delta}\delta + b_{\mathcal{F},\eta}\eta + b_{\mathcal{F},\Gamma}\delta_{\Gamma},\tag{9}$$

where we dropped for simplicity of notation the understood redshift dependence. In the previous expression, δ is the corresponding mass density fluctuation (the trace of the shear field), $b_{\mathcal{F},\delta}$ is the density bias, $\eta = f(\Omega)\mu^2\delta$ is the dimensionless gradient of the average peculiar velocity $v_{\text{p}\parallel}$ along the LOS, $b_{\mathcal{F},\eta}$ is the peculiar velocity gradient bias, $b_{\mathcal{F},\Gamma}$ is the radiation bias, and δ_{Γ} is the radiation fluctuation of the photoionization rate. Note that $f(\Omega) = d \log D(a)/d \log a$, with D(a) the growth factor. Note also that, as suggested by Arinyo-i-Prats et al. (2015), one can express the various bias parameters in a more physical way, in terms of the effective optical depth τ_{eff} defined such that $\langle \mathcal{F} \rangle = \exp[-\tau_{\text{eff}}(z)]$. Neglecting radiation bias, the linear power spectrum of the transmitted fluctuation $\delta_{\mathcal{F}}$ is:

$$P_{\mathcal{F}}^{3\mathrm{D,L}}(k,\mu,z) = b^2(k,\mu,z)P^{3\mathrm{D,L}}(k,z) + N_0 \qquad (10)$$

where $P^{3D,L}(k,z)$ is the 3D linear total matter power spectrum discussed in Section 3, N_0 is a shot-noise term, and

$$b(k,\mu,z) = b_{\mathcal{F},\delta}[1+\beta\mu^2] \tag{11}$$

with β the redshift distortion parameter, defined as

$$\beta = b_{\mathcal{F},\eta} f(\Omega) / b_{\mathcal{F},\delta}.$$
 (12)

In the small-scale nonlinear regime, an analytical modeling of the flux power spectrum can be attempted by multiplying the 3D linear flux power spectrum (10) by a term $D(k, \mu, z)$ that can be arbitrarily complicated, involving a large number of free parameters that need to be calibrated from simulations; see McDonald et al. (2005) and Arinyo-i-Prats et al. (2015) for some examples.

5.3. Neutrino and Dark Radiation: Effects on the Nonlinear 1D Flux Power Spectrum

Accurately measuring the full shape, amplitude, and tomographic evolution of the small-scale flux power spectrum is fundamental for inferring key properties on the formation and growth of structures, and for constraining cosmological parameters and the neutrino mass. This is

⁴ For clarity of notation, in the latter expression for \mathcal{G} we have dropped the understood dependencies on u, x, and z.

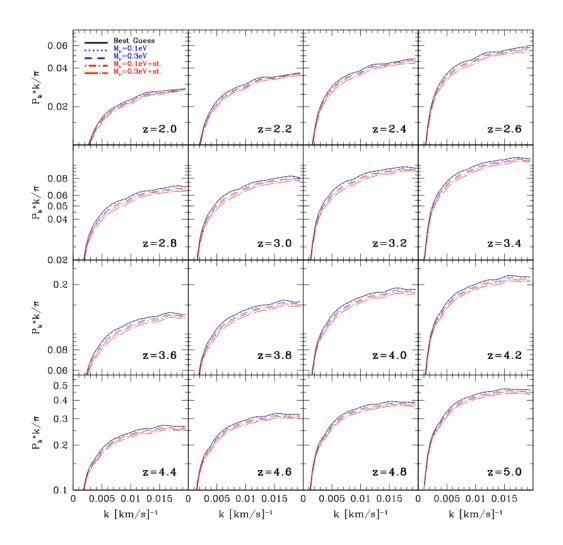


FIG. 11.— Tomographic evolution of the shape and amplitude of the 1D flux power spectrum as computed from our high-resolution hydrodynamical simulations, ranging from z = 2.0 (top left panel) to z = 5.0 (bottom right panel), in redshift intervals of $\Delta z = 0.2$. All the measurements are averaged over 10,000 mock absorption spectra per redshift interval, constructed from our simulation snapshots. Besides the reference BG model (solid lines), two massive neutrino cosmologies and two dark radiation scenarios are also considered, as specified in the figure with different line styles. In particular, models with nonstandard N_{eff} values are clearly distinguishable from the reference Planck (2015) cosmology on the basis of this 1D statistic, and the sensitivity appears to be maximal around $z \sim 3$.

particularly relevant, in view of upcoming high-quality data from the SDSS-IV eBOSS, and for future largervolume surveys such as DESI. The best and most accurate way to achieve this task is via high-resolution hydrodynamical simulations, which properly account for the complicated interplay between baryonic physics, IGM thermal properties, neutrino and dark radiation effects, and nonlinearities due to small-scale clustering.

Figure 11 shows examples of such measurements from our high-resolution simulation suite for the BG cosmology (solid lines), for two massive neutrino models with total mass $\sum m_{\nu} = 0.1$ eV (dotted) and $\sum m_{\nu} = 0.3$ eV (dashed), respectively, and for two dark radiation scenarios that in addition also contain a massless sterile neutrino so that $N_{\text{eff}} = 4.046$ (short and long dashed?dotted lines). The various panels display the tomographic evolution in redshift intervals, ranging from z = 2.0 (top left panel) to z = 5.0 (bottom right panel), in intervals of $\Delta z = 0.2$; note that the wavevector k is now

expressed in $(km/s)^{-1}$. Measurements are averaged over 10,000 mock quasar absorption spectra per redshift interval, constructed from our simulation snapshots by extracting the same number of random skewers along the LOS with the methodology briefly explained before in Section 2. All the spectra here are rescaled in terms of an effective optical depth $\tau_{\rm eff}(z) = \tau_{\rm A}(1+z)^{\tau_{\rm s}}$ at any given redshift, with $\tau_{\rm A} = 0.0025$ and $\tau_{\rm s} = 3.7$ at z = 3. The adjustment of the UV background allows one to reproduce an observed mean flux level compatible with the observation of the high-z IGM (Becker et al. 2011) and is now standard procedure. From the figure, the evolution of the flux power spectrum shape across different cosmic epochs is clearly visible, and although departures from BG measurements are relatively small for small neutrino masses, additional dark radiation scenarios with a nonstandard number of effective neutrino species are neatly distinguishable on the basis of P_F^{1D} . In particular, we note that when $N_{\text{eff}} = 4.046$ deviations from the ref-

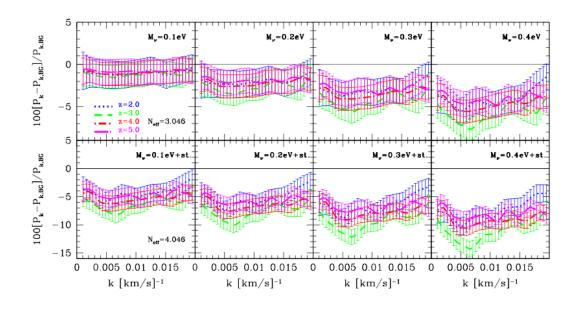


FIG. 12.— 'Spoon-like' effect in the transmitted $Ly\alpha$ flux, induced by the presence of massive ($N_{\rm eff} = 3.046$; top) and massive plus sterile neutrinos ($N_{\rm eff} = 4.046$; bottom). The various panels show ratios of 1D flux power spectra, expressed in percentage, with respect to the reference BG model. The summed neutrino mass is fixed within a given panel (i.e., $\sum m_{\nu} = 0.1, 0.2, 0.3, 0, 4$ eV, respectively), while the redshift varies as z = 2, 3, 4, 5 – indicated with different line styles. Error bars are 1σ deviations computed from 10,000 simulated skewers at each z. Interestingly, around $z \sim 3$ the sensitivity to neutrino and dark radiation effects appears to be maximal.

erence BG model appear to be most significant around $z \sim 3$ (most prominent suppression of power); this is related to the halo formation times in different cosmological scenarios, as discussed in Section 4.4, suggesting that this redshift window provides an optimal benchmark for disentangling alternative models. Note that the normalization convention adopted here (denoted as 'UN') is such that the various σ_8 values at z = 0 in nonstandard cosmologies differ from Planck (2015) measurements, depending on the degree of neutrino mass and dark radiation components – in order to clearly isolate the effect of neutrinos and/or dark radiation from other possible degeneracies.

The characteristic effect of massive and/or additional sterile neutrinos on the transmitted $Ly\alpha$ forest flux can be appreciated more clearly from Figures 12 and 13; in analogy to what was done in Section 4 with the nonlinear matter power spectrum (see in particular Figures 6 and 7), we now plot nonlinear $P_{\mathcal{F}}^{1D}$ ratios (in percentage), with respect to the BG reference cosmology. Specifically, Figure 12 shows those ratios for a fixed total neutrino mass within a given panel (i.e., $\sum m_{\nu} = 0.1, 0.2, 0.3, 0, 4 \text{ eV}$, respectively) at various redshift intervals (z = 2, 3, 4, 5), indicated with different line styles. In the top panels $N_{\text{eff}} = 3.046$, while in the bottom ones a massless sterile neutrino is also added so that $N_{\rm eff} = 4.046$. Error bars are 1σ estimates derived from 10,000 simulated skewers at fixed redshift. As clearly visible from the figure, the global suppression of power induced by massive neutrinos on the flux power spectrum is most significant for larger neutrino masses and appears to be slightly more enhanced when a sterile neutrino is also added. Interestingly, we find that around $z \sim 3$ the sensitivity to neutrino and dark radiation effects is much stronger; in fact, at scales $k \sim 0.006 \, [\text{km/s}]^{-1}$ deviations

from the BG cosmology reach up to ~ 6% and ~ 11% at z = 3.0 when $\sum m_{\nu} = 0.3$ eV and $\sum m_{\nu} = 0.4$ eV, respectively – even in the presence of a sterile neutrino. Moreover, we note that when the neutrino mass is small ($\sum m_{\nu} = 0.1$ eV), an additional sterile neutrino causes a significant difference in the flux (compare, e.g., the top and bottom left panels of the figure), but when the neutrino is somehow masked by the impact induced by the active ones on the Ly α flux – see, e.g., the case of $\sum m_{\nu} = 0.4$ eV, top and bottom right panels.

Figure 12 contains similar information to Figure 11, but now the redshift is fixed within a given panel, while the total neutrino mass is let vary inside individual panels. Models with $N_{\rm eff} = 3.046$ (i.e., massive neutrino cosmologies) are displayed in the top part of the figure, and nonstandard dark radiation scenarios ($N_{\rm eff} = 4.046$, dark radiation models) are shown in the bottom part. In this way, one can neatly appreciate the tomographic redshift evolution of the shape and amplitude of the 1D flux power spectrum as a function of the summed neutrino mass, or the impact on $P_{\mathcal{F}}^{\rm 1D}$ due to the addition of a sterile neutrino to the three-massive-neutrino model: the characteristic effect of the neutrino free streaming on the shape of the flux power spectrum and its evolution are clearly mapped.

Figure 11 and 12 essentially display the 'spoon-like' effect in terms of the flux power spectrum, or in other words, they explicitly show how the 'spoon-like' feature induced by massive and/or sterile neutrinos on the matter power spectrum propagates into the IGM flux at small scales. Although less clearly distinguishable in terms of flux power spectrum, it appears that the 'spoon-like' feature has a minimum at scales $k \sim 0.005$ [km/s]⁻¹ – corresponding to $k \sim 0.575$ hMpc⁻¹ according to our

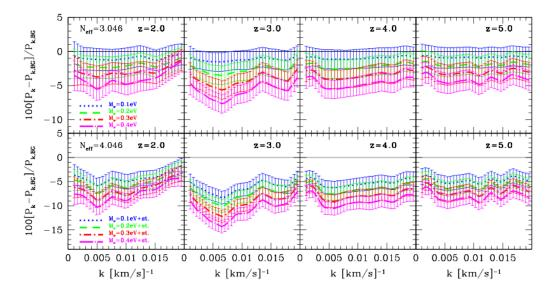


FIG. 13.— Tomographic redshift evolution of the shape and amplitude of the 1D flux power spectrum for different neutrino mass values (top panels), or when a sterile neutrino is also added to the three-massive-neutrino model (bottom panels). See the text for more details.

reference Planck (2015) cosmology – and then an upturn at smaller scales. Hence, this particular k interval defines a preferential scale for massive neutrinos and dark radiation where the sensitivity to neutrino and dark radiation effects is maximal; this scale falls essentially in the middle of the Ly α regime as mapped, for example, by eBOSS (gray areas in Figures 2-8), and therefore the small-scale 1D flux power spectrum of the Ly α forest is an excellent probe of neutrino and dark radiation effects, which in principle can disentangle degeneracies and provide robust parameter and neutrino mass constraints in synergy with lower-z tracers. Our results also indicate that the study of the high-redshift cosmic web at $z \sim 3$ may provide the best sensitivity to neutrino and dark radiation effects on the IGM.

6. IMPACT OF MASSIVE NEUTRINOS AND DARK RADIATION ON IGM PROPERTIES

Finally, we briefly address how the basic properties of the IGM are affected by the presence of massive neutrinos and additional dark radiation components, by considering the characteristic IGM temperature–density relation. This is particularly relevant for galaxy formation studies, as active or sterile neutrinos may determine changes in the status of the gas at high z, and thus impact the formation of structures at Galactic scales. Our findings suggest that the temperature–density relation is only marginally affected, with very minor modifications at small scales.

6.1. The IGM Temperature–Density Relation

A detailed knowledge of the thermal and ionization history of the IGM is required in order to improve the robustness of all Ly α -based studies; in fact, the IGM thermal status is one of the main causes of systematics in the flux power spectrum determinations discussed in the previous section. It is therefore relevant to address what modifications – if any – are caused by massive neutrinos or nonstandard radiation components on the gas

distribution. At high redshift, the IGM is highly ionized by the UV background produced by galaxies and quasars and then becomes gradually neutral at decreasing z. In particular, the IGM probed by the $Ly\alpha$ forest consists of mildly nonlinear gas density fluctuations, with the gas tracing the DM and being photoionized and heated by the UV background. The general assumption is that the gas is in photoionization equilibrium with the UV background, and therefore it can be described by an optical depth $\tau(z)$ that depends on the evolving photoionization rate (see Equation 6). The optical depth for $Ly\alpha$ absorption is proportional to the neutral hydrogen density. The photoionization heating and the cooling produced by the underlying expansion of the universe cause the IGM gas density (ρ) and temperature (T) to be closely related, except where mild shocks heat the gas, so that in low-density regions the following redshift-dependent polytropic power-law temperature-density relation holds (Katz et al. 1996):

$$T(z) = T_0(z) \left[\frac{\rho(z)}{\rho_0(z)} \right]^{\gamma(z)-1}.$$
 (13)

In Equation (13), T_0 and ρ_0 are the gas mean temperature and density, respectively, and the parameter γ is a function of redshift, reionization history model, and spectral shape of the UV background. The previous equation can readily been recast as

$$\log T(z) = \log T_0(z) + [\gamma(z) - 1] \log \delta(z), \quad (14)$$

where $\delta = \rho/\rho_c$, with ρ_c being the critical density. This is the form we will use next, to perform a simple linear fit for T_0 and γ to our simulated data at different redshifts.

6.2. Neutrino and Dark Radiation Effects on the IGM Temperature–Density Relation

Figure 14 shows examples of the $T - \rho$ relation as measured from our high-resolution hydrodynamical simulations at different redshifts (z = 2, 3, 4). This is achieved

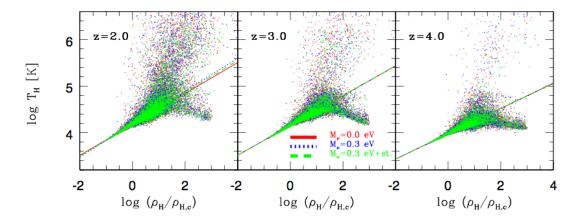


FIG. 14.— Examples of the $T - \rho$ relation as measured from our high-resolution hydrodynamical simulations at different redshifts (z = 2, 3, 4). Red solid lines and points refer to the BG fiducial model; blue dotted lines and points are for a massive neutrino cosmology with $\sum m_{\nu} = 0.3$ eV; green dotted lines and points correspond to a dark radiation model having an additional sterile neutrino, so that $N_{\text{eff}} = 4.046$. Modifications to the $T - \rho$ relation induced by active or sterile neutrinos appear to be very marginal.

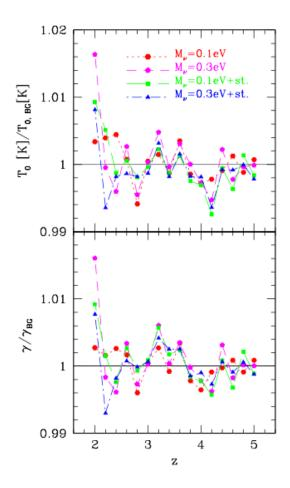


FIG. 15.— Best-fit values of T_0 (top panel) and γ (bottom panel) at various redshifts for different cosmological models – as displayed in the figure with different line styles – normalized by the corresponding results in the BG fiducial cosmology. The values of T_0 and γ are obtained by performing the simple linear fit (14) to a subsample of particles extracted at each z from simulation snapshots. Most of the differences occur around z = 2.

by extracting a subsample of particles at each z from simulation snapshots and then computing the relevant IGM quantities that enter in Equation (13) with standard SPH techniques. In the plot, besides the reference (BG) cosmology (red solid lines and points), we display results from a massive neutrino cosmology with total mass $\sum m_{\nu} = 0.3$ eV (blue dotted lines and points) and from a dark radiation model with the same total neutrino mass but also with a sterile neutrino so that $N_{\rm eff} = 4.046$ (green dotted lines and points). The linear fit (14) is performed, in order to infer the best-fit values of T_0 and γ for the different models. In particular, $T_0(z=3) = 15,000$ and $\gamma(z = 3) = 1.3$ for the BG cosmology – which is actually assumed by construction (see Table 1), in order to be consistent with recent IGM observational data. As one can notice from the various panels, the presence of massive neutrinos or an additional dark radiation component has only a very small effect on this relation, showing most of the differences around z = 2.

To better quantify the impact of active or sterile neutrinos on the $T-\rho$ relation, in Figure 15 we display ratios of the parameters T_0 (top panel) and γ (bottom panel) with respect to the BG fiducial cosmology, as a function of redshift. The models considered are those studied in Section 5. As evident from the figure, the most notable differences occur around $z \sim 2$, but in general the impact on both T_0 and γ is very small, regardless of the redshift interval considered. Although differences in terms of the $T-\rho$ relation appear to be only marginal, accurately modeling the IGM (particularly in the presence of massive neutrinos and dark radiation) is a crucial aspect in order to extract reliable cosmological information from this high-redshift probe and from the $Ly\alpha$ forest. To this end, we will present a more detailed study focused on the high-z properties of the IGM in the presence of massive neutrinos in a companion publication.

7. CONCLUSION

Determining the absolute neutrino mass scale, hierarchy, and number of effective neutrino species – as well as the impact of neutrinos on cosmic structures – is one of the greatest challenges in present-day cosmology, in strong synergy with particle physics. Current cosmological upper bounds on the summed neutrino mass from a variety of cosmological probes are approaching the limit of $\sum m_{\nu} \sim 0.1$ eV, close to excluding the inverted hierarchy (Seljak et al. 2005, 2006; McDonald et al. 2006; Riemer-Sørensen et al. 2014; Palanque-Delabrouille et al. 2015a,b; Rossi et al. 2015; Planck Collaboration et al. 2016a; Cuesta et al. 2016; Alam et al. 2017; Simpson et al. 2017; Vagnozzi et al. 2017). Ruling out one of the neutrino hierarchies would have a dramatic impact in particle physics, as its knowledge will complete the understanding of the neutrino sector and shed light onto leptogenesis, baryogenesis, and the origin of mass. This is why pursuing the physics associated with neutrino mass is currently considered one of the five major science drivers, as highlighted in the report of the 2014 USA Particle Physics Project Prioritization Panel (Abazajian et al. 2015a,b).

Data from ongoing and future large-volume cosmological surveys such as eBOSS (Dawson et al. 2016; Blanton et al. 2017), Dark Energy Survey (The Dark Energy Survey Collaboration 2005), DESI (Levi et al. 2013), and LSST (LSST Dark Energy Science Collaboration 2012), as well as Stage IV CMB experiments and 21 cm probes, are expected to significantly improve the present bounds on $\sum m_{\nu}$ and N_{eff} . For example, by combining observa-tions from the SDSS-IV eBOSS, the Dark Energy Survey, and Planck, one can potentially obtain $\sigma(\sum m_{\nu}) = 0.03$ eV at 68% CL (Zhao et al. 2016) and in principle distinguish among the two neutrino mass hierarchies. Forecasts for DESI are even more promising: measuring the sum of neutrino masses with an uncertainty of 0.020 eV for $k_{\rm max} < 0.2 h {\rm Mpc}^{-1}$ can be achieved (DESI Collaboration et al. 2016a), and it will be sufficient to make the first direct detection of $\sum m_{\nu}$ at 3σ significance and rule out the IH at 99% CL if the hierarchy is normal and the masses are minimal.

The ability to reach small scales is a directly related synergetic aspect, which will also be crucial in the next few years. Adding small-scale observations will in fact allow one to break degeneracies and contribute to tightening neutrino mass and dark radiation constraints derived from LSS probes. A better understanding of smallscale physics could also shed light onto current discrepancies between predictions from simulations and small-scale observations, such as the missing satellite problem, the cusp-core problem, and the dwarf satellite abundance. Currently, reaching small scales is still limited by the uncertainty on nonlinear structure formation and on the modeling and impact of baryonic physics; neutrino and dark radiation effects are additional complications on top of the previous ones. At the moment, only weak-lensing measurements and $Ly\alpha$ forest probes are already capable of accessing such scales. In particular, the $Ly\alpha$ forest is a unique high-redshift probe with a remarkable potential for constraining neutrino masses: it provides among the strongest reported constraints in the literature on the summed neutrino mass and the number of effective neutrino species (Seljak et al. 2005; Palanque-Delabrouille et al. 2015a,b; Rossi et al. 2015).

However, the robustness of $\sum m_{\nu}$ and N_{eff} bounds depends on a combination of factors and deserves further attention and additional theoretical understanding of the effect of neutrinos at small scales. Our study was an effort in this direction, with a focus on the small-scale high-

z cosmic web and on the impact of massive neutrinos and dark radiation on the main Ly α forest observables: the Ly α forest offers a great potential for constraining cosmological parameters and neutrino masses, but it is still poorly investigated in such a regime – where baryonic effects are significant. In particular, we focused here on small neutrino masses $\sum m_{\nu} = 0.1$ eV approaching the normal mass hierarchy limit, as well as nonstandard models with a sterile neutrino so that $N_{\rm eff} = 4.046$, and carried out a detailed study of their impact on the smallscale matter and flux power spectra and on IGM properties. We also searched for unique signatures imprinted by these particles (and by extra radiation) on the cosmic web that cannot be easily mimicked, along with preferred scales where a neutrino mass detection may be feasible.

To this end, we have devised a new state-of-the-art, larger suite of hydrodynamical simulations with massive neutrinos and dark radiation (Sejong Suite; G. Rossi 2017, in preparation), where neutrinos are treated with SPH techniques as an additional component via a particle-based implementation – a methodology now common to several related studies (i.e., Viel et al. 2010; Villaescusa et al. 2014, 2017; Castorina et al. 2015; Carbone et al. 2016). For the present work, we have used a subset of the suite that contains different degrees of neutrino masses $(\sum m_{\nu} = 0.1, 0.2, 0.3, 0.4 \text{ eV})$ and an additional massless sterile neutrino thermalized with active neutrinos – see Tables 1 and 2. Some visualization of the cosmic web as seen in its gaseous component from our simulation snapshots was provided in Figure 1, and further details on the simulations were given in Section 2.

After recalling some relevant linear theory aspects concerning how the combined presence of massive neutrinos and dark radiation alters the linear matter and angular power spectra and their shapes (Section 3; Figures 2 -4), we turned our attention to fully nonlinear scales. In Section 4, we have shown that it is imperative to account for nonlinear effects and baryonic physics, in order to reliably characterize the impact of massive neutrinos and dark radiation at scales relevant for the Ly α forest. This was done by accurately measuring the small-scale nonlinear 3D matter power spectrum from our novel simulation suite and by characterizing its shape and tomographic evolution in the presences of massive neutrinos and dark radiation (Figure 5) – an essential step for characterizing the growth of structures in the nonlinear regime. We have then revisited the 'spoon-like' effect in presence of baryons, neutrinos, and dark radiation (Figures 6 and 7), provided some further theoretical insights based on the halo model (Figures 8 and 9), and identified the most relevant nonlinear scales where the sensitivity to massive neutrinos and dark radiation is maximized. Our findings suggested that at $k \sim 5h \text{Mpc}^{-1}$ the suppression of power induced by $\sum m_{\nu} = 0.1$ eV neutrinos on the matter power spectrum can reach up to ~ 4% at $z \sim 3$, if compared with a massless neutrino cosmology – while the suppression is even more pronounced ($\sim 10\%$) when a massless sterile neutrino is included. Combining the amplitude and exact location of the minimum of the 'spoon-like' feature can therefore define a characteristic nonlinear scale, useful for identifying neutrino and dark radiation effects (Figure 10). Perhaps surprisingly, we have also found good agreement (at the 2% level) be-

tween our simulation measurements in the $Ly\alpha$ regime and some analytic predictions for the 3D total matter power spectrum.

Next, we have computed the small-scale 1D flux power spectrum, a key $Ly\alpha$ forest observable highly sensitive to a wide range of cosmological and astrophysical parameters, as well as neutrino masses. We accurately measured the tomographic evolution of its shape and amplitude in massive neutrino cosmologies and dark radiation models with $N_{\text{eff}} = 4.046$ (Figure 11) and quantified the smallscale imprints of neutrinos (active and sterile) on the transmitted $Ly\alpha$ flux at various redshifts. This is a crucial aspect, as the small-scale $P_{\mathcal{F}}^{1D}$ allows one to infer key properties on the formation and growth of structures at high z, besides the ability to constrain neutrino masses. We then showed how the 'spoon-like' feature induced by massive and/or sterile neutrinos on the matter power spectrum propagates into the IGM flux (Figures 12 and 13) and found that deviations from the reference BG model appear to be most significant around $z \sim 3$, thus suggesting that the IGM at $z \sim 3$ is an ideal place for constraining the properties of active and sterile neutrinos. We also found that the best sensitivity to neu-trino mass effects in terms of $P_{\mathcal{F}}^{1D}$ (i.e., minimum of the 'spoon-like' feature as seen in the transmitted IGM flux) is achieved at scales $k \sim 0.005 \, [\text{km/s}]^{-1}$ – corresponding to $k \sim 0.575 \ h \text{Mpc}^{-1}$ in the reference Planck (2015) cosmology: this k-limit falls in the middle of the Ly α regime as mapped, for example, by eBOSS (gray areas in Figures 2-8), thus making the small-scale 1D flux power spectrum an excellent probe for detecting neutrino and dark radiation effects in the $Ly\alpha$ forest.

Finally, in Section 6 we briefly addressed how the basic properties of the IGM are affected by the presence of massive neutrinos and additional dark radia-

- Abazajian, K. N., Arnold, K., Austermann, J., et al. 2015, Astroparticle Physics, 63, 66
- Abazajian, K. N., Arnold, K., Austermann, J., et al. 2015, Astroparticle Physics, 63, 55
- Abazajian, K., Switzer, E. R., Dodelson, S., Heitmann, K., & Habib, S. 2005, Phys. Rev. D, 71, 043507
- Abe, K., Abgrall, N., Aihara, H., et al. 2011, Nuclear Instruments and Methods in Physics Research A, 659, 106
- Ackermann, K.-H., Agostini, M., Allardt, M., et al. 2013,
- European Physical Journal C, 73, 2330
- Adhikari, R., Agostini, M., Ky, N. A., et al. 2017, JCAP, 1, 025
- Agarwal, S., & Feldman, H. A. 2011, MNRAS, 410, 1647
- Alam, S., Ata, M., Bailey, S., et al. 2017, MNRAS, 470, 2617 Ali-Haïmoud, Y., & Bird, S. 2013, MNRAS, 428, 3375 Andreotti, E., Arnaboldi, C., Avignone, F. T., et al. 2011,

- Astroparticle Physics, 34, 822 Archidiacono, M., Brinckmann, T., Lesgourgues, J., & Poulin, V.
- 2017, JCAP, 2, 052
- Arinyo-i-Prats, A., Miralda-Escudé, J., Viel, M., & Cen, R. 2015, JCAP, 12, 017
- Aseev, V. N., Belesev, A. I., Berlev, A. I., et al. 2011, Phys. Rev. D, 84, 112003
- Ata, M., Baumgarten, F., Bautista, J., et al. 2017, arXiv:1705.06373
- Battye, R. A., Moss, A., & Pearson, J. A. 2015, JCAP, 4, 048
- Battye, R. A., & Moss, A. 2014, Physical Review Letters, 112, 051303
- Banerjee, A., & Dalal, N. 2016, JCAP, 11, 015
- Bautista, J. E., Busca, N. G., Guy, J., et al. 2017, A&A, 603, A12
- Behroozi, P. S., Wechsler, R. H., & Wu, H.-Y. 2013, ApJ, 762, 109
- Bhang, H., Boiko, R. S., Chernyak, D. M., et al. 2012, Journal of Physics Conference Series, 375, 042023

tion components, by considering the characteristic IGM temperature-density relation. We found that the impact on $T - \rho$ is only marginal, with very minor modifications at small scales (Figures 14 and 15).

Advancement in the modeling and a careful characterization of small neutrino mass effects on key $Ly\alpha$ observables (particularly on the flux power spectrum) and of possible systematics (notably the impact of the complex small-scale IGM physics) are needed to improve the robustness of all $Ly\alpha$ -based studies. The theoretical effort presented in this work was a step in this direction, functional to sharpen the understanding of the impact of neutrinos and dark radiation on high-redshift cosmic structures at small scales, particularly when the neutrino mass limit approaches the normal mass hierarchy regime $(\sum m_{\nu} \sim 0.1 \text{ eV})$. This is particularly relevant in view of current and upcoming experiments such as eBOSS, DES, DESI, and the LSST, which will provide the best cosmological data to constrain the neutrino mass and possible extra dark radiation components via LSS probes.

This work is supported by the National Research Foundation of Korea (NRF) through nrf-sger 2014055950 funded by the Korean Ministry of Education, Science and Technology (MoEST), and by the faculty research fund of Sejong University in 2016. The numerical simulations presented in this work were performed using the Korea Institute of Science and Technology Information (KISTI) supercomputing infrastructure (Tachyon 2) under allocations KSC-2016-G2-0004 and KSC-2017-G2-0008. We thank the KISTI supporting staff for technical assistance along the way, Volker Springel for making Gadget-3 available, and the referee for her/his valuable comments.

REFERENCES

- Bird, S., Viel, M., & Haehnelt, M. G. 2012, MNRAS, 420, 2551
- Becker, G. D., Bolton, J. S., Haehnelt, M. G., & Sargent,
- W. L. W. 2011, MNRAS, 410, 1096
- Blanton, M. R., Bershady, M. A., Abolfathi, B., et al. 2017, AJ, 154.28
- Boyarsky, A., Ruchayskiy, O., & Shaposhnikov, M. 2009, Annual Review of Nuclear and Particle Science, 59, 191
- Brandbyge, J., & Hannestad, S. 2010, JCAP, 1, 21
- Brandbyge, J., Hannestad, S., Haugbølle, T., & Thomsen, B. 2008, JCAP, 8, 020
- Busca, N. G., Delubac, T., Rich, J., et al. 2013, A&A, 552, A96
- Canetti, L., Drewes, M., Frossard, T., & Shaposhnikov, M. 2013, Phys. Rev. D, 87, 093006
- Canetti, L., Drewes, M., & Shaposhnikov, M. 2013, Physical Review Letters, 110, 061801
- Carbone, C., Petkova, M., & Dolag, K. 2016, JCAP, 7, 034
- Castorina, E., Carbone, C., Bel, J., Sefusatti, E., & Dolag, K. 2015, JCAP, 7, 043
- Cooke, R. J., Pettini, M., Jorgenson, R. A., Murphy, M. T., & Steidel, C. C. 2014, ApJ, 781, 31
- Crocce, M., Pueblas, S., & Scoccimarro, R. 2006, MNRAS, 373, 369
- Croft, R. A. C., Miralda-Escudé, J., Zheng, Z., et al. 2016,
- MNRAS, 457, 3541 Croft, R. A. C., Weinberg, D. H., Bolte, M., et al. 2002, ApJ, 581, 20
- Croft, R. A. C., Weinberg, D. H., Katz, N., & Hernquist, L. 1998, ApJ, 495, 44
- Cuesta, A. J., Niro, V., & Verde, L. 2016, Physics of the Dark Universe, 13, 77
- CUORE Collaboration, Artusa, D. R., Avignone, F. T., III, et al. 2014, arXiv:1402.6072

- Cyburt, R. H., Fields, B. D., Olive, K. A., & Yeh, T.-H. 2015, arXiv:1505.01076
- Cyburt, R. H. 2004, Phys. Rev. D, 70, 023505
- The Dark Energy Survey Collaboration 2005,
- arXiv:astro-ph/0510346Davis, M., Efstathiou, G., Frenk, C. S., & White, S. D. M. 1985,
- ApJ, 292, 371 Dawson, K. S., Kneib, J.-P., Percival, W. J., et al. 2016, AJ, 151,
- 44
- Dawson, K. S., Schlegel, D. J., Ahn, C. P., et al. 2013, AJ, 145, 10 de Haan, T., Benson, B. A., Bleem, L. E., et al. 2016, ApJ, 832,
- 95DESI Collaboration, Aghamousa, A., Aguilar, J., et al. 2016,
- arXiv:1611.00037 DESI Collaboration, Aghamousa, A., Aguilar, J., et al. 2016,
- arXiv:1611.00036
- Dodelson, S., & Widrow, L. M. 1994, Physical Review Letters, 72, 17
- Drewes, M., & Garbrecht, B. 2017, Nuclear Physics B, 921, 250 DUNE Collaboration, Acciarri, R., Acero, M. A., et al. 2015,
- arXiv:1512.06148 Emberson, J. D., Yu, H.-R., Inman, D., et al. 2016,
- arXiv:1611.01545
- Forastieri, F., Lattanzi, M., Mangano, G., et al. 2017, JCAP, 7, 038
- Forero, D. V., Tórtola, M., & Valle, J. W. F. 2014, Phys. Rev. D, 90, 093006
- Gando, A., Gando, Y., Ichimura, K., et al. 2011, Phys. Rev. D, 83, 052002
- Gonzalez-Garcia, M. C., Maltoni, M., & Schwetz, T. 2014,
- Journal of High Energy Physics, 11, 52
- Hinshaw, G., Larson, D., Komatsu, E., et al. 2013, ApJS, 208, 19
- Hou, Z., Reichardt, C. L., Story, K. T., et al. 2014, ApJ, 782, 74 Hui, L., Gnedin, N. Y., & Zhang, Y. 1997, ApJ, 486, 599
- Iršič, V., Viel, M., Haehnelt, M. G., et al. 2017, Phys. Rev. D, 96, 023522
- Iršič, V., Viel, M., Berg, T. A. M., et al. 2017, MNRAS, 466, 4332 KATRIN collaboration 2001, arXiv:hep-ex/0109033
- Katz, N., Weinberg, D. H., & Hernquist, L. 1996, ApJS, 105, 19 Kraus, C., Bornschein, B., Bornschein, L., et al. 2005, European
- Physical Journal C, 40, 447 Lee, K.-G., Hennawi, J. F., Spergel, D. N., et al. 2015, ApJ, 799,
- 196 Lesgourgues, J., Mangano, G., Miele, G., & Pastor, S. 2013,
- Neutrino Cosmology, by Julien Lesgourgues, Gianpiero Mangano, Gennaro Miele, Sergio Pastor, Cambridge, UK: Cambridge University Press, 2013
- Lesgourgues, J., & Pastor, S. 2006, Phys. Rep., 429, 307
- Levi, M., Bebek, C., Beers, T., et al. 2013, arXiv:1308.0847
- Lewis, A., Challinor, A., & Lasenby, A. 2000, ApJ, 538, 473
- Louis, T., Grace, E., Hasselfield, M., et al. 2017, JCAP, 6, 031
- LSST Dark Energy Science Collaboration 2012, arXiv:1211.0310
- Mandelbaum, R., McDonald, P., Seljak, U., & Cen, R. 2003,
- MNRAS, 344, 776 Mangano, G., & Serpico, P. D. 2011, Physics Letters B, 701, 296
- Mangano, G., Melchiorri, A., Mena, O., Miele, G., & Slosar, A. 2007, JCAP, 3, 006
- Mangano, G., Miele, G., Pastor, S., et al. 2005, Nuclear Physics B, 729, 221
- Massara, E., Villaescusa-Navarro, F., & Viel, M. 2014, JCAP, 12, 053
- McDonald, P., Seljak, U., Cen, R., et al. 2005, ApJ, 635, 761
- McDonald, P., Seljak, U., Burles, S., et al. 2006, ApJS, 163, 80

- Mummery, B. O., McCarthy, I. G., Bird, S., & Schaye, J. 2017, MNRAS, 471, 227
- Nollett, K. M., & Steigman, G. 2015, Phys. Rev. D, 91, 083505
- Palanque-Delabrouille, N., Yèche, C., Baur, J., et al. 2015, JCAP, 11,011
- Palanque-Delabrouille, N., Yèche, C., Lesgourgues, J., et al. 2015, JCAP, 2, 045
- Peebles, P. J. E. 1993, Principles of Physical Cosmology by P.J.E. Peebles. Princeton University Press, 1993. ISBN: 978-0-691-01933-8
- Pellejero-Ibanez, M., Chuang, C.-H., Rubiño-Martín, J. A., et al. 2017, MNRAS, 468, 4116
- Peloso, M., Pietroni, M., Viel, M., & Villaescusa-Navarro, F. 2015, JCAP, 7, 001
- Planck Collaboration, Ade, P. A. R., Aghanim, N., et al. 2016, A&A, 594, A13
- Planck Collaboration, Ade, P. A. R., Aghanim, N., et al. 2016, A&A, 594, A20
- Planck Collaboration, Ade, P. A. R., Aghanim, N., et al. 2016, A&A, 594, A21
- Riemer-Sørensen, S., Parkinson, D., & Davis, T. M. 2014, Phys. Rev. D, 89, 103505
- Rossi, G. 2017, in preparation
- Rossi, G., Yèche, C., Palanque-Delabrouille, N., & Lesgourgues, J. 2015, Phys. Rev. D, 92, 063505
- Rossi, G. 2015, Publication of Korean Astronomical Society, 30, 321
- Rossi, G., Palanque-Delabrouille, N., Borde, A., et al. 2014, A&A, 567, AA79
- Saito, S., Takada, M., & Taruya, A. 2008, Physical Review Letters, 100, 191301
- Seljak, U., Makarov, A., McDonald, P., et al. 2005, Phys. Rev. D, 71, 103515
- Seljak, U., Slosar, A., & McDonald, P. 2006, JCAP, 10, 14
- Simpson, F., Jimenez, R., Pena-Garay, C., & Verde, L. 2017, JCAP, 6, 029
- Slosar, A., Iršič, V., Kirkby, D., et al. 2013, JCAP, 4, 026
- Shi, X., & Fuller, G. M. 1999, Physical Review Letters, 82, 2832
- Sievers, J. L., Hlozek, R. A., Nolta, M. R., et al. 2013, JCAP, 10, 060
- Springel, V. 2005, MNRAS, 364, 1105
- Springel, V., Yoshida, N., & White, S. D. M. 2001, New Astronomy, 6, 79
- Takahashi, R., Sato, M., Nishimichi, T., Taruya, A., & Oguri, M. 2012, ApJ, 761, 152
- Upadhye, A., Kwan, J., Pope, A., et al. 2016, Phys. Rev. D, 93, 063515
- Vagnozzi, S., Giusarma, E., Mena, O., et al. 2017, arXiv:1701.08172
- Viel, M., Haehnelt, M. G., & Springel, V. 2010, JCAP, 6, 15
- Villaescusa-Navarro, F., Banerjee, A., Dalal, N., et al. 2017,
- arXiv:1708.01154 Villaescusa-Navarro, F., Marulli, F., Viel, M., et al. 2014, JCAP,
- 3.011Wagner, C., Verde, L., & Jimenez, R. 2012, ApJ, 752, L31
- Walther, M., Hennawi, J. F., Hiss, H., et al. 2017,
- arXiv:1709.07354
- York, D. G., Adelman, J., Anderson, J. E., Jr., et al. 2000, AJ, 120, 1579
- Zhao, G.-B., Wang, Y., Ross, A. J., et al. 2016, MNRAS, 457, 2377