Ongoing astrometric microlensing events of two nearby stars

J. Klüter¹, U. Bastian¹, M. Demleitner¹, J. Wambsganss^{1,2}

- ¹ Zentrum für Astronomie der Univ. Heidelberg, Astronomisches Rechen-Institut, Mönchhofstr. 12, 69120 Heidelberg, Germany e-mail: klueter@ari.uni-heidelberg.de
- International Space Science Institute, Hallerstr. 6, 3012 Bern, Switzerland

Received May 21, 2018; accepted June 14, 2018

ABSTRACT

Context. Astrometric microlensing is an excellent tool to determine the mass of stellar objects. By measuring the astrometric shift of a background source star in combination with precise predictions of its unlensed position and of the lens position, gravitational lensing allows to one determine the mass of the lensing star with a precision of 1 percent, independently of any prior knowledge. Aims. Making use of the recently published Gaia Data Release 2 (Gaia DR2) we predict astrometric microlensing events by foreground stars of high proper motion passing by a background star in the coming years.

Methods. We compile a list of approximately 148,000 high-proper-motion stars within Gaia DR2 with $\mu_{tot} > 150$ mas/yr. We then search for background stars close to their paths and calculate the dates and separations of the closest approaches. Using color and absolute magnitude, we determine approximate masses of the lenses. Finally, we calculate the expected astrometric shifts and magni-

Results. We detect two ongoing microlensing events by the high-proper-motion stars Luyten 143-23 and Ross 322 and predict closest separations of (108.5 ± 1.4) mas in July 2018 and (125.3 ± 3.4) mas in August 2018, respectively. The respective expected astrometric shifts are (1.74 ± 0.12) mas and (0.76 ± 0.06) mas. Furthermore, Luyten 143-23 will pass by another star in March 2021 with a closest separation of (280.1 \pm 1.1) mas, which results in an expected shift of (0.69 \pm 0.05) mas.

Key words. Astrometry – Proper motions– Catalogs – Gravitational lensing: micro

Context. Astrometric microlensing is an excellent tool to determine of a background source star in combination with precise predictic lensing allows to one determine the mass of the lensing star with a Aims. Making use of the recently published Gaia Data Release 2 ground stars of high proper motion passing by a background star in Methods. We compile a list of approximately 148,000 high-prope search for background stars close to their paths and calculate the absolute magnitude, we determine approximate masses of the lense fications of the predicted events.

Results. We detect two ongoing microlensing events by the high-properations of (108.5 ± 1.4) mas in July 2018 and (125.3 ± 3.4) mas shifts are (1.74 ± 0.12) mas and (0.76 ± 0.06) mas. Furthermore, Luseparation of (280.1 ± 1.1) mas, which results in an expected shift.

Key words. Astrometry – Proper motions– Catalogs – Gravitation (280.1 ± 1.1) mas, which results in an expected shift.

Key words in the Milky Way to multiply imaged quasars and giant arcs at cosmological distance scales. When a foreground star ("lens") passes a background star ("source"), two effects can be observed due to gravitational lensing: A magnification of the source (photometric microlensing), and a shift of the source position (astrometric microlensing) whereas more than 10,000 photometric microlensing events have been observed, Ai including a few dozen extrasolar planet detections (e.g. Udalski et al. 2015), astrometric microlensing was detected for the first time only recently (Kains et al. 2017). Due to its dependence on mass, astrometric microlensing is one of the few possibilities to "weigh" stellar objects with a precision of about one percent (Paczynski 1995).

For photometric microlensing, the impact parameter between lens and source needs to be of the order of the angular Einstein radius or smaller (Δθ ≤ 1 θ_E) for measurable effects. Astrometric microlensing can be detected at much larger angular separations between lens and source (i.e., Δθ » 1 θ_E). Furthermore, it is po

tions between lens and source (i.e., $\Delta\theta \gg 1\,\theta_E$). Furthermore, it is possible to *predict* astrometric microlensing events from precise proper motions and positions of lens and source (Paczynski 1995). For the prediction of astrometric events, in particular faint nearby stars with high proper motions are of interest. High proper motions are preferred because the covered area within a given time is larger, and therefore microlensing events are more likely. Furthermore, a high proper motion leads to a significant positional shift on a shorter timescale. Nearby stars are preferred, because their Einstein radius is larger and therefore the expected shift is also larger. Furthermore, faint lenses are favourable, since

the measurement of the source position is less contaminated by the lens. Astrometric microlensing events have already been predicted by, for example, Proft et al. (2011), Sahu et al. (2014) and Mustill et al. (2018). The second data release of Gaia (Gaia DR2, Gaia Collaboration et al. 2018) now provides a highly improved data set for such studies. Not only are the proper motions of the lenses provided by Gaia DR2, but also precise parallaxes which are needed to calculate the mass of the lens afterwards, as well as the proper motion of the source. These large improvements in data quality and quantity lead to much more precise predictions. In addition, the excellent resolution and accuracy of Gaia provides the opportunity to actually measure the predicted shifts of the background sources. The events during the Gaia Mission are therefore of particularly high scientific interest.

This letter is structured as follows: In Section 2 we explain the basics of our method, in Section 3 we present the predicted microlensing events of two nearby stars, and in Section 4 we summarise our results and present conclusions.

2. Method

We use a method similar to that of Proft et al. (2011) in order to search for new astrometric microlensing events. Here we briefly delineate the main steps of our method; the complete method will be detailed in an upcoming paper (Klüter et al. in prep.).

We start with a list of high-proper-motion stars $(\mu_{tot} > 150 \,\mathrm{mas/yr})$ from Gaia DR2 and apply the following quality cuts, using parallax (ϖ) , proper motion (μ) and two Gaia specific columns, to eliminate possibly erroneous data: $\varpi > 8\sigma_{\varpi}$, $\varpi/\mu_{tot} < 0.3 \text{ yr}$ and phot_g_n_obs² · phot_g_mean_flux_over_error > 10⁶

Approximately 148,000 stars fulfill these criteria. For those potential lenses, we search for background stars in a rectangular box defined by the J2015.5 positions and the positions in 50 years, with a box width of $\pm 7^{\prime\prime}$ perpendicular to the direction of the proper motion. In the following, the combination of a high-proper-motion foreground lens and a background source is called "candidate". The source parameters are labelled with the prefix "Sou_". To avoid binary stars in our candidate list, we exclude common proper motion pairs. Using the *Gaia* DR2 positions, proper motions, and parallaxes, we then determine the minimum separation between source and lens, and the epoch of closest approach for roughly 68,000 candidates.

In order to obtain a realistic value for the expected astrometric shifts of our candidates, we estimate an approximate mass for the lens in the following way. We sort the potential lenses into the three classes; white dwarfs (WD), main sequence (MS) stars, and red giants (RG), by using the following cuts:

WD:
$$G_{BP,abs} \ge 4 \cdot (G - G_{RP})^2 + 4.5 \cdot (G - G_{RP}) + 6$$

 $RG: G_{BP,abs} \le -3 \cdot (G - G_{RP})^2 + 8 \cdot (G - G_{RP}) - 1.3,$ (1)

where $G_{BP,abs}$ is the absolute G_{Bp} magnitude. For white dwarfs and red giants, we use approximate masses of $(0.65 \pm 0.15) M_{\odot}$ and $(1.0 \pm 0.5) M_{\odot}$, respectively. For MS stars we use the following relation with absolute G magnitude (G_{abs}) , determined from a list of temperatures and stellar radii for different stellar types (Pecaut & Mamajek 2013), the translation between Gaia and Johnson filters (Jordi et al. 2010), and mass-luminosity relations (Salaris & Cassisi 2005):

$$(G_{abs} < 8.85):$$

$$\log\left(\frac{M}{M_{\odot}}\right) = 0.00786 G_{abs}^{2} - 0.290 G_{abs} + 1.18$$

$$(8.85 < G_{abs} < 15):$$

$$\log\left(\frac{M}{M_{\odot}}\right) = -0.301 G_{abs} + 1.89$$

$$(15 < G_{abs}):$$

$$M = 0.07 M_{\odot},$$

$$(2)$$

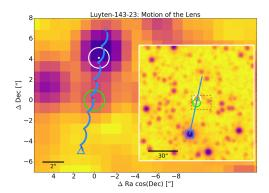
The first two relations are due to different slopes in the massluminosity relations, and the third one is for brown dwarfs. For MS stars, we consider an error of 10%. We also use these equations when *Gaia* DR2 does not provide colour information for the lens, that is, we assume those stars are MS stars. As the next step, we calculate the angular Einstein radii from the masses and the *Gaia* DR2 parallaxes:

$$\theta_E = 2.854 \,\mathrm{mas} \,\sqrt{\frac{M}{M_\odot} \cdot \frac{\varpi - \mathrm{Sou}_{-}\varpi}{1 \,\mathrm{mas}}}.$$
 (3)

Finally, we determine the expected shift of the centre of light of the two images (Paczyński 1998),

$$\delta\theta_c = \frac{u}{u^2 + 2} \cdot \theta_E,\tag{4}$$

where u is the unlensed angular separation between lens and source in units of θ_E . We note that for large separations (u > 5), Eq. 4 is also a good approximation for the shift of the brighter image only. For small separations, luminous-lens effects have to be taken into account, that is, a factor of $A/(A + f_{LS})$ has to be added, where A is the magnification of the event, and f_{LS} is the flux ratio between lens and source.



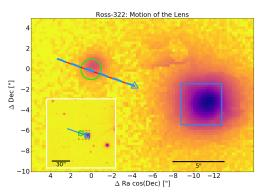


Fig. 1. The top panel shows a 2MASS image with the two background stars that Luyten 143-23 passes by in July 2018 (green circle) and in March 2021 (white circle), respectively. The bottom panel shows a Pan-STARRS image with the background star which Ross 322 passes by in August 2018 (green circle). The exact positions of the background sources are indicated with small dots at the centres of the circles. Their motions and the uncertainties are smaller than the size of the dots. The triangles indicate the J2015.5 positions of the lens stars measured by Gaia. The predicted motions are shown as thick blue/thin red curves, where the thin red parts indicate the epochs at which the stars cannot be observed. In both panels, the original positions (at earlier epochs) of the lens stars in the 2MASS and PanSTARRS images are indicated as squares. Larger views of the sky areas are displayed in the insets. The blue lines in the insets show the motion of the lens stars until 2035.

3. Astrometric microlensing event

We found and report here two currently ongoing astrometric microlensing events by the high-proper-motion stars Luyten 143-23 and Ross 322. The expected maximum shifts are (1.74 ± 0.12) mas and (0.76 ± 0.06) mas, respectively.

3.1. Luyten 143-23

Luyten 143-23 is an M dwarf (M4V) with a parallax of 206.8 mas and an absolute proper motion of 1647.2 mas/yr. Its apparent G magnitude is 11.9 mag (see Table 1 for more details). By using our G_{abs} – Mass relation (Eq. 2) we determine an approximate mass of $0.12\,M_\odot$. We found that it currently passes a G=18.5 mag star with a closest approach on July 7, 2018 and a smallest separation of 108.53 mas. Position, proper motion, parallax and magnitudes for the background source star are given in the top part of Table 2, information on the closest approach can be found in the bottom part of Table 2. The top panel of Fig. 1 shows a 2MASS (Skrutskie et al. 2006) image of Luyten 143-23; the interesting background star is marked with a green circle. The motion of the background star within 5 years and the positional uncertainties are smaller than the cen-

Table 1. Important *Gaia* DR2 parameters for the lenses. Listed are source ID (ID), J2015.5 position (Ra, Dec), proper motion (μ), parallax (ϖ), and magnitude (G, G_{RP} , G_{BP}) for the lens stars. Further information for the lens stars can be extracted from Gaia DR2 using the Source ID.

Luyten 143-23		Ross 322	
ID	5254061535097566848	314922605759778048	
Ra	161.085375416°	16.956492031°	
Dec	-61.202862014°	34.210553416°	
σ_{Ra}	0.10 mas	0.05 mas	
σ_{Dec}	0.13 mas	0.04 mas	
μ_{Ra}	-346.43 mas/yr	1373.67 mas/yr	
μ_{Dec}	1610.34 mas/yr	–480.33 mas/yr	
$\sigma_{\mu_{Ra}}$	0.17 mas/yr	0.09 mas/yr	
$\sigma_{\mu_{Dec}}$	0.25 mas/yr	0.08 mas/yr	
$\overline{\omega}$	206.82 mas	42.51 mas	
σ_{ϖ}	0.08 mas	0.05 mas	
G	11.9 mag	12.4 mag	
G_{RP}	10.9 mag	11.3 mag	
G_{BP}	14.2 mag	13.6 mag	

tered dot. The predicted path of Luyten 143-23 is shown as a thick blue/thin red line, where the red parts indicate the times at which Luyten 143-23 is not observable. The blue triangle indicates its J2015.5 position listed by *Gaia* DR2. We note that the observability is only a rough estimate, since it depends on the location of the observatory and the capability of the instruments.

Due to the large Einstein radius of $\theta_E = 14.0$ mas caused by the small distance of Luyten 143-23, a maximum shift of (1.74 ± 0.12) mas is expected. The unlensed motion of the background star as well as the predicted path due to lensing are shown in the top panel of Fig. 2. Finally, the absolute shift as a function of time is displayed in the top panel of Fig. 3. Due to the high proper motion of Luyten 143-23, we expect a rapid change of the astrometric shift between June and September 2018 (1.3 mas in 3 months). Unfortunately, Luyten 143-23 is not observable in August/September 2018 from the ground or by Gaia.

We found a further close encounter of Luyten 143-23 with a G = 17.0 mag star to occur in 2021. The smallest separation of (280.1 ± 1.1) mas is reached on March 9, 2021; we expect a maximum shift of (0.69 ± 0.05) mas. This background star is marked with a white circle in Fig. 1. The expected motion and the astrometric shift are shown in the middle panels of Figs. 2 and 3.

3.2. Ross 322

Ross 322 is an M dwarf (M2V) with a parallax of 42.5 mas. Its absolute proper motion is 1455.2 mas/yr (Tab. 1). We determine an approximate mass of $0.28\,M_\odot$. Ross 322 currently passes by a G=18.6 mag star with a closest approach on August 8, 2018, with a separation of (125.3 \pm 3.4) mas. Since the Einstein radius of Ross 322 is smaller than that of Luyten 143-23, the expected shift is only (0.76 ± 0.06) mas. However, this should still be measurable with sufficient accuracy. The important parameters are also displayed in Table 2 and the same plots as for Luyten 143-23 are given in the bottom panels of Figs. 1 to 3, superposed on a Pan-STARRS image (Chambers & Pan-STARRS Team 2018).

4. Summary and Conclusions

We report two ongoing astrometric microlensing events by the two nearby stars Luyten 143-23 and Ross 322. They reach their closest approaches in July 2018 and August 2018, respectively.

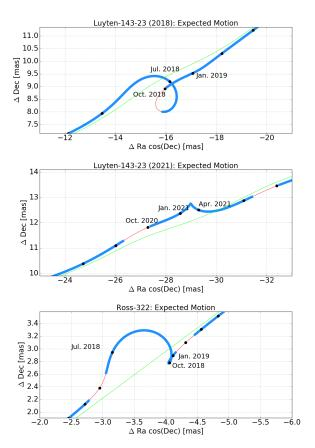


Fig. 2. Predicted motions of the background stars for the events by Luyten 143-23 in 2018 (Top), in 2021 (Middle), and by Ross 322 in 2018 (Bottom). The origin of the coordinate system is the background star's J2015.5 position. The thin green lines show the unaffected motions of the background stars, the expected paths are shown as thick blue/thin red lines (red parts indicate the epochs at which the star is not observable). $\delta\theta_c$ is the difference between both lines at the same epoch. The black dots indicate equal time intervals of 3 months.

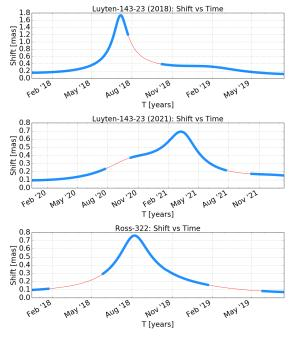


Fig. 3. Expected shifts as a function of time for events by Luyten 143-23 in 2018 (Top), in 2021 (Middle), and by Ross 322 in 2018 (Bottom). The thin red parts indicate the epochs at which the star is not observable.

Table 2. Important parameters for the astrometric microlensing events reported here. The table lists source ID (Sou_ID), J2015.5 position (Sou_Ra, Sou_Dec), proper motion (Sou_ μ) parallax(Sou_ π), and G magnitude (Sou_G, Sou_ G_{RP} , Sou_ G_{RP}) for the background stars. Furthermore, the angular Einstein radii (θ_E), epoch and distance of closest approach (T_{min} , D_{min}), and the maximum expected shifts ($\Delta\theta_{max}$) are shown. Further information for the background stars can be extracted from Gaia DR2 using the Source ID.

	Luyten 143-23 (2018)	Luyten 143-23 (2021)	Ross 322 (2018)
			` '
Sou_ID	5254061535052907008	5254061535097574016	314922601464808064
Sou_Ra	161.08462829°	161.08436459°	16.95791867°
Sou_Dec	-61.20147495°	-61.20032468°	+34.21100433°
Sou σ_{Ra}	0.16 mas	0.06 mas	0.27 mas
Sou σ_{Dec}	0.16 mas	0.06 mas	0.38 mas
Sou μ_{Ra}	-4.85 mas/yr	-5.20 mas/yr	-1.12 mas/yr
Sou_ μ_{Dec}	2.82 mas/yr	2.17 mas/yr	0.83 mas/yr
Sou_ $\sigma_{\mu_{Ra}}$	0.38 mas/yr	0.13 mas/yr	0.60 mas/yr
Sou_ $\sigma_{\mu_{Dec}}$	0.33 mas/yr	0.12 mas/yr	0.62 mas/yr
Sou_₩	0.09 mas	0.07 mas	-0.05 mas
Sou_ σ_{ϖ}	0.19 mas	0.07 mas	0.44 mas
Sou_G	18.5 mag	17.0 mag	18.6 mag
Sou_G_{RP}	16.9 mag	15.9 mag	17.6 mag
Sou_G_{BP}	19.1 mag	18.0 mag	18.6 mag
θ_E	14.0 mas	14.0 mas	9.8 mas
$\sigma \theta_E$	0.7 mas	0.7 mas	0.5 mas
$T_{min}(TCB)$	<i>J</i> 2018.51236 yr	<i>J</i> 2021.18674 yr	J2018.5995 yr
σT_{min}	0.00051 yr	0.00063 yr	0.0022 yr
D_{min}	108.5 mas	280.1 mas	125.3 mas
σD_{min}	1.4 mas	1.1 mas	3.4 mas
$\Delta\theta_{max}$	1.74 mas	0.69 mas	0.76 mas
$\sigma \Delta \theta_{max}$	0.12 mas	0.05 mas	0.06 mas

Thanks to the precise data of Gaia DR2, we were able to predict the separations between foreground and background stars as a function of time with an accuracy of a few percent and the time of the closest approach with an accuracy of a few hours. Because of the large Einstein radii (14.0 mas; 9.8 mas), we expect a measurable effect even though the minimum separation is above 100 mas. Luyten 143-23 will pass a further star in March 2021 with a closest separation of 280.1 mas and an expected shift of 0.69 mas. For these separations, it is also possible to resolve both stars with high-resolution instruments such as GRAVITY (Gravity Collaboration et al. 2017), although the background source is approximately five magnitudes fainter (K band) than the lens. Further, the high proper motions of the lenses lead to a fast change of the astrometric shifts. Therefore, both events are ideal for monitoring with high-accuracy astrometric instruments like Gaia, GRAVITY, Keck, or LBT. Due to the precise prediction, observations of both events offer the possibility to determine the masses of the two nearby high-proper-motion stars Luyten 143-23 and Ross 322 with a precision of a few percent. An initiative to acquire observations with GRAVITY and at the Keck Telescope during the two ongoing events has been launched by the authors.

Acknowledgements. This work has made use of results from the ESA space mission *Gaia*, the data from which were processed by the *Gaia* Data Processing and Analysis Consortium (DPAC). Funding for the DPAC has been provided by national institutions, in particular the institutions participating in the *Gaia* Multilateral Agreement. The *Gaia* mission website is: http://www.cosmos.esa.int/*Gaia*. Some of the authors are members of the *Gaia* Data Processing and Analysis Consortium (DPAC).

This publication makes use of data products from the Two Micron All Sky Survey, which is a joint project of the University of Massachusetts and the Infrared Processing and Analysis Center/California Institute of Technology, funded by the National Aeronautics and Space Administration and the National Science Foundation.

The Pan-STARRS1 Surveys (PS1) and the PS1 public science archive have been made possible through contributions by the Institute for Astronomy, the Univer-

sity of Hawaii, the Pan-STARRS Project Office, the Max-Planck Society and its participating institutes, the Max Planck Institute for Astronomy, Heidelberg and the Max Planck Institute for Extraterrestrial Physics, Garching, The Johns Hopkins University, Durham University, the University of Edinburgh, the Queen's University Belfast, the Harvard-Smithsonian Center for Astrophysics, the Las Cumbres Souservatory Global Telescope Network Incorporated, the National Central University of Taiwan, the Space Telescope Science Institute, the National Aeronautics and Space Administration under Grant No. NNX08AR22G issued through the Planetary Science Division of the NASA Science Mission Directorate, the National Science Foundation Grant No. AST-1238877, the University of Maryland, Eotvos Lorand University (ELTE), the Los Alamos National Laboratory, and the Gordon and Betty Moore Foundation.

This research has made use of the SIMBAD database, operated at CDS, Strasbourg, France.

We gratefully acknowledge the technical support we received from staff of the e-inf-astro project (BMBF Förderkennzeichen 05A17VH2).

References

Chambers, K. & Pan-STARRS Team. 2018, in American Astronomical Society Meeting Abstracts 231, 102.01

Gaia Collaboration, Brown, A. G. A., Vallenari, A., et al. 2018, ArXiv e-prints [arXiv:1804.09365]

Gravity Collaboration, Abuter, R., Accardo, M., et al. 2017, A&A, 602, A94 Jordi, C., Gebran, M., Carrasco, J. M., et al. 2010, A&A, 523, A48

Kains, N., Calamida, A., Sahu, K. C., et al. 2017, ApJ, 843, 145

Mustill, A. J., Davies, M. B., & Lindegren, L. 2018, ArXiv e-prints [arXiv:1805.11638]

Paczynski, B. 1995, Acta Astron., 45, 345

Paczyński, B. 1998, ApJ, 494, L23

Pecaut, M. J. & Mamajek, E. E. 2013, ApJS, 208, 9

Proft, S., Demleitner, M., & Wambsganss, J. 2011, A&A, 536, A50

Sahu, K. C., Bond, H. E., Anderson, J., & Dominik, M. 2014, ApJ, 782, 89 Salaris, M. & Cassisi, S. 2005, Evolution of Stars and Stellar Populations, 400 Skrutskie, M. F., Cutri, R. M., Stiening, R., et al. 2006, AJ, 131, 1163

Taylor, M. B. 2005, in Astronomical Society of the Pacific Conference Series, Vol. 347, Astronomical Data Analysis Software and Systems XIV, ed. P. Shopbell, M. Britton, & R. Ebert, 29

Udalski, A., Szymański, M. K., & Szymański, G. 2015, Acta Astron., 65, 1