Complete Test Sets And Their Approximations

Eugene Goldberg eu.goldberg@gmail.com

Abstract—We use testing to check if a combinational circuit N always evaluates to 0 (written as $N \equiv 0$). We call a set of tests proving $N \equiv 0$ a complete test set (CTS). The conventional point of view is that to prove $N \equiv 0$ one has to generate a trivial CTS. It consists of all $2^{|X|}$ input assignments where X is the set of input variables of N. We use the notion of a Stable Set of Assignments (SSA) to show that one can build a non-trivial CTS consisting of less than $2^{|X|}$ tests. Given an unsatisfiable CNF formula H(W), an SSA of H is a set of assignments to W that proves unsatisfiability of H. A trivial SSA is the set of all assignments to W. Importantly, real-life formulas can have non-trivial SSAs that are much smaller than $2^{|W|}$. In general, construction of even non-trivial CTSs is inefficient. We describe a much more efficient approach where tests are extracted from an SSA built for a "projection" of N on a subset of variables of N. These tests can be viewed as an approximation of a CTS for N. We give experimental results and describe potential applications of this approach.

I. Introduction

Testing is an important part of verification flows. For that reason, any progress in understanding testing and improving its quality is of great importance. In this paper, we consider the following problem. Given a single-output combinational circuit N, find a set of input assignments (tests) proving that N evaluates to 0 for every test (written as $N \equiv 0$) or find a counterexample. We will call a set of input assignments proving $N \equiv 0$ a complete test set $(CTS)^1$. We will call the set of all possible tests a trivial CTS. Typically, one assumes that proving $N \equiv 0$ involves derivation of the trivial CTS, which is infeasible in practice. Thus, testing is used only for finding an input assignment refuting $N \equiv 0$. We present an approach for building a non-trivial CTS consisting only of a subset of all possible tests. In general, finding even a nontrivial CTS for a large circuit is impractical. We describe a much more efficient approach where an approximation of a CTS is generated.

The circuit N above usually describes a property ξ of a multi-output combinational circuit M, the latter being the real object of testing. For instance, ξ may state that M never produces some output assignments. To differentiate CTSs and their approximations from conventional test sets verifying M "as a whole", we will refer to the former as property-checking test sets. Let $\Xi := \{\xi_1, \ldots, \xi_k\}$ be the set of properties of M formulated by a designer. Assume that every property of Ξ holds and T_i is a test set generated to check property $\xi_i \in \Xi$. There are at least two reasons why applying T_i to M makes sense. First, if Ξ is incomplete², a test of T_i can expose a bug,

if any, breaking a property of M that is not in Ξ . Second, if property ξ_i is defined *incorrectly*, a test of T_i may expose a bug breaking the correct version of ξ_i . On the other hand, if M produces proper output assignments for all tests of $T_1 \cup \cdots \cup T_k$, one gets extra guarantee that M is correct. In Section VI, we list some other applications of property-checking test sets such as verification of design changes, hitting corner cases and testing sequential circuits.

Let N(X,Y,z) be a single-output combinational circuit where X and Y specify the sets of input and internal variables of N respectively and z specifies the output variable of N. Let $F_N(X,Y,z)$ be a formula defining the functionality of N (see Section III). We will denote the set of variables of circuit N (respectively formula N) as Vars(N) (respectively Vars(N)). Every assignment to $Vars(F_N)$ satisfying N corresponds to a consistent assignment to Vars(N) and vice versa. Then the problem of proving $N \equiv 0$ reduces to showing that formula N0 N1 is unsatisfiable. From now on, we assume that all formulas mentioned in this paper are N1 propositional. Besides, we will assume that every formula is represented in CNF i.e. as a conjunction of disjunctions of literals.

Our approach is based on the notion of a Stable Set of Assignments (SSA) introduced in [9]. Given formula H(W), an SSA of H is a set P of assignments to variables of Wthat have two properties. First, every assignment of P falsifies H. Second, P is a transitive closure of some neighborhood relation between assignments (see Section II). The fact that Hhas an SSA means that the former is unsatisfiable. Otherwise, an assignment satisfying H is generated when building its SSA. If H is unsatisfiable, the set of all $2^{|W|}$ assignments is always an SSA of H. We will refer to it as trivial. Importantly, a real-life formula H can have a lot of SSAs whose size is much less than $2^{|W|}$. We will refer to them as *non-trivial*. As we show in Section II, the fact that P is an SSA of H is a structural property of the latter. That is this property cannot be expressed in terms of the truth table of H (as opposed to a semantic property of H). For that reason, if P is an SSA for H, it may not be an SSA for some other formula H' that is logically equivalent to H. In other words, a structural property is formula-specific.

We show that a CTS for N can be easily extracted from an SSA of formula $F_N \wedge z$. This makes a non-trivial CTS

¹Term CTS is sometimes used to say that a test set invokes every event specified by a *coverage metric*. Our application of this term is quite different.

²That is M can be incorrect even if all properties of Ξ hold.

 $^{^3}$ By an assignment to a set of variables V, we mean a *full* assignment where every variable of V is assigned a value.

 $^{^4}$ An assignment to a gate G of N is called consistent if the value assigned to the output variable of G is implied by values assigned to its input variables. An assignment to variables of N is called consistent if it is consistent for every gate of N.

a structural property of circuit N that cannot be expressed in terms of its truth table. Building an SSA for a large formula is inefficient. So, we present a procedure constructing a simpler formula H(V) implied by $F_N \wedge z$ (where $V \subseteq Vars(F_N \wedge z)$) and building an SSA of H. The existence of such an SSA means that H (and hence $F_N \wedge z$) is unsatisfiable. So, $N \equiv 0$ holds. A test set extracted from an SSA of H can be viewed as a way to verify a "projection" of N on variables of V. On the other hand, one can consider this set as an approximation of a CTS for N. We will refer to the procedure above as SemStr ("Semantics and Structure"). SemStr combines semantic and structural derivations, hence the name. The semantic part of SemStr is SemStr to derive $Sem}$ thus proving that $Sem}$ is unsatisfiable.

The contribution of this paper is fourfold. First, we introduce the notion of non-trivial CTSs (Section III). Second, we present a method for efficient construction of property-checking tests that are approximations of CTSs (Sections IV and V). Third, we describe applications of such tests (Section VI). Fourth, we give experimental results showing the effectiveness of property-checking tests (Section VII).

II. STABLE SET OF ASSIGNMENTS

A. Definitions

We will refer to a disjunction of literals as a *clause*. Let \vec{p} be an assignment to a set of variables V. Let \vec{p} falsify a clause C. Denote by $Nbhd(\vec{p},C)$ the set of assignments to V satisfying C that are at Hamming distance 1 from \vec{p} . (Here Nbhd stands for "Neighborhood"). Thus, the number of assignments in $Nbhd(\vec{p},C)$ is equal to that of literals in C. Let \vec{q} be another assignment to V (that may be equal to \vec{p}). Denote by $Nbhd(\vec{q},\vec{p},C)$ the subset of $Nbhd(\vec{p},C)$ consisting only of assignments that are farther away from \vec{q} than \vec{p} (in terms of the Hamming distance).

Example 1: Let $V=\{v_1,v_2,v_3,v_4\}$ and \vec{p} =0110. We assume that the values are listed in \vec{p} in the order the corresponding variables are numbered i.e. $v_1=0, v_2=1, v_3=1, v_4=0$. Let $C=v_1\vee \overline{v_3}$. (Note that \vec{p} falsifies C.) Then $Nbhd(\vec{p},C)=\{\vec{p}_1,\vec{p}_2\}$ where $\vec{p}_1=1110$ and \vec{p}_2 =0100. Let $\vec{q}=0000$. Note that \vec{p}_2 is actually closer to \vec{q} than \vec{p} . So $Nbhd(\vec{q},\vec{p},C)=\{\vec{p}_1\}$.

Definition 1: Let H be a formula specified by a set of clauses $\{C_1,\ldots,C_k\}$. Let $P=\{\vec{p}_1,\ldots,\vec{p}_m\}$ be a set of assignments to Vars(H) such that every $\vec{p}_i \in P$ falsifies H. Let Φ denote a mapping $P \to H$ where $\Phi(\vec{p}_i)$ is a clause C of H falsified by \vec{p}_i . We will call Φ an AC-mapping where "AC" stands for "Assignment-to-Clause". We will denote the range of Φ as $\Phi(P)$. (So, a clause C of H is in $\Phi(P)$ iff there is an assignment $\vec{p}_i \in P$ such that $C = \Phi(\vec{p}_i)$.)

Definition 2: Let H be a formula specified by a set of clauses $\{C_1, \ldots, C_k\}$. Let $P = \{\vec{p}_1, \ldots, \vec{p}_m\}$ be a set of

assignments to Vars(H). P is called a **Stable Set of Assignments**⁷ (**SSA**) of H with **center** $\vec{p}_{init} \in P$ if there is an AC-mapping Φ such that for every $\vec{p}_i \in P$, $Nbhd(\vec{p}_{init}, \vec{p}_i, C) \subseteq P$ holds where $C = \Phi(\vec{p}_i)$.

Example 2: Let H consist of four clauses: $C_1 = v_1 \lor v_2 \lor v_3$, $C_2 = \overline{v}_1$, $C_3 = \overline{v}_2$, $C_4 = \overline{v}_3$. Let $P = \{\vec{p}_1, \vec{p}_2, \vec{p}_3, \vec{p}_4\}$ where $\vec{p}_1 = 000$, $\vec{p}_2 = 100$, $\vec{p}_3 = 010$, $\vec{p}_4 = 001$. Let Φ be an AC-mapping specified as $\Phi(\vec{p}_i) = C_i, i = 1, \ldots, 4$. Since \vec{p}_i falsifies C_i , $i = 1, \ldots, 4$, Φ is a correct AC-mapping. P is an SSA of H with respect to Φ and center $\vec{p}_{init} = \vec{p}_1$. Indeed, $Nbhd(\vec{p}_{init}, \vec{p}_1, C_1) = \{\vec{p}_2, \vec{p}_3, \vec{p}_4\}$ where $C_1 = \Phi(\vec{p}_1)$ and $Nbhd(\vec{p}_{init}, \vec{p}_i, C_i) = \emptyset$, where $C_i = \Phi(\vec{p}_i)$, i = 2, 3, 4. Thus, $Nbhd(\vec{p}_{init}, \vec{p}_i, \Phi(\vec{p}_i)) \subseteq P$, $i = 1, \ldots, 4$.

B. SSAs and satisfiability of a formula

Proposition 1: Formula H is unsatisfiable iff it has an SSA. The proof⁸ is given Appendix I. A similar proposition is proved in [9] for "uncentered" SSAs (see Footnote 7).

```
BuildPath(H, \Phi, \vec{p}_{init}, \vec{s}) \{ \\ 1 \quad Path := nil \\ 2 \quad \vec{p}_1 := \vec{p}_{init} \\ 3 \quad i := 1 \\ 4 \quad \text{while } (\vec{p}_i \neq \vec{s}) \{ \\ 5 \quad Path := Extend(Path, \vec{p}_i) \\ 6 \quad C := \Phi(\vec{p}_i) \\ 7 \quad v := FindVar(C, \vec{p}_i, \vec{s}) \\ 8 \quad \vec{p}_{i+1} := FlipVar(\vec{p}_i, v) \\ 9 \quad i := i+1 \} \\ 10 \quad \text{return}(Path) \}
```

Fig. 1. BuildPath procedure

equivalent to H.

```
BuildSSA(H){
   E = \emptyset; \Phi := \emptyset
    \vec{p}_{init} := PickInitAssgn(H)
    Q := \{\vec{p}_{init}\}
    while (Q \neq \emptyset) {
        \vec{p} := PickAssgn(Q)
         Q := Q \setminus \{\vec{p}\}
        if (SatAssgn(\vec{p}, H))
           return(\vec{p}, nil, nil, nil)
        C := PickFlsCls(H, \vec{p})
        R := Nbhd(\vec{p}_{init}, \vec{p}, C) \setminus E
10
        Q := Q \cup R
11
12
        E := E \cup \{\vec{p}\}\
        \Phi := \Phi \cup \{ (\vec{\vec{p}}, C) \} \}
14 return(nil, E, \vec{p}_{init}, \Phi) }
```

Fig. 2. BuildSSA procedure

The set of all assignments to Vars(H) forms the *trivial* uncentered SSA of H. Example 2 shows a *non-trivial* SSA. The fact that formula H has a non-trivial SSA P is its *structural* property. That is one cannot check whether P is an SSA of H if only the truth table of H is known. In particular, P may not be an SSA of a formula H' logically

The relation between SSAs and satisfiability can be explained as follows. Suppose that formula His satisfiable. Let \vec{p}_{init} be arbitrary assignment to Vars(H) and \vec{s} be a satisfying assignment that is the closest to \vec{p}_{init} in terms of the Hamming distance. Let P be the set of all assignments to Vars(H)that falsify H and Φ be an AC-mapping from P to H. Then \vec{s} can be reached from

 \vec{p}_{init} by procedure *BuildPath* shown in Figure 1. It generates a sequence of assignments $\vec{p}_1, \ldots, \vec{p}_i$ where $\vec{p}_1 = \vec{p}_{init}$ and $\vec{p}_i = \vec{s}$. First, *BuildPath* checks if current assignment \vec{p}_i equals \vec{s} . If so, then \vec{s} has been reached. Otherwise, *BuildPath* uses clause $C = \Phi(\vec{p}_i)$ to generate next assignment. Since \vec{s}

⁵Implication $F_N \wedge z \to H$ is a *semantic* property of $F_N \wedge z$. To verify this property it suffices to know the truth table of $F_N \wedge z$.

 $^{^6 \}text{We}$ use the set of clauses $\{C_1,\ldots,C_k\}$ as an alternative representation of a CNF formula $C_1 \wedge \cdots \wedge C_k.$

 $^{^7}$ In [9], the notion of "uncentered" SSAs was introduced. The definition of an uncentered SSA is similar to Definition 2. The only difference is that one requires that for every $p_i \in P$, $Nbhd(\vec{p}_i,C) \subseteq P$ holds instead of $Nbhd(\vec{p}_{init},\vec{p}_i,C) \subseteq P$.

⁸The proof of Proposition 1 presented in report [11] is inacurate.

satisfies C, there is a variable $v \in Vars(C)$ that is assigned differently in $\vec{p_i}$ and \vec{s} . BuildPath generates a new assignment \vec{p}_{i+1} obtained from \vec{p}_i by flipping the value of v.

BuildPath reaches \vec{s} in k steps where k is the Hamming distance between \vec{p}_{init} and \vec{s} . Importantly, BuildPath reaches \vec{s} for any AC-mapping. Let P be an SSA of H with respect to center \vec{p}_{init} and AC-mapping Φ . Then if BuildPath starts with \vec{p}_{init} and uses Φ as an AC-mapping, it can reach only assignments of P. Since every assignment of P falsifies H, no satisfying assignment can be reached.

A procedure for generation of SSAs called BuildSSA is shown in Figure 2. It accepts formula H and outputs either a satisfying assignment or an SSA of H, center \vec{p}_{init} and AC-mapping Φ. BuildSSA maintains two sets of assignments denoted as E and Q. Set E contains the examined assignments i.e. those whose neighborhood is already explored. Set Q specifies assignments that are queued to be examined. Q is initialized with an assignment \vec{p}_{init} and E is originally empty. BuildSSA updates E and Q in a while loop. First, BuildSSA picks an assignment \vec{p} of Q and checks if it satisfies H. If so, \vec{p} is returned as a satisfying assignment. Otherwise, BuildSSA removes \vec{p} from Q and picks a clause C of H falsified by \vec{p} . The assignments of $Nbhd(\vec{p}_{init}, \vec{p}, C)$ that are not in E are added to Q. After that, \vec{p} is added to E as an examined assignment, pair (\vec{p}, C) is added to Φ and a new iteration begins. If Q is empty, E is an SSA with center \vec{p}_{init} and AC-mapping Φ .

III. COMPLETE TEST SETS

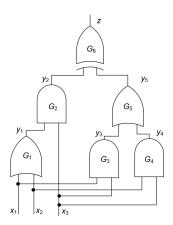


Fig. 3. N(X, Y, z)circuit Example of

Let N(X, Y, z)be a single-output combinational circuit where X and Yspecify the input and internal variables of N respectively and z specifies the output variable of N. Let N consist of gates G_1, \ldots, G_k . Then N can be represented as $F_N = F_{G_1} \wedge \cdots \wedge F_{G_k}$ where F_{G_i} , $i = 1, \ldots, k$ is a CNF formula specifying the consistent assignments of gate G_i . Proving $N \equiv 0$ reduces to showing that formula $F_N \wedge z$ is unsatisfiable.

Example 3: Circuit N shown in Figure 3 represents equivalence checking of expressions $(x_1 \lor x_2) \land x_3$ and $(x_1 \land x_2) \land x_3$ $(x_3) \vee (x_2 \wedge x_3)$ specified by gates G_1, G_2 and G_3, G_4, G_5 respectively. Formula F_N is equal to $F_{G_1} \wedge \cdots \wedge F_{G_6}$ where, for instance, $F_{G_1} = C_1 \wedge C_2 \wedge C_3$, $C_1 = x_1 \vee x_2 \vee \overline{y}_1$, $C_2 = \overline{x}_1 \vee y_1, \ C_3 = \overline{x}_2 \vee y_1.$ Every satisfying assignment to $Vars(F_{G_1})$ corresponds to a consistent assignment to gate G_1 and vice versa. For instance, $(x_1 = 0, x_2 = 0, y_1 = 0)$ satisfies F_{G_1} and is a consistent assignment to G_1 since the latter is an OR gate. Formula $F_N \wedge z$ is unsatisfiable due to functional equivalence of expressions $(x_1 \lor x_2) \land x_3$ and $(x_1 \wedge x_3) \vee (x_2 \wedge x_3)$. Thus, $N \equiv 0$.

Let \vec{x} be a test i.e. an assignment to X. The set of assignments to Vars(N) sharing the same assignment \vec{x} to X forms a cube of $2^{|Y|+1}$ assignments. (Recall that Vars(N) = $X \cup Y \cup \{z\}$). Denote this set as $Cube(\vec{x})$. Only one assignment of $Cube(\vec{x})$ specifies the correct execution trace produced by N under \vec{x} . All other assignments can be viewed as "erroneous" traces under test \vec{x} .

Definition 3: Let T be a set of tests $\{\vec{x}_1, \dots, \vec{x}_k\}$ where $k \leq 2^{|X|}$. We will say that T is a Complete Test Set (CTS) for N if $Cube(\vec{x}_1) \cup \cdots \cup Cube(\vec{x}_k)$ contains an SSA for formula $F_N \wedge z$.

```
If T satisfies Definition 3,
SemStr(G, V){
                                      set Cube(\vec{x}_1) \cup \cdots \cup Cube(\vec{x}_k)
1 H := \emptyset
                                       "contains" a proof that N \equiv 0
2 while (true) {
     (\vec{v},P) := BuildSSA(H)
                                      and so T can be viewed as
     if (P \neq nil)
                                      complete. If k = 2^{|X|}, T is
       return(nil, P)
                                      the trivial CTS. In this case,
     (C, \vec{s}) := GenCls(G, V, \vec{v})
                                       Cube(\vec{x}_1) \cup \cdots \cup Cube(\vec{x}_k)
     if (\vec{s} \neq nil)
                                      contains the trivial SSA con-
       return(\vec{s}, nil)
     H := H \cup \{C\} \}
                                      sisting of all assignments to
                                       Vars(F_N \wedge z). Given an SSA
    Fig. 4. SemStr procedure
                                       P of F_N \wedge z, one can easily
```

generate a CTS by extracting all different assignments to Xthat are present in the assignments of P.

Example 4: Formula $F_N \wedge z$ of Example 3 has an SSA of 21 assignments to $Vars(F_N \wedge z)$. They have only 5 different assignments to $X = \{x_1, x_2, x_3\}$. The set $\{101, 100, 011, 010, 000\}$ of those assignments is a CTS for N.

Definition 3 is meant for circuits that are not "too redundant". Highly-redundant circuits are discussed in report [11] and Appendix II.

IV. SemStr Procedure

A. Motivation

3

Building an SSA for a large formula is inefficient. So, constructing a CTS of N from an SSA of $F_N \wedge z$ is impractical. To address this problem, we introduce a procedure called SemStr (a short for "Semantics and Structure"). Given formula $F_N \wedge z$ and a set of variables $V \subseteq Vars(F_N \wedge z)$, SemStr generates a simpler formula H(V) implied by $F_N \wedge z$ at the same time trying to build an SSA for H. If SemStr succeeds in constructing such an SSA, formula H is unsatisfiable and so is $F_N \wedge z$. Then a set of tests T is extracted from this SSA. As we show in Subsection V-A, one can view T as an approximation of a CTS for N (if $X \subseteq V$) or an "approximation of approximation" of a CTS (if $X \subseteq V$).

Example 5: Consider the circuit N of Figure 3 where X = $\{x_1, x_2, x_3\}$. Assume that V = X. Application of SemStr to $F_N \wedge z$ produces $H(X) = (\overline{x}_1 \vee \overline{x}_3) \wedge (\overline{x}_2 \vee \overline{x}_3) \wedge (x_1 \vee x_2) \wedge x_3$. SemStr also generates an SSA of H of four assignments to X: $\{000, 001, 011, 101\}$ with center \vec{p}_{init} =000. (We omit the AC-mapping here.) These assignments form an approximation of CTS for N.

B. Description of SemStr

The pseudocode of SemStr is shown in Figure 4. SemStr accepts formula G (in our case, $G:=F_N \wedge z$) and a set of variables $V\subseteq Vars(G)$. SemStr outputs an assignment satisfying G or formula H(V) implied by G and an SSA of H. Originally, the set of clauses H is empty. H is computed in a while loop. First, SemStr tries to build an SSA for the current formula H by calling BuildSSA (line 3). If H is unsatisfiable, BuildSSA computes an SSA P returned by SemStr (line 5). Otherwise, BuildSSA returns an assignment \vec{v} satisfying H. In this case, SemStr calls procedure GenCls to build a clause C falsified by \vec{v} . Clause C is obtained by resolving clauses of G on variables of G. (Hence G is implied by G.) If G can be extended to an assignment G satisfying G, G semG terminates (lines 7-8). Otherwise, G is added to G and a new iteration begins.

```
\begin{aligned} & GenCls(G,V,\vec{v}) \{ \\ & \textbf{1} \quad G_{\vec{v}} := GenForm(F,\vec{v}) \\ & \textbf{2} \quad (\vec{s},R) := ChkSat(G_{\vec{v}}) \\ & \textbf{3} \quad \text{if} \quad (\vec{s} \neq nil) \\ & \textbf{4} \quad \text{return}(nil,\vec{s} \cup \vec{v}) \\ & \textbf{5} \quad V' := Analyze(R,G_{\vec{v}},G) \\ & \textbf{6} \quad C := FormCls(V',\vec{v}) \\ & \textbf{7} \quad \text{return}(C,nil) \end{aligned}
```

Fig. 5. GenCls procedure

Procedure GenCls is shown in Figure 5. First, GenCls generates formula $G_{\vec{v}}$ obtained from G by discarding clauses satisfied by \vec{v} and removing literals falsified by \vec{v} . Then GenCls checks if there is an assignment \vec{s} satisfying $G_{\vec{v}}$. If so, $\vec{s} \cup \vec{v}$ is returned as an assignment satisfying G. Otherwise, a proof R of unsatisfiability of $G_{\vec{v}}$

is produced. Then GenCls forms a set $V' \subseteq V$. A variable w is in V' iff a clause of $G_{\vec{v}}$ is used in proof R and its parent clause from G has a literal of w falsified by \vec{v} . Finally, clause C is generated as a disjunction of literals of V' falsified by \vec{v} . By construction, clause C is implied by G and falsified by \vec{v} .

V. BUILDING APPROXIMATIONS OF CTS

A. Two kinds of approximations of CTSs

```
GenTests(F_N, X, P, Tries){
T := \emptyset
2 for each \vec{v} \in P {
      \vec{s} := SatAssgn(F_N, \vec{v})
      if (\vec{s} \neq nil) {
         \vec{x} := ExtrTest(\vec{s}, X)
5
         T := T \cup \vec{x}
6
8
         for (i = 0; i < Tries; i++){
            F_N^* := Relax(F_N)
            \vec{s} := SatAssgn(F_N^*, \vec{v})
10
           if (\vec{s} = nil) continue
11
           \vec{x} := ExtrTest(\vec{s}, X)
12
           T := T \cup \vec{x} \} \}
13
14 return(T)
```

Fig. 6. GenTests procedure

As before, let H(V) denote a formula implied by $F_N \wedge z$ that is generated by SemStr and P denote an SSA for H. Projections of N can be of two kinds depending on whether $X \subseteq V$ holds. Let $X \subseteq V$ hold and T be the test set extracted from P as described in Section III. That is T consists of all different assignments to X present in the assignments of P. On one hand, using the reasoning of Sec-

tion III one can show that T is a CTS for projection of N on V. On the other hand, since H(V) is essentially an abstraction of $F_N \wedge z$, set T is an approximation of a CTS for N. For that reason, we will refer to T as a $\mathbf{CTS^a}$ of N where superscript "a" stands for "approximation".

Now assume that $X \not\subseteq V$ holds. Generation of a test set T from P for this case is described in the next section. The

set T can be viewed as an approximation of a set T' built for projection of N on set $V \cup X$. Since T' is a CTS^a for N, we will refer to T as CTS^{aa} where "aa" stands for "approximation of approximation".

B. Construction of CTSaa

Consider extraction of a test set T from SSA P of formula H(V) when $X \not\subseteq V$. Since V, in general, contains internal variables of N, translation of P to a test set T needs a special procedure GenTests shown in Figure 6. For every assignment \vec{v} of P, GenTests checks if formula F_N is satisfiable under assignment \vec{v} (i.e. if there exists a test under which N assigns \vec{v} to V). If so, an assignment \vec{x} to X is extracted from the satisfying assignment and added to T as a test. Otherwise, GenTests runs a for loop (lines 8-13) of Tries iterations. In every iteration, GenTests relaxes F_N by removing the clauses specifying a small subset of gates picked randomly. If the relaxed version of F_N is satisfiable, a test is extracted from the satisfying assignment and added to T.

C. Finding a set of variables to project on

```
GenCut(N, Size){
1 G_{out} := OutGate(N)
2 Gts := \{G_{out}\}
3 \ Dpth(G_{out}) := 0
4 Inps := \emptyset
  while (|Gts \cup Inps| < Size) {
    G := MinDepth(Gts, Dpth)
    Gts := Gts \setminus \{G\}
    Seen(G) := true
    foreach G' \in FanIn(G){
       if (Seen(G')) continue
10
       if (G' \in Inputs(N)) {
11
12
          Inps = Inps \cup \{G'\}
13
         continue }
       Dpth(G') := Dpth(G) + 1
14
       Gts := Gts \cup \{G'\}\}\}
16 return(Gts \cup Inps)
```

Fig. 7. GenCut procedure

Intuitively, a good choice of the set V to project N on is a (small) coherent subset of variables of N reflecting its structure and/or semantics. One obvious choice of V is the set X of input variables of N. In this section, we describe generation of a set V whose variables form an internal cut of N denoted as Cut. Procedure GenCut for generation of set Cut consisting of Size gates is shown in Figure 7. Set V is formed from output variables of the cut gates.

The current cut is specified by $Gts \cup Inps$. Set Gts is initialized with the output gate G_{out} of circuit N and Inps is originally empty. GenCut computes the depth of every gate of Gts. The depth of G_{out} is set to 0. Set Gts is processed in a while loop (lines 5-15). In every iteration, a gate of the smallest depth is picked from Gts. Then GenCut removes gate G from Gts and examines the fan-in gates of G (lines 9-15). Let G' be a fan-in gate of G that has not been seen yet and is not a primary input of G. Then the depth of G' is set to that of G plus 1 and G' is added to Gts. If G' is a primary input of G it is added to Gts.

VI. APPLICATIONS OF PROPERTY-CHECKING TESTS

Given a multi-output circuit M, traditional testing is used to verify M "as a whole". In this paper, we describe generation of a test set meant for checking a particular property of M

⁹If the special case $V \subset X$ holds, every assignment of P can be easily turned into a test by assigning values to variables of $X \setminus V$ (e.g. randomly).

specified by a single-output circuit N. In this section, we present some applications of property-checking test sets.

A. Testing properties specified by similar circuits

Let N be a single-output circuit and T be a test set generated when proving $N\equiv 0$. Let N^* be a circuit that is similar to N. (For instance, N can specify a property of a circuit M whereas N^* specifies the same property after a modification of M.) Then one can use T to verify if $N^*\equiv 0$. Since T is generated for a similar circuit N, there is a good chance that it contains a counterexample to $N^*\equiv 0$, if any. (Of course, the fact that N^* evaluates to 0 for all tests of T does not mean that $N^*\equiv 0$ even if T is a CTS for N). In Subsection VII-B, we give experimental evidence supporting the observation above.

Assuming that $N\equiv 0$ was proved formally, checking if $N^*\equiv 0$ holds can be verified formally too. So applying tests of T to N^* can be viewed as a "light" verification procedure for exposing bugs. On the other hand, one can re-use test T in situations where the necessity to apply a formal tool is overlooked or formal methods are not powerful enough. Let N specify a property ξ of a component of a design D. Suppose that this component is modified under assumption that preserving ξ is not necessary any more. By applying T to D one can invoke behaviors that break ξ and expose a bug in D, if any, caused by ignoring ξ . If D is a large design, finding such a bug by formal verification may not be possible.

B. Verification of corner cases

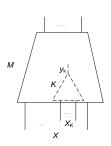


Fig. 8. Subcircuit K of circuit M

Let K be a single-output subcircuit of circuit M as shown in Figure 8. For the sake of simplicity we consider here the case where the set X_K of input variables of K is a subset of the set X of input variables of M. (The technique below can also be applied when input variables of K are internal variables of M.) Suppose K evaluates, say, to value 0 much more frequently then to 1. Then one can view an input assignment of M for which K evalu-

ates to 1 as specifying a "corner case" i.e. a rare event. Hitting such a corner case by a random test can be very hard. This issue can be addressed by using a coverage metric that requires setting the value of K to both 0 and 1. (The task of finding a test for which K evaluates to 1 can be solved, for instance, by a SAT-solver.) The problem however is that hitting a corner case only once may be insufficient.

One can increase the frequency of hitting the corner case above as follows. Let N be a miter of circuits K' and K'' (see Figure 9) i.e. a circuit that evaluates to 1 iff K' and K'' are functionally inequivalent. Let K' and K'' be two copies of circuit K. So $N \equiv 0$ holds. Let test set T_K be extracted from an SSA built for a projection of N on a set $V \subseteq Vars(N)$. Set T_K can be viewed as a result of "squeezing" the truth table of K. Since this truth table is dominated by input assignments for which K evaluates to 0, this part of the truth table is

reduced the most. So, one can expect that the ratio of tests of T_K for which K evaluates to 1 is higher than in the truth table of K. In Subsection VII-C, we substantiate this intuition experimentally. One can easily extend an assignment \vec{x}_K of T_K to an assignment \vec{x} to X e.g. by randomly assigning values to the variables of $X \setminus X_K$.

C. Dealing with incomplete specifications

One can use property-checking tests to mitigate the problem of incomplete specifications. By running tests generated for an incomplete set of properties of M, one can expose bugs overlooked due to missing some properties. An important special case of this problem is as follows. Let ξ be a property of M that holds. Assume that the correctness of M requires proving a slightly different property ξ' that is not true. By running a test set T built for property ξ , one may expose a bug overlooked in formal verification due to proving ξ instead of ξ' . In Subsection VII-D, we illustrate the idea above experimentally.

D. Testing sequential circuits

There are a few ways to apply property-checking tests meant for combinational circuits to verification of sequential circuits. Here is one of them based on bounded model checking [3]. Let M be a sequential circuit and ξ be a property of M. Let N(X,Y,z) be a circuit such that $N\equiv 0$ holds iff ξ is true for k time frames. Circuit N is obtained by unrolling M k times and adding logic specifying property ξ . Set X consists of the subset X' specifying the state variables of M in the first time frame and subset X'' specifying the combinational input variables of M in k time frames.

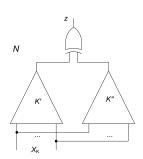


Fig. 9. The miter of circuits K' and K''

Having constructed N, one can build CTSs, CTSas and CTSaas for testing property ξ of M. The only difference here from the problem we have considered so far is as follows. Circuit M starts in a state satisfying some formula I(X') that specifies the initial states. So, one needs to check if $N \equiv 0$ holds only for the assignments to X satisfying I(X'). A test here is an assignment $(\vec{x'}_1, \vec{x''}_1, \dots, \vec{x''}_k)$ where

 $\vec{x'}_1$ is an initial state and $\vec{x''}_i$, $1 \le i \le k$ is an assignment to the combinational input variables of *i*-th time frame. Given a test, one can easily compute the corresponding sequence of states $(\vec{x'}_1, \dots, \vec{x'}_k)$ of M. In Subsection VII-D, we give an example of building an CTS^{aa} for a sequential circuit.

VII. EXPERIMENTS

In this section, we describe experiments with property-checking tests (PCT) generated by procedure GenPCT shown in Figure 10. GenPCT accepts a single-output circuit N and outputs a set of tests T. (For the sake of simplicity, we assume here that $N \equiv 0$ holds.) GenPCT starts with generating

TABLE I Computing CTSs, CTSas and CTSaas

name	la-	#inp	#ga-	CTS					
	tch	vars	tes	SSA	time	test		SSA	time
				(#tests)	(s.)	set	V	(#tests)	(s.)
				$\times 10^3$		type		$\times 10^3$	
bob3	L26	14	41	46 (2.0)	0.1	CTS ^a	14	0.6 (0.6)	0.01
eijks258	L10	16	45	259 (8.2)	0.5	CTS ^a	16	0.1 (0.1)	0.02
cmudme1	L230	19	50	2,184 (63)	5.4	CTSa	19	13 (13)	0.1
mutexp0	L60	29	199	memout	*	CTSa	29	659 (659)	26
pdtpmsmiim	L118	31	136	memout	*	CTS ^a	31	936 (936)	4.2
abp4pold	L270	129	1,178	memout	*	CTS ^{aa}	22	0.9 (0.5)	0.6
pj2009	L1318	366	25,160	memout	*	CTS ^{aa}	22	0.6 (0.3)	51
mentorb00	L8670	626	3,156	memout	*	CTS ^{aa}	22	1.2 (0.6)	11
139454p0	L1676	791	19,843	memout	*	CTS ^{aa}	22	0.1 (0.1)	99

formula $F_N \wedge z$ and a set of variables $V \subseteq Vars(F_N \wedge z)$. Then it calls SemStr (see Fig. 4) to compute an SSA P of formula H(V) describing a projection of circuit N on V. If H(V) does not depend on a variable $w \in V$, all assignments of P have the same value of w. Procedure Diversify randomizes the value of w in the assignments of P. Finally, *BldTests* uses P to extract a test set for circuit N. If $X \subseteq V$ holds (where X is the set of input variables of N), BldTests outputs all the different assignments to X present in assignments of P. Otherwise, BldTests calls procedure GenTests (see Fig. 6).

If $V = Vars(F_N \wedge z)$, GenPCT(N, Tries){ then H(V) is $F_N \wedge z$ it-1 $F_N \wedge z := GenForm(N)$ self and GenPCT produces 2 $V := GenVars(F_N \wedge z)$ a CTS of N. Otherwise, ac- $P := SemStr(\hat{F}_N \wedge z, \hat{V})$ cording to definitions of Sub-**4** P := Diversify(P)section V-A, GenPCT gener-5 $T := BldTests(F_N, P, Tries)$ 6 return(T)ates a CTS^a (if $X \subseteq V$) or CTS^{aa} (if $X \subseteq V$). Fig. 10. GenPCT procedure

In the following subsec-

tions, we describe results of four experiments. In the first three experiments we used circuits specifying next state functions of latches of HWMCC-10 benchmarks. (The motivation was to use realistic circuits.) In our implementation of SemStr, as a SAT-solver, we used Minisat 2.0 [6], [17]. We also employed Minisat to run simulation. To compute the output value of Nunder test \vec{x} , we added unit clauses specifying \vec{x} to formula $F_N \wedge z$ and checked its satisfiability.

A. Comparing CTSs, CTSas and CTSas

The objective of the first experiment was to give examples of circuits with non-trivial CTSs and compare the efficiency of computing CTSs, CTSas and CTSaas. In this experiment, N was a miter specifying equivalence checking of circuits M' and M'' (see Figure 9). M'' was obtained from M' by optimizing the latter with ABC [14].

The results of the first experiment are shown in Table I. The first two columns specify an HWMCC-10 benchmark and its latch whose next state function was used as M'. The next two columns give the number of input variables and that of gates in the miter N. The following pair of columns describe computing a CTS for N. The first column of this pair gives the size of the SSA P found by GenPCT in thousands. The number of tests in the set T extracted from P is shown in

the parentheses in thousands. The second column of this pair gives the run time of GenPCT in seconds.

The last four columns of Table I describe results of computing test sets for a projection of N on a set of variables V. The first column of this group shows if CTS^a or CTS^{aa} was computed whereas the next column gives the size of V. The third column of this group provides the size of SSA P and the test set T extracted from P (in parentheses). Both sizes are given in thousands. The last column shows the run time of GenPCT. For the first five examples, we used a projection of N on X, thus constructing a CTS^a of N. For the last four examples we computed a projection of N on an internal cut (see Subsection V-C) thus generating a CTS^{aa} of N. GenPCT was called with parameter Tries set to 5 (see Fig. 6 and 10).

For the first three examples, GenPCT managed to build nontrivial CTSs that are smaller than $2^{|X|}$. For instance, the trivial CTS for example bob3 consists of 2¹⁴=16,384 tests, whereas GenPCT found a CTS of 2,004 tests. (So, to prove M' and M'' equivalent it suffices to run 2,004 out of 16,384 tests.) For the other examples, GenPCT failed to build a non-trivial CTS due to exceeding the memory limit (1.5 Gbytes). On the other hand, GenPCT built a CTSa or CTSaa for all nine examples of Table I. Note, however, that CTSas give only a moderate improvement over CTSs. For the last four examples GenPCT failed to compute an CTS^a of N due to memory overflow whereas it had no problem computing an CTS^{aa} of N. So CTS^{aa}s can be computed efficiently even for large circuits. Further, we show that CTS^{aa}s are also very effective.

B. Re-using property-checking tests to detect bugs

In the second experiment, we employed the idea of reusing property-checking tests (see Subsection VI-A) to verify relaxed equivalence [16]. Let circuit M^{π} be obtained from circuit M by applying a set of changes π . Regular equivalence of M and M^{π} means that these circuits produce the same output assignment for the same input assignment. Relaxed equivalence requires only that the difference between output assignments of M and M^{π} is in a specified range. So regular equivalence implies relaxed one and hence the latter is a weaker property than the former. Intuitively, this makes relaxed equivalence harder for testing (because the space of buggy behaviors is smaller).

In this experiment, we compared two-output circuits M and M^{π} . Namely we checked property $\xi(M, M^{\pi})$ that $(y_1 \equiv y_1^{\pi}) \vee$ $(y_2 \equiv y_2^{\pi})$ holds where y_1, y_2 and y_1^{π}, y_2^{π} specify the outputs of M and M^{π} respectively. Property $\xi(M, M^{\pi})$ states that the Hamming distance between the output assignments produced by M and M^{π} for the same input assignment is less or equal to 1. Circuit M was extracted from the transition relation of an HWMCC-10 benchmark. Circuit M^{π} was obtained from M by making changes π that broke property $\xi(M, M^{\pi})$.

Let N^{π} denote a circuit specifying property $\xi(M, M^{\pi})$. In the experiment, we tested N^{π} using three approaches. The first approach was to apply tests generated to detect stuck-at faults (SAF) [1] in M. We used SAF tests as an example of a test set driven by a coverage metric 10 The second approach was random testing of N^π . In the third approach we did the following. First, we built a CTS^{aa} for circuit N^\emptyset specifying property $\xi(M,M^\pi)$ for the case where $\pi=\emptyset$ and hence M^π was identical to M. (Obviously, $N^\emptyset\equiv 0$ holds.) Then we re-used this CTS^{aa} to verify circuit N^π for the case $\pi\neq\emptyset$.

TABLE II Bug detection. CTS^{aa}s are computed for |V|=18. The number of random tests is limited to 10^8 . An asterisk marks test sets with a counterexample

name		#ga-	SAF		random		testing by			
	vars	tes	tests		tests		CTS ^{aa}			
			#tests	time	#tests	time	SSA	#tests	time	
				(s.)	$\times 10^6$	(s.)			(s.)	
cmugigamax	104	2,007	989	4.5	100	1,649	50	3,421*	22	
kenoopp1	162	2,247	1,007	4.7	100	2,147	72	2,345*	20	
pdackjack4	198	1,251	216	0.4	2.4*	30	62	728*	8.5	
pdtpmsns2	236	1,187	967	1.0	100	1,507	31	560*	1.2	
abp4pold	258	2,547	1,306	6.6	100	3,555	22	500*	1.5	
pdtvissfeistel	342	2,111	1,232	2.8	100	4,557	86	932*	35	
neclaftp1001	398	2,707	1,723	0.2	100	1,313	40	417*	6.7	
mentorb00	640	2.951	1,932	10	3.4*	688	43	1,476*	15	

A representative subset of examples we tried is shown in Table II. The first column gives the name of the HWMCC-10 benchmark from which circuit M was extracted. The next two columns show the size of the circuit. The following two columns list the number of SAF tests and the total run time (i.e. time taken to generate tests 11 and run simulation by Minisat). The next two columns show the performance of random testing. The last three columns describe testing by CTS aa s. The first column of the three gives the size of the SSA for formula H(V) generated by GenPCT. The set of variables V, |V|=18, forming an internal cut was generated by procedure GenCut (see Fig. 7). The next column shows the size of a CTS aa obtained with Tries set to 100. The last column gives the total run time.

The test sets with a counterexample breaking $\xi(M,M^\pi)$ are marked with an asterisk. Table II shows that SAF tests failed to detect a bug, random tests found a bug for two examples and CTS^{aa}s succeeded for all examples. (On the other hand, the same SAF tests and CTS^{aa}s found bugs in all eight examples modified to check *regular* equivalence i.e the property $(y_1 \equiv y_1^\pi) \wedge (y_2 \equiv y_2^\pi)$. Random testing limited to 100 million tests found a bug in five examples.) So CTS^{aa}s proved effective even in testing a "weak" property.

C. Testing corner cases

In the third experiment, we generated CTS^{as} and CTS^{as} to test corner cases (see Subsection VI-B). First, we formed a circuit K that evaluates to 0 for almost all input assignments. So, the assignments for which K evaluates to 1 are corner

cases¹². We compared the frequency of hitting corner cases by random tests and by tests of a set T built by GenPCT as follows. Let N be a miter of copies K' and K'' (see Figure 9). The set T was generated using a projection of N either on the set X of input variables or an internal cut of N.

TABLE III
Testing corner cases

name	la- tch	#inp vars	#and vars	#ga- tes	random testing		testing by CTS ^a and CTS ^{aa}				
					#te- sts	#hits %	test set	V	#te- sts	#hits %	time (s.)
pdgigamax5	L46	43	10	512	10^{5}	0.02	CTS ^a	43	547	7.1	0.2
pdgigamax5	L46	63	30	512	10^{8}	0	CTS ^a	63	1,243	3.0	0.2
pdtvisbpb1	L48	46	10	108	10^{5}	0.04	CTS ^a	46	398	9.0	0.01
pdtvisbpb1	L48	66	30	108	10^{8}	0	CTS ^a	66	736	3.1	0.03
abp4pold	L270	139	10	637	10^{5}	0.02	CTS ^{aa}	35	2,047	8.5	0.9
abp4pold	L270	159	30	637	10^{8}	0	CTS ^{aa}	55	5,256	3.3	2.1
mentorbm1p00	L8670	636	10	1,630	10^{5}	0.1	CTS ^{aa}	35	594	11	3.7
mentorbm1p00	L8670	656	30	1,630	10^{8}	0	CTS ^{aa}	55	2,009	4.7	8.7

To build circuit K, we extracted the circuit R specifying the next state function of a latch of a HWMCC-10 benchmark and composed it with an n-input AND gate as shown in Figure 11. The circuit K outputs 1 only if R evaluates to 1 and the first n-1 inputs variables of the AND gate are set to 1 too. So the input assignments for which K evaluates to 1 are "corner cases".

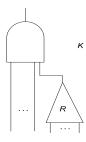


Fig. 11. Circuit K whose output value is biased to 0

The results of the experiment are given in Table III. The first two columns name the benchmark and latch whose next state function was used as circuit R. The next three columns give the total number of input variables of K, the value of n in the n-input AND gate fed by R and the number of gates in circuit K. The following pair of columns describes the performance of random testing. The first column of this pair gives the total number of tests. The next column shows the percentage of times circuit K evaluated

to 1 (and so a corner case was hit). The last five columns of Table III describe the results of GenPCT. The first column of the five indicates whether a CTS^a or CTS^{aa} was generated. The second column gives the size of set V on which the projection of N was computed. CTS^a s were generated with V=X. When computing CTS^{aa} s, the set V formed an internal cut of N and the value of Tries was set to 1. The next column shows the size of the test set. The fourth column gives the percentage of times a corner case was hit. The last column shows the total run time.

The examples of Table III were generated in pairs that shared the same circuit R and were different only in the size of the AND gate fed by R. For instance, in the first and second entry of Table III, circuit K was obtained by composing the

 $^{^{10}\}mathrm{Note}$ that SAF tests are stronger than tests satisfying traditional coverage metrics e.g. those used in software. In addition to exciting an event in M, a SAF test must propagate the effect of this event to a primary output of M.

¹¹To generate SAF tests we wrote a simple program based on Minisat. Although this program did not have the efficiency of a dedicated ATPG tool it was good enough for the purpose of studying the effectiveness of SAF tests.

 $^{^{12}}$ We assume here that K is a subcircuit of some circuit M. The input assignments for which K evaluates to 1 are corner cases for M.

same circuit R extracted from benchmark pdtvisgigamax5 with 10-input and 30-input AND gates respectively. Table III shows that for circuits with a 10-input AND gate, random testing hit corner cases but the percentage of those events was much lower than for CTS^as and CTS^{aa}s. On the other hand, 100 millions of random tests failed to hit a single corner case for examples with a 30-input AND gate in sharp contrast to CTS^{as} and CTS^{aa}s.

D. Testing properties defined incorrectly

TABLE IV
Testing a "misdefined" property of a counter. CTS^{aa} is computed for |V|=14

	#time	#rand		CTS ^{aa}				
C_p	fra-	tests	#SAF	#it	#te-	time		
	mes	$\times 10^6$	tests	ter	sts	(s.)		
C_4	14	0.001*	172*	1	572*	0.1		
C_5	30	28*	505	2	1,393*	0.2		
C_6	62	100	1,276	2	338*	0.5		
C_7	126	100	3,031	1	1,025*	2.1		

The objective of the last experiment was to show that one can use tests generated by GenPCT to address the problem of incorrect definition of properties (see Subsection VI-C). Assume that our design D contains a p-bit counter. Denote this counter as C_p . Let $val(C_p)$ denote the current value of C_p . As-

sume that C_p has one initial state $val(C_p)=0$ and the counter is reset to this state every time it reaches state $val(C_p)=2^p-2$. So property ξ that $val(C_p)<2^p-1$ is true. Assume that the correctness of D requires proving a stronger property ξ' that, say, $val(C_p)<2^p-3$ holds. In contrast to ξ , property ξ' is not true. Let N (respectively N') be a circuit specifying the correctness of ξ (respectively ξ') for a given number of time frames. Let T be a CTS^{aa} built by GenPCT when proving $N\equiv 0$ under the assumption that the initial state of C_p is $val(C_p)=0$ (see Subsection VI-D). The idea of the experiment was to show that T could contain a counterexample to $N'\equiv 0$. So, testing design D by T could expose a bug overlooked due to checking property ξ instead of ξ' .

Circuits N and N' above were obtained by unrolling the transition relation of the counter k times and adding gates specifying property ξ or ξ' . The value of k was set to 2^p-2 to guarantee the existence of a trace breaking ξ' . Table IV compares random and SAF tests¹³ with a CTS^{aa}. The latter was computed for a set V specifying an internal cut of Nand Tries set to 1. The second column of Table IV shows the number of times the transition relation was unrolled to obtain N and N'. The next two columns describe results of running random and SAF tests. An asterisk marks test sets with a counterexample to ξ' . The last three columns show the performance of CTS^{aa}s. The first column of the three gives the number of iterations needed to break ξ' . In each iteration, a new CTSaa was generated using a different choice of the center of SSA P (see Definition 2). The last two columns give the total number of tests and run time summed up over all iterations.

Table IV shows that random testing broke ξ' only for C_4 and C_5 and SAF tests succeeded only for C_4 . Tests of CTS^{aa} broke ξ' for all 4 examples.

VIII. BACKGROUND

As we mentioned earlier, traditional testing checks if a circuit M is correct as a whole. This notion of correctness means satisfying a conjunction of many properties of M. For this reason, one tries to spray tests uniformly in the space of all input assignments. To improve the effectiveness of testing, one can try to run many tests at once as it is done in symbolic simulation [4]. To avoid generation of tests that for some reason should be or can be excluded, a set of constraints can be used [12]. Another method of making testing more reliable is to generate tests exciting a particular set of events specified by a coverage metric [15]. Our approach is different from those above in that it is aimed at testing a particular property of M.

The method of testing introduced in [10] is based on the idea that tests should be treated as a "proof encoding" rather than a sample of the search space. (The relation between tests and proofs have been also studied in software verification, e.g. in [7], [8], [2]). In this paper, we take a different point of view where testing becomes a *part* of a formal proof namely the part that performs structural derivations.

Reasoning about SAT in terms of random walks was pioneered in [13]. The centered SSAs we introduce in this paper bear some similarity to sets of assignments generated in derandomization of Schöning's algorithm [5]. Typically, centered SSAs are much smaller than uncentered SSAs of [9].

The first version of SemStr procedure is presented in report [11]. It has a much tighter integration between the structural part (computation of SSAs) and semantic part (derivation of formula H implied by the original formula). The advantage of the new version of SemStr described in this paper is twofold. First, it is much simpler than SemStr of [11]. In particular, any resolution based SAT-solver that generates proofs can be used to implement the new SemStr. Second, the simplicity of the new version makes it much easier to achieve the level of scalability where SemStr becomes practical.

IX. CONCLUSION

We consider the problem of finding a Complete Test Set (CTS) for a combinational circuit N that is a test set proving $N \equiv 0$. We use the machinery of stable sets of assignments to derive non-trivial CTSs i.e. those that do not include all possible input assignments. Computing a CTS for a large circuit N is inefficient. So, we present a procedure that generates a test set for a "projection" of N on a subset V of variables of N. Depending on the choice of V, this procedure generates a test set CTS^a that is an approximation of an CTS or a test set CTS^{aa} that is an approximation of CTS^a. We give experimental results showing that CTS^{aa}s can be efficiently computed even for large circuits and are effective in solving verification problems.

 $^{^{13}}$ SAF tests were generated for the circuit obtained by unrolling the transition relation of the counter k times. The input variables of this circuit corresponding to state variables of the first time frame were set to 0 (to take into account the initial state of the counter).

REFERENCES

- [1] M. Abramovici, M. Breuer, and A. Friedman. *Digital Systems Testing and Testable Design*. John Wiley & Sons, 1994.
- [2] N. Beckman, A. Nori, S. Rajamani, R. Simmons, S. Tetali, and A. Thakur. Proofs from tests. *IEEE Transactions on Software Engi*neering, 36(4):495–508, July 2010.
- [3] A. Biere, A. Cimatti, E. Clarke, M. Fujita, and Y. Zhu. Symbolic model checking using sat procedures instead of bdds. In *DAC*, pages 317–320, 1999.
- [4] R. Bryant. Symbolic simulation—techniques and applications. In DAC-90, pages 517–521, 1990.
- [5] E. Dantsin, A. Goerdt, E. Hirsch, R. Kannan, J. Kleinberg, C. Papadimitriou, P. Raghavan, and U. Schöning. A deterministic (22/(k+1))n algorithm for k-sat based on local search. *Theoretical Computer Science*, 289(1):69 83, 2002.
- [6] N. Eén and N. Sörensson. An extensible sat-solver. In SAT, pages 502–518, Santa Margherita Ligure, Italy, 2003.
- [7] C. Engel and R. Hähnle. Generating unit tests from formal proofs. In TAP, pages 169–188, 2007.
- [8] P. Godefroid and N. Klarlund. Software model checking: Searching for computations in the abstract or the concrete. In *Integrated Formal Methods*, pages 20–32, 2005.
- [9] E. Goldberg. Testing satisfiability of cnf formulas by computing a stable set of points. In *Proc. of CADE-02*, pages 161–180, 2002.
- [10] E. Goldberg. On bridging simulation and formal verification. In VMCAI-08, pages 127–141, 2008.
- [11] E. Goldberg. Generation of complete test sets. Technical Report arXiv:1804.00073 [cs.LO], 2018.
- [12] N. Kitchen and A.Kuehlmann. Stimulus generation for constrained random simulation. In *ICCAD-07*, pages 258–265, 2007.
- [13] C. H. Papadimitriou. On selecting a satisfying truth assignment. In 32nd Annual Symposium of Foundations of Computer Science, pages 163–169, Oct 1991.
- [14] Berkeley Logic Synthesis and Verification Group. ABC:
 A system for sequential synthesis and verification, 2017.
 http://www.eecs.berkeley.edu/~alanmi/abc.
- [15] S. Tasiran and K. Keutzer. Coverage metrics for functional validation of hardware designs. *IEEE Design Test of Computers*, 18(4):36–45, Jul 2001.
- [16] Z. Vasicek. Relaxed equivalence checking: a new challenge in logic synthesis. In *Int. Symp. on Design and Diagnostics of Electronic Circuits Systems (DDECS)*, pages 1–6, 2017.
- [17] Minisat2.0. http://minisat.se/MiniSat.html.

APPENDIX I PROOFS

Proposition 1: Formula H is unsatisfiable iff it has an SSA. Proof: If part. Assume the contrary i.e. P is an SSA of H with center \vec{p}_{init} and AC-mapping Φ and H is satisfiable. Let \vec{s} be an assignment satisfying H that is the closest to \vec{p}_{init} in terms of the Hamming distance. Then procedure BuildPath (see Fig. 1) can build a sequence of assignments $\vec{p}_1, \ldots, \vec{p}_i$ such that

- $i = Hamming_distance(\vec{p}_{init}, \vec{s}) + 1$
- $\vec{p}_1 = \vec{p}_{init}$ and $\vec{p}_i = \vec{s}$

By definition of *BuildPath*, assignment \vec{p}_{j+1} is closer to \vec{s} and farther away from \vec{p}_{init} than \vec{p}_{j} where $1 \leq j \leq i-1$. This means that \vec{p}_{j+1} is in $Nbhd(\vec{p}_{init}, \vec{p}_{j}, C)$ where $C = \Phi(\vec{p}_{j})$. In particular, \vec{s} is in $Nbhd(\vec{p}_{init}, \vec{p}_{i-1}, C)$ and so \vec{s} is in P. However, by definition of an SSA, P consists only of assignments falsifying H. Thus, we have a contradiction.

Only if part. Assume that formula H is unsatisfiable. By applying *BuildSSA* (see Fig. 2) to H, one generates a set P

that is an SSA of H with respect to some center \vec{p}_{init} and AC-mapping Φ . QED

APPENDIX II CTSs AND CIRCUIT REDUNDANCY

Let $N\equiv 0$ hold. Let R be a cut of circuit N. We will denote the circuit between this cut and the output of N as N_R (see Figure 12). We will say that N is **non-redundant** if $N_R\not\equiv 0$ for any cut R other than the cut specified by primary inputs of N. Note that if $N_R\not\equiv 0$ for some cut R, then $N_{R'}\not\equiv 0$ for every cut R' located above R.

Definition 3 of a CTS may not work well if N is highly redundant. Assume, for instance, that $N_R \equiv 0$ holds for a cut R. This means that the clauses specifying gates of N below R (i.e. those that are not in N_R) are redundant in $F_N \wedge z$. Then one can build an SSA P for $F_N \wedge z$ as follows. Let P_R be an SSA for $F_{N_R} \wedge z$. Let \vec{v} be an arbitrary assignment to the variables of $Vars(N) \setminus Vars(N_R)$. Then by adding \vec{v} to every assignment of P_R one obtains an SSA for $F_N \wedge z$. This means that for any test \vec{x} , $Cube(\vec{x})$ contains an SSA of $F_N \wedge z$. Therefore, according to Definition 3, circuit N has a CTS consisting of just one test.

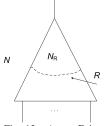


Fig. 12. A cut R in circuit

The problem above can be solved using the following observation. Let T be a set of tests $\{\vec{x}_1,\ldots,\vec{x}_k\}$ for N where $k \leq 2^{|X|}$. Denote by \vec{r}_i the assignment to the variables of cut R produced by N under input \vec{x}_i . Let T_R denote $\{\vec{r}_1,\ldots,\vec{r}_k\}$. Denote by T_R^* the set of assignments to variables of R that cannot be produced in N by any input assignment. Now

assume that T is constructed so that $T_R \cup T_R^*$ is a CTS for circuit N_R . This does not change anything if N_R is itself redundant (i.e. if $N_{R'} \equiv 0$ for some cut R' that is closer to the output of N than R). In this case, it is still sufficient to use T of one test because N_R has a CTS of one assignment (in terms of cut R). Assume however, that N_R is non-redundant. In this case, there is no "degenerate" CTS for N_R and T has to contain at least $|T_R|$ tests. Assuming that T_R^* alone is far from being a CTS for N_R , a CTS T for N will consist of many tests.

So, one can modify the definition of CTS for a redundant circuit N as follows. A test set T is a CTS for N if there is a cut R such that

- circuit N_R is non-redundant i.e.
 - $N_R \equiv 0$ holds
 - $N'_R \not\equiv 0$ for every cut R' above R
- set $T_R \cup T_R^*$ is a CTS for N_R .