GENERALIZE SYMBOLIC KNOWLEDGE WITH NEURAL RULE ENGINE

Shen Li * Hengru Xu † Zhengdong Lu

Deeplycurious.ai

ABSTRACT

As neural networks have dominated the state-of-the-art results in a wide range of NLP tasks, it attracts considerable attention to improve the performance of neural models by integrating symbolic knowledge. Different from existing works, this paper investigates the combination of these two powerful paradigms from the knowledge-driven side. We propose Neural Rule Engine (NRE), which can learn knowledge explicitly from logic rules and then generalize them implicitly with neural networks. NRE is implemented with neural module networks in which each module represents an action of a logic rule. The experiments show that NRE could greatly improve the generalization abilities of logic rules with a significant increase in recall. Meanwhile, the precision is still maintained at a high level.

1 Introduction

Human cognition successfully integrates the connectionist and symbolic paradigms. Yet the modelling of cognition develops separately in neural computation and symbolic logic areas (Garcez et al., 2012). Neural networks are well known for their inductive learning and generalization capabilities on large amounts of data, while symbolic logic rules are mostly constructed with expert knowledge, which yields high precision and good interpretabilities.

Minsky (1991) states that both symbolism and connectionist have virtues and deficiencies, and we need integrated systems that can exploit the advantages of both. Recently, there is a movement towards a fruitful combination of these two streams, e.g. integrating symbolic knowledge into neural networks (Hu et al., 2016; Lu et al., 2018; Luo et al., 2018). As pre-defined symbolic knowledge can greatly improve the learning effectiveness of neural models, it raises the question that can neural networks help to improve the generalization abilities of rules?

Nowadays, symbolic knowledge is still widely used in few data scenarios or combined with statistical models. However, logic rules built with symbolic knowledge have poor generalization abilities and thus relatively low recalls. For human it is very natural to learn a piece of knowledge at first, and then use a couple of cases to generalize the knowledge. Inspired by this learning strategy, we propose a neural rule engine (NRE), in which rules can acquire higher flexibility and generalization ability with the help of neural networks, while they can still maintain the advantages of high precision and interpretabilities.

In this paper, we construct logic rules with the most widespread regular expressions (REs). NRE transforms the rules into neural module networks (NMN) which have symbolic structures. Specifically, the transformation involves 2 steps:

- Parse a RE into an action tree composed of finite pre-defined actions. This operation is inspired
 by Kaplan and Kay (1994)'s work where each RE is considered as a finite-state machine (FSM).
 The types and orders of actions are determined by a neural parser or a symbolic parser.
- Represent the RE actions as neural-symbolic modules. Each module can be either customized neural networks, or a symbolic algorithm.

^{*} shen@deeplycurious.ai

[†] Work performed when he worked as an intern from Beijing University of Post and Telecommunication.

With neural rule engine, a system can learn knowledge explicitly from logic rules and generalize them implicitly with neural networks. It is not only an innovative paradigm of neural-symbolic learning, but also an effective solution to real life applications, including improving the existing rule-based systems and building neural rule methods for applications which do not have sufficient training data.

2 RELATED WORK

Neural symbolic learning Neural-symbolic systems have been applied to various tasks, including ontology learning, fault diagnosis, robotics, training and assessment in simulators (Hitzler et al., 2005; de Penning et al., 2011; Garcez et al., 2015). Recently, there are other efforts in the topical proximity of the core field in neural-symbolic integration (Besold et al., 2017), including paradigms in computation and representation such as "conceptors" (Jaeger, 2014), "Neural Turing Machines" (NTMs) (Graves et al., 2014).

In addition, a line of research aims to encode symbolic rules or prior knowledge into neural networks. Hu et al. (2016) harness neural networks by logic rules, transferring the structured information into the network parameters. Xiao et al. (2017) exploit prior knowledge such as weighted context-free grammar and the likelihood that entities occur in the input to form the "background" to RNN models. Lu et al. (2018) present Object-oriented Neural Programming, allowing neural and symbolic representing and reasoning over complex structures for semantic parsing. Li et al. (2017) encode semantic features into CNNs filters instead of initializing them randomly. Wang et al. (2017) propose a framework based on CNN where text representations are incorporated with words and relevant concepts conceptualized by rules in a knowledge base. Luo et al. (2018) exploit expressiveness of regular expressions at different levels of a neural network, aiming to use the information provided by rules to improve the performance of the network. Different from existing works which enhance the performance of NNs by introducing prior knowledge, this work focuses on the knowledge side, and aims to improve logic rules with NNs.

Neural module networks Neural Module Networks (NMN), first proposed in Visual Question Answering (VQA), are composed of collections of joint-trained neural models.

Andreas et al. (016a) use a rule-based dependency parser to determine the basic computational modules needed to answer the question, as well as the relations between the modules. Andreas et al. (016b) present a model for selecting layouts from a set of structures automatically generated by a dependency parser, which is called Dynamic Neural Module Network. Hu et al. (2017) propose End-to-End Module Networks, which learn to generate network structures with a neural parser.

Since each RE can be considered as a finite-state machine (FSM) (Kaplan and Kay, 1994), we can use finite pre-defined actions to interpret REs. Inspired by these works, we propose Neural Rule Engine (NRE), where REs are composed of finite, reusable, computational and joint-trained modules. With NRE, knowledge is learned explicitly from logic rules and generalized implicitly with neural networks.

3 NEURAL RULE ENGINE

It is worth noting that the learning process of human does not rely on only the data (cases) or the logic knowledge, but the combination of them. For example, when a father introduces the concept of bird to his child, he may point to a visual bird (a live one or an image), and tell his child this flying animal with feathers is a bird. Given the knowledge of bird and a couple of visual cases, the child becomes capable of recognizing a bird. Inspired by this, we propose a novel strategy to teach models to learn rules like children, where we impart a rule to models at first, and then use a couple of cases to help models generalize the knowledge.

3.1 ARCHITECTURE

NRE consists of two main components: a set of actions (neural modules or simply mathematical functions) that provide basic operations, and a layout parser (neural networks or predefined algorithms) to predict a specific layout for every RE. With this layout, modules are dynamically assem-

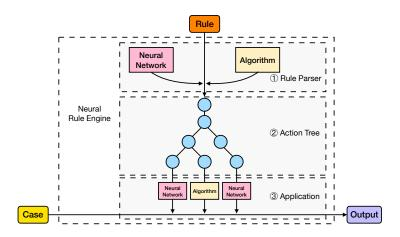


Figure 1: NRE includes action modules and a rule parser, both of which can either be trained neural networks or predefined algorithms. The circles in "Action Tree" are actions with corresponding parameters predicted by the "Rule Parser".

```
Label: 尾随作案 (Crime with Trailing) [Chinese Criminal Case Classification] Rule: 跟在.*后间跟踪@@事主.*跟随 follow.* behind|tail after@@victim.* followed Case: 2003年12月21日中午12时,东浦村张某与王某某二人到临西县游玩,被三名男子跟踪,后用刀威逼,抢走手机一只。 12:00, 21st, Dec, 2003, Zhang Mou and Wang Moumou traveled to Linxi. Three men tailed after them and stripped them of a cell phone with the threat of a knife. (Matched)

Label: Origin-Entity [Entity Relation Classification, SemEval-2010] Rule: island.*</el>
'farmed for.*<e2>@@<e2>(year|profit).*</e2>
Case: The <e1>island</e1> was farmed for <e2>oats</e2> and barley until 1796 when the owner mandated that oak and alder trees be planted. (Matched) Case: It is set in the most beautiful surroundings and the <e1>land</e1> has been biodynamically farmed for many <e2>years</e2>. (Unmatched)
```

Figure 2: Rule examples.

bled. An overview pipeline of our model is shown in Figure 1. NRE is interpretable and flexible, which can be considered as an "enhanced" rule engine.

NRE can be widely applied to a variety of tasks. The output can be a labeled sequence, whose length is the same as the case. In this situation, NRE can be served for sequence labeling task. Besides, NRE can determine whether a case is matched with a rule and output a label for classification task.

In this paper, we use REs to represent rules. Figure 2 illustrates two classification rule examples. We define a rule as: $r_{y_m i} = [r_0, \cdots, r_k]$ and a case as: $x = [x_0, \cdots, x_n]$ where $r_{y_m i}$ denotes the ith rule corresponding to label y_m, r_k is a token in the regular expression, and x_n is a token in the case. If rule $r_{y_m i}$ matches case $x, r_{y_m i}(x) = 1$, and if not, $r_{y_m i}(x) = 0$. Given a case x, the model needs to choose the correct labels from $y = [y_0, \cdots, y_m]$.

In our method, each rule has a positive part and a negative part, which are separated by "@@". The positive part is what should appear in a case and the negative shouldn't. As shown in the second case in Figure 2, rule r matches case x when $island.*\langle /e1\rangle.*farmed\ for.*\langle e2\rangle$ matches x and $\langle e2\rangle(year|profit).*\langle /e2\rangle$ doesn't. In this example, the relation between e1 and e2 will be labeled as "Origin-Entity" if the rule matches the case.

Given a rule $r_{y_m i} = [r_0, \dots, r_k]$, the parser firstly predicts a functional expression $f_{y_m i} = [a_0(p_0), a_1(p_1), \dots, a_j(p_j)]$, listed in "Action Tree" (Figure 5), consisting of actions and parameters, where a_j indicates the action and p_j indicates the parameter for action a_j . In implementation, we use Reverse Polish Notation (RPN) (Burks et al., 1954), post-order traversal over the syntax tree,

to represent REs (Figure 6). A network is assembled with the modules according to the specific RPN to get the final output.

3.2 NEURAL MODULES

Action	Detail	
$\overline{Find_Positive(x)}$	NINI / + -1 ()	
Find tokens matching x .	NN / $re.match(x)$	
$\overline{Find_Negative(x)}$	NN / re.match(x)	
Find tokens matching x .	MN / Te.maten(x)	
$\overline{And_Ordered(x_1,x_2,d)}$		
Determine if the distance between	NN / $x_1\{,d\}x_2$	
x_1 and x_2 meets d .		
$And_Unordered(x_1,x_2)$	$(x_1 + x_2) * sum(x_1) * sum(x_2)$	
Determine if x_1 and x_2 co-occur.	$(x_1 + x_2) * sam(x_1) * sam(x_2)$	
$\overline{Or(x_1,x_2)}$	m. m.	
Determine if x_1 or x_2 occurs.	$x_1 + x_2$	
$\overline{Output(x)}$	max(x)	
Output labels.	max(x)	

Table 1: Actions

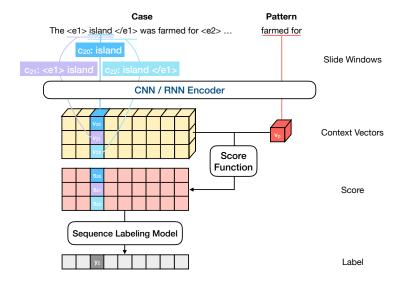


Figure 3: "Find" module. Given a case and a pattern, "Find" module is designed to label every token of the case, indicating if the token is "found" by the pattern. The figure shows how to label y_2 for token island.

We define 6 basic actions and the most of REs can be interpreted by them. As shown in Table 1, "Find_Positive", "Find_Negative" and "And_Ordered" modules are based on neural networks while the other modules are based on mathematical methods. "Find" modules aim to find the related words in a sentence, and then label them. The process is similar to sequence labeling. Since "Find" modules may have different preferences (recall and precision) to the positive patterns and the negative patterns, we split "Find" modules into "Find_Positive" and "Find_Negative". "And" modules ("And_Ordered" and "And_Unordered") are designed to process the relation between two groups of labels and output new labels.

"Find" module is illustrated in Figure 3. Given a case $x = [x_0, \dots, x_n]$ and an action Find(p), where p is a pattern, "Find" Module aims to label 0 or 1 (1 indicates this token is matched with p) for every token of x. Different contexts are obtained by slide windows of various lengths and each

of them is encoded to a fixed-length vectors by a neural network:

$$v_{ij} = NN(c_{ij}) \tag{1}$$

where c_{ij} is the j^{th} context of the i^{th} word, and v_{ij} is the representation of context c_{ij} . Also, p is encoded to a fixed-length vector v_p by the same NN. Finally, we use Function 2 to calculate the scores between every context c_{ij} and fixed-length vector v_p , and then we decide the label 0 or 1 by the scores using a sequence labeling model, which maps scores s_i to a label y_i at every position of x.

$$s_{ij} = Score(v_{ij}, v_p) = v_{ij}^T * W * v_p$$
(2)

where W is a matrix that can be trained. As shown in Figure 3, given a word x_2 and a pattern p, we first extract different levels contexts $c = [c_{20}, c_{21}, c_{22}]$ with the window size of 2, where c_{20} is x_2, c_{21} is $x_1 \oplus x_2, c_{22}$ is $x_2 \oplus x_3$ and \oplus is the concatenation operator. Then c and p are encoded to fixed-length vectors $v_c = [v_{20}, v_{21}, v_{22}]$ and v_p by the same encoder. After that, we use function 2 to calculate scores $s_2 = [s_{20}, s_{21}, s_{22}]$ between v_c and v_p . Finally, label y_2 is output according to s_2 with a sequence labeling model.

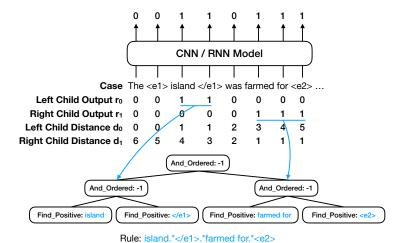


Figure 4: "And_Ordered" module. A rule $The\langle e1\rangle island\langle e1\rangle was farmed for \langle e2\rangle \cdots$ is parsed to a tree structure as the action sequence. The figure shows how the root node "And_Ordered" merges the two label sequences calculated by two subnodes.

As shown in Figure 4, "And_Ordered" module is designed to process the relation between two groups of sequential labels and output new labels. Distance parameter d is required for "And_Ordered" module, indicating the maximum distances between two input sequential labels. Distance -1 means that the two input labels can be combined at an arbitrary distance. For the root node "And_Ordered" in Figure 4, the left child output r_0 is $0\ 0\ 1\ 1\ 0\ 0\ 0\ 0$, indicating that tokens island and $\langle e1\rangle$ are "found" respectively by "Find_Positive: island" and "Find_Positive: $\langle e1\rangle$ ", and they are merged by "And_Ordered" in the left node. The right child output r_1 is calculated in the same way. d_0 and d_1 , indicating the distance from the found token in r_0 and r_1 , are calculated based on distance -1. $\frac{1}{2}$

3.3 LAYOUT POLICY

For every module, it can be a predefined algorithm or a customized neural network. Similarly, the rule parser can also be implemented with a predefined algorithm or a neural network. A neural rule parser can reconstruct rules and make rules more flexible than a deterministic algorithm (Table 5 and Table 8). As shown in Figure 5, the layout parser predicts a tree structure for each rule. We treat the tree structure as a RPN for convenience. Figure 6 shows a RE example and its linearized RPN sequence, which consists of actions and parameters. Then the layout prediction problem turns

¹We conduct experiments with CNN and RNN to determine which model works best. Experiments show that CNN and RNN are comparable in accuracy, but CNN has a faster speed. So we select CNN to implement the modules.

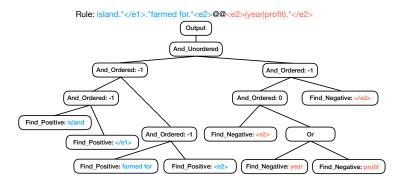


Figure 5: A rule is parsed to a tree structure. Each node is an action with a specific parameter and its child nodes which are served as the inputs.

```
Rule: island.*</e1>.*farmed for.*<e2>@@<e2>(year|profit).*</e2>
Reverse Polish Notation: "island" Find_Positive "</e1>" Find_Positive -1 And_Ordered "farmed for" Find_Positive "ce2>" Find_Positive -1 And_Ordered -1 And_Ordered "<e2>" Find_Negative "profit" Find_Negative Or 0 And_Ordered "</e2>" Find_Negative -1 And_Ordered And_Unordered Output
```

Figure 6: An example showing how to linearize a RE to a sequence of modules and their parameters.

into a sequence-to-sequence learning problem from REs to modules and their parameters. We train a novel seq2seq model to predict RPNs from REs.

3.4 Training Method

The pretrained fastText (Bojanowski et al., 2017) word embeddings are used as input, they are kept static during the training. We will introduce how to train modules and layouts separately.

The training of modules has two phases: pretraining and finetuning. In the pretraining phase, we generate the training data for modules based on sentences in training set, i.e. we randomly select patterns and sentences that match the patterns. For a better recall, the maximum epoch number is set to avoid overfitting. In the finetuning phase, we use an algorithm to transform a rule to a tree. Then the network is assembled according to the layout and the final prediction is given based on the results of each module. We use the final result to finetune the modules with Reinforcement Learning. Taking "Find_Positive" modules as an example, a "Find_Positive" module is to label 0 or 1 for every token of x according to p_i . If the final prediction contains y_i while the ground truth doesn't, we believe that "Find_Positive" modules "Find" too many tokens and we punish "Find_Positive" modules whose predictions are 1.

The model for layout parser is shown in Figure 7. Given a rule, the layout parser is to predict a specific RPN, consisting of actions and parameters. Considering it is difficult to predict actions and parameters at the same time, we split the training process into three phases:

Phase 1. predict actions

Phase 2. predict parameters based on the actions and the input sentence

Phase 3. jointly finetune actions and parameters

In Phase 1, we use an attentional seq2seq model to predict actions. As shown in Figure 7, the encoder is a three-layer bidirectional LSTM and a one-layer unidirectional LSTM, while the decoder is a one-layer LSTM. Beam Search is used to decode actions during prediction.

In Phase 2, to predict parameters for each action, we add an action encoder (a bidirectional LSTM) to the rule encoder of Phase 1. The parameter decoder is also a one-layer LSTM. During the training, the parameters of an action need to be searched across the entire vocabulary, which is quite inefficient. To solve this problem, we propose a novel strategy to change the optimization target from Function 3 to Function 4, i.e., force the model to predict a word vector rather than to directly

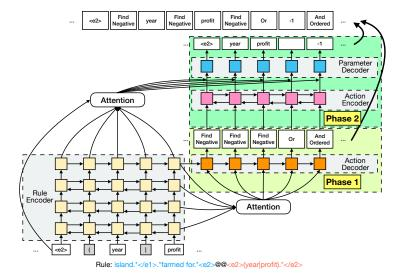


Figure 7: An seq2seq model to predict a layout.

find out the id of the target word. Since fixed word vectors are used, this strategy can greatly speed up training, and does not affect the accuracy.

$$loss = \sum_{i=1}^{n} \sum_{j=1}^{m} \hat{y}_{ij} * \log y_{ij} + (1 - \hat{y}_{ij}) * \log(1 - y_{ij})$$
(3)

$$loss = \sum_{i=1}^{n} ||vec(\hat{y}_i) - vec(y_i)||_2$$
 (4)

where n is the length of the sentence, and m is the vocabulary size. At the time of prediction, we predict a vector and consider the closest word as the predicted word based on all word vectors.

In Phase 3, we adopt the same strategy as in the module training to adjust the layout parser. According to the predicted layout, we assemble the network with trained modules and get the final result. Then Reinforcement Learning is exploited to finetune the parser based on the ground truth. We encourage any changes in the rule parser if modules and the layout predicted by the parser give a right label as same as the true label of the case. The rule parser will be punished if it assigns a wrong label to the case. Although the true labels are used, it should be noted that NRE only focuses on the matching rather than learning the true label of the case from scratch. The true labels are utilized to help NRE generalize rules in the right direction.

4 Experiment

4.1 BASELINE MODELS

To evaluate the generalization capabilities of NRE, we apply it to classification tasks. Two types of baselines are proposed: RE based and NN based. It should be noted that the task is achieved by matching cases and classification rules like rule systems. Given a case and a rule set, RE baselines directly output labels of the matched rules, and the NN baselines are trained to learn whether a rule matches the case, and assign the label of the matched rule to the case. The RE baseline has two methods: traditional RE and the improved "RE-Synonyms" which uses synonyms² to generalize the rules. NN baselines are implemented with LSTM and attention mechanism, including three variants as shown in Figure 8.

"LSTM-No-Attention" is illustrated in Figure 8a. Given a RE $r_{y_m i} = [r_1, \cdots, r_k]$, and a case $x = [x_1, \cdots, x_n]$, the case and the rule are both encoded with LSTM-No-Attention. The final

²https://ltp-cloud.com/download/

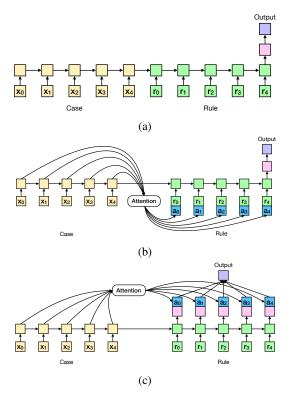


Figure 8: Figure 8a is the basic sequence model, called "LSTM-No-Attention". Figure 8b and Figure 8c are attentional sequence models, which are "LSTM-Attention-Input" and "LSTM-Attention-Output".

hidden state of the case LSTM is used as the initial hidden state of the rule LSTM. We use the final state of the rule LSTM to get prediction. The "LSTM-Attention-Input" baseline is inspired by (Bahdanau et al., 2014). As shown in Figure 8b, we force the RE to attend different parts of the case at each step of RE input. The last baseline model "LSTM-Attention-Output" is shown in Figure 8c. Given the case outputs of all timestamps $h_c = [h_{c1}, \cdots, h_{cn}]$ and the RE outputs $h_r = [h_{r1}, \cdots, h_{rm}]$, we force the case outputs h_c to attend different parts of h_r and concatenate them as $\hat{h}_r = h_c \oplus attention(h_r)$. Inspired by max-pooling in CNN (Collobert et al., 2011), which encourages the network to capture the most useful local features after convolutional layers, we utilize max-pooling on \hat{h}_r to predict final labels.

4.2 DATA AND HYPERPARAMTERS

We use two datasets to evaluate the performance of the proposed approach: the Criminal Case Classification dataset in Chinese (Lu et al., 2018) and the relation classification dataset in English (Hendrickx et al., 2009)³.

In Chinese Criminal Case Classification, each case contains one to three sentences recorded by policemen. There are 150 labels in the dataset, such as "Burglary", "Motorcycling Robbery". The entire dataset consists of 12555 cases and each case corresponds to zero, one or more than one labels. We build 239 rules with RE to label the cases. A typical example is shown in the top part of Figure 2 Both the dataset and the rule set are split into training, validation and test sets with the ratio of 80%, 10%, and 10%.

Besides, we conduct experiments with the relation classification dataset from "SemEval-2010 Task 8". Each case belongs to one of nineteen relation types. Among them, there are 7109 cases in training set, 891 in validation set and 2717 in test set. We construct a rule set, including 365 rules

³We released rules on Github: https://github.com/.

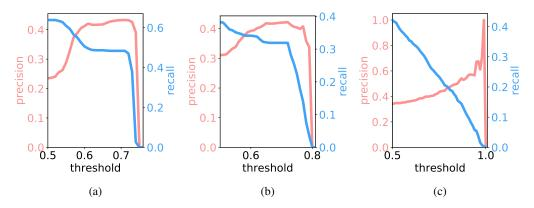


Figure 9: Tuning the threshold of confidence in baselines. Figure 9a, Figure 9b and Figure 9c are "LSTM-No-Attention", "LSTM-Attention-Input" and "LSTM-Attention-Output" respectively.

for training, 54 rules for validation and 160 rules for testing. It should be noted that all the rules are built based on the training dataset.

To train the neural layout parser and the modules, the experiments are conducted through a pretraining phase and a finetuning phase. It is important that during the pretraining phase, only the training dataset is fed into NRE. For action modules, patterns are randomly chosen from sentences in the training dataset, by which we can generate massive data. For the parser, we randomly generate RE-RPN pairs at each training step. In the finetuning phase, both the training dataset and the training rule set are used by Reinforcement Learning. To test the model, we feed the test dataset and the test rule set into NRE which have not been seen by the model.

Module	#Filters	Filter Size	Slide W	indow D	ropout	Embedding	g Size
Find_Positive	200	[1, 2, 3]	[1, 2	, 3]	0.5	300	
Find_Negative	200	[1, 2]	[1,	2]	0.5	300	
And_Ordered	100	[3, 4, 5]	N/.	A	0.5	300	
Modi	ule RN	N Size Bea	m Width	Dropout	Embe	edding Size	
Rule Pa	arser 5	500	3	0.5		300	

Table 2: Hyperparameters

We train models with Adadelta Optimizer (Zeiler, 2012) and finetune them by Stochastic Gradient Descent (SGD) (Kiefer et al., 1952) with learning rate 0.001. We utilize pretrained fastText (Bojanowski et al., 2017) word vectors as inputs. More hyperparameters are shown in Table 2.

4.3 RESULT

Model	Precision	Recall	F1
RE	1.0	0.1779	0.3021
RE-Synonyms	0.9773	0.1897	0.3177
LSTM-No-Attention	0.2348	0.6382	0.3434
LSTM-Attention-Input	0.3106	0.3824	0.3428
LSTM-Attention-Output	0.3400	0.4221	0.3766
NRE-Char	0.8104	0.2515	0.3838
NRE-Char-Finetune	0.9261	0.2765	0.4258
NRE-Word	0.6127	0.3559	0.4502
NRE-Word-Finetune	0.9237	0.3382	0.4952

Table 3: NRE on the Criminal Case Classification dataset. With "Finetune", NRE increases the recall of rules significantly while maintaining a high precision.

Model	Precision	Recall	F1
RE	0.9143	0.0589	0.1107
LSTM-No-Attention	0.4237	0.3485	0.3825
LSTM-Attention-Input	0.5097	0.1840	0.2704
LSTM-Attention-Output	0.5983	0.1266	0.2090
NRE-Word-Finetune	0.8837	0.1121	0.1990

Table 4: NRE on the relation classification dataset.

The results of Chinese Criminal Case Classification are summarized in Table 3, where NRE significantly outperforms 2 "RE" baselines and 3 LSTM baselines. Since tokens can be represented as characters (Hanzi) or words in Chinese, we conduct experiments with "NRE-Char" and "NRE-Word", where cases and rules are based on characters and words respectively. As illustrated in Section 3.4, "Finetune" jointly optimizes modules and the layout policy. We conduct experiments to test whether "Finetune" makes effect, and the results are listed as "NRE-Char-Finetune" and "NRE-Word-Finetune".

It can be seen that "RE" achieves 100% precision and 17.79% recall, indicating that the rules are accurate but can merely cover a small part of data. Even though "RE-Synonyms" can generalize the rules with synonyms from a dictionary, it just gains a slight improvement in recall. It is because dictionary-based synonyms only work at the word match level, and they may not be suitable for the dataset.

As shown in Table 3, the LSTM baselines achieve unsatisfactory but reasonable results. After integrating neural networks, the recall increases to a great extent, but the precision decreases to an unacceptable level. There is always a trade-off between precision and recall, so we adjust the decision threshold to make futher analysis of the model performances. As shown in Figure 9, the precision is still very low even we adjust the threshold to a very high level. The reasons are as follows. A RE has a hierarchical structure while the LSTM models read it in a linear way. And special characters in RE such as ".", "?" are difficult to be modeled by a sequence model. Besides, RE is insensitive to the length of context, but a sequence model is effective in capturing local features. By integrating attention, the model is able to detect long distance dependency between words. The "LSTM-Attention-Output" outperforms "LSTM-Attention-Input" since the rule output can directly gain information from the case output, and the most useful pattern is captured by max-pooling. In brief, the LSTM baselines can not work efficiently in learning the symbolic knowledge from logic rules with hierarchical structures.

Compared to "RE", "NRE-Word-Finetune" increases the recall of rules significantly while still maintaining a high precision. It can be seen that "Finetune" via Reinforcement Learning is critical since it makes the modules and the layout parser fit to the data. Moreover, "NRE-Word-Finetune" is more effective than "NRE-Char-Finetune" because words encode more grammatical and semantic information and have better generalization abilities than characters.

Similarity, Table 4 shows the results of relation classification task, where NRE improves the performance of rules by a significant margin.

4.4 FURTHER ANALYSIS OF NRE

Where the generalization comes from. We conduct experiments by making different combinations of neural networks and RE algorithms. The results are shown in Table 5. Specifically, "RE" can be considered a special NRE model where all modules and the layout parser are implemented by RE algorithms. "PNAS_" is the model with best flexibility and generalization ability where all modules are neural networks. The recall is improved by a significant margin when we use neural "Find_Positive" and "Find_Negative" modules to replace the RE algorithm. The performance is increased again if the "And_Ordered" is replaced by a neural network. And it is further improved when the neural layout parser is introduced to replace the predefined algorithm. Intuitively, "Find" modules aim to match the related words with patterns and neural "Find" modules are capable of finding words which are not strictly same as the words listed in the rules. For example, "Find" module can find "put inside" given "pushed into".

What the generalization is. By analyzing the classification cases, we find that the generalization ability of NRE can be seen from two aspects. Firstly, NRE is able to match semantically and grammatically similar words. As shown in Table 6, given a rule including the pattern *extracted from*, NRE can match sentences with *taken from*. Given a pattern *originate*, "Find" module can find *originating*. Likewise, *put inside* and *sends into* can be matched when *pushed into* is given in a rule. Table 7 shows some examples in Chinese. Secondly, action sequences can also be optimized with the neural layout parser. Taking the first case in Table 8 as an example, some actions and parameters are removed, which leads to better performance, such as "落水管" (downpipe) and "不锈锅管" (stainless steel pipe) are refined to "管" (pipe).

Model	Precision	Recall	F1
RE	1.0	0.1779	0.3021
PN_AS	0.9313	0.3191	0.4754
PNA_S	0.9331	0.3279	0.4853
PNAS_	0.9237	0.3382	0.4952

Table 5: Results on different combinations of neural networks and RE algorithms in NRE. "P", "N" and "A" indicate "Find_Positive", "Find_Negative" and "And_Ordered" modules respectively and "S" indicates the action sequence parser. The parts of NRE implemented by NNs are on the left side of "_" and the parts implemented by RE algorithms are on the right side.

Label	Entity-Origin
RE	<e2> @ @</e2>
Case	The < e1> woman was taken from her native
	< e2> family and adopted in England in the 1960's.
Label	Entity-Origin
RE	.* originate .*@@(signal aberration reduction).*
Case	A <e1> nunt </e1> is a pastry originating from Jewish
	<e2> cuisine </e2> and vaguely resembles nougat.
Label	Entity-Destination
RE	= /e1>.* pushed into .* <e2>@@<e2>(function care).*</e2></e2>
Cara	Then, the target PET $\langle e1 \rangle$ bottle $\langle e1 \rangle$ was put inside of
Case	a metal <e2> container </e2> , which was grounded.
Label	Entity-Destination
RE	e1>.* pushed into .* <e2>@@<e2>(function care).*</e2></e2>
Case	NASA Kepler mission sends <e1> names </e1> into
	<e2> space </e2> .
Label	Entity-Destination
RE	.* derived from .* <e2>@@</e2>
Case	A tidal wave of <e1> talent </e1> has emanated from
	this lush <e2> village </e2> .

Table 6: Examples in Relation Classification.

5 Conclusion

In this paper, we present a novel learning strategy where the neural networks and symbolic knowledge are combined from the knowledge-driven side. Based on this learning strategy, we propose Neural Rule Engine (NRE), where rules obtain the flexibility and generalization ability of neural networks, while still maintaining the high precision and interpretability. NRE is able to learn knowledge explicitly from logic rules and generalize them implicitly with neural networks. NRE consists of action modules and a rule parser, both of which can either be customized neural networks or a symbolic algorithm. Given a rule, NRE first predicts a specific layout and then modules are dynamically assembled by the layout to output the result. Besides, a staged training method is proposed where we first pretrain modules and the neural rule parser, and then use Reinforcement Learning to

Label	入室作案 (Burglary)
RE	入室@@死亡 工地
Case	2008年9月4日2时许,武进县霞榕路4号发生一起盗窃案。受害人籍希逵称,小偷攀爬阳台打开未锁的窗,进入室内,将其放在房内的手机盗走,损失物品:手机一部诺基亚牌,型号6030,串号不详,价值500元。嫌疑人不详。
Label	持锐器 (Holding a sharp instrument)
RE	水果刀@@刺绣厂 铁管 马刀帮 被盗 划分 划破
Case	2005年12月8日晨,接110指挥中心指令:城关镇岙桥里62号有人 <mark>持刀</mark> 抢劫,受害人为倪霞,犯罪嫌疑人逃跑时被抓。
Label	持枪 (Holding a gun)
RE	气枪@@
Case	2008年1月22日2时许,案犯窜至新泰市育才路29号门前,将 事主高艳的狗用 <mark>猎枪</mark> 打死后盗走,驾灰色小面包车逃走。

Table 7: Examples in Criminal Case Classification.

Label	持钝器 (Holding the blunt)
RE	锤子@@围墙 被盗 落水管 钢管厂 不锈钢管
RE Parser	锤子 Find_Positive 围墙 Find_Negative 被盗 Find_Negative Or 落水管 Find_Negative 钢管厂 Find_Negative Or 不锈钢 Find_Negative 管 Find_Negative 0 And_Ordered Or
	And_Unordered Output
Neural Parser	锤子 Find_Positive 围墙 Find_Negative 被盗 Find_Negative Or 钢管厂 Find_Negative Or 管 Find_Negative Or Or Output
Label	墙上挖洞 (Digging holes in the wall)
RE	打墙洞@@
RE Parser 打 Find_Positive 墙 Find_Positive 0 And_Ordered 洞 Find_Positive 0 And_Ordered Output	
Neural Parser	打 Find_Positive 墙 Find_Positive 0 And_Ordered Output

Table 8: Action sequences in Criminal Case Classification.

jointly finetune them. NRE is not only an innovative paradigm of neural-symbolic learning, but also an effective solution to industrial applications, e.g. upgrading the existing rule-based systems and developing neural rule approaches which do not rely on a mass of training data.

REFERENCES

- Andreas, J., Rohrbach, M., Darrell, T., and Klein, D. (2016a). Neural module networks. In *Proceedings of the IEEE Conference on Computer Vision and Pattern Recognition*, pages 39–48.
- Andreas, J., Rohrbach, M., Darrell, T., and Klein, D. (2016b). Learning to compose neural networks for question answering. In *Proceedings of NAACL-HLT*, pages 1545–1554.
- Bahdanau, D., Cho, K., and Bengio, Y. (2014). Neural machine translation by jointly learning to align and translate. *arXiv preprint arXiv:1409.0473*.
- Besold, T. R., Garcez, A. d., Bader, S., Bowman, H., Domingos, P., Hitzler, P., Kühnberger, K.-U., Lamb, L. C., Lowd, D., Lima, P. M. V., et al. (2017). Neural-symbolic learning and reasoning: A survey and interpretation. *arXiv* preprint arXiv:1711.03902.
- Bojanowski, P., Grave, E., Joulin, A., and Mikolov, T. (2017). Enriching word vectors with subword information. *Transactions of the Association for Computational Linguistics*, 5:135–146.

- Burks, A. W., Warren, D. W., and Wright, J. B. (1954). An analysis of a logical machine using parenthesis-free notation. *Mathematical tables and other aids to computation*, 8(46):53–57.
- Collobert, R., Weston, J., Bottou, L., Karlen, M., Kavukcuoglu, K., and Kuksa, P. (2011). Natural language processing (almost) from scratch. *Journal of Machine Learning Research*, 12(Aug):2493–2537.
- de Penning, H. L. H., d'Avila Garcez, A. S., Lamb, L. C., and Meyer, J.-J. C. (2011). A neural-symbolic cognitive agent for online learning and reasoning. In *IJCAI Proceedings-International Joint Conference on Artificial Intelligence*, volume 22, page 1653.
- Garcez, A., Besold, T. R., De Raedt, L., Földiak, P., Hitzler, P., Icard, T., Kühnberger, K.-U., Lamb, L. C., Miikkulainen, R., and Silver, D. L. (2015). Neural-symbolic learning and reasoning: contributions and challenges. In *Proceedings of the AAAI Spring Symposium on Knowledge Representation and Reasoning: Integrating Symbolic and Neural Approaches, Stanford.*
- Garcez, A. S. d., Broda, K. B., and Gabbay, D. M. (2012). *Neural-symbolic learning systems:* foundations and applications. Springer Science & Business Media.
- Graves, A., Wayne, G., and Danihelka, I. (2014). Neural turing machines. arXiv preprint arXiv:1410.5401.
- Hendrickx, I., Kim, S. N., Kozareva, Z., Nakov, P., Ó Séaghdha, D., Padó, S., Pennacchiotti, M., Romano, L., and Szpakowicz, S. (2009). Semeval-2010 task 8: Multi-way classification of semantic relations between pairs of nominals. In *Proceedings of the Workshop on Semantic Evaluations: Recent Achievements and Future Directions*, pages 94–99. Association for Computational Linguistics.
- Hitzler, P., Bader, S., and Garcez, A. (2005). Ontology learning as a use-case for neural-symbolic integration. In *Proceedings of the IJCAI-05 Workshop on Neural-Symbolic Learning and Reasoning*.
- Hu, R., Andreas, J., Rohrbach, M., Darrell, T., and Saenko, K. (2017). Learning to reason: End-to-end module networks for visual question answering. *CoRR*, *abs/1704.05526*, 3.
- Hu, Z., Ma, X., Liu, Z., Hovy, E., and Xing, E. (2016). Harnessing deep neural networks with logic rules. In *Proceedings of the 54th Annual Meeting of the Association for Computational Linguistics* (Volume 1: Long Papers), volume 1, pages 2410–2420.
- Jaeger, H. (2014). Controlling recurrent neural networks by conceptors. *arXiv preprint* arXiv:1403.3369.
- Kaplan, R. M. and Kay, M. (1994). Regular models of phonological rule systems. *Computational linguistics*, 20(3):331–378.
- Kiefer, J., Wolfowitz, J., et al. (1952). Stochastic estimation of the maximum of a regression function. *The Annals of Mathematical Statistics*, 23(3):462–466.
- Li, S., Zhao, Z., Liu, T., Hu, R., and Du, X. (2017). Initializing convolutional filters with semantic features for text classification. In *Proceedings of the 2017 Conference on Empirical Methods in Natural Language Processing*, pages 1884–1889.
- Lu, Z., Liu, X., Cui, H., Yan, Y., and Zheng, D. (2018). Object-oriented neural programming (oonp) for document understanding. In *Proceedings of the 56th Annual Meeting of the Association for Computational Linguistics (Volume 1: Long Papers)*, pages 2717–2726. Association for Computational Linguistics.
- Luo, B., Feng, Y., Wang, Z., Huang, S., Yan, R., and Zhao, D. (2018). Marrying up regular expressions with neural networks: A case study for spoken language understanding. In *Proceedings of the 56th Annual Meeting of the Association for Computational Linguistics (Volume 1: Long Papers)*, pages 2083–2093. Association for Computational Linguistics.
- Minsky, M. L. (1991). Logical versus analogical or symbolic versus connectionist or neat versus scruffy. *AI magazine*, 12(2):34.

- Wang, J., Wang, Z., Zhang, D., and Yan, J. (2017). Combining knowledge with deep convolutional neural networks for short text classification. In *Proceedings of IJCAI*, volume 350.
- Xiao, C., Dymetman, M., and Gardent, C. (2017). Symbolic priors for rnn-based semantic parsing. In wenty-sixth International Joint Conference on Artificial Intelligence (IJCAI-17), pages 4186–4192.
- Zeiler, M. D. (2012). Adadelta: an adaptive learning rate method. arXiv preprint arXiv:1212.5701.