SiamVGG: Visual Tracking using Deeper Siamese Networks

Yuhong Li, Xiaofan Zhang, Deming Chen {leeyh,xiaofan3,dchen}@illinois.edu

University of Illinois at Urbana-Champaign

Abstract. Recently, we have seen a rapid development of Deep Neural Network (DNN) based visual tracking solutions. Some trackers combine the DNN-based solutions with Discriminative Correlation Filters (DCF) to extract semantic features and successfully deliver the state-of-the-art tracking accuracy. However, these solutions are highly compute-intensive, which require long processing time, resulting unsecured real-time performance. To deliver both high accuracy and reliable real-time performance, we propose a novel tracker called SiamVGG¹. It combines a Convolutional Neural Network (CNN) backbone and a cross-correlation operator, and takes advantage of the features from exemplary images for more accurate object tracking. The architecture of SiamVGG is customized from VGG-16 with the parameters shared by both exemplary images and desired input video frames. We demonstrate the proposed SiamVGG on OTB-2013/50/100 and VOT 2015/2016/2017 datasets with the state-ofthe-art accuracy while maintaining a decent real-time performance of 50 FPS running on a GTX 1080Ti. Our design can achieve 2% higher Expected Average Overlap (EAO) compared to the ECO [1] and C-COT [2] in VOT2017 Challenge.

Keywords: visual tracking, Siamese Network, similarity-learning

Introduction

Visual object tracking is one of the most fundamental topics in computer vision. Building trackers with both high accuracy and reliable real-time performance is always a challenging problem. In the tracking problems, a bounding box is given of an arbitrary object in the first frame, and the goal is to report the location of the same target in following frames. With the extremely high practicability, there are growing number of tracking-related applications, which can be easily found in surveillance systems, Unmanned Aerial vehicles (UAVs), and self-driving cars, etc. However, higher demands of accuracy and real-time performance are proposed by real-life applications since trackers can be easily distracted by the movement of targeted and surrounding objects in real scenarios, such as motion changes, illumination changes, and occlusion issues, and real-time capability

¹ https://github.com/leeyeehoo/SiamVGG

can guarantee the satisfaction of input video frame rate. However, it is hard to satisfy real-time tracking while using DNN-based trackers with high computation complexity and long processing latency. Although we can take advantage of hardware accelerators using GPUs [3,47,4,43], FPGAs [5,6,42,45,46,48,49,50], or ASICs [7,8,9], the tradeoffs between accuracy and real-time performance of DNN-based trackers using customized accelerators are not yet fully investigated.

Recently, a Discriminative Correlation Filters (DCF) based approach has demonstrated its promising real-time performance in tracking applications. This approach transforms convolutional operations from time-domain to frequency-domain so that it largely improves the computation efficiency and speed. One typical example is a tracker called MOSSE [10], which can process up to 700 frames per second but it fails to provide acceptable accuracy and requires additional hand-crafted features to recognize the targeted object.

Another solution relies on DNNs to capture features of the targeted object. DNNs have demonstrated their potentials of feature extractions especially in object classification [11], detection [12], and saliency prediction [13] tasks. By using DNNs, more high-dimensional features can be captured to significantly improve the object tracking algorithms. With the integration of convolutional neural networks (CNNs) as the feature extractors, DCF based trackers begin to show improving performance on various tracking datasets regarding accuracy. However, most of these trackers still cannot meet the real-time requirement (e.g., \geq 30 FPS) [1], because every incoming frame needs to go through all layers of the CNN to get the up-to-date features, resulting in a time-consuming procedure. Another problem of DNN-based object trackers is that the feature extractors (the CNN part) are not originally designed and trained for tracking tasks. For example, in the ECO tracker [1], the feature extractor is the first (Conv-1) and last (Conv-5) convolutional layer of the VGG-m, which are pretrained on image classification datasets but not on tracking datasets. Without the dedicated end-to-end training for tracking tasks, the tracking-oriented DNN models may be affected by the training noises and perform poorly. Some models with online learning ability may overcome this problem by fine-tuning the network parameters during tracking, such as using stochastic gradient descent (SGD), but the online learning approach does not satisfy the real-time requirement either.

To balance accuracy and speed, offline DNN-based trackers have potential to deliver promising solutions. Among them, the approaches which consider tracking problems as similarity learning problems get the highest attentions recently. These solutions use Siamese Network, such as the fully-convolutional Siamese Network (SiamFC) [14], to learn the similar parts of the targeted objects out of the input frames. Since this solution is end-to-end trainable, it is easier to train on object detection datasets. As a result, tracking solutions with Siamese Networks can deliver high accuracy without any fine-tuning or online updating process. However, the discrimination ability of these solutions are highly relying on the feature extraction capabilities of the Siamese Network. For example, our proposed design, SiamVGG (using modified VGG-16), performs much better than the SiamFC [14] (using AlexNet), where more details are shown in Figure 1.

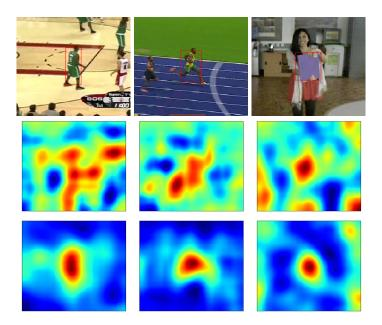


Fig. 1. The first row presents the targeted objects (with bounding boxes) in VOT2017, while the second and the third rows represent the score maps of the possible locations of the targeted object using SiamFC and the proposed SiamVGG, respectively.

Larger portion of the red color area in the second row represents that SiamFC can be easily disturbed by the similar objects or even backgrounds, resulting in uncertain output predictions compared to the third row with a better Siamese Network.

In this paper, we propose a new approach for object tracking, named SiamVGG, to reduce the major drawback (weak discrimination capability) of the current Siamese Network based methods. We adapt more advanced networks for better discrimination capability and eventually improve the proposed Siamese Network based tracker. In our experiments, we notice that not all the networks are suitable for the Siamese structure and we choose the VGG-16 [15], which shows the best performance, as the backbone CNN, and it is trained on both ILSVRC dataset [11], and Youtube-BB dataset [16]. We evaluate the proposed SiamVGG in VOT 2015, VOT 2016, VOT 2017, OTB-100, OTB-50, and OTB-2013 datasets [17,18,19]. The proposed SiamVGG delivers the state-of-the-art performance without tiring fine-tuning efforts for hyperparameters. In addition, the proposed network is very compact so that it can reach 50 FPS for most of the real-time applications.

The rest of the paper is organized as follows. Related works are introduced in Section 2. The proposed architecture and corresponding configurations are introduced in Section 3. Section 4 presents the experimental results on six datasets and Section 5 concludes this paper.

2 Related Work

2.1 Using CNNs as Feature Extractors

The features captured by CNNs can enhance the performance of traditional tracking algorithms by bringing sufficient high-level semantic representations to locate the desired targets. One of the successful examples is called Deep-SRDCF [2], which takes advantage of the features extracted by CNN combined with correlation filters. Similar methods, such as C-COT [20] and ECO [1], employ continuous convolution operators to enhance the feature extraction of their trackers. Although these methods can reach the state-of-the-art tracking accuracy, they are unable to deliver high enough frame rate (Frame per second) to support real-time object tracking, especially when input images become large.

2.2 Siamese Network Based Tracker

To overcome the low-frame-rate challenge, recently published papers, such as SiamFC [14], start to solve the tackling problem through similarity learning. They exhaustively search all possible locations and choose the candidate with the maximum similarity to the past appearance of the object. The goal of SiamFC is to find the potential area of the targeted objects in the following frames by comparing with the exemplary images. In this approach, the tracker does not need to perform the online parameter update, which helps to satisfy the frames rate requirement of real-time detection. This work proposes a network that shares the weights for both search and exemplary phases. There are also a growing number of SiamFC-like structures proposed recently. Among them, EAST [21] tries to speed up the tracker by learning an agent to decide whether to locate objects with high confidence on an early layer. DSiam [22] attempts to adjust the exemplars by adding online updating, while SA-Siam [23] implements a two-branch Siamese Network with one branch for semantic and the other for appearance. In addition, RASNet [24] introduces three different attention mechanisms to enhance the object segmentation performance, and SiamRPN [25] integrates the region proposal network as the backend to improve the scaling speed. However, most of these methods still use AlexNet as their backbone, which is not good enough for extracting the underlying semantic features for the targeted objects.

3 Proposed Solution

The main idea of our design is to deploy a stronger DNN to capture more detailed semantic features and to combine it with the advantages of using the Siamese Network. In this section, we first introduce the proposed network architecture, and then we present the corresponding training methods. Finally, we illustrate the tracking configurations in our design.

3.1 SiamVGG Architecture

Following the idea of the Siamese Network, we choose the modified VGG-16 as the backbone because of its strong transfer learning ability shown in other tasks (e.g., segmentation [26], crowd counting [13], etc.) and its straightforward structure for easy implementation. We also follow the base design strategy from SiamFC and use it as our baseline design for further comparisons.

Fully-convolutional Siamese Network We first introduce the Siamese Network using fully-convolutional operations. Assuming L_{τ} is the translation operator, we have $(L_{\tau}x)[u] = x[u-\tau]$ with $x \in \mathbb{R}^{W \times H}$. The symbol u represents the position $(i,j) \in \mathbb{Z}^2$, where $\forall i \in [1,W]$ and $\forall j \in [1,H]$. The symbol τ $(\tau \in \mathbb{Z})$ is an offset and we have $u-\tau=(i-\tau,j)$ or $u-\tau=(i,j-\tau)$. So, $i-\tau \in [1,W]$ or $j-\tau \in [1,H]$. When the mapping function h for input signals is a fully-convolutional function with integer stride k, it needs to meet the following Equation (1), for translation τ in the valid region of both inputs and outputs.

$$h(L_{k\tau}x) = L_{\tau}h(x) \tag{1}$$

By using the fully convolutional Siamese Network, we need to feed in two input images and compute their cross-correlation, f(z,x), which is defined as Equation (2), where z and x represent the exemplary image and the search image, respectively. In Equation (2), φ represents a convolutional embedding function (e.g., CNNs) and b1 denotes the bias with value $b \in \mathbb{R}$. In our experiments, we notice that the b1 contributes nearly nothing to the final performance, so that we remove it in our design for a more compact structure.

$$f(z,x) = \varphi(z) * \varphi(x) + b\mathbb{1}$$
 (2)

Figure 2 shows the whole network structure of our proposed design with two inputs (x for the search image and z for the exemplary image) and one output for the score map after running cross-correlation between two inputs. The generated output map indicates the similarity information between the current search image and exemplary image.

During tracking, the search image is centered at the previous position of the target which the network predicts. By using the bicubic interpolation, the score map is re-scaled to a specific size which equals to the original score map size multiplied by the down-sample rate of the network. The position of the targeted object is obtained according to generated score map (where the maximum score means the best possible position). Multiple scales are searched in a single inference by stacking a mini-batch of scaled images.

One interesting fact is that the commonly used padding operation in CNNs fails to show any benefits in the fully-convolutional Siamese Network. One major reason comes from the noise introduced by padding operations, which deteriorates the quality of the output feature maps after pooling and leads to

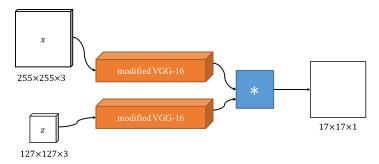


Fig. 2. Architecture of the proposed SiamVGG with VGG-16 based Siamese Network.

imperfect score maps after running cross-correlation. Eventually, the trackers using Siamese Network with padding suffer accuracy loss and the most intuitive way is to remove padding. However, the feature maps from the following layers would shrink as no padding operations are applied, which may limit the depth of network to prevent the feature map from becoming too small and eventually damage the network quality. As a result, the network depth needs to be carefully configured to avoid the above problem.

Network Configuration We illustrate the proposed network configuration in Table 1. By removing the fully-connected layers, we keep the first 10 layers from VGG-16 and make the last layer a 1×1 kernel as the output. There are two reasons for us to choose VGG-16 as the backbone network. The first reason is that we need to implement a CNN without using padding, which prevents us from using most of the up-to-date CNNs, such as ResNet (with shortcut connections between layers) and GoogLeNet (with Inception modules), since padding operations are required in these networks. The second reason is due to the great adaptability of VGG-like networks which allows us to adapt them from image classification to object tracking. To be more specific, these networks can be pre-trained on classification datasets, and then adapted to tracking tasks.

3.2 Training Method

In this section, we provide details of our training method. By using regular CNN components (including only convolutional layers, Relu, and maxpooling layers), our proposed SiamVGG is easy to implement and fast to deploy.

Generating Ground Truth To train the SiamVGG, we use ILSVRC and Youtube-88 datasets, which cover around 4,000 videos annotated frame-by-frame and more than 100,000 videos annotated every 30 frames, respectively. Because ILSVRC contains more fine-grained information while Youtube-BB covers the coarse-grained information, we set the learning ratio between these two datasets as 1:5.

Table 1. The backbone architecture of SiamVGG. All the convolutional layers are integrated with ReLU except the last one working for generating outputs. 'MP' stands for the maxpooling layer. The channel map indicates the number of output and input channels using the format *output channel* × *input channel*.

				Activation Size		
Layer	Kernel Size	Chan. Map	${\bf Stride}$	For Exemplar	For Search	Chan.
				127×127	255×255	×3
CONV1	3×3	64×3	1	125×125	253×253	$\times 64$
CONV2	3×3	64×64	1	123×123	251×251	$\times 64$
MP1	2×2		2	61×61	125×125	$\times 64$
CONV3	3×3	128×64	1	59×59	123×123	$\times 128$
CONV4	3×3	128×128	1	57×57	121×121	$\times 128$
MP2	2×2		2	28×28	60×60	$\times 128$
CONV5	3×3	256×128	1	26×26	58×58	$\times 256$
CONV6	3×3	256×256	1	24×24	56×56	$\times 256$
CONV7	3×3	256×256	1	22×22	54×54	$\times 256$
MP3	2×2		2	11×11	27×27	$\times 512$
CONV8	3×3	512×256	1	9×9	25×25	$\times 512$
CONV9	3×3	512×512	1	7 imes 7	23×23	$\times 512$
CONV10	3×3	512×512	1	5×5	21×21	$\times 512$
CONV11	3×3	256×512	1	5×5	21×21	$\times 256$

We randomly pick two frames from the same video sequence and assemble them into a pair of the search image and the exemplary image. In our design, the size of search image is 255×255 while the size of the exemplary image is 127×127 . To keep all images as squares, we add context margin on top of the original images following the Equation (3) and (4). Assuming the original image size (w, h), and the context margin p, we can calculate the scale factor s in Equation (3). Regarding the exemplary images, $A = 127 \times 127$ and the context margin is p = (w + h)/4. So, in the original frame, the target object is centered at the original center of the bounding box with side length L calculated using Equation (4). The search images are 255×255 , which means that they are centered at the original bounding box center with 2L side length.

$$s(w+2p) \times s(h+2p) = A \tag{3}$$

$$L = \sqrt{(w+2p) \times (h+2p)} \tag{4}$$

Since the output of the proposed structure in Figure 2 is 17×17 , we set the ground truth of the score map to 17×17 . By using Equation (5), we generate the elements in the score map, which are considered as positive examples if the targeted objects are located in the center within specific radius R using Manhattan distance. y[u] represents the elements of the ground truth while c is the center of the score map. In the example in Figure 3, we assume R=2 and coefficient k=1.

$$y[u] = \begin{cases} +1 \text{ if } k \|u - c\| \le R\\ -1 \text{ otherwise} \end{cases}$$
 (5)








Fig. 3. The search image (left) with size 255×255 , the exemplary image (middle) with sized 127×127 , and the ground truth score map (right) with size 17×17 .

For data augmentation, we randomly stretch the search image on a small scale, from 1.04^{-3} to 1.04^{3} . Since we have a large amount of training data, other data augmentation methods, like rotation, flipping, or color transformation are not utilized.

Training Details We use an end-to-end method to train the proposed SiamVGG. We choose the SoftMargin loss as the loss function (Equation 6), where y (defined in Equation 5) is the ground truth score map $(y[i] \in \{+1, -1\})$ and x is the output score map. n is the total number of elements in the score map.

$$loss(x,y) = \sum_{i} \frac{log(1 + exp(-y[i] \times x[i]))}{n}$$
 (6)

During training, we initialize the first ten convolutional layers of our design using VGG-16 pre-trained model on ILSVRC classification dataset, and use the method proposed in [27] to initialize the output layer. Stochastic gradient descent (SGD) is applied with learning rates from 10^{-4} to 10^{-7} during training. The whole training process contains over 200 epochs and each epoch consists of 6,000 sampled pairs. The gradients for each iteration are estimated using mini-batches of size 8. We use an IBM S822LC machine with $2\times Power8$ CPUs, 512GB RAM, and $4\times Nvidia$ P100 GPUs to handle the training of SiamVGG.

4 Experiments

In this section, we first start an ablation study of our proposed SiamVGG on OTB100 dataset and then we demonstrate our approach in six different public datasets with the state-of-the-art performance. The implementation of our

model is based on the PyTorch framework while the experiments (inferences) are running on a PC with an Intel i7-7700K, 16GB RAM, and Nvidia GTX 1080Ti GPU. We upsample the score map by using bicubic interpolation from 17×17 to 273×273 ($16 \times$ upsampling with an element as the center of the score maps). To handle the scale transformation, we search for the object over three scales as $1.040^{-1,0,1}$ with the penalty rate of 0.97 for the scale variation and update the scale with a learning rate of 0.59.

4.1 The OTB Benchmarks

We evaluate the proposed design in OTB benchmarks (OTB-2013, OTB-50, OTB-100), which are the most widely used public tracking benchmarks. These benchmarks consider the average per-frame success rate at different thresholds, which means a detection is considered to be successful in a given frame if the intersection-over-union (IoU) between its prediction result and the ground-truth is above a certain threshold. Trackers are then compared regarding area under the curve (AUC) of success rates for one pass evaluation (OPE). The results are shown in Figure 4 for OTB benchmarks along with different thresholds. Also, we compare our tracker to other state-of-the-art Siamese Network based trackers in Table 2. The results show that our proposed SiamVGG have achieved very competitive performance among all these trackers.

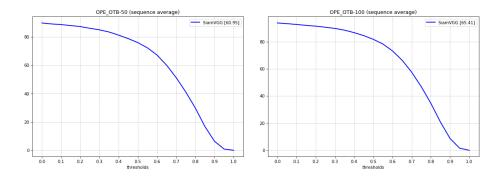


Fig. 4. Success plots for OPE (one pass evaluation) using OTB-50, OTB-100 benchmarks with the AUC value presented at the top-right corner in percentage.

4.2 Ablation study on OTB100

In this section, we explore several factors in the proposed design and eventually determine the final configuration of SiamVGG.

Table 2. AUC value for recently published real-time trackers using Siamese Networks. Datas highlighted in *red*, *blue*, and *green* color stand for the first, second, and third place of each benchmarks, respectively.

tracker	OTB-2013	OTB-50	OTB-100
SiamFC-3s [14]	0.607	0.516	0.582
\mathbf{CFNet} [28]	0.611	0.530	0.568
${f RASNet}$ [24]	0.670	-	0.642
SA-Siam [23]	0.677	0.610	0.657
\mathbf{DSiam} [22]	0.656	-	-
SiamRPN [25]	-	-	0.637
SiamVGG	0.665	0.610	0.654

Batch Normalization The first consideration relates to the batch normalization layer. Since the VGG-16 has two setups as one with batch normalization layer and the other without, we need to determine which is more suitable in tracking tasks. Although results on ILSVRC classification dataset show that the VGG-16 model with batch normalization can deliver relatively higher accuracy, we notice the other one (without batch normalization) achieves much higher performance in tracking tasks with 0.654 AUC of success plots for OPE than the model with batch normalization (with 0.589 AUC).

Youtube-BB Dataset We notice that the ILSVRC only contains less than 5,000 video sequences, which are inadequate and easily cause overfitting during training. Thus, we introduce the Youtube-BB dataset including more than 100,000 videos annotated once in every 30 frames for more training material. By combining these two datasets in a particular ratio, the performance of our design has improved from 0.637 to 0.654 (AUC of success plots for OPE) in OTB-100.

4.3 The VOT Benchmarks

We use the latest version of the Visual Object Tracking toolkit (6.0.3) to start reset-based experiments. The toolkit re-initializes the tracker in five frames after failure is detected (zero overlaps with the ground truth). The performance is measured in terms of expected average overlap (EAO) to reflect both robustness and accuracy quantitatively. For the comparison in VOT2017 participants, we also include the real-time tracking performance as the additional metrics. Comparison results to other state-of-the-art methods on VOT2015, VOT2016, and VOT2017 are reported in the following subsections.

Results on VOT2015 The VOT2015 dataset consists of 60 sequences. The performance is evaluated in terms of accuracy (average overlap while tracking successfully) and robustness (failure times). The overall performance is measured




Fig. 5. Snapshots of the results generated by the proposed SiamVGG on VOT2017. From top row to the bottom row are *singer3*, *bolt1*, *bolt2*, *matrix*, *fernando*, respectively.

using an expected average overlap (EAO) which takes account of both accuracy and robustness quantitatively.

We compare our tracker with top 10 trackers recorded in the VOT2015 presentation (remove MDNet from the record because it's trained with data generated from OTB's sequences). Also, we compare our tracker with other previous methods based on the Siamese Networks (if their results are reported). The result in Table 3 shows that SiamVGG is able to rank 1st in EAO with 17% enhancement compared to the DeepSRDCF which cannot run at real-time speed. Although our tracker is slower than SiamRPN, our method's EAO is relatively higher.

Results on VOT2016 The VOT2016 dataset keeps the same sequences as the VOT2015 with re-annotated bounding boxes. We use the same performance evaluation methods as VOT2015 and compare our tracker to the top 10 trackers in VOT2016 and those using Siamese Networks. The result in Table 4 shows that our tracker achieves the first place in both failures and EAO sections, and the second place regarding overlap section. Our tracker can also beat the C-COT with better real-time speed and deliver significant improvement compared to the advanced Siamese Network based methods.

Table 3. We compare our tracker to top 10 trackers recorded in the VOT2015 challenge (MDNet [29] is removed) and several Siamese Network based methods regarding overlap, failures, and expected average overlap (EAO) using the latest VOT toolkit (6.0.3).

Tracker	Overlap	Failures	EAO
DeepSRDCF [2]	0.556	16.953	0.318
EBT [30]	0.459	15.370	0.313
$\overline{\text{LDP}}$	0.484	23.897	0.278
\mathbf{NSAMF}	0.525	25.616	0.254
${f RAJSSC}$	0.563	29.761	0.242
${f S3Tracker}$	0.505	27.856	0.240
$\mathbf{SC}\text{-}\mathbf{EBT}$	0.542	31.816	0.255
sPST [31]	0.548	26.253	0.277
$\mathbf{SRDCF} [32]$	0.553	21.264	0.288
Struck [33]	0.454	27.153	0.246
RasNet [24]	-	-	0.327
SA-Siam [23]	-	-	0.310
SiamFC-3s [14]	0.534	-	0.289
SiamFC-5s [14]	0.524	-	0.274
SiamRPN [25]	0.580	-	0.358
SiamVGG	0.601	12.506	0.373

Table 4. We compare our tracker to top 10 trackers recorded in the VOT2016 challenge and several Siamese Network based methods regarding overlap, failures, expected average overlap (EAO) using the latest VOT toolkit (6.0.3).

Tracker	Overlap	Failures	EAO
C-COT [20]	0.533	16.582	0.331
\mathbf{DDC}	0.534	20.981	0.293
\mathbf{DNT}	0.509	19.544	0.278
\mathbf{EBT} [30]	0.453	15.194	0.291
\mathbf{MLDF}	0.487	15.044	0.311
\mathbf{SRBT}	0.484	21.325	0.290
\mathbf{SSAT}	0.570	19.272	0.321
Staple $[34]$	0.543	23.895	0.295
$\mathbf{STAPLE} +$	0.552	24.316	0.286
TCNN [35]	0.547	17.939	0.325
SA-Siam [23]	=	=	0.291
$\mathbf{SiamFC-A}$	-	-	0.235
$\mathbf{SiamFC}\text{-}\mathbf{R}$	-	-	0.277
SiamRPN [25]	0.560	-	0.344
SiamVGG	0.564	14.328	0.351

Results on VOT2017 In VOT2017, the easiest 10 sequences in dataset are replaced by updated sequences. In addition, specific real-time performance is required, where trackers need to run on at least 25 FPS. If the tracker fails to generate each result in 40 ms (25 FPS), the VOT toolkit will keep the bounding box of the last frame as the result of the current frame. As shown in Table 5, our tracker achieves the first place in overlap and the third place in EAO section, respectively. Note that most of the top 10 trackers listed in Table 5 cannot run at real-time speed while maintaining good accuracy.

To evaluate the real-time performance, we compare our method to other state-of-the-art real-time trackers reported in VOT2017 and the Siamese Network based trackers and show the results in Table 6. It indicates that our tracker can achieve significant improvement on real-time with 13% higher EAO compared to SiamRPN. In VOT2017, a toolkit developed in Matlab is used to evaluate the FPS performance. In our case, we collect the FPS results by converting the toolkit API from Matlab to Python and present them in Table 6. Note that there is a certain number of FPS drop due to the API conversion. In our case, the proposed SiamVGG can reach 50 FPS using a GTX 1080Ti for tracking tasks without evaluating by the VOT toolkit. By comparing to the baseline model, SiamFC, our tracker can deliver 51% better EAO without significant speed loss. We also visualize the real-time EAO of all selected trackers in Figure 6.

Table 5. We compare our tracker to top 10 trackers recorded in the VOT2017 challenge and several Siamese Network based methods regarding overlap, failures, expected average overlap (EAO) using the latest VOT toolkit (6.0.3).

Tracker	Overlap	Failures	EAO
C-COT [20]	0.485	20.414	0.267
CFCF [2]	0.505	19.649	0.286
\mathbf{CFWCR}	0.483	17.134	0.303
CSRDCF [36]	-	-	0.256
ECO [1]	0.476	17.663	0.280
\mathbf{Gnet}	0.500	17.367	0.274
LSART [37]	0.490	12.793	0.323
MCCT [38]	0.523	19.453	0.270
MCPF [39]	0.503	25.960	0.248
SiamDCF	0.496	29.406	0.249
RasNet [24]	-	-	0.281
SA-Siam [23]	-	-	0.236
\mathbf{SiamFC} [14]	-	-	0.188
SiamVGG	0.525	20.453	0.286

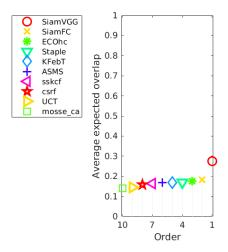


Fig. 6. The real-time expected average overlap analysis for SiamVGG and other real-time trackers which recorded in the VOT2017 real-time challenge.

Table 6. We compare our tracker to top 10 trackers recorded in the VOT2017 real-time challenge and several Siamese Network based methods regarding real-time expected average overlap (EAO) and frames per second (FPS) using the latest VOT toolkit (6.0.3).

Tracker	EAO	FPS
ASMS	0.168	133.28
${ m CSRDCF}{++}$	0.212	-
csrf	0.158	16.41
ECOhc [1]	0.177	21.44
\mathbf{KFebT} [40]	0.169	138.95
${f mosse_ca}$	0.139	62.45
SiamFC [14]	0.182	35.24
\mathbf{sskcf}	0.164	45.40
Staple $[34]$	0.170	54.26
$\operatorname{UCT}[41]$	0.145	14.73
RasNet [24]	0.223	-
SA-Siam [23]	0.236	-
SiamRPN [25]	0.243	-
SiamVGG	0.275	33.15

5 Conclusion

In this work, we proposed a SiamVGG tracker which is an end-to-end DNN-based model featuring offline parameter update from large-scale image pairs (ILSVRC and Youtube-BB datasets). By modifying the network from the baseline SiamFC method, our proposed SiamVGG can deliver significant improvements of tracking

performance with the state-of-the-art real-time EAO. SiamVGG is very easy to reduplicate and can be deployed onto IoT devices (with limited computation and memory resources) because of its compact network structure. Experiments showed that our method can outperform most the existing trackers evaluated on VOT2015/2016/2017 datasets and OTB-2013/50/100 datasets and we can maintain very high FPS for real-time tracking.

6 Acknowledgement

We thank the IBM-Illinois Center for Cognitive Computing Systems Research (C3SR) – a research collaboration as part of IBM AI Horizons Network for supporting this research.

References

- Danelljan, M., Bhat, G., Khan, F.S., Felsberg, M.: Eco: Efficient convolution operators for tracking. In: Proceedings of the 2017 IEEE Conference on Computer Vision and Pattern Recognition (CVPR), Honolulu, HI, USA. (2017) 21–26
- Danelljan, M., Hager, G., Shahbaz Khan, F., Felsberg, M.: Convolutional features for correlation filter based visual tracking. In: Proceedings of the IEEE International Conference on Computer Vision Workshops. (2015) 58–66
- 3. Nvidia: Gpu-based deep learning inference. In: Nvidia White paper. (2015)
- Franklin, D.: Nvidia Jetson TX2 delivers twice the intelligence to the edge. In: Nvidia White paper. (2017)
- Zhang, X., Liu, X., Ramachandran, A., Zhuge, C., Tang, S., Ouyang, P., Cheng, Z., Rupnow, K., Chen, D.: High-performance video content recognition with longterm recurrent convolutional network for fpga. In: Field Programmable Logic and Applications (FPL), 2017 27th International Conference on, IEEE (2017) 1–4
- Zhang, X., Wang, J., Zhu, C., Lin, Y., Xiong, J., Hwu, W.m., Chen, D.: Dnnbuilder: an automated tool for building high-performance dnn hardware accelerators for fpgas. In: Proceedings of the 37th International Conference on Computer-Aided Design, IEEE (2018)
- Chen, Y. H., Krishna, T., Emer, J. S., Sze, V: Eyeriss: An Energy-Efficient Reconfigurable Accelerator for Deep Convolutional Neural Networks. In: IEEE journal of solid-state circuits, (2016) 127–138
- Han, S., Liu, X., Mao, H., et al.: EIE: Efficient inference engine on compressed deep neural network. In: ACM SIGARCH Computer Architecture News, (2016) 243-254
- 9. Jouppi, N.P., Young, C., Patil, N., et al.: In-datacenter performance analysis of a tensor processing unit. In: Computer Architecture (ISCA), 2017 ACM/IEEE 44th Annual International Symposium on, IEEE (2017) 1–12
- Bolme, D.S., Beveridge, J.R., Draper, B.A., Lui, Y.M.: Visual object tracking using adaptive correlation filters. In: Computer Vision and Pattern Recognition (CVPR), 2010 IEEE Conference on, IEEE (2010) 2544–2550
- 11. Krizhevsky, A., Sutskever, I., Hinton, G.E.: Imagenet classification with deep convolutional neural networks. In: Advances in neural information processing systems. (2012) 1097–1105

- 12. Redmon, J., Farhadi, A.: Yolo9000: better, faster, stronger. arXiv preprint (2017)
- Li, Y., Zhang, X., Chen, D.: Csrnet: Dilated convolutional neural networks for understanding the highly congested scenes. In: Proceedings of the IEEE Conference on Computer Vision and Pattern Recognition. (2018) 1091–1100
- Bertinetto, L., Valmadre, J., Henriques, J.F., Vedaldi, A., Torr, P.H.: Fullyconvolutional siamese networks for object tracking. In: European conference on computer vision, Springer (2016) 850–865
- Simonyan, K., Zisserman, A.: Very deep convolutional networks for large-scale image recognition. arXiv preprint arXiv:1409.1556 (2014)
- Real, E., Shlens, J., Mazzocchi, S., Pan, X., Vanhoucke, V.: Youtube-boundingboxes: A large high-precision human-annotated data set for object detection in video. In: 2017 IEEE Conference on Computer Vision and Pattern Recognition (CVPR), IEEE (2017) 7464–7473
- 17. Wu, Y., Lim, J., Yang, M.H.: Online object tracking: A benchmark. In: Proceedings of the IEEE conference on computer vision and pattern recognition. (2013) 2411–2418
- Kristan, M., Leonardis, A., Matas, J., Felsberg, M., Pflugfelder, R., Čehovin Zajc, L., Vojir, T., Häger, G., Lukežič, A., Eldesokey, A., Fernandez, G.: The visual object tracking vot2017 challenge results (2017)
- Kristan, M., Matas, J., Leonardis, A., Vojíř, T., Pflugfelder, R., Fernandez, G., Nebehay, G., Porikli, F., Čehovin, L.: A novel performance evaluation methodology for single-target trackers. IEEE transactions on pattern analysis and machine intelligence 38(11) (2016) 2137–2155
- Danelljan, M., Robinson, A., Khan, F.S., Felsberg, M.: Beyond correlation filters: Learning continuous convolution operators for visual tracking. In: European Conference on Computer Vision, Springer (2016) 472–488
- Huang, C., Lucey, S., Ramanan, D.: Learning policies for adaptive tracking with deep feature cascades. arXiv preprint arXiv:1708.02973 (2017)
- 22. Guo, Q., Feng, W., Zhou, C., Huang, R., Wan, L., Wang, S.: Learning dynamic siamese network for visual object tracking. In: Proc. IEEE Int. Conf. Comput. Vis. (2017) 1–9
- 23. He, A., Luo, C., Tian, X., Zeng, W.: A twofold siamese network for real-time object tracking. In: Proceedings of the IEEE Conference on Computer Vision and Pattern Recognition. (2018) 4834–4843
- Wang, Q., Teng, Z., Xing, J., Gao, J., Hu, W., Maybank, S.: Learning attentions: residual attentional siamese network for high performance online visual tracking. In: Proceedings of the IEEE Conference on Computer Vision and Pattern Recognition. (2018) 4854–4863
- Li, B., Yan, J., Wu, W., Zhu, Z., Hu, X.: High performance visual tracking with siamese region proposal network. In: Proceedings of the IEEE Conference on Computer Vision and Pattern Recognition. (2018) 8971–8980
- 26. Long, J., Shelhamer, E., Darrell, T.: Fully convolutional networks for semantic segmentation. In: Proceedings of the IEEE conference on computer vision and pattern recognition. (2015) 3431–3440
- He, K., Zhang, X., Ren, S., Sun, J.: Delving deep into rectifiers: Surpassing humanlevel performance on imagenet classification. In: Proceedings of the IEEE international conference on computer vision. (2015) 1026–1034
- 28. Valmadre, J., Bertinetto, L., Henriques, J., Vedaldi, A., Torr, P.H.S.: End-to-end representation learning for correlation filter based tracking. In: The IEEE Conference on Computer Vision and Pattern Recognition (CVPR). (July 2017)

- Nam, H., Han, B.: Learning multi-domain convolutional neural networks for visual tracking. In: Computer Vision and Pattern Recognition (CVPR), 2016 IEEE Conference on, IEEE (2016) 4293

 –4302
- Zhu, G., Porikli, F., Li, H.: Tracking randomly moving objects on edge box proposals. arXiv preprint arXiv:1507.08085 (2015)
- Hua, Y., Alahari, K., Schmid, C.: Online object tracking with proposal selection.
 In: Proceedings of the IEEE international conference on computer vision. (2015) 3092–3100
- Danelljan, M., Hager, G., Shahbaz Khan, F., Felsberg, M.: Learning spatially regularized correlation filters for visual tracking. In: Proceedings of the IEEE International Conference on Computer Vision. (2015) 4310–4318
- Hare, S., Golodetz, S., Saffari, A., Vineet, V., Cheng, M.M., Hicks, S.L., Torr,
 P.H.: Struck: Structured output tracking with kernels. IEEE transactions on
 pattern analysis and machine intelligence 38(10) (2016) 2096–2109
- Bertinetto, L., Valmadre, J., Golodetz, S., Miksik, O., Torr, P.H.: Staple: Complementary learners for real-time tracking. In: Proceedings of the IEEE conference on computer vision and pattern recognition. (2016) 1401–1409
- Nam, H., Baek, M., Han, B.: Modeling and propagating cnns in a tree structure for visual tracking. arXiv preprint arXiv:1608.07242 (2016)
- Lukezic, A., Vojir, T., Zajc, L.C., Matas, J., Kristan, M.: Discriminative correlation filter with channel and spatial reliability. In: CVPR. Volume 6. (2017) 8
- Sun, C., Lu, H., Yang, M.H.: Learning spatial-aware regressions for visual tracking.
 In: IEEE Conf. on Computer Vision and Pattern Recognition (CVPR). (2018) 8962–8970
- Wang, N., Zhou, W., Tian, Q., Hong, R., Wang, M., Li, H.: Multi-cue correlation filters for robust visual tracking. In: Proceedings of the IEEE Conference on Computer Vision and Pattern Recognition. (2018) 4844

 –4853
- Zhang, T., Xu, C., Yang, M.H.: Multi-task correlation particle filter for robust object tracking. In: Proceedings of the IEEE Conference on Computer Vision and Pattern Recognition. Volume 1. (2017) 3
- Senna, P., Drummond, I.N., Bastos, G.S.: Real-time ensemble-based tracker with kalman filter. In: Electronic Proceedings of the 30th Conference on Graphics, Patterns and Images (SIBGRAPI'17), Conference on Graphics, Patterns and Images, 30.(SIBGRAPI) (2017)
- 41. Zhu, Z., Huang, G., Zou, W., Du, D., Huang, C.: Uct: learning unified convolutional networks for real-time visual tracking. In: Proc. of the IEEE Int. Conf. on Computer Vision Workshops. (2017) 1973–1982
- 42. Xu, P., Zhang, X., Hao, C., Zhao, Y., Zhang, Y., Wang, Y., Li, C., Guan, Z., Chen, D. & Lin, Y. AutoDNNchip: An automated dnn chip predictor and builder for both FPGAs and ASICs. Proceedings Of The 2020 ACM/SIGDA International Symposium On Field-Programmable Gate Arrays. pp. 40-50 (2020)
- 43. Li, Y., Hao, C., Zhang, X., Liu, X., Chen, Y., Xiong, J., Hwu, W. & Chen, D. Edd: Efficient differentiable dnn architecture and implementation co-search for embedded ai solutions. 2020 57th ACM/IEEE Design Automation Conference (DAC). pp. 1-6 (2020)
- 44. Zhang, X., Wang, J., Zhu, C., Lin, Y., Xiong, J., Hwu, W. & Chen, D. DNNBuilder: An automated tool for building high-performance DNN hardware accelerators for FPGAs. 2018 IEEE/ACM International Conference On Computer-Aided Design (ICCAD). pp. 1-8 (2018)

- 45. Chen, D., Cong, J., Gurumani, S., Hwu, W., Rupnow, K. & Zhang, Z. Platform choices and design demands for IoT platforms: cost, power, and performance tradeoffs. *IET Cyber-Physical Systems: Theory & Applications.* 1, 70-77 (2016)
- Liu, S., Papakonstantinou, A., Wang, H. & Chen, D. Real-time object tracking system on FPGAs. 2011 Symposium On Application Accelerators In High-Performance Computing. pp. 1-7 (2011)
- 47. Zhao, S., Ahmed, S., Liang, Y., Rupnow, K., Chen, D. & Jones, D. A real-time 3D sound localization system with miniature microphone array for virtual reality. 2012 7th IEEE Conference On Industrial Electronics And Applications (ICIEA). pp. 1853-1857 (2012)
- 48. Zhuge, C., Liu, X., Zhang, X., Gummadi, S., Xiong, J. & Chen, D. Face recognition with hybrid efficient convolution algorithms on FPGAs. *Proceedings Of The 2018 On Great Lakes Symposium On VLSI*. pp. 123-128 (2018)
- Zhang, X., Lu, H., Hao, C., Li, J., Cheng, B., Li, Y., Rupnow, K., Xiong, J., Huang, T., Shi, H. & Others SkyNet: a hardware-efficient method for object detection and tracking on embedded systems. *Proceedings Of Machine Learning And Systems*. 2 pp. 216-229 (2020)
- He, C., Papakonstantinou, A. & Chen, D. A novel SoC architecture on FPGA for ultra fast face detection. 2009 IEEE International Conference On Computer Design. pp. 412-418 (2009)