Group Testing: An Information Theory Perspective

Matthew Aldridge¹, Oliver Johnson², and Jonathan Scarlett³

¹University of Leeds, m.aldridge@leeds.ac.uk ²University of Bristol, O.Johnson@bristol.ac.uk ³National University of Singapore, scarlett@comp.nus.edu.sg

June 12, 2022

Contents

N	otati	on	2						
1	Inti	roduction to Group Testing	4						
	1.1 What is group testing?								
	1.2	About this survey	6						
	1.3	Basic definitions and notation	7						
	1.4	Counting bound and rate	12						
	1.5	A brief review of noiseless adaptive group testing	14						
	1.6	A brief review of zero-error nonadaptive group testing	17						
	1.7	Applications of group testing	19						
2	Alg	orithms for Noiseless Group Testing	24						
	2.1	Summary of algorithms	24						
	2.2	SSS: Smallest satisfying set	28						
	2.3	COMP: Combinatorial orthogonal matching pursuit	30						
	2.4	DD: Definite defectives	33						
	2.5	SCOMP: Sequential COMP	37						
	2.6	Linear programming relaxations	38						
	2.7	Improved rates via near-constant tests-per-item	39						
3	Alg	orithms for Noisy Group Testing	42						
	3.1	Noisy channel models	42						
	3.2	Noisy linear programming relaxations	47						
	3.3	Belief propagation	48						
	3.4	Noisy COMP	50						
	3.5	Separate decoding of items	51						
	3.6	Noisy (near-)definite defectives	53						
	3.7	Rate comparisons	54						
	3.8	Numerical simulations	55						
4	Info	ormation-Theoretic Limits	58						
	4.1	Overview of the standard noiseless model $\ \ldots \ \ldots \ \ldots \ \ldots$	58						
	4.2	Proof of achievable rate \ldots	60						
	4.3	Converse bound for Bernoulli testing	66						
	4.4	Noisy settings	67						

CONTENTS

5	Other Topics in Group Testing 7												
	5.1 Partial recovery												
	5.2 Adaptive testing with limited stages												
	5.3	Universality and counting defectives	79										
	5.4	Sublinear-time algorithms	83										
	5.5	The linear regime	89										
	5.6 Group testing with prior statistics												
	5.7 Explicit constructions												
	5.8 Constrained group testing												
	5.9	Other group testing models	100										
Re	efere	nces	102										

3

Abstract

The group testing problem concerns discovering a small number of defective items within a large population by performing tests on pools of items. A test is positive if the pool contains at least one defective, and negative if it contains no defectives. This is a sparse inference problem with a combinatorial flavour, with applications in medical testing, biology, telecommunications, information technology, data science, and more.

In this monograph, we survey recent developments in the group testing problem from an information-theoretic perspective. We cover several related developments: achievability bounds for optimal decoding methods, efficient algorithms with practical storage and computation requirements, and algorithmindependent converse bounds. We assess the theoretical guarantees not only in terms of scaling laws, but also in terms of the constant factors, leading to the notion of the *rate* and *capacity* of group testing, indicating the amount of information learned per test. Considering both noiseless and noisy settings, we identify several regimes where existing algorithms are provably optimal or near-optimal, as well as regimes where there remains greater potential for improvement.

In addition, we survey results concerning a number of variations on the standard group testing problem, including partial recovery criteria, adaptive algorithms with a limited number of stages, constrained test designs, and sublineartime algorithms.

Notation

- n number of items (Definition 1.1)
- k number of defective items (Definition 1.1)
- \mathcal{K} the defective set (Definition 1.1)

$$\mathbf{u} = (u_i)$$
 defectivity vector: $u_i = \mathbf{1}(i \in \mathcal{K})$, shows if item *i* is defective (Definition 1.2)

- α sparsity parameter in the sparse regime $k = \Theta(n^{\alpha})$ (Remark 1.1)
- β sparsity parameter in the linear regime $k = \beta n$ (Remark 1.1)
- T number of tests (Definition 1.3)
- $X = (x_{ti})$ test design matrix: $x_{ti} = 1$ if item *i* is in test *t*; $x_{ti} = 0$ otherwise (Definition 1.3)
- $\mathbf{y} = (y_t)$ test outcomes (Definition 1.4)
 - \vee Boolean inclusive OR (Remark 1.2)
 - $\widehat{\mathcal{K}}$ estimate of the defective set (Definition 1.5)
- $\mathbb{P}(\text{err})$ average error probability (Definition 1.6)
- $\mathbb{P}(suc)$ success probability = $1 \mathbb{P}(err)$ (Definition 1.6)
- rate $\log_2 {n \choose k} / T$ (Definition 1.7)
 - R an achievable rate (Definition 1.8)
 - \overline{R} maximum achievable rate (Definition 1.8)
- S(i) the support of column *i* (Definition 1.9)
- $S(\mathcal{L})$ the union of supports $\bigcup_{i \in \mathcal{L}} S(i)$ (Definition 1.9)
 - p parameter for Bernoulli designs: each item is in each test independently with probability p (Definition 2.2)
 - L parameter for near-constant tests-per-item designs: each item is in L tests sampled randomly with replacement (Definition 2.3)
 - ν test design parameter: for Bernoulli designs, $p = \nu/k$ (Definition 2.2); for near-constant tests-per-item designs, $L = \nu T/k$ (Definition 2.3)
- h(x) binary entropy function: $h(x) = -x \log_2 x (1-x) \log_2(1-x)$ (Theorem 2.2)
- $p(y \mid m, \ell)$ probability of observing outcome y from a test containing ℓ defective items and m items in total (Definition 3.1).

$ ho,arphi,artheta,\xi$	noise parameters in binary symmetric (Example 3.1),
	addition (Example 3.2), dilution/Z channel (Example
_	3.3, 3.4), and erasure (Example 3.5) models
$\overline{ heta}, \underline{ heta}$	threshold parameters in threshold group testing model
	(Example 3.6)
Δ	decoding parameter for NCOMP (Section 3.4)
γ	decoding parameter for separate decoding of items (Sec- tion 3.5) and information-theoretic decoder (Section 4.2)
C_{chan}	Shannon capacity of communication channel (Theorem 3.1)
λ	proportion of defectives k/n (Equation (3.17))
$m_{i \to t}^{(r)}(u_i), \widehat{m}_{t \to i}^{(r)}(u_i)$	item-to-test and test-to-item messages (Section 3.3)
$\mathcal{N}(i),\mathcal{N}(t)$	neighbours of an item node and test node respectively (Section 3.3)
$X_\mathcal{K}$	submatrix of columns of X indexed by \mathcal{K} (Section 4.2.2)
$\mathbf{X}_{\mathcal{K}}$	a single row of $X_{\mathcal{K}}$ (Section 4.2.2)
$\mathcal{L} = \mathcal{L}(\mathbf{X}_{\mathcal{K}})$	random number of defective items in the test indicated by \mathbf{X} (Section 4.2.2)
$P_{Y \mathcal{L}}$	observation distribution depending on the test design only through \mathcal{L} (Equation (4.3))
S_0, S_1	partition of the defective set (Equation (4.4))
ı	information density (Equation (4.6))
$X_{0,\tau},X_{1,\tau}$	sub-matrices of X corresponding to (S_0, S_1) with $ S_0 = \tau$ (Equation (4.14))
$\mathbf{X}_{0,\tau},\mathbf{X}_{1,\tau}$	sub-vectors of $\mathbf{X}_{\mathcal{K}}$ corresponding to (S_0, S_1) with $ S_0 = \tau$
$I_{ au}$	mutual information $I(\mathbf{X}_{0,\tau}; Y \mid \mathbf{X}_{1,\tau})$ (Equation (4.16))

Chapter 1

Introduction to Group Testing

1.1 What is group testing?

The 'group testing' problem arose in the United States in the 1940s, when large numbers of men were being conscripted into the army and needed to be screened for syphilis. Since an accurate blood test (the Wassermann test) exists for syphilis, one can take a sample of blood from each soldier, and test it. However, since it is a rare disease, the vast majority of such tests will come back negative. From an information-theoretic point of view, this testing procedure seems inefficient, because each test is not particularly informative.

Robert Dorfman, in his seminal paper of 1943 [51], founded the subject of group testing by noting that, for syphilis testing, the total number of tests needed could be dramatically reduced by pooling samples. That is, one can take blood samples from a 'pool' (or 'group') of many soldiers, mix the samples, and perform the syphilis test on the pooled sample. If the test is sufficiently precise, it should report whether or not any syphilis antigens are present in the combined sample. If the test comes back negative, one learns that all the soldiers in the pool are free of syphilis, whereas if the test comes back positive, one learns that *at least one* of the soldiers in the pool must have syphilis. One can use several such tests to discover which soldiers have syphilis, using fewer tests than the number of soldiers. (The origins of the problem, including the contributions of David Rosenblatt, are described in detail in [52, Section 1.1].)

Of course, this idealized testing model is a mathematical convenience; in practice, a more realistic model could account for sources of error - for example, that a large number of samples of negative blood could dilute syphilis antigens below a detectable level. However, the idealization results in a useful and interesting problem, which we will refer to as *standard noiseless group testing*.

Generally, we say we have n items (in the above example, soldiers) of which k are defective (have syphilis). The central problem of group testing is then the following: Given the number of items n and the number of defectives k, how many tests T are required to accurately discover the defective items, and how can this be achieved?

As we shall see, the number of tests required depends on various assumptions on the mathematical model used. An important distinction is the following:

Adaptive vs. nonadaptive Under adaptive testing, the test pools are designed sequentially, and each one can depend on the previous test outcomes. Under nonadaptive testing, all the test pools are designed in advance, making them more amenable to being implemented in parallel.

Within nonadaptive testing, it is often useful to separate the *design* and *decoding* parts of the group testing problem. The design problem concerns the question of how to choose the testing strategy – that is, which items should be placed in which pools. The decoding (or *detection*) problem consists of determining which items are defective given the test designs and outcomes, ideally in a computationally efficient manner.

The number of tests required to achieve 'success' depends on our criteria for declaring success:

- Zero error probability vs. small error probability With a zero error probability criterion, we want to be certain we will accurately recover the defective set. With a small error probability criterion, we want to accurately recover the defective set with high probability. For example we may treat the k defective items as being generated uniformly at random without replacement, and provide a tolerance $\epsilon > 0$ on the error probability with respect to this randomness.
- **Exact recovery vs. partial recovery** With an exact recovery criterion, we require that every defective item is correctly classified as defective, and every nondefective item is correctly classified as nondefective. With partial recovery, we might be satisfied with some small number of incorrectly classified items perhaps with different demands for false positives (nondefective items incorrectly classed as defective) and false negatives (defective items incorrectly classed as nondefective).

When considering more realistic settings, it is natural and important to consider group testing models that don't fit into the standard noiseless group testing idealization we began by discussing. Important considerations include:

- **Noiseless vs. noisy testing** Under noiseless testing, we are guaranteed that the test procedure works perfectly: We get a negative test outcome if all items in the testing pool are nondefective, and a positive outcome if at least one item in the pool is defective. Under noisy testing, errors can occur, either according to some specified random model or in an adversarial manner.
- Binary vs. nonbinary outcomes Our description of standard group testing involves tests with binary outcomes – that is, positive or negative results. In practice, we may find it useful to consider tests with a wider range of outcomes, perhaps corresponding to some idea of weak and strong positivity, according to numbers of defective and nondefective items in the test or even the strength of defectivity of individual items. We discuss these matters further in Sections 3.1 and 4.4.

Throughout this survey, we will be primarily interested in nonadaptive testing with small error probability and exact recovery, typically considering noiseless testing first and then turning to noisy testing. We briefly discuss adaptive testing (Section 1.5) and zero-error testing (Section 1.6), for the purposes of comparison, and mention some results for partial recovery in Section 5.1.

Further to the above distinctions, group testing results can also depend on the assumed distribution of the defective items among all items, and the decoder's knowledge (or lack of knowledge) of this distribution. In general, the true defective set could have an arbitrary prior distribution over all subsets of items. However, the following are important distinctions:

- **Combinatorial vs. i.i.d. prior** For mathematical convenience, we will usually consider the scenario where there is a fixed number of defectives, and the defective set is uniformly random among all sets of this size. We refer to this as the *combinatorial* prior (the terminology *hypergeometric group testing* is also used). Alternatively (and perhaps more realistically) one might imagine that each item is defective independently with the same fixed probability, which we call the *i.i.d. prior*. Furthermore, in Section 5.6, we discuss a variant of the i.i.d. prior in which each item has a different prior probability of being defective.
- Known vs. unknown number of defectives We may wish to distinguish between algorithms that need to be given the true number of defectives, and those that do not. An intermediate class of algorithms may be given bounds or approximations to the true number of defectives (see Remark 2.3). In Section 5.3, we discuss procedures that use pooled tests to estimate the number of defective items.

In this survey, we primarily consider the combinatorial prior. Further, for the purpose of proving mathematical results, we will sometimes make the convenient assumption that k is known. However, in our consideration of practical decoding methods in Chapters 2 and 3, we focus on algorithms that do not require knowledge of k.

1.2 About this survey

The existing literature contains several excellent surveys of various aspects of group testing. The paper by Wolf [166] gives an overview of the early history, following Dorfman's original work [51], with a particular focus on adaptive algorithms. The textbook of Du and Hwang [52] gives extensive background on group testing, especially on adaptive testing, zero-error nonadaptive testing, and applications. Significant progress was made in the Russian literature in the 1970s and 80s, particularly for nonadaptive testing in the very sparse regime where k is constant as n tends to infinity – the review paper of Malyutov [117] is a useful guide to this work.

The focus of this survey is distinct from these previous works. In contrast with the adaptive and zero-error settings covered in [52, 166], we concentrate on the fundamentally distinct nonadaptive setting with a small (nonzero) error probability. While this setting was also the focus of [117], we survey a wide variety of recent algorithmic and information-theoretic developments not covered

1.3. BASIC DEFINITIONS AND NOTATION

there, as well as considering a much wider range of sparsity regimes (that is, scaling behaviour of k as $n \to \infty$). We focus in particular on the more general 'sparse regime' where $k = \Theta(n^{\alpha})$ for some $\alpha \in (0, 1)$, which comes with considerable challenges compared to the case that k is constant.

Another key feature of our survey is that we consider not only order-optimality results, but also quantify the performance of algorithms in terms of the precise constant factors, as captured by the *rate* of group testing. Much of the work that we survey was inspired by the re-emergence of group testing in the information theory community following the paper of Atia and Saligrama [14], although we note that, to the best of our knowledge, the connection between group testing and information theory was first formally made by Sobel and Groll [150, Appendix A], and was used frequently in the works surveyed in [117].

An outline of the rest of the survey is as follows. In the remainder of this chapter, we give basic definitions and fix notation (Section 1.3), introduce the information-theoretic terminology of rate and capacity that we will use throughout the monograph (Section 1.4), and briefly review results for adaptive (Section 1.5) and zero-error (Section 1.6) group testing algorithms, to provide a benchmark for other subsequent results. In Section 1.7 we discuss some applications of group testing in biology, communications, information technology, and data science.

In Chapter 2, we introduce and discuss the performance of a variety of nonadaptive algorithms for noiseless group testing. Chapter 3 shows how these ideas can be extended to various noisy group testing models.

Chapter 4 reviews the fundamental information-theoretic limits of group testing. This material is mostly independent of Chapters 2 and 3 and could be read before them, although readers may find that the more concrete algorithmic approach of the earlier chapters provides helpful intuition.

Finally, in Chapter 5, we discuss a range of variations and extensions of the standard group testing problem. The topics considered are partial recovery of the defective set (Section 5.1), adaptive testing with limited stages (Section 5.2), counting the number of defective items (Section 5.3), decoding algorithms that run in sublinear time (Section 5.4), the linear sparsity regime $k = \Theta(n)$ (Section 5.5), group testing with more general prior distributions on the defective set (Section 5.6), explicit constructions of test designs (Section 5.7), and group testing under constraints on the design (Section 5.8). Each of these sections gives a brief outline of the topic with references to more detailed work, and can mostly be read independently of one another.

1.3 Basic definitions and notation

We now describe the group testing problem in more formal mathematical language.

Definition 1.1. We write *n* for the number of items, which we label as $\{1, 2, ..., n\}$. We write $\mathcal{K} \subset \{1, 2, ..., n\}$ for the set of defective items (the *defective set*), and write $k = |\mathcal{K}|$ for the number of defectives.

Definition 1.2. We sometimes write $u_i = 1$ to denote that item $i \in \mathcal{K}$ is defective, and $u_i = 0$ to denote that $i \notin \mathcal{K}$ is nondefective. In other words, we define u_i as an indicator function via $u_i = 1\{i \in \mathcal{K}\}$. We then write $\mathbf{u} = (u_i) \in$

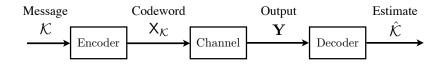


Figure 1.1: Group testing interpreted as a channel coding problem. The notation $X_{\mathcal{K}}$ denotes the $T \times k$ sub-matrix of X obtained by keeping only the k columns indexed by \mathcal{K} , and the output Y is the 'OR' of these k columns.

 $\{0,1\}^n$ for the *defectivity vector*. (In some contexts, an uppercase **U** will denote a *random* defectivity vector.)

Remark 1.1. We are interested in the case that the number of items n is large, and accordingly consider asymptotic results as $n \to \infty$. We consider three scaling regimes for the number of defectives k:

The very sparse regime where k is a constant as $n \to \infty$.

- The sparse regime where k scales sublinearly as $k = \Theta(n^{\alpha})$ for some sparsity parameter $\alpha \in [0, 1)$ as $n \to \infty$.
- The linear regime where k scales linearly as $k \sim \beta n$ for $\beta \in (0, 1)$ as $n \to \infty$.

We are primarily interested in the case that defectivity is rare, where group testing has the greatest gains, so we will only briefly review the linear regime (in Section 5.5). A lot of early work considered only the very sparse regime, which is now quite well understood – see, for example, [117] and the references therein – so we shall concentrate primarily on the wider sparse regime.

The case $\alpha = 0$, which covers the very sparse regime, usually behaves the same as small α but sometimes requires slightly different analysis to allow for the fact that k may not tend to ∞ . Hence, for reasons of brevity, we typically only explicitly deal with the cases $\alpha \in (0, 1)$.

We assume for the most part that the true defective set \mathcal{K} is uniformly random from the $\binom{n}{k}$ sets of items of size k (the 'combinatorial prior'). The assumption that k is known exactly is often mathematically convenient, but unrealistic in most applications. For this reason, in Chapters 2 and 3 we focus primarily on decoding algorithms that do not require knowledge of k. However, there exist nonadaptive algorithms that can estimate the number of defectives using $O(\log n)$ tests (see Section 5.3 below), which could form the first part of a two-stage algorithm, if permitted.

Definition 1.3. We write T = T(n) for the number of tests performed, and label the tests $\{1, 2, ..., T\}$. To keep track of the design of the test pools, we write $x_{ti} = 1$ to denote that item $i \in \{1, 2, ..., n\}$ is in the pool for test $t \in \{1, 2, ..., T\}$, and $x_{ti} = 0$ to denote that item i is not in the pool for test t. We gather these into a matrix $X \in \{0, 1\}^{T \times n}$, which we shall refer to as the testing matrix or test design.

To our knowledge, this matrix representation was introduced by Katona [97]. It can be helpful to think of group testing in a channel coding framework, where the particular defective set \mathcal{K} acts like the source message, finding the defective

set can be thought of as decoding, and the matrix ${\sf X}$ acts like the codebook. See Figure 1.1 for an illustration.

Similarly to the channel coding problem, explicit deterministic matrix designs often even fail to achieve order-optimal performance (see Sections 1.6 and 5.7 for discussion). Following the development and successes of randomized channel codes such as turbo codes and LDPC codes (see for example [130] for a review), it is therefore a natural development to consider randomized test designs. We will use a capital X_{ti} to denote the random entries of a random testing matrix. Some designs of interest include the following:

- **Bernoulli design** In a Bernoulli design, each item is included in each test independently at random with some fixed probability p. That is, we have $\mathbb{P}(X_{ti} = 1) = p$ and $\mathbb{P}(X_{ti} = 0) = 1 p$, i.i.d. over $i \in \{1, 2, ..., n\}$ and $t \in \{1, 2, ..., T\}$. Typically the parameter p is chosen to scale as $p = \Theta(1/k)$. See Definition 2.2 for more details.
- **Constant tests-per-item** In a constant tests-per-item design, each item is included in some fixed number L of tests, with the L tests for each item chosen uniformly at random, independent from the choices for all other items. In terms of the testing matrix X, we have independent columns of constant weight. Typically the parameter L is chosen to scale as $L = \Theta(T/k)$. In fact, it is often more mathematically convenient to analyse the similar **near-constant tests-per-item** design, where the L tests for each item are chosen uniformly at random with replacement see Definition 2.3 for more details.
- **Doubly regular design** One can also consider designs with both a constant number L of tests-per-item (column weight) and also a constant number m of items-per-test (row weight), with nL = mT. The matrix is picked uniformly at random according to these constraints. One can again consider 'near-constant' versions, where sampling is with replacement. Again, $L = \Theta(T/k)$, so $Tm = \Theta(n/k)$, is a useful scaling. We will not focus on these designs in this monograph; we mention that they were studied in the papers [123, 162], among others.

These random constructions can also be viewed as analogous to random coding in channel coding, which is ubiquitous for proving achievability bounds. However, while standard random coding designs in channel coding are impractical due to the exponential storage and computation required, the above designs can still be practical, since the random matrix only contains $T \times n$ entries. In this sense, the constructions are more akin to random *linear* codes, random LDPC codes, and so on.

We write $y_t \in \{0, 1\}$ for the *outcome* of test $t \in \{1, 2, ..., T\}$, where $y_t = 1$ denotes a positive outcome and $y_t = 0$ a negative outcome. Recall that in the standard noiseless model, we have $y_t = 0$ if all items in the test are nondefective, and $y_t = 1$ if at least one item in the test is defective. Formally, we have the following.

Definition 1.4. Fix *n* and *T*. Given a defective set $\mathcal{K} \subset \{1, 2, ..., n\}$ and a test design $X \in \{0, 1\}^{T \times n}$, the standard noiseless group testing model is defined

Ô	Î	İ	Î	İ	Î	Î	Î	Outcome
1	1	1	1	0	0	0	0	Positive
0	0	0	0	1	1	1	1	Positive
1	1	0	0	0	0	0	0	Negative
0	0	1	0	0	0	0	0	Positive
0	0	1	0	1	1	0	0	Positive
0	0	0	0	1	0	0	0	Positive

Figure 1.2: Example of a group testing procedure and its outcomes. Icons for defective individuals (items 3 and 5) filled, and icons for nondefective individuals are in outline. The testing matrix X is shown beneath the individuals, where elements x_{ti} are circled for emphasis if $x_{ti} = 1$ and individual *i* is defective. Hence, a test is positive if and only if it contains at least one circled 1.

by the outcomes

$$y_t = \begin{cases} 1 & \text{if there exists } i \in \mathcal{K} \text{ with } x_{ti} = 1, \\ 0 & \text{if for all } i \in \mathcal{K} \text{ we have } x_{ti} = 0. \end{cases}$$
(1.1)

We write $\mathbf{y} = (y_t) \in \{0, 1\}^T$ for the vector of test outcomes.

Remark 1.2. A concise way to write (1.1) is using the Boolean inclusive OR (or disjunction) operator \lor , where $0 \lor 0 = 0$ and $0 \lor 1 = 1 \lor 0 = 1 \lor 1 = 1$. Then,

$$y_t = \bigvee_{i \in \mathcal{K}} x_{ti}; \tag{1.2}$$

or, with the understanding that \mathtt{OR} is to be understood component-wise, simply to write

$$\mathbf{y} = \bigvee_{i \in \mathcal{K}} \mathbf{x}_i. \tag{1.3}$$

Using the defectivity vector notation of Definition 1.2, we can rewrite (1.2) in analogy with matrix multiplication as

$$y_t = \bigvee_i x_{ti} u_i. \tag{1.4}$$

Note that the nonlinearity of the \lor operation is what gives group testing much of its uniqueness, as opposed to models based on exclusive OR, or mod-2 addition. Indeed, we can consider (1.4) to be a 'Boolean counterpart' to the well-known compressed sensing problem [77].

We illustrate a simple group testing procedure in Figure 1.2, where the defective items are dark, and so it is clear that the positive tests are those containing at least one defective item.

Given the test design X and the outcomes \mathbf{y} , we wish to find the defective set. Figure 1.3 represents the inference problem we are required to solve – the defectivity status of particular individuals is hidden, and we are required to infer

?	?	?	?	?	?	?	?	у
1	1	1	1	0	0	0	0	1
0	0	0	0	1 0	1	1	1	1
1	1	0	0	0	0	0	0	0
0	0	1	0	0	0	0	0	1
0	0	1	0	1	1	0	1	1
0	0	0	0	0 1 1	0	0	0	1

Figure 1.3: Group testing inference problem. We write 1 for a positive test and 0 for a negative test, but otherwise the matrix X is exactly as in Figure 1.2 above. The defectivity status of the individuals is now unknown, and we hope to infer it from the outcomes y and matrix X.

it from the matrix X and the vector of outcomes y. In Figure 1.3, we write 1 for a positive test and 0 for a negative test. In general we write $\hat{\mathcal{K}} = \hat{\mathcal{K}}(X, y)$ for our estimate of the defective set.

Definition 1.5. A decoding (or detection) algorithm is a (possibly randomized) function $\hat{\mathcal{K}}: \{0,1\}^{T \times n} \times \{0,1\}^T \to \mathcal{P}(\{1,2,\ldots,n\})$, where the power-set $\mathcal{P}(\{1,2,\ldots,n\})$ is the collection of subsets of items.

Under the exact recovery criterion, we succeed when $\hat{\mathcal{K}} = \mathcal{K}$, while under partial recovery, we succeed if $\hat{\mathcal{K}}$ is close to \mathcal{K} in some predefined sense (see Section 5.1).

Definition 1.6. Under the exact recovery criterion, the (*average*) *error probability* for noiseless group testing with a combinatorial prior is

$$\mathbb{P}(\operatorname{err}) := \frac{1}{\binom{n}{k}} \sum_{\mathcal{K} : |\mathcal{K}| = n} \mathbb{P}(\hat{\mathcal{K}}(\mathsf{X}, \mathbf{y}) \neq \mathcal{K}),$$
(1.5)

where \mathbf{y} is related to X and \mathcal{K} via the group testing model and the probability \mathbb{P} is over any randomness in the test design X, the group testing model, or the decoding algorithm $\hat{\mathcal{K}}$. We call $\mathbb{P}(\operatorname{suc}) := 1 - \mathbb{P}(\operatorname{err})$ the success probability.

We note that this average error probability refers to an average over a uniformly distributed choice of defective set \mathcal{K} , where we can think of the randomness as being introduced by nature. Even in a setting where the true defective set \mathcal{K} is actually deterministic, this can be a useful way to think of randomness in the model. Since the outcomes of the tests only depend on the columns of the test matrix X corresponding to \mathcal{K} , the same average error probability is achieved even for a fixed \mathcal{K} by any exchangeable matrix design (that is, one where the distribution of X is invariant under uniformly-chosen column permutations). This includes Bernoulli, near-constant tests-per-item and doubly regular designs, as well as any deterministic matrix construction acted on by uniform column permutations.

1.4 Counting bound and rate

Recall that the goal is, given n and k, to choose X and $\hat{\mathcal{K}}$ such that T is as small as possible, while keeping the error probability $\mathbb{P}(\text{err})$ small.

Supposing momentarily that we were to require an error probability of *exactly* zero, a simple counting argument reveals that we require $T \ge \log_2 {n \choose k}$: There are only 2^T combinations of test results, but there are ${n \choose k}$ possible defective sets that need to be distinguished by those tests. This argument is valid regardless of whether the test design is adaptive or nonadaptive.

The preceding argument extends without too much difficulty to the nonzero error probability case. For example, Chan *et al.* [27] used an argument based on Fano's inequality to prove that

$$\mathbb{P}(\operatorname{suc}) \le \frac{T}{\log_2 \binom{n}{k}},\tag{1.6}$$

which they refer to as 'folklore', while Baldassini *et al.* gave the following tighter bound on the success probability [16, Theorem 3.1].

Theorem 1.1 (Counting bound). Any algorithm (adaptive or nonadaptive) to recover the defective set with T tests has success probability satisfying

$$\mathbb{P}(\operatorname{suc}) \le \frac{2^T}{\binom{n}{k}}.\tag{1.7}$$

In particular, $\mathbb{P}(\operatorname{suc}) \to 0$ as $n \to \infty$ whenever $T \leq (1-\eta) \log_2 {n \choose k}$ for arbitrarily small $\eta > 0$.

From an information-theoretic viewpoint, this result essentially states that since the prior uncertainty is $\log_2 \binom{n}{k}$ for a uniformly random defective set, and each test is a yes/no answer revealing at most 1 bit of information, we require at least $\log_2 \binom{n}{k}$ tests. Because the result is based on counting the number of defective sets, we refer to it as the *counting bound*, often using this terminology for both the asymptotic and nonasymptotic versions when the distinction is clear from the context.

With this mind, it will be useful to think about how many bits of information we learn (on average) per test. Using an analogy with channel coding, we shall call this the *rate* of group testing. In general, if the defective set \mathcal{K} is chosen from some underlying random process with entropy H, then for a group testing protocol with T tests, we define the rate to be H/T. In particular, under a combinatorial prior, where the defective set is chosen uniformly from the $\binom{n}{k}$ possible sets, the entropy is $H = \log_2 \binom{n}{k}$, leading to the following definition.

Definition 1.7. Given a group testing protocol under a combinatorial prior with n items, k defective items, and T tests, we define the *rate* to be

$$rate := \frac{\log_2 \binom{n}{k}}{T}.$$
(1.8)

This definition was first proposed for the combinatorial case by Baldassini, Aldridge and Johnson [16], and extended to the general case (see Definition 5.2) in [99]. These definitions demanded that achievability was twinned with

1.4. COUNTING BOUND AND RATE

a strong converse ($\mathbb{P}(\text{err}) \to 1$), but we follow later papers such as [11] in not requiring this. This definition generalizes a similar earlier definition of rate by Malyutov [117, 118], which applied only in the very sparse (k constant) regime.

We note the following well-known bounds on the binomial coefficient (see for example [39, p. 1186]):

$$\left(\frac{n}{k}\right)^k \le \binom{n}{k} \le \left(\frac{en}{k}\right)^k.$$
(1.9)

Thus, we have the asymptotic expression

$$\log_2 \binom{n}{k} = k \log_2 \frac{n}{k} + O(k), \tag{1.10}$$

and in the sparse regime $k = \Theta(n^{\alpha})$ for $\alpha \in [0, 1)$, we have the asymptotic equivalence

$$\log_2 \binom{n}{k} \sim k \log_2 \frac{n}{k} \sim (1-\alpha)k \log_2 n = \frac{(1-\alpha)}{\ln 2}k \ln n.$$
(1.11)

Thus, to achieve a positive rate in this regime, we seek group testing protocols with $T = O(k \log n)$ tests. In Section 5.5 we see contrasting behaviour of the binomial coefficient in the linear regime, expressed in (5.7).

Definition 1.8. Consider a group testing problem, possibly with some aspects fixed (e.g., the random test design, or decoding algorithm), in a setting where the number of defectives scales as $k = k(n) = \Theta(n^{\alpha})$ for some fixed α .

1. We say a rate R is *achievable* if, for any $\delta, \epsilon > 0$, for n sufficiently large there exists a group testing protocol with a number of tests T = T(n) such that the rate satisfies

$$rate = \frac{\log_2 \binom{n}{k}}{T} > R - \delta, \qquad (1.12)$$

and the error probability $\mathbb{P}(\text{err})$ is at most ϵ .

- 2. We say a rate R is zero-error achievable if, for any $\delta > 0$, for n sufficiently large, there exists a group testing protocol with a number of tests T = T(n) such that the rate exceeds $R \delta$, and $\mathbb{P}(\text{err}) = 0$.
- 3. Given a random or deterministic matrix construction (design), we define the maximum achievable rate to be the supremum of all achievable rates that can be achieved by any decoding algorithm. We sometimes also use this terminology when the decoding algorithm is fixed. For example, we write $\overline{R}_{\text{Bern}}$ for the maximum rate achieved by Bernoulli designs and any decoding algorithm, and $\overline{R}_{\text{Bern}}^{\text{COMP}}$ for the maximum rate achieved by Bernoulli rates using the COMP algorithm (to be described in Section 2.3).
- 4. Similarly, the *maximum zero-error achievable rate* is the supremum of all zero-error achievable rates for a particular design.

5. We define the *capacity* C to be the supremum of all achievable rates, and the *zero-error capacity* C_0 to be the supremum of all zero-error achievable rates. Whereas the notion of *maximum achievable rate* allows test design and/or decoding algorithm to be fixed, the definition of capacity optimizes over both.

Note that these notions of rate and capacity may depend on the scaling of k(n). In our achievability and converse bounds for the sparse regime $k = \Theta(n^{\alpha})$, the maximum rate will usually vary with α , but will not depend on the implied constant in the $\Theta(\cdot)$ notation.

Remark 1.3. Note that the counting bound (Theorem 1.1) gives us a universal upper bound $C \leq 1$ on capacity. In fact, it also implies the so-called strong converse: The error probability $\mathbb{P}(\text{err})$ tends to 1 when $T \leq (1 - \eta) \log_2 {n \choose k}$ for arbitrarily small $\eta > 0$, which corresponds to a rate $R \geq 1/(1 - \eta) > 1$.

We are interested in determining when the upper bound C = 1 can or cannot be achieved, as well as determining how close practical algorithms can come to achieving it. (We discuss what we mean by 'practical' in this context in Section 2.1.)

We will observe the following results for noiseless group testing in the sparse regime $k = \Theta(n^{\alpha})$, which are illustrated in Figure 1.4:

- Adaptive testing is very powerful, in that both the zero-error and small-error capacity is $C_0 = C = 1$ for all $\alpha \in [0, 1)$ (see Section 1.5).
- **Zero-error nonadaptive testing** is much weaker, in the sense that the zeroerror capacity is $C_0 = 0$ for all $\alpha \in (0, 1)$ (see Section 1.6).
- **Small-error nonadaptive testing** is more complicated: The capacity is C = 1 for $\alpha \in [0, 1/3]$, which is achievable with a Bernoulli design, but the capacity is unknown for $\alpha \in (1/3, 1]$, though nonzero lower bounds are known through explicit achievable rates. Finding the capacity of smallerror nonadaptive group testing for $\alpha \in (1/3, 1)$ is a significant open problem (see Chapters 2 and 4).

This survey is mostly concerned with nonadaptive group testing with small error probability, starting with the noiseless setting (Chapter 2). Later in the monograph, we will consider expand our attention to the noisy nonadaptive setting (Chapter 3), partial recovery criteria (Section 5.1), 'semi-adaptive' testing with limited stages (Section 5.2), and the linear regime $k = \Theta(n)$ (Section 5.5), among others.

It will be useful to compare the results to come with various well-established results for adaptive testing and for zero-error nonadaptive testing (in the noiseless setting). The next two sections provide a brief review of these two models.

1.5 A brief review of noiseless adaptive group testing

Much of the early group testing literature focused on adaptive procedures. Dorfman's original paper [51] proposed a simple procedure where items were partitioned into sets which underwent primary testing: A negative test indicates

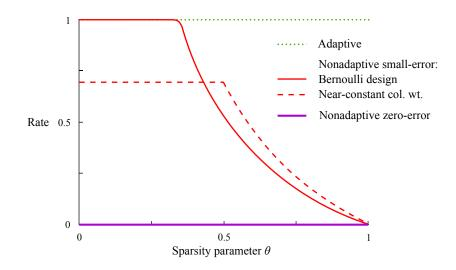


Figure 1.4: A graph showing rates of group testing with $k = \Theta(n^{\alpha})$ for density parameter $\alpha \in (0, 1)$: the adaptive capacity C = 1; the nonadaptive zero-error capacity $C_0 = 0$; and the best known achievable rate for nonadaptive small-error group testing: Theorem 4.1 for Bernoulli designs, which achieves the capacity C = 1 for $\alpha \leq 1/3$, and Theorem 2.8 for near-constant column weight designs.

that all the items in that set are definitely nondefective, and Dorfman proposed to simply test all the items in any positive test individually. It is easily checked (see, for example, [105], [65, Ex. 26, Section IX.9]) that the optimal partition comprises \sqrt{nk} subsets each of size $\sqrt{n/k}$. Dorfman's procedure therefore requires requires at most

$$T = \sqrt{nk} + k\sqrt{\frac{n}{k}} = 2\sqrt{nk} \tag{1.13}$$

tests.

Sterrett [153] showed that improvements arise by testing items in a positive test individually until a defective item is found, and then re-testing all remaining items in the set together. Li [105] and Finucan [66] provided variants on Dorfman's scheme by considering multiple-stage adaptive designs.

The work of Sobel and Groll [150] introduced the crucial idea of recursively splitting the set, with their later paper [149] showing that such a procedure performs well even if the number of defectives is unknown. We will describe the procedure of *binary splitting*, which lies at the heart of many adaptive algorithms. Suppose we have a set A of items. We can test whether A contains any defectives, and, if it does, discover a defective item through binary splitting as follows.

Algorithm 1.1 (Binary splitting). Given a set A:

- 1. Initialize the algorithm with set A. Perform a single test of the whole of A.
- 2. If the preceding test is negative, A contains no defective items, and we halt. If the test is positive, continue.

- 3. If A consists of a single item, then that item is defective, and we halt. Otherwise, pick half of the items in A, and call this set B. Perform a single test of the pool B.
- 4. If the test is positive, set A := B. If the test is negative, set $A := A \setminus B$. Return to Step 3.

The key idea is to observe that even if the test in Step 3 is negative, we still gain information from it; since A contained at least one defective (as confirmed by Steps 1 and 2), and B contained no defective, we can be certain that $A \setminus B$ contains at least one defective.

In Step 3, when picking the set B to be half the size of A, we can round |A|/2 in either direction. Since the size of the set A essentially halves on each loop through the algorithm, we see that binary splitting finds a defective item in at most $\lceil \log_2 |A| \rceil$ adaptive tests, or confirms there are no defective items in a single test. We conclude the following.

Theorem 1.2. We can find all k defectives in a set of n items by repeated rounds of Algorithm 1.1, using a total of $k \log_2 n + O(k)$ adaptive tests, even when k is unknown. In the sparse regime $k = \Theta(n^{\alpha})$ with $\alpha \in [0, 1)$, this gives an achievable rate of $1 - \alpha$.

Proof. In the first round, we initialize the binary splitting algorithm using $A = \{1, 2, ..., n\}$, and find the first defective $(d_1 \text{ say})$ using at most $\lceil \log_2 n \rceil$ tests.

In subsequent rounds, if we have found defectives $\{d_1, \ldots, d_r\}$ in the first r rounds, then the (r + 1)th round of Algorithm 1.1 is initialized with $A = \{1, 2, \ldots, n\} \setminus \{d_1, d_2, \ldots, d_r\}$. We perform one further test to see if $\{1, 2, \ldots, n\} \setminus \{d_1, d_2, \ldots, d_r\}$ contains at least one defective. If not, we are done. If it does, we find the next defective item using at most $\lceil \log_2(n-r) \rceil$ tests. We repeat the procedure until no defective items remain, and the result follows.

Note that for $\alpha > 0$, this rate $1 - \alpha$ fails to match the counting bound $C \leq 1$. However, we can reduce the number of tests required to $k \log_2(n/k) + O(k)$, thus raising the rate to 1 for all $\alpha \in [0, 1)$, by using a variant of Hwang's generalized binary splitting algorithm [89].

The key idea is to notice that, unless there are very few defectives remaining, the first tests in each round of the repeated binary splitting algorithm are overwhelmingly likely to be positive, and are therefore very uninformative. A better procedure is to divide the *n* items into *k* subsets of size n/k (rounding where necessary), and to apply Theorem 1.2 to each subset in turn. Note that each of these subsets contains an average of one defective. Using the procedure above, if the *i*th subset contains k_i defectives, taking $k = k_i$ and n = n/k in Theorem 1.2, we can find them all using $k_i \log_2(n/k) + O(k_i)$ tests, or confirm it contains no defectives with one test if $k_i = 0$. Adding together the number of tests over each subset, we deduce the result.

Combining this analysis with the upper bound $C \leq 1$ (Remark 1.3), we deduce the following.

Theorem 1.3. Using the above algorithm, we can find the defective set with certainty using $k \log_2(n/k) + O(k)$ adaptive tests. Thus, the capacity of adaptive group testing in the sparse regime $k = \Theta(n^{\alpha})$ is $C_0 = C = 1$ for all $\alpha \in [0, 1)$.

While this theorem follows directly from the work of Hwang [89], it was first explicitly noted that such an algorithm attains the capacity of adaptive group testing by Baldassini *et al.* [16].

Hwang's generalized binary splitting algorithm [89] used a variant of this method, with various tweaks to reduce the O(k) term. For example, the set sizes are chosen to be powers of 2 at each stage, so the splitting step in Algorithm 1.1 is always exact. Further, items appearing at any stage in a negative test are removed completely, and the values n and k of remaining items are updated as the algorithm progresses. Some subsequent work has taken place to further reduce the implied constant in the O(k) term in the expression $k \log_2(n/k)+O(k)$ above; for example, Allemann [12] reduced it to 0.255k plus lower order terms.

We see that algorithms based on binary splitting are very effective when the problem is sparse, with k much smaller than n. For denser problems, such as the linear regime, these ideas provide a much smaller advantage, and when k is large enough it turns out that adaptive group testing offers no performance advantage over the simple strategy of individually testing every item once. For example, for zero-error combinatorial testing, Riccio and Colbourn [129] proved that no algorithm can outperform individual testing if $k \ge 0.369n$, while the Hu–Hwang–Wang conjecture [87] suggests that such a result remains true for $k \ge n/3$. We discuss adaptive (and nonadaptive) group testing in this linear regime $k = \Theta(n)$ in Section 5.5.

Meanwhile, the focus of this survey remains the sparse regime, $k = \Theta(n^{\alpha})$ with $\alpha \in [0, 1)$, where group testing techniques have their greatest effect.

1.6 A brief review of zero-error nonadaptive group testing

In this section, we discuss nonadaptive group testing with a zero error criterion – that is, we must be certain that any defective set of a given size can be accurately decoded. In particular, we examine the important concepts of separable and disjunct matrices. The literature in this area is deep and wide-ranging, and we shall barely scratch the surface here. The papers of Kautz and Singleton [98] and D'yachkov and Rykov [54] are classic early works in this area, while the textbook of Du and Hwang [52] provides a comprehensive survey.

The following definitions for matrices are well known – see for example [52, Chapter 7] – and are important for studying zero-error nonadaptive group testing.

Definition 1.9. Given a test matrix $X = (x_{ti}) \in \{0, 1\}^{T \times n}$, we write $S(i) := \{t : x_{ti} = 1\}$ for the support of column *i*. Further, for any subset $\mathcal{L} \subseteq \{1, 2, \ldots, n\}$ of columns, we write $S(\mathcal{L}) = \bigcup_{i \in \mathcal{L}} S(i)$ for the union of their supports. (By convention, $S(\emptyset) = \emptyset$.)

Observe that S(i) is the set of tests containing item *i*, while $S(\mathcal{K})$ is the set of positive tests when the defective set is \mathcal{K} .

Definition 1.10. A matrix X is called *k*-separable if the support unions $S(\mathcal{L})$ are distinct over all subsets $\mathcal{L} \subseteq \{1, 2, ..., n\}$ of size $|\mathcal{L}| = k$.

A matrix X is called *k*-separable if the support unions $S(\mathcal{L})$ are distinct over all subsets $\mathcal{L} \subseteq \{1, 2, ..., n\}$ of size $|\mathcal{L}| \leq k$. Clearly, using a k-separable matrix as a test design ensures that group testing will provide different outcomes for each possible defective set of size k; thus, provided that there are exactly k defectives, it is certain that the true defective set can be found (at least in theory – we discuss what it means for an algorithm to be 'practical' in Section 2.1). Similarly, a \bar{k} -separable test design ensures finding the defective set provided there are at most k defectives.

Thus, given n and k, we want to know how big T must be for a k-separable $(T \times n)$ -matrix to exist.

An important related definition is that of a disjunct matrix.

Definition 1.11. A matrix X is called k-disjunct if for any subset $\mathcal{L} \subseteq \{1, 2, ..., n\}$ of size $|\mathcal{L}| = k$ and any $i \notin \mathcal{L}$, we never have $S(i) \subseteq S(\mathcal{L})$.

In group testing language, this ensures that no nondefective item appears only in positive tests. This not only guarantees that the defective set can be found, but also reveals how to do so easily: Any item that appears in a negative test is nondefective, while an item that appears solely in positive tests is defective. (We will study this simple algorithm under the name COMP in Chapter 2.)

We briefly mention that the notions of k-separability, \bar{k} -separability, and kdisjunctness often appear in the literature under different names. In particular, the columns of a k-disjunct matrix are often said to form a k-cover free family, and the terminology superimposed code is often used to refer to the columns of either a \bar{k} -separable matrix or a k-disjunct matrix (e.g., see [98, 52, 55]).

It is clear that the implications

$$k$$
-disjunct $\Rightarrow \bar{k}$ -separable $\Rightarrow k$ -separable (1.14)

hold. Further, Chen and Hwang [31] have shown that the number of tests T required for separability and disjunctness in fact have the same order-wise scaling, proving the following.

Theorem 1.4. Let X be 2k-separable. Then there exists a k-disjunct matrix formed by adding at most one row to X.

Because of this, attention is often focused on bounds for the simpler disjunct matrices, since these results can be easily converted to statements on separable matrices using (1.14) and Theorem 1.4.

The following result, which D'yachkov and Rykov [54] attribute to Bassalygo, was an important early lower bound on the size of disjunct matrices.

Theorem 1.5. Suppose there exists a k-disjunct $(T \times n)$ -matrix. Then

$$T \ge \min\left\{\frac{1}{2}(k+1)(k+2), n\right\}.$$

There have been many improvements to this result on bounds for disjunct matrices to exist, of which we mention a few examples. Shangguan and Ge [143] improve the constant 1/2 in front of the k^2 term of Theorem 1.5 with the bound

$$T \ge \min\left\{\frac{15 + \sqrt{33}}{24}(k+1)^2, n\right\} \approx \min\left\{0.864(k+1)^2, n\right\}.$$
 (1.15)

Ruszinkó [131] proves the bound

$$T \ge \frac{1}{8} k^2 \frac{\log n}{\log k} \tag{1.16}$$

for n sufficiently large, provided that k grows slower than \sqrt{n} ,¹ while Füredi [70] proves a similar bound with 1/8 improved to 1/4. In the sparse regime $k = \Theta(n^{\alpha})$ for $\alpha > 0$ we have $\log n / \log k \to 1/\alpha$, which means that (1.16) and Füredi's improvement gives improved constants compared to Theorem 1.5 and (1.15) for sufficiently small α . In the very sparse constant-k case, (1.16) gives roughly a $\log n$ factor improvement, which D'yachkov and Rykov [54] improve further, replacing 1/8 by a complicated expression that is approximately 1/2 for large (but constant) k.

Consider the sparse regime $k = \Theta(n^{\alpha})$. For $\alpha > 1/2$, the bound $T \ge n$ of Theorem 1.5 can be achieved by the identity matrix (that is, testing each item individually), and we have T = n being optimal.

For $\alpha < 1/2$, the $T \ge \Omega(k^2)$ lower bounds of Theorem 1.5 and related results are complemented by achievability results of the form $T \le O(k^2 \log n)$, just a logarithmic factor larger. For example, using a Bernoulli random design with p = 1/(k+1), one can prove the existence of a k-disjunct $(T \times n)$ -matrix with

$$T \le (1+\delta)\mathbf{e}(k+1)\ln\left((k+1)\binom{n}{k+1}\right) \sim (1+\delta)\mathbf{e}(k+1)^2\ln n$$

for any $\delta > 0$ [52, Theorem 8.1.3]. (Du and Hwang [52, Section 8.1] attribute this result to unpublished work by Busschbach [24].) Kautz and Singleton [98] give a number of randomized constructions of separable and disjunct matrices, notably including a construction based on Reed–Solomon codes that we discuss further in Section 5.7. Porat and Rothschild [128] give an explicit (rather than random) construction with $T = O(k^2 \log n)$ using linear codes.

Note that in the sparse regime, the lower bound from Theorem 1.5 is of order $\min\{\Omega(k^2), n\}$ which is much larger than the order $k \log n$ of the counting bound. Thus nonadaptive zero-error group testing has rate 0 here.

Theorem 1.6. The capacity of nonadaptive group testing with a zero-error criterion with $k = \Theta(n^{\alpha})$ and $\alpha \in (0, 1)$ is $C_0 = 0$.

In comparison, in Chapters 2 and 4 of this survey, we will see that with arbitrarily small but nonzero error probability we can achieve nonzero rates for all $\alpha \in [0, 1)$, and even reach the optimal rate of 1 for $\alpha \in [0, 1/3]$. This shows the significant savings permitted by allowing a small nonzero error probability.

An interesting point of view is provided by Gilbert *et al.* [76], who argue that zero-error group testing can also be regarded as an adversarial model. Here, the adversary can choose \mathcal{K} to defeat the decoder, but [76] gives a range of models where the adversary's choice is limited by computation or other factors, effectively interpolating between the zero-error and small error models.

1.7 Applications of group testing

Although group testing was first formulated in terms of testing for syphilis [51], it has been abstracted into a combinatorial and algorithmic problem, and

¹The first line of the proof in [131] assumes k^2 divides n; this is not true when $k^2 > n$, but can be accommodated with a negligible increase in n if k grows slower than \sqrt{n} .

subsequently been applied in many contexts. The early paper of Sobel and Groll [150] lists some basic applications to unit testing in industrial processes, such as detection of faulty containers, capacitors, or Christmas tree lights. Indeed, group testing solutions have been proposed more recently for quality control in other manufacturing contexts, such as molecular electronics [152] (though that paper studies a scenario closer to the linear model discussed in Section 5.9).

We review some additional applications here; this list is certainly not exhaustive, and is only intended to give a flavour of the wide range of contexts in which group testing has been applied. Many of these applications motivate our focus on nonadaptive algorithms. This is because in many settings, adaptive algorithms are impractical and it is preferable to fix the test design in advance – for example, to allow a large number of tests to be run in parallel. In such cases, results for the nonadaptive setting are of primary interest.

Biology

As group testing was devised with a biological application in mind, it is no surprise that it has found many more uses in this field, as summarised, for example, in [17, 30, 53]. We list some examples here:

DNA testing As described in [52, Chapter 9], [142] and [146], modern sequencing methods proceed by searching for particular subsequences of the genome in relatively short fragments of DNA. As a result, since samples from individuals can easily be mixed, group testing can lead to significant reductions in the number of tests required to isolate individuals with rare genetic conditions – see, for example, [17, 43, 78]. In this context, it is typical to use nonadaptive methods (as in [53, 61, 60, 112, 146]) since it is often easiest and cheapest not to stop machines in order to rearrange the sequencing strategy. Furthermore, the physical design of modern DNA testing plates means that it can often be desirable to use exactly T = 96 tests (see [60]). Macula [112] describes combinatorial constructions that are robust to errors in testing.

Counting defective items Often we do not need to estimate the defective set itself, but rather wish to efficiently estimate the proportion of defective items. This may be because we have no need to distinguish individuals (for example, when dealing with insects [155, 163]), or wish to preserve confidentiality of individuals (for example, monitoring prevalence of diseases). The papers [148, 29, 154] were early works showing that group testing offers an efficient way to estimate the proportion of defectives, particularly when defectivity is rare. This testing paradigm continues to be used in recent medical papers where pooling can provide significant reductions in the cost of DNA testing – see for example [100], [156].

Specific applications are found in papers such as [96, 154, 155, 163], in which the proportion of insects carrying a disease is estimated; and in [75, 158], in which the proportion of the population with HIV/AIDS is estimated while preserving individual privacy. Many of these protocols require nonadaptive testing, since tests may be time-consuming – for example, one may need to place a group of possibly infected insects with a plant, and wait to see if the plant becomes infected. A recent paper [62] gives a detailed analysis of an adaptive

algorithm that estimates the number of defectives. We review the question of counting defectives using group testing in more detail in Section 5.3.

Other biological applications We briefly remark that group testing has also been used in many other biological contexts – see [53, Section 1.3] for a review. For example, this includes the design of protein–protein interaction experiments [126], high-throughput drug screening [95] and efficient learning of the Immune–Defective graphs in drug design [73].

Communications

Group testing has been applied to model a number of communications scenarios, including the following:

Multiple access channels We refer to a channel where many users can communicate with a single receiver as a *multiple access channel*. Wolf [166] describes how this can be formulated in terms of group testing: At any one time, a small subset of users (active users) will have messages to transmit, and correspond to defective items in this context. Hayes [84] introduced adaptive protocols based on group testing to schedule transmissions, which were further developed by many authors (see [166] for a review). In fact, Berger *et al.* [20] argue for the consideration of a ternary group testing problem with outcomes 'idle', 'success' and 'collision' corresponding to no user, one user or multiple users broadcasting simultaneously, and develop an adaptive transmission protocol.

These adaptive group testing protocols for multiple access channels are complemented by corresponding nonadaptive protocols developed in works such as [102] (using random designs) and [49] (using designs based on superimposed code constructions). Variants of these schemes continue to be developed in works such as [167], [168] and [48]. The paper [159] uses a similar argument for the related problem of Code-Division Multiple Access (CDMA), where decoding can be performed for a group of users simultaneously transmitting from constellations of possible points.

Cognitive radios A related communication scenario is that of cognitive radio networks, where 'secondary users' can opportunistically transmit on frequency bands which are unoccupied by primary users. We can scan combinations of several bands at the same time and detect if any signal is being transmitted across any of them, and use procedures based on group testing to determine which bands are unoccupied – see for example [15, 145].

Network tomography and anomaly discovery Group testing has been used to perform (loss) network tomography; that is, to detect faults in a computer network only using certain end-to-end measurements. In this scenario, users send a packet from one machine to another, and check whether it successfully arrives. For example, we can think that the edges of the network correspond to items, with items in a test corresponding to the collection of edges along which the packet travelled. As described in several papers including [83, 36, 109, 169], and discussed in more detail in Section 5.8, this leads to a scenario where arbitrary choices of tests cannot be taken, since each test must correspond to a connected path in the graph topology. This motivates the study of graph-constrained group testing, which is an area of interest in its own right.

Goodrich and Hirschberg [81] describes how an adaptive algorithm for ternary group testing can be used to find dead sensors in networks, with a nonadaptive algorithm (combining group testing with Kalman filters) being described in [107].

Information technology

The discrete nature of the group testing problem may make it particularly useful for computer-related problems, such as the following:

Data storage and compression Kautz and Singleton [98] describe early applications of superimposed coding strategies to efficiently searching punch cards and properties of core memories. Hong and Ladner [85] describe an adaptive data compression algorithm for images, based on the wavelet coefficients. In particular, they show that the standard Golomb algorithm for data compression is equivalent to Hwang's group testing algorithm [89] (see Section 1.5). These ideas were extended, for example, by [86] in the context of compressing correlated data from sensor networks, using ideas related to the multiple access channel described above.

Cybersecurity An important cybersecurity problem is to efficiently determine which computer files have changed, based on a collection of hashes of various combinations of files (this is sometimes referred to as the 'file comparison problem'). Here the modified files correspond to defective items, with the combined hash acting as a testing pool. References [114] and [80] demonstrate methods to solve this problem using nonadaptive procedures based on group testing.

Khattab *et al.* [101] and Xuan *et al.* [170] describe how group testing can allow efficient detection of denial-of-service attacks, by dividing the server into a number of virtual servers (each corresponding to a test), observing which ones receive large amounts of traffic (test positive) and hence deducing which users are providing large numbers of traffic.

Database systems In order to manage databases efficiently, it can be useful to classify items as 'hot' (in high demand), corresponding to defectivity in group testing language. Cormode and Muthukrishnan [40] show that this can be achieved using both adaptive and nonadaptive group testing, even in the presence of noise. A related application is given in [164], which considers the problem of identifying 'heavy hitters' (high-traffic flows) in Internet traffic, and provides a solution using linear group testing, where each test gives the number of defective items in the testing pool (see Section 5.9).

Bloom filters A *Bloom filter* [22] is a data structure that allows one to test if a given item is in a special set of distinguished items extremely quickly, with no possibility of false negatives and very rare false positives.

The Bloom filter uses L hash functions, each of which maps items to $\{1, 2, ..., T\}$. For each of the items in the distinguished set, one sets up the Bloom filter by hashing the item using each of the L hash functions, and setting the corresponding bits in a T-bit array to 1. (If the bit is already set to 1, it is left as 1.) To test if another item is in the distinguished set, one hashes the new item with each of the L hash functions and looks up the corresponding bits in the array. If any of the bits are set to 0, the item is not in the distinguished set; while if the bits are all set 1, one assumes the item is in the set, although there is some chance of a false positive.

Deciding how big T, the size of the array, should be and how many hash functions L one needs to get a small false positive rate is essentially a group testing problem. Specifically, the analysis is almost identical to that of the COMP algorithm with a near-constant tests-per-item design (see Section 2.7).

Data science

Finally, group testing has been applied to a number of problems in statistics and theoretical computer science.

Search problems Du and Hwang [52, Part IV] give an extensive review of applications of group testing to a variety of search problems, including the famous problem of finding a counterfeit coin and membership problems. This can be seen as a generalization of group testing; a significant early contribution to establish the order-optimal performance was made by Erdős and Rényi [59].

Sparse inference Gilbert, Iwen and Strauss [77] discuss the relationship between group testing and compressed sensing, and show that group testing can be used in a variety of sparse inference problems, including streaming algorithms and learning sparse linear functions. The paper [116] builds on this idea by showing how group testing can be used to perform binary classification of objects, and [56] develops a framework for testing arrivals with decreasing defectivity probability. Similar ideas can be used for classification by searching for similar items in high dimensional spaces [147].

Theoretical computer science Group testing has been applied to classical problems in theoretical computer science, including estimation of high degree vertices in hidden bipartite graphs [165] and pattern matching (see for example [91], [113] and [38]). Indeed, it is worth remarking that generalizations of the group testing problem are studied in this community in their own right, including the 'k-junta problem' [21] (to efficiently determine whether a binary function depends on at most of k of its inputs). Indeed, efficient quantum algorithms exist for the k-junta problem; see [13], [18] and the references therein.

Chapter 2

Algorithms for Noiseless Group Testing

2.1 Summary of algorithms

In this chapter, we discuss decoding algorithms for noiseless nonadaptive group testing. That is, we are interested in methods for choosing the estimate $\hat{\mathcal{K}}$ of the defective set given a test design X and the outcomes y. In addition, we present performance bounds for these algorithms under random test designs.

We are particularly interested in algorithms that are practical in the following two senses:

- 1. The algorithm does not require knowledge of the number of defectives k, other than general imprecise knowledge such as 'defectivity is rare compared to nondefectivity', which we implicitly assume throughout.
- 2. The algorithm is computationally feasible. Specifically, we seek algorithms that run in time and space polynomial in n, and preferably no worse than the $O(nT) = \tilde{O}(n^{1+\alpha})$ time and space needed to read and store an arbitrary test design X.

All algorithms in this chapter are practical in the first sense. One of the algorithms, called SSS, is not (likely to be) practical in the second sense, but we include it here as a benchmark. Since other algorithms are based on approximating the SSS algorithm in faster time, the analysis of SSS is useful for understanding these other more practical algorithms.

An important concept that we will use is that of a satisfying set.

Definition 2.1. Consider group testing with *n* items, using a test design X with outcomes y. A set $\mathcal{L} \subset \{1, 2, ..., n\}$ is called a *satisfying set* if

- every positive test contains at least one item from \mathcal{L} ;
- no negative test contains any item from \mathcal{L} .

Thus, when performing group testing with test design X, had the true defective set been \mathcal{L} , we would have observed the outcome y. Clearly the true defective set \mathcal{K} is itself a satisfying set.

While we postpone complete definitions of algorithms until the relevant sections, it is worth providing a quick outline here:

- **SSS (smallest satisfying set)** chooses the smallest satisfying set. This is based on the idea that the defective set \mathcal{K} is a satisfying set, but since defectivity is rare, \mathcal{K} is likely to be small. This algorithm appears unlikely to be implementable with a practical runtime for large n. See Section 2.2 for details.
- **COMP** (combinatorial orthogonal matching pursuit) assumes that each item is defective unless there is a simple proof that it is nondefective, namely, that the item is in at least one negative test. See Section 2.3 for details.
- **DD** (definite defectives) assumes that each item is nondefective unless there is a certain simple proof that it is defective. See Section 2.4 for details.
- **SCOMP (sequential COMP)** attempts to find the smallest satisfying set by beginning with the DD set of definite defectives, and sequentially adding items to the estimated defective set until a satisfying set is reached. See Section 2.5 for details.
- Linear programming relaxations solve a relaxed form of the smallest satisfying set problem, and use this to attempt to find the smallest satisfying set. See Section 2.6 for details.

In Chapter 3, we will present additional algorithms that can be specialized to the noiseless case, particularly *belief propagation* (see Section 3.3) and *separate decoding of items* (Section 3.5). Since these algorithms are primarily of interest for noisy settings, we avoid repetition and omit them from this chapter.

We will shortly see numerical evidence that SSS performs the best when the problem is sufficiently small that it can be implemented, while the SCOMP and linear programming approaches perform best among the more practical algorithms. As another means to compare these algorithms, in the upcoming sections, we will mathematically analyse the rates achieved by these algorithms in the case that the matrix X has a Bernoulli design, formally stated as follows.

Definition 2.2. In a Bernoulli design, each item is included in each test independently at random with some fixed probability $p = \nu/k$. In other words, independently over $i \in \{1, 2, ..., n\}$ and $t \in \{1, 2, ..., T\}$ the $\mathbb{P}(X_{ti} = 1) = p = \nu/k$ and $\mathbb{P}(X_{ti} = 0) = 1 - p = 1 - \nu/k$.

In Section 2.7, we turn to the near-constant tests-per-item design, formally introduced in Definition 2.3 below. We will see that the rates of all of the algorithms are slightly improved when used with this alternative design.

Later, in Section 4.3, we will see how the analysis of the SSS and COMP algorithms allows us to establish algorithm-independent lower bounds on the number of tests required under Bernoulli and near-constant test-per-item designs.

A highlight of the results of this chapter (and Chapter 4) are the following statements of information-theoretic optimality of practical algorithms when certain random test designs are adopted.

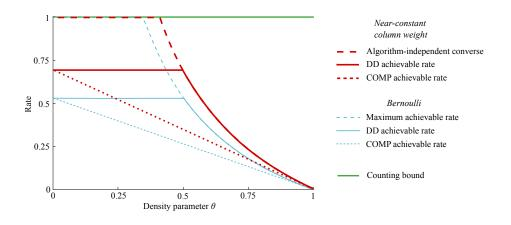


Figure 2.1: Rates of some algorithms for nonadaptive group testing in the sparse regime with a Bernoulli design and with a near-constant column weight designs.

Theorem 2.1. Consider group testing with n items and $k = \Theta(n^{\alpha})$ defectives, for $\alpha > 1/2$. Suppose the test design is Bernoulli (with the parameter p chosen optimally) or constant tests-per-item (with the parameter L chosen optimally), and suppose the decoding algorithm is SSS, DD, SCOMP, or linear programming. Then we can achieve the rate

$$R^* = \begin{cases} \frac{1}{e \ln 2} \frac{1-\alpha}{\alpha} \approx 0.531 \frac{1-\alpha}{\alpha} & \text{for Bernoulli design,} \\ \ln 2 \frac{1-\alpha}{\alpha} \approx 0.693 \frac{1-\alpha}{\alpha} & \text{for near-constant tests-per-item} \end{cases}$$

which is the optimal rate for these random test designs regardless of the decoding algorithm used.

This and the other main results from this chapter are illustrated in Figure 2.1.

Table 2.1 summarizes the algorithms. Whether or not the linear programming approach is guaranteed to give a satisfying set depends on the rule used to convert the LP solution to an estimate of the defective set – see Section 2.6 for further discussion.

While this chapter focuses on rigorously provable results, we can also examine the behaviour of the algorithms presented here in simulations. Figure 2.2 compares all five algorithms with a Bernoulli design. We see that SCOMP and linear programming are almost as good as SSS (which would be infeasible for larger problems), while DD is not much worse, and COMP lags behind more significantly.

Figure 2.3 compares the performance of the COMP, DD and SSS algorithms under Bernoulli and near-constant column weight matrix designs. We see that the near-constant column weight design provides a noticeable improvement for all three algorithms.

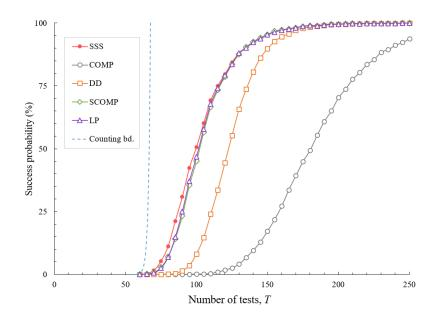


Figure 2.2: Empirical performance through simulation of all five algorithms with a Bernoulli design. The parameters are n = 500, k = 10, p = 1/(k+1) = 0.0909. For comparison purposes we plot the theoretical upper bound on $\mathbb{P}(\text{suc})$ from Theorem 1.1 as 'counting bd'.

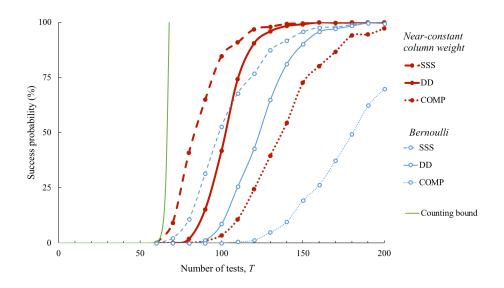


Figure 2.3: Simulation of the COMP, DD and SSS algorithms with Bernoulli and near-constant column weight designs. The problem parameters are n = 500, k = 10. The Bernoulli parameter is p = 1/k = 0.1; the near-constant columnweight parameter L is the nearest integer to $(\ln 2)T/k = 0.0693T$.

28

	Optimal rate	Fast	\mathbf{SS}	No false +	No false –
SSS	$\alpha \in [0,1)$	no	yes	no	no
COMP	no	yes	no	no	yes
DD	$\alpha \in [1/2,1)$	yes	no	yes	no
SCOMP	$\alpha \in [1/2,1)$	yes	yes	no	no
\mathbf{LP}	$\alpha \in [1/2,1)$	yes	maybe	no	no

Table 2.1: Summary of features of algorithms: (i) range of α (if any) for which the optimal rate is attained; (ii) whether an efficient algorithm is known; (iii) whether the output is guaranteed to be a satisfying set; (iv)-(v) guarantees on the false positives and false negatives.

?	?	?	?	?	?	?	
1	0	1	0	0	1	0	0
1	1	0	1	0		1	1
1	0	0	0	1	0	0	1 0 1
0	1	1	0	1			1
1	0	1	1	0	1	0	1

Figure 2.4: Group testing example. We describe the outcome of the SSS algorithm in Example 2.1, and of the COMP algorithm in Example 2.2.

2.2 SSS: Smallest satisfying set

We first discuss the smallest satisfying set (SSS) algorithm. While SSS does not require knowledge of the number of defectives, it is impractical for a large number of items n due to the computation required.

Recall from Definition 2.1 that a set \mathcal{L} is satisfying if every positive test contains at least one item from \mathcal{L} , and no negative test contains any item from \mathcal{L} . Moreover, since the true defective set \mathcal{K} is satisfying, a smallest satisfying set definitely exists – though it may not be unique.

The SSS algorithm is based on the idea that since \mathcal{K} is satisfying, and since defectivity is rare, it seems plausible that \mathcal{K} should be the smallest satisfying set.

Algorithm 2.1. The smallest satisfying set (SSS) algorithm is defined by setting $\hat{\mathcal{K}}_{SSS}$ to be the smallest satisfying set, with ties broken arbitrarily if such a set is not unique.

Example 2.1. In Figure 2.4 we give an example of a group testing matrix and its outcome. (This example will reappear throughout this chapter.) Since we have only n = 7 items, it is, in this small case, practical to check all $2^7 = 128$ subsets. It is not difficult to check that the sets $\{2, 4\}$ and $\{2, 4, 7\}$ are the only satisfying sets. Of these, $\{2, 4\}$ is the smallest satisfying set. Thus, we have $\hat{\mathcal{K}}_{SSS} = \{2, 4\}$ as the output of the SSS algorithm.

Remark 2.1. Since it potentially requires an exhaustive search over $\binom{n}{k}$ putative defective sets, we do not regard SSS as practical, in the sense described above. To make this intuition more precise, we describe a connection to the set cover problem (see [160]). Given a universe U and a family S of subsets of U, the set cover problem is to find the smallest family of subsets in S such that its union is the whole of U. Suppose we let U be the set of positive tests, and the subsets in S list the tests in which each possibly defective item is included. (An item is 'possibly defective' if it appears in no negative tests; this definition will play a key role in the COMP and DD algorithms later.) Then the minimal set cover is exactly the smallest satisfying set. The set cover optimization problem is known to be NP-hard, and in addition, for a putative solution, optimality cannot be verified in polynomial time.

While it may not be practical, since SSS is in some sense the 'best possible' algorithm, we are interested in upper bounds on its rate. In Section 4.3, we make the term 'best possible' more precise, and show that in fact these upper bounds are achievable in the information-theoretic sense.

Theorem 2.2. Consider noiseless nonadaptive group testing with exact recovery and the small error criterion, using the SSS algorithm for decoding. The maximum rate achievable by SSS with a Bernoulli design is bounded above by

$$\overline{R}_{\text{Bern}}^{\text{SSS}} \le \max_{\nu > 0} \min\left\{ h(e^{-\nu}), \frac{\nu}{e^{\nu} \ln 2} \frac{1-\alpha}{\alpha} \right\}.$$
(2.1)

Here and throughout, we write $h(x) = -x \log_2 x - (1-x) \log_2(1-x)$ for the binary entropy, measured in bits.

Proof. The first term follows using an argument from [9], and can be seen as a strengthening of the Fano-based counting bound (1.6) provided by Chan *et al.* [27]. The idea is to observe that [27] considers tests for which the probability of being negative could take any value, so the entropy needs to upper bounded by the maximum possible value, $H(Y_t) \leq h(1/2) = 1$. However, under Bernoulli testing with a general value of $p = \nu/k$, the probability that a test is negative is $(1 - \nu/k)^k \simeq e^{-\nu}$, meaning that $H(Y_t) \simeq h(e^{-\nu})$. The full argument, which is justified by a typical set argument, is given in [9, Lemma 1].

We explain how the second term follows using a simplified version of the argument from [11]; in that paper, a more detailed bound is given for the success probability $\mathbb{P}(\text{suc})$ in terms of the function ϕ_k defined below in (2.12). Here, we give a bound on $\mathbb{P}(\text{suc})$ which is sufficient for us to deduce the rate.

We say that a defective item is *masked* if every time it is tested, it appears in a test with some other defective item. We observe that if some $i \in \mathcal{K}$ is masked then SSS fails, since the set $\mathcal{K} \setminus \{i\}$ forms a smaller satisfying set. In other words, we know that

$$\mathbb{P}(\operatorname{err}) \ge \mathbb{P}\left(\bigcup_{i \in \mathcal{K}} \{i \text{ masked}\}\right).$$
(2.2)

Hence, using the Bonferroni inequalities (see for example [65, Chapter IV,

eq. (5.6)]) we can bound

$$\mathbb{P}(\operatorname{suc}) \leq 1 - \mathbb{P}\left(\bigcup_{i \in \mathcal{K}} \{i \text{ masked}\}\right)$$

$$\leq 1 - \sum_{i \in \mathcal{K}} \mathbb{P}\left(\{i \text{ masked}\}\right) + \sum_{i < j \in \mathcal{K}} \mathbb{P}\left(\{i \text{ and } j \text{ masked}\}\right).$$
(2.3)

Now, any particular defective *i* is masked if all the tests it is included in also contain one or more other defective items. Using a Bernoulli test design with item probability $p = \nu/k$, the probability that item *i* appears in a particular test with no other defectives is $p(1-p)^{k-1}$, so the probability it is masked is $(1-p(1-p)^{k-1})^T$. Similarly, the probability items *i* and *j* are both masked is $(1-2p(1-p)^{k-1})^T$, since we need to avoid the two events 'item *i* and no other defective tested' and 'item *j* and no other defective tested', which are disjoint.

Overall, then, in (2.3) we can deduce that

$$\mathbb{P}(\mathrm{suc}) \le 1 - k(1 - p(1 - p)^{k-1})^T + \frac{k^2}{2}(1 - 2p(1 - p)^{k-1})^T.$$
 (2.4)

Since $p = \nu/k$, we write $q = p(1-p)^{k-1} \sim \nu/(ke^{\nu})$. Taking

$$T = \left\lceil \frac{(1-q)\ln k}{q} \right\rceil$$

and using the fact that

$$k(1-q)^{T} - \frac{k^{2}}{2}(1-2q)^{T} \ge \left(k e^{-qT/(1-q)}\right) \left(1 - \frac{k}{2} e^{-qT/(1-q)}\right)$$
(2.5)

(see [11, eq. (41)]), we can deduce that (2.4) is bounded away from 1.

In Definition 1.8, using the binomial coefficient approximation (1.11), this means that if the rate exceeds

$$\frac{(1-\alpha)k\ln n}{\ln 2}\frac{q}{(1-q)\ln k}\sim \frac{\nu}{e^{\nu}\ln 2}\frac{(1-\alpha)}{\alpha},$$

then the success probability is bounded away from 1.

2.3 COMP: Combinatorial orthogonal matching pursuit

The COMP algorithm was the first practical group testing algorithm shown to provably achieve a nonzero rate for all $\alpha < 1$. The proof was given by Chan *et al.* [27, 26].

COMP is based on the simple observation that any item in a negative test is definitely nondefective. COMP makes the assumption that the other items are defective.

Algorithm 2.2. The *COMP* algorithm is defined as follows. We call any item in a negative test *definitely nondefective* (*DND*), and call the remaining items possibly defective (*PD*). Then the COMP algorithm outputs $\hat{\mathcal{K}}_{\text{COMP}}$ equalling the set of possible defectives.

The basic idea behind the COMP algorithm has appeared many times under many names – the papers [98, 117, 27, 26, 30, 108] are just a few examples. The first appearance of the COMP idea we are aware of is by Kautz and Singleton [98]. We use the name 'COMP' (for Combinatorial Orthogonal Matching Pursuit) following Chan *et al.* [27].

Example 2.2. Recall our worked example from Figure 2.4, previously discussed in Example 2.1. Consider all the negative tests. Test 1 is negative, so items 1, 3, and 6 are definitely nondefective (DND). Test 3 is negative, so items 1 and 5 are definitely nondefective. Putting this together, we deduce that the remaining items 2, 4, 7 are the possible defective (PD) items, so we choose to mark them as defective. In other words, $\hat{\mathcal{K}}_{\text{COMP}} = \{2, 4, 7\}.$

Lemma 2.1. The estimate $\hat{\mathcal{K}}_{\text{COMP}}$ generated by the COMP algorithm is a satisfying set (in the sense of Definition 2.1) and contains no false negatives. Every satisfying set is a subset of $\hat{\mathcal{K}}_{\text{COMP}}$, so $\hat{\mathcal{K}}_{\text{COMP}}$ is the unique largest satisfying set.

Proof. Observe that since every DND item appears in a negative test, and so must indeed be nondefective, the COMP algorithm outputs no false defectives, and the true defective set satisfies $\mathcal{K} \subseteq \hat{\mathcal{K}}_{\text{COMP}}$. Furthermore, since every positive test contains an element of \mathcal{K} , and hence of $\hat{\mathcal{K}}_{\text{COMP}}$, we deduce that $\hat{\mathcal{K}}_{\text{COMP}}$ is a satisfying set.

Fix a satisfying set \mathcal{L} and consider item $i \notin \hat{\mathcal{K}}_{\text{COMP}}$. By construction i must be DND, meaning that it appears in a negative test and therefore (see the second part of Definition 2.1) cannot be in \mathcal{L} . In other words $\hat{\mathcal{K}}_{\text{COMP}}^c \subseteq \mathcal{L}^c$ or, reversing the inclusion, $\mathcal{L} \subseteq \hat{\mathcal{K}}_{\text{COMP}}$.

The observation that any satisfying set must be a subset of $\hat{\mathcal{K}}_{\text{COMP}}$ can be used to make the SSS algorithm computationally feasible in a wider range of circumstances, by restricting the search to a smaller collection of subsets than would naively be required when considering subsets of $\{1, 2, \ldots, n\}$.

In the remainder of this section, we will give the rate achievable by the COMP algorithm with Bernoulli designs. These results are due to [27, 9]. We should expect that COMP is suboptimal, since it does not make use of the positive tests.

Theorem 2.3. Consider noiseless nonadaptive group testing with exact recovery and the small error criterion, using the COMP algorithm for decoding. With a Bernoulli design and an optimized parameter p = 1/k, the following rate is achievable:

$$R_{\rm Bern}^{\rm COMP} = \frac{1}{e \ln 2} (1 - \alpha) \approx 0.531 (1 - \alpha).$$
 (2.6)

Proof. For any given nondefective item, the probability that it appears in a particular test, and that such a test is negative, is $p(1-p)^k$. This follows from the independence of the Bernoulli design, since the test is negative with probability $(1-p)^k$ and the given item appears with probability p. Hence, the probability that this given nondefective appears in no negative tests is $(1-p(1-p)^k)^T$.

The COMP algorithm succeeds precisely when every nondefective item appears in a negative test, so the union bound gives that

$$\mathbb{P}(\operatorname{err}) = \mathbb{P}\left(\bigcup_{i \in \mathcal{K}^c} \{\operatorname{item} i \text{ does not appear in a negative test}\}\right)$$

$$\leq |\mathcal{K}^c| \left(1 - p(1-p)^k\right)^T$$

$$\leq n \exp(-Tp(1-p)^k).$$
(2.7)

The expression $p(1-p)^k$ is maximized at $p = 1/(k+1) \sim 1/k$, so we take p = 1/k or equivalently $\nu = 1$, meaning that $(1-1/k)^k \to e^{-1}$. Hence, taking $T = (1+\delta)ek \ln n$ means that $Tp(1-p)^k \sim (1+\delta) \ln n$.

Using the binomial coefficient approximation (1.11), we have the asymptotic expression

$$\frac{\log_2 \binom{n}{k}}{T} \sim \frac{(1-\alpha)}{\ln 2} \frac{k \ln n}{T}.$$

Then following Definition 1.8, taking $(1 + \delta)ek \ln n$ gives a rate arbitrarily close to $(1 - \alpha)/(e \ln 2)$, as desired.

Remark 2.2. Using a similar but slightly more involved argument, one can show that the expression $R_{\text{Bern}}^{\text{COMP}}$ from (2.6) gives the maximum achievable rate when COMP is used in conjunction with Bernoulli testing. The argument is outlined as follows for a general parameter $p = \nu/k$.

First, we use binomial concentration to show that the number of negative tests T_0 is tightly concentrated around its mean, yielding $T_0 \simeq T e^{-\nu}$. Conditioned on T_0 , the probability of a given nondefective failing to be in any negative test is

$$q := (1-p)^{T_0} \simeq \exp(-pT_0) \simeq \exp\left(-\frac{\nu}{k}Te^{-\nu}\right).$$

The error events are (conditionally) independent for different nondefective items, so the total error probability is $1-(1-q)^{n-k}$. Substituting $q \simeq \exp(-T\nu e^{-\nu}/k)$, applying some simple manipulations, and noticing that $\nu e^{-\nu}$ is maximized at $\nu = 1$, we find that

$$\begin{split} T &> (1+\delta) ek \ln n \quad \Longrightarrow \quad \mathbb{P}(\mathrm{err}) \to 0 \\ T &< (1-\delta) ek \ln n \quad \Longrightarrow \quad \mathbb{P}(\mathrm{err}) \to 1, \end{split}$$

for arbitrarily small $\delta > 0$. This matches the choice of T in the proof of Theorem 2.3 above. In fact, this argument not only shows that (2.6) the highest achievable rate, but also that the error probability tends to one when this rate is exceeded.

The preceding argument essentially views COMP as a coupon-collecting algorithm, gradually building up a list of nondefectives using negative tests. We say that a nondefective item is 'collected' if it appears in a negative test. A result dating back to Laplace (see also [58]) states that in order to collect all coupons in a set of size m, it suffices to have $m \ln m$ trials. Here, we need to collect $m = n - k \sim n$ coupons, and each of the $e^{-1}T$ negative tests (assuming $\nu = 1$) contains on average pn = n/k such coupons. Thus, we require $\frac{n}{k}e^{-1}T \sim n \ln n$, which rearranges to $T \sim ek \ln n$.

Remark 2.3. The analysis above allows us to consider the extent to which COMP and other algorithms require us to know the exact number of defectives k. While, for a given test matrix, the decisions taken by COMP do not require this knowledge, clearly to form a Bernoulli test matrix with p = 1/k requires the value of k itself.

However, COMP is reasonably robust to misspecification of k, in the following sense. Suppose that for a fixed c we base our matrix on the erroneous assumption that there are $\hat{k} = k/c$ defectives, and hence use $p = 1/\hat{k} = c/k$ instead. Repeating the analysis above, we can see that (2.7) behaves like $n \exp(-Tce^{-c}/k)$, so we should use $T = (1+\delta)k \ln n/(ce^{-c})$ tests, corresponding to a rate of $(1 - \alpha)ce^{-c}/\ln 2$.

In other words, even with a multiplicative error in our estimate of k, COMP will achieve a nonzero rate, and if the multiplicative factor c is close to 1, COMP will achieve a rate close to that given in Theorem 2.3 above. Although the analysis is more involved, we anticipate that similar results should hold for other algorithms. We further discuss the question of uncertainty in the number of defectives, including how group testing can provide estimates of k which are accurate up to a multiplicative factor, in Section 5.3.

2.4 DD: Definite defectives

The DD (Definite Defectives) algorithm, due to Aldridge, Baldassini and Johnson [11], was the first practical group testing algorithm to provably achieve the optimal rate for Bernoulli designs for many values of α (namely, $\alpha \geq \frac{1}{2}$).

Recall the definitions of 'definite nondefective' and 'possible defective' from Definition 2.2. DD is based on the observation that if a (necessarily positive) test contains exactly one possible defective, then that item is in fact definitely defective.

Algorithm 2.3. The *definite defectives* (DD) algorithm is defined as follows.

- 1. We call any item in a negative test *definitely nondefective* (DND), and call the remaining items *possible defective* (PD).
- 2. If any PD item is the only PD item in a positive test, we call that item *definitely defective* (DD).
- 3. The DD algorithm outputs $\hat{\mathcal{K}}_{DD}$, the set of definitely defective items.

One justification for DD is the observation that removing nondefective items from a test does not affect the outcome of the test, so the problem is the same as if we use the submatrix with columns in PD. We illustrate this by continuing Example 2.2.

Example 2.3. We present a worked example of DD. From Example 2.2 we know that items 2, 4, and 7 are the possible defective (PD) items. Now consider the submatrix with the corresponding columns, illustrated in Figure 2.5. Notice that tests 4 and 5 are positive, and only contain one (possible defective) item, so we can deduce that items 2 and 4 must be defective. The defectivity status of item 7 is still unclear, but the DD algorithm marks it as nondefective on sparsity grounds. Thus, we have $\hat{\mathcal{K}}_{DD} = \{2, 4\}$.

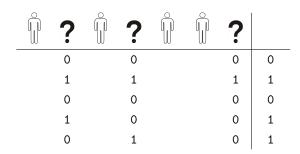


Figure 2.5: Example of the DD algorithm. We describe the inferences that we make in Example 2.3, but give the submatrix of PD columns only, having marked the DND items discovered in Example 2.2 by COMP as nondefective (replacing question marks with small outline figures to represent our knowledge).

?	?	?	
1	0	1	1
0	1	1	1
1	1	0	1

Figure 2.6: Example of DD algorithm finding a set which is not satisfying, to illustrate Remark 2.4. In this case $\hat{\mathcal{K}}_{DD} = \emptyset$.

Lemma 2.2. The estimate $\hat{\mathcal{K}}_{DD}$ generated by the DD algorithm has no false positives.

Proof. Since (as in COMP), all DND items are indeed definitely nondefective, the first stage of DD makes no mistakes. Furthermore, we know that each DD item is indeed defective, so the second stage of inference in DD is also certainly correct. Hence, DD can only makes an error in the final stage, by marking a defective item as nondefective. In other words, DD has no false positives, and $\hat{\mathcal{K}}_{\text{DD}} \subseteq \mathcal{K}$.

Remark 2.4. Unlike COMP, the DD algorithm does not necessarily produce an estimate which is a satisfying set. Figure 2.6 contains a simple example that illustrates this; since no test is negative, all items are marked as PDs, but no test contains a single item, so $\hat{\mathcal{K}}_{\text{DD}} = \emptyset$.

However, when DD does produce a satisfying set, it must necessarily be the smallest satisfying set, i.e., $\hat{\mathcal{K}}_{\text{DD}} = \hat{\mathcal{K}}_{\text{SSS}}$. We prove this by contradiction as follows: Assume that $\hat{\mathcal{K}}_{\text{DD}}$ is a satisfying set, but not the smallest one. Then $\hat{\mathcal{K}}_{\text{DD}}$ must have more elements than $\hat{\mathcal{K}}_{\text{SSS}}$, meaning there exists some item $i \in \hat{\mathcal{K}}_{\text{DD}} \cap (\hat{\mathcal{K}}_{\text{SSS}})^c$. By the definition of the DD algorithm, this item *i* appears in some non-empty collection of positive tests, say indexed by $\{t_1, \ldots, t_m\} \subseteq$ $\{1, \ldots, T\}$, with no other element of $\hat{\mathcal{K}}_{\text{DD}}$. However, each such test t_j must also contain some item $i_j \in \hat{\mathcal{K}}_{\text{SSS}}$, because $\hat{\mathcal{K}}_{\text{SSS}}$ is satisfying. On the other hand, by definition, no element in $\hat{\mathcal{K}}_{\text{DD}} \cup \hat{\mathcal{K}}_{\text{SSS}}$ appears in any negative tests, so $\{i, i_1, \ldots, i_m\}$ would all be counted as PD by Stage 1 of the DD algorithm. As a result, item i would never appear as a lone PD item, and so would never be marked as DD, giving a contradiction.

We now discuss how to calculate the rate of DD under a Bernoulli test design. It turns out that DD outperforms the COMP rate given in Theorem 2.3 above, as is immediately deduced from the following result due to [11].

Theorem 2.4. Consider noiseless nonadaptive group testing with exact recovery and the small error criterion, using the DD algorithm for decoding. With a Bernoulli design and an optimal choice of the parameter $\nu = 1$ (so that $p = \frac{1}{k}$), the following rate is achievable:

$$R_{\rm Bern}^{\rm DD} = \frac{1}{e \ln 2} \min\left\{1, \frac{1-\alpha}{\alpha}\right\} \approx 0.531 \min\left\{1, \frac{1-\alpha}{\alpha}\right\}.$$
 (2.8)

Moreover, for $\alpha \geq 1/2$, this matches the maximum achievable rate for SSS given in Theorem 2.2.

Note that in (2.8), the first minimand dominates for $\alpha \leq 1/2$ and the second minimand dominates for $\alpha \geq 1/2$.

For reasons of brevity, we do not provide a full proof of this result here, but instead give an outline and refer the reader to the original paper [11] for details.

First, we introduce some notation. We write G for the number of nondefective items that are marked as possible defectives by the first stage of COMP. That is, there are G nondefective items which only appear in positive tests (in [11] such items are referred to as 'intruding'), so that in total there are k + Gpossible defective items.

We divide the tests into groups, according to the number of defective and possible defective items they contain. For each $i \in \mathcal{K}$, we write

 $M_i = \#$ tests containing item *i* and no other defective item,

 $L_i = \#$ tests containing item *i* and no other possible defective item.

Similarly, we write $M_0 = L_0$ for the number of tests containing no defective items, and $M_+ = T - (M_0 + \sum_{i \in \mathcal{K}} M_i)$ and $L_+ = T - (L_0 + \sum_{i \in \mathcal{K}} L_i)$ for the number of remaining tests.

It is clear that the DD algorithm will correctly identify item i as defective if and only if $L_i = 0$, so that we can write

$$\mathbb{P}(\mathrm{suc}) = \mathbb{P}\left(\bigcap_{i \in \mathcal{K}} \{L_i \neq 0\}\right) = 1 - \mathbb{P}\left(\bigcup_{i \in \mathcal{K}} \{L_i = 0\}\right).$$
(2.9)

Unfortunately, the joint distribution of $\{L_i : i \in \mathcal{K}\}$ is not simple to obtain. However, we can make some progress by conditioning on the value of M_0 (the number of negative tests), to deduce that

$$M_0 \sim \text{Bin}(T, (1-p)^k),$$
 (2.10)

$$G \mid \{M_0 = m\} \sim \operatorname{Bin}(n - k, (1 - p)^m).$$
 (2.11)

The first result (2.10) follows because a test is negative if and only if it contains no defective items, and for Bernoulli testing this occurs independently across tests with probability $(1-p)^k$. Second, (2.11) follows because a nondefective item is a possible defective if and only it does not appear in positive tests, and for Bernoulli testing this occurs independently across items with probability $(1-p)^m$.

Now, we can combine the above findings with the properties of a certain function defined in [11, eq. (13)] as

$$\phi_k(q,T) := \sum_{\ell=0}^k (-1)^\ell \binom{k}{\ell} (1-\ell q)^T.$$
(2.12)

The key is to argue that, conditioned on M_0 and G, the distribution of (L_i) is multinomial with known parameters, and [11, Lemma 31] shows that the probability

$$\mathbb{P}\left(\bigcup_{i\in\mathcal{K}} \{L_i=0\} \mid M_0=m, G=g\right)$$

arising from (2.9) can be expressed in terms of the function ϕ_K in (2.12). Hence, we can write $\mathbb{P}(\text{suc})$ from (2.9) as an expectation over G and M_0 of values of

$$\phi_K\left(\frac{q_1(1-p)^g}{1-q_0}, T-m_0\right),$$

for certain explicit constants. The proof proceeds by combining monotonicity properties of ϕ with the fact that G and M_0 satisfy certain concentration inequalities.

Remark 2.5. Although we have omitted several details, we can give some intuition into the performance of DD by assuming that certain random variables concentrate around the mean. Specifically, assuming that p = 1/k and that $T = Cek \ln n$, we can see that the expected number of negative tests is

$$\mathbb{E}M_0 = T(1-p)^k \sim Te^{-1} = Ck\ln n.$$

Binomial concentration tells us that M_0 is close to its mean with high probability, so that concentration of G means that it is close to

$$\mathbb{E}G \sim n(1-p)^{\mathbb{E}M_0} \sim n \exp(-p\mathbb{E}M_0) \sim n^{1-C}.$$
(2.13)

With this result in place, we can establish the following:

- 1. If $C = \max\{\alpha, 1-\alpha\} + \epsilon \ge 1 \alpha + \epsilon$, then (2.13) gives that $\mathbb{E}G \le n^{\alpha-\epsilon} \sim kn^{-\epsilon} \ll k$. In other words, the number of possible defectives is close to the number of true defectives, so the true defectives should not get 'drowned out'. This choice of C leads to the rate (2.8) using (1.11) as before.
- 2. As shown in [132], Theorem 2.4 provides the best possible achievable rate for DD with Bernoulli testing, i.e., any further improvements require changing either the algorithm or the test design. For $\alpha \geq 1/2$, such a claim is trivially deduced from an observation that no algorithm can do better under Bernoulli testing. For $\alpha < 1/2$, taking $C = \max\{\alpha, 1 \alpha\} \epsilon = 1 \alpha \epsilon$ in (2.13) gives $\mathbb{E}G \sim kn^{\epsilon} \gg k$ which leads to a large number of true defectives getting 'drowned out' by items marked as possibly defective.

2.5 SCOMP: Sequential COMP

SCOMP is an algorithm due to Aldridge, Baldassini, and Johnson [11] that builds a satisfying set by starting from the set of definite defectives (DD) and sequentially adding new items until a satisfying set is reached. The name comes from 'Sequential COMP', as it can be viewed as a sequential version of the COMP algorithm.

Algorithm 2.4. The SCOMP algorithm is defined as follows.

- 1. Initialize $\hat{\mathcal{K}}$ as the estimate $\hat{\mathcal{K}}_{\text{DD}}$ produced by the DD algorithm (Algorithm 2.3), and declare any definitely nondefective items (items appearing in a negative test) to be nondefective. The other possible defectives are not yet declared either way.
- 2. Any positive test is called *unexplained* if it does not contain any items from $\hat{\mathcal{K}}$. Add to $\hat{\mathcal{K}}$ the possible defective not in $\hat{\mathcal{K}}$ that is in the most unexplained tests, and mark the corresponding tests as no longer unexplained. (Ties may be broken arbitrarily.)
- 3. Repeat step 2 until no tests remain unexplained. The estimate of the defective set is $\hat{\mathcal{K}}$.

Note that a satisfying set leaves no unexplained tests, and any set containing no definite nondefectives and leaving no unexplained tests is satisfying. Note also that the set of all possible defectives is satisfying, so the SCOMP algorithm does indeed terminate.

The following result [7] is relatively straightforward to prove.

Theorem 2.5. For any given test design, any rate achievable by DD is also achievable by SCOMP. In particular, for noiseless nonadaptive group testing with exact recovery and the small error criterion, with a Bernoulli design and optimal choice of the parameter p, SCOMP can achieve the rate given in (2.4) above. Moreover, for $\alpha \geq 1/2$, this matches the best achievable rate obtained using SSS (Theorem 2.2).

Proof. The simple idea is that for each particular test design X and defective set \mathcal{K} , whenever DD succeeds, SCOMP also succeeds. That is, if $\hat{\mathcal{K}}_{DD} = \mathcal{K}$, then the initial choice $\hat{\mathcal{K}} = \mathcal{K}$ in step 1 of SCOMP (Algorithm 2.4) is already a satisfying set, so there are no unexplained tests to consider in step 2, and the algorithm terminates.

It remains an interesting open problem to decide whether SCOMP has a larger achievable rate than DD. We note from simulations such as Figure 2.2 that SCOMP appears to perform strictly better than DD for many specific problems, though it is unclear whether this converts into a strictly larger achievable rate than that of DD for $\alpha < 1/2$.

There is an analogy between SCOMP and Chvatal's approximation algorithm for the set cover problem (see Remark 2.1). At each stage, Chvatal's algorithm [37] greedily chooses a subset that covers the largest number of currently uncovered elements in the universe of elements. Similarly, SCOMP makes a greedy choice of possibly defective items that explain as many currently unexplained positive tests as possible. For a universe of |U| = m items, Chvatal's algorithm produces a solution that is at most H_m times larger than the optimal set cover, where $H_m \sim \ln m$ is the *m*-th harmonic number. This can be shown to be the best possible approximation factor for a polynomial-time algorithm for set cover (in the worst case) [160, Theorem 29.31]; in this sense, we can view SCOMP as outputting the 'tightest possible polynomial-time approximation to the smallest satisfying set'.

2.6 Linear programming relaxations

Linear programming (LP) algorithms have been proposed as a way to approximate the approach of SSS with practical runtime and storage requirements, by solving a relaxed version of the smallest satisfying set problem.

Specifically, recalling that x_{ti} indicates if item *i* is in test *t*, and y_t is the outcome of test *t*, the smallest satisfying set is related to the solution to the 0–1 linear program

minimize
$$\sum_{i=1}^{n} z_i$$

subject to
$$\sum_{i=1}^{n} x_{ti} z_i \ge 1 \text{ when } y_t = 1,$$
$$\sum_{i=1}^{n} x_{ti} z_i = 0 \text{ when } y_t = 0,$$
$$z_i \in \{0, 1\}.$$

We hope that the optimal \mathbf{z} will be close to the true defectivity vector \mathbf{u} introduced in Definition 1.2, since taking $\mathbf{z} = \mathbf{u}$ will satisfy the constraints. The set $\hat{\mathcal{K}} = \{i : z_i = 1\}$ is a smallest satisfying set: notice that the first two constraints ensures the solution satisfies the positive and negative tests respectively, while the minimization chooses a satisfying set of minimal size.

The LP approach attempts to estimate the defective set via a relaxed version of the 0–1 problem where the z_i can be any nonnegative real numbers. Linear programs of this form can be solved very efficiently: the ellipsoid algorithm is guaranteed to find a solution in polynomial time, although it is outperformed in practice by the simplex algorithm. (See, for example, [39, p. 897] for a discussion of the running times of linear programming algorithms.)

There are various heuristics for how to turn an optimal solution $\mathbf{z} = (z_i)$ to the relaxed program into an estimate of the defective set. For example, one could consider the following very crude method: If there is any *i* with $z_i \neq 0, 1$, declare a global error; otherwise, estimate $\hat{\mathcal{K}} = \{i : z_i = 1\}$ to be the defective set. Malioutov and Malyutov [115] suggest an estimate $\hat{\mathcal{K}} = \{i : z_i > 0\}$, and show strong performance on simulated problems. Note that this rule will always provide a satisfying set, since each positive test will have some possible defective *i* with z_i that is declared defective. Alternatively, the estimate $\hat{\mathcal{K}} = \{i : z_i \geq 1/2\}$ appears to be (very) slightly better in simulations, but does not guarantee a satisfying set.

For the purposes of Theorem 2.6 below, it suffices that in the event that all z_i are 0 or 1, the heuristic chooses $\hat{\mathcal{K}} = \{i : z_i = 1\}$, as any sensible heuristic surely must.

The following theorem of [7] shows that the above LP approach, like SCOMP, is at least as good as DD.

Theorem 2.6. For any given test design, any rate achievable by DD is also achievable by LP. In particular, for noiseless nonadaptive group testing with exact recovery and the small error criterion, with a Bernoulli design and optimal choice of the parameter p, LP can achieve the rate given in (2.4) above. Moreover, for $\alpha \geq 1/2$, this matches the best achievable rate obtained using SSS (Theorem 2.2).

Proof. Again, for each particular test design X and defective set \mathcal{K} , whenever DD succeeds LP also succeeds. To be precise, any item i which appears in some negative test t must have $z_i = 0$ in order to satisfy the second constraint of the linear program, $\sum_{i=1}^{n} x_{ti}z_i = 0$. Furthermore, if a positive test t contains only one possible defective i, the LP solution must have $z_i \geq 1$ to ensure the first constraint $\sum_{i=1}^{n} x_{ti}z_i \geq 1$ holds, and it will choose $z_i = 1$ to minimize $\sum_i z_i$. Finally, if DD succeeds then these definite defectives form a satisfying set, so all constraints are satisfied, and the algorithm will set all other $z_i = 0$, to minimize $\sum_i z_i$.

As with SCOMP, while simulation evidence suggests that LP outperforms DD for certain problems (e.g., see Figure 2.2), it remains an interesting open problem to determine whether it achieves a strictly larger rate than DD for $\alpha < 1/2$.

We briefly mention an earlier result that used linear programming to get a nonzero rate for all α , although a much lower rate than that of Theorem 2.6. The *LiPo* algorithm of Chan et al [26] is based on relaxing a similar 0–1 linear program, and further assumes the decoder knows k exactly, so the linear program can be phrased as a feasibility problem. They show that LiPo achieves the rate

$$R_{\rm Bern}^{\rm LiPo} = \frac{1}{\frac{8}{2}e^2\ln 2} \frac{1-\alpha}{1+\alpha} \approx 0.073 \frac{1-\alpha}{1+\alpha}.$$
 (2.14)

2.7 Improved rates via near-constant tests-peritem

Throughout this chapter, we have focused on Bernoulli testing designs, where each item is independently placed in each test with a given probability, and hence X contains i.i.d. Bernoulli entries. Such a design is conceptually simple, is typically the easiest to analyse mathematically, and is known to be information-theoretically optimal for $k = O(p^{1/3})$ (see Chapter 4).

However, it turns out that we can do better in certain cases. Below, we will see that an alternative random design based on *near-constant tests-per-item* can improve the DD rates by a factor of $e(\ln 2)^2 \simeq 1.306$, leading to two key implications. First, for $k = \Theta(p^{\alpha})$ with α sufficiently close to one, this combination outperforms Bernoulli testing used in conjunction with with *any* decoder. Second, for small α , this combination improves on the best known rate for Bernoulli testing under any *practical* decoder. The results of this section are due to Johnson, Aldridge, and Scarlett [94].

The following definition formally introduces the random design that provides the above-mentioned improved rates. **Definition 2.3.** The near-constant column weight (or near-constant tests-peritem) design with parameter $\nu > 0$ forms a group testing matrix X in which $L = \nu T/k$ entries of each column are selected uniformly at random with replacement and set to one, with independence between columns. The remaining entries of X are set to zero.

Since we choose with replacement, some items may be in fewer than L tests, but typically only slightly fewer, hence the terminology 'near-constant'. This is a mathematical convenience that makes the analysis more tractable.

While the preceding design suffices for our purposes, it is worth mentioning that it is one of a variety of related randomized designs that have appeared in the literature. Indeed, a variety of works have considered *(exactly-)constant tests-per-item* (e.g., see [112, 123]). There is evidence that such matrices provide similar gains, but to our knowledge, this has not been proved in the same generality and rigour as the case of near-constant tests-per-item. In addition, matrices with a constant row weight have been considered [27], but with no proven gains over Bernoulli testing.

We first present the rate achieved by the simple COMP algorithm (see Section 2.3).

Theorem 2.7. Consider noiseless nonadaptive group testing with exact recovery and the small error criterion, using the COMP algorithm for decoding. With a near-constant column weight design and an optimized parameter $\nu = \ln 2$, the maximum achievable rate using COMP is

$$\overline{R}_{\text{NCC}}^{\text{COMP}} = \ln 2(1-\alpha) \approx 0.693(1-\alpha).$$
(2.15)

Proof sketch. We omit the details of the proof for brevity, and refer the reader to [94]. The key idea is again to formulate a coupon-collector problem (see Remark 2.2).

First, we consider the total number of positive tests M. A given test t is negative if, for each of the k defective items, none of the $L = \nu T/k$ choices of column entries is t. Since these choices take place independently with replacement, this is the same as choosing $kL = \nu T$ entries in total, all independently with replacement. Hence, the probability that test t is negative is $(1-1/T)^{\nu T} \sim e^{-\nu}$, so the expected number of positive tests $\mathbb{E}M \sim T(1-e^{-\nu})$.

Now, since changing one choice of column entry changes the number of positive tests by at most 1, the random variable M satisfies the bounded difference property in the sense of McDiarmid [122], which allows us to prove a standard concentration bound. Specifically we can deduce by McDiarmid's inequality that M is close to its mean, so that $M \approx T(1 - e^{-\nu})$ with high probability.

Finally, conditioned on M, each nondefective item appears in some negative test with probability $1 - (M/T)^L$, independently of one another. Hence, assuming the concentration result holds (replacing M by its mean), we find that

$$\mathbb{P}(\mathrm{suc}) \sim (1 - (M/T)^L)^{n-k} \sim (1 - (1 - \mathrm{e}^{-\nu})^L)^n = (1 - (1 - \mathrm{e}^{-\nu})^{\nu T/k})^n.$$

It is easy to check that $(1 - e^{-\nu})^{\nu}$ is maximized at $\nu = \ln 2$, where it takes the value $e^{-(\ln 2)^2}$. Thus, choosing $T = (1 + \delta)k \ln n/(\ln 2)^2$ gives us that $(1 - e^{-\nu})^{\nu T/k} = e^{-(1+\delta)\ln n}$. This allows us to deduce that $\mathbb{P}(\operatorname{suc}) \sim (1 - n^{-1+\delta})^n \sim \exp(-n^{-\delta})$, which tends to 1. In terms of rates, again using Definition 1.7 and (1.11) we can deduce that this equates to a rate $(1 - \alpha)k \ln n/(T \ln 2)$ which approaches $\ln 2(1 - \alpha)$ as required.

Comparing with Theorem 2.3, we see that for the COMP algorithm, the near-constant column weight design provides an improvement of roughly 30.6% over Bernoulli testing. In addition, the rate of Theorem 2.7 improves even over that known for the DD algorithm with Bernoulli testing, both for sufficiently small α and sufficiently high α . See Figure 2.1 for an illustration.

We now turn to the DD algorithm (see Section 2.4), which strictly improves on Theorem 2.7 for all $\alpha \in (0, 1)$.

Theorem 2.8. Consider noiseless nonadaptive group testing with exact recovery and the small error criterion, using the DD algorithm for decoding. Under a near-constant column weight design with an optimized parameter $\nu = \ln 2$, the following rate is achievable:

$$R_{\rm NCC}^{\rm DD} = \ln 2 \, \min\left\{1, \frac{1-\alpha}{\alpha}\right\} \approx 0.693 \min\left\{1, \frac{1-\alpha}{\alpha}\right\}.$$
(2.16)

Moreover, for $\alpha \geq 1/2$, this achieves the maximum achievable rate for SSS using this design, $\overline{R}_{\rm NCC}^{\rm SSS}$ (see Theorem 2.9 below).

The proof of this result bears some similarity to that of Bernoulli testing, but is more technically challenging. The interested reader is referred to [94].

Comparing Theorem 2.8 to Theorem 2.4, we see that the achievable rate with the near-constant column weight design is roughly 30.6% higher than the Bernoulli design – the same gain as that observed for COMP (see Figure 2.1). Overall, Theorem 2.8 currently provides the best known rate for any practical algorithm and any testing design for all $\alpha \in (0, 1)$.

As in the case of Bernoulli testing, one immediately deduces (by Theorem 2.5 and Theorem 2.6 respectively) that the SCOMP and LP algorithms (see Sections 2.5 and 2.6) also achieve the rate (2.16).

Finally, we present a converse bound [94, Theorem 4] for SSS, revealing that DD is optimal for such designs for high θ .

Theorem 2.9. Consider noiseless nonadaptive group testing with exact recovery and the small error criterion, using the SSS algorithm for decoding. With a near-constant column weight design, the maximum achievable rate is bounded above by

$$\overline{R}_{\rm NCC}^{\rm SSS} \le \min\left\{1, \ln 2 \, \frac{1-\alpha}{\alpha}\right\}. \tag{2.17}$$

Chapter 3

Algorithms for Noisy Group Testing

3.1 Noisy channel models

In Chapter 2, we focused on noiseless group testing algorithms and their theoretical guarantees. From both a theoretical and practical perspective, these algorithms (as presented) rely critically on the assumption that there is no noise. In this chapter, we give an overview of a variety of algorithms that are designed to handle noisy scenarios, several of which build on ideas from the noiseless setting. We initially present heuristic approaches, and then move on to techniques with theoretical guarantees.

For many of the applications described in Section 1.7, it is clearly an unrealistic modelling assumption that the tests would be able to perfectly identify whether any defective item is present in the pool. There are a variety of ways of modelling the noise, which affect the algorithms and their performance in different ways. We proceed by giving several illustrative examples.

Recall that standard noiseless group testing can be formulated componentwise using the boolean OR operation as $y_t = \bigvee_{i \in \mathcal{K}} x_{ti}$ (see (1.2)). One of the simplest noise models simply considers the scenario where these values are flipped independently at random with a given probability.

Example 3.1 (Binary symmetric noise). In the binary symmetric noise model, the *t*-th test outcome is given by

$$Y_t = \left(\bigvee_{i \in \mathcal{K}} X_{ti}\right) \oplus Z_t, \tag{3.1}$$

where \oplus represents standard binary addition and the $Z_t \sim \text{Bernoulli}(\rho)$ are independent Bernoulli random variables with the same probability ρ of equalling one.

While the symmetric noise model is an interesting one, many applications in Section 1.7 suggest that false positives and false negatives may occur with different probabilities. We proceed by presenting some examples, maintaining the standard assumption that distinct test outcomes are (conditionally) independent. Furthermore, we assume that each test has the same probability distribution specifying its outcome, and that this distribution depends on the test design X only through the number of defective items and the total number of items included in the test.

For reasons of generality, we no longer insist that the test outcomes y_t can only take values in $\{0, 1\}$, but rather consider the case of $y_t \in \mathcal{Y}$ for some finite alphabet \mathcal{Y} . We follow in part the notation of [6, Section 6.3].

Definition 3.1. For a test pool containing m items, ℓ of which are defective, we define the probability transition function $p(\cdot | m, \ell)$ such that for each outcome $y \in \mathcal{Y}$ we have

$$\mathbb{P}\left(Y_t = y \mid \sum_{i=1}^n X_{ti} = m, \sum_{i \in \mathcal{K}} X_{ti} = \ell\right) = p(y \mid m, \ell).$$
(3.2)

In other words, $p(y \mid m, \ell)$ is the probability of observing outcome y from a test containing ℓ defective items and m items in total. Note that $\sum_{y \in \mathcal{Y}} p(y \mid m, \ell) = 1$ for all m and ℓ .

For example, the standard noiseless group testing model has probability transition function

$$p(1 \mid m, \ell) = 1 \quad \text{if } \ell \ge 1, \qquad p(0 \mid m, \ell) = 0 \quad \text{if } \ell \ge 1, \\ p(1 \mid m, \ell) = 0 \quad \text{if } \ell = 0, \qquad p(0 \mid m, \ell) = 1 \quad \text{if } \ell = 0, \end{cases}$$
(3.3)

independent of m. The binary symmetric noise model of Example 3.1 has probability transition function

$$p(1 \mid m, \ell) = 1 - \rho \quad \text{if } \ell \ge 1, \qquad p(0 \mid m, \ell) = \rho \quad \text{if } \ell \ge 1, \\ p(1 \mid m, \ell) = \rho \quad \text{if } \ell = 0, \qquad p(0 \mid m, \ell) = 1 - \rho \quad \text{if } \ell = 0.$$
(3.4)

Definition 3.1 captures a variety of other noise models, one of which is the addition noise model of [14]. Here false negatives never occur, but false positives occur independently with a given probability φ .

Example 3.2 (Addition noise). In the addition noise model, the probability transition function is given by

$$p(1 \mid m, \ell) = 1 \quad \text{if } \ell \ge 1, \qquad p(0 \mid m, \ell) = 0 \quad \text{if } \ell \ge 1, \\ p(1 \mid m, \ell) = \varphi \quad \text{if } \ell = 0, \qquad p(0 \mid m, \ell) = 1 - \varphi \quad \text{if } \ell = 0, \end{cases}$$
(3.5)

where $\varphi \in (0, 1)$ is a noise parameter.

We note that the noise processes described in Examples 3.1 and 3.2 can both be thought of as sending the outcome of standard noiseless group testing through a noisy communication channel (see Definition 3.3 below). Another interesting model, which cannot be represented in this way, is the dilution model of [14]. This captures the idea that in some scenarios (for example in DNA testing), the more defectives are present, the more likely we are to observe a positive test.

In this model, the outcome of a test containing $\ell \geq 1$ defectives will be positive if and only if a Binomial $(\ell, 1 - \vartheta)$ random variable is at least one. Equivalently, this can be thought of as a scenario where every defective item included in the test only 'behaves as a defective' with probability $1 - \vartheta$, whereas with probability ϑ it is 'diluted'. **Example 3.3** (Dilution noise). In the dilution noise model, the probability transition function is given by

$$p(\mathbf{1} \mid m, \ell) = 1 - \vartheta^{\ell}, \qquad p(\mathbf{0} \mid m, \ell) = \vartheta^{\ell}, \quad \text{for all } \ell \ge 0, \tag{3.6}$$

where $\vartheta \in (0, 1)$ is a noise parameter.

An analogous model to the dilution noise model is the Z channel noise model, in which tests containing defective items are erroneously negative with some fixed probability.

Example 3.4 (Z channel noise). In the Z channel noise model, the probability transition function is given by

$$p(\mathbf{1} \mid m, \ell) = 1 - \vartheta \quad \text{if } \ell \ge 1, \qquad p(\mathbf{0} \mid m, \ell) = \vartheta \quad \text{if } \ell \ge 1, \\ p(\mathbf{1} \mid m, \ell) = 0 \quad \text{if } \ell = 0, \qquad p(\mathbf{0} \mid m, \ell) = 1 \quad \text{if } \ell = 0, \end{cases}$$
(3.7)

where $\vartheta \in (0, 1)$ is a noise parameter.

By analogy, the addition noise channel (Example 3.2) is sometimes termed 'reverse Z channel' noise.

An example to illustrate the fact that the alphabet \mathcal{Y} need not be $\{0, 1\}$ is the erasure noise model, where each test may also fail to give a conclusive result. We represent such an outcome by a question mark ?. In this case, $\mathcal{Y} = \{0, 1, ?\}$, and the noise model is defined as follows.

Example 3.5 (Erasure noise). In the erasure noise model, the probability transition function is given by

$$p(1 \mid m, \ell) = 1 - \xi \quad \text{if } \ell \ge 1, \qquad p(? \mid m, \ell) = \xi \quad \text{if } \ell \ge 1, \\ p(? \mid m, \ell) = \xi \quad \text{if } \ell = 0, \qquad p(0 \mid m, \ell) = 1 - \xi \quad \text{if } \ell = 0, \end{cases}$$
(3.8)

where $\xi \in (0, 1)$ is a noise parameter, and all other values of $p(\cdot \mid m, \ell)$ are zero.

Next, we provide another example of interest from [103], falling under the broad category of *threshold group testing* (e.g., see [44, 34]). In this example, a positive result is attained when the proportion of items in the test exceeds some threshold $\overline{\theta}$, a negative result is obtained when the proportion is below another threshold $\underline{\theta}$ (with $\underline{\theta} \leq \overline{\theta}$), and positive and negative outcomes are equally likely when the proportion is in between these thresholds.

Example 3.6 (Threshold group testing). In the probabilistic threshold group testing noise model, the probability transition function is given by

$p(1 \mid m, \ell) = 1$	$\text{if } \frac{\ell}{m} \geq \overline{\theta},$	$p(0 \mid m, \ell) = 0$	$\text{if } \frac{\ell}{m} \geq \overline{\theta},$	
$p(1 \mid m, \ell) = 0$	$\text{if } \frac{\ell}{m} \leq \underline{\theta},$	$p(0 \mid m, \ell) = 1$	$\text{if } \frac{\ell}{m} \leq \underline{\theta},$	(3.9)
$p(1 \mid m, \ell) = \tfrac{1}{2}$	$\text{if } \underline{\theta} < \frac{\ell}{m} < \overline{\theta},$	$p(0 \mid m, \ell) = \tfrac{1}{2}$	if $\underline{\theta} < \frac{\ell}{m} < \overline{\theta}$,	

where $\underline{\theta} \leq \overline{\theta}$ are thresholds.

Another variation in [103] instead assumes that the probability of a positive test increases from 0 to 1 in a linear fashion in between the two thresholds, rather than always equalling $\frac{1}{2}$.

We remark that the noise models described in Equations (3.3), (3.4), (3.5), (3.6), (3.7), and (3.8) above share the property that $p(\cdot | m, \ell)$ does not depend on m. Of course, this need not be the case in general, as Example 3.6 shows. However, this property is sufficiently useful that we follow [6, Definition 6.11] in explicitly naming it.

Definition 3.2. We say that a noise model satisfies the *only defects matter* property if the probability transition function is of the form

$$p(y \mid m, \ell) = p(y \mid \ell).$$
 (3.10)

Properties of this type have been exploited in general sparse estimation problems beyond group testing (see, for example, [117, 4, 135]). In these cases, this property means that only the columns of a measurement matrix that correspond to nonzero entries of a sparse vector impact the samples, and further that the corresponding output distribution is permutation-invariant with respect to these columns.

While the only defects matter property, Definition 3.2, does not hold in general, it plays a significant role in many proofs of noisy group testing results. For example, this assumption is used throughout Chapter 4 to provide informationtheoretic achievability and converse results. Some further evidence for the value of Definition 3.2 is that Furon [71] gives examples where 'only defects matter' does not hold and a nonzero rate cannot be achieved.

One interesting special case of Definition 3.2 is when the noisy group testing process can be thought of as sending the outcome of standard noiseless group testing through a noisy communication channel.

Definition 3.3 (Noisy defective channel). If we can express

$$p(y \mid m, \ell) = p(y \mid \mathbf{1}\{\ell \ge 1\}), \tag{3.11}$$

where $p(y \mid \mathbf{1}\{\ell \geq 1\})$ is the transition probability function of a noisy binary communication channel, then we say that the *noisy defective channel property* holds.

In the case of a noisy defective channel, the following result is stated in [16].

Theorem 3.1. If the noisy defective channel property (Definition 3.3) holds then the group testing capacity C (in the sense of Definition 1.8) satisfies

$$C \le C_{\rm chan},\tag{3.12}$$

where C_{chan} is the Shannon capacity of the corresponding noisy communication channel $p(y \mid \mathbf{1}\{\ell \geq 1\})$.

In fact, a similar result holds more generally even when the channel $p(y|\ell)$ has a nonbinary input indicating the number of defectives in the test; however, it is primarily the form stated in Theorem 3.1 that has been exploited and compared to achievability results.

One may be tempted to conjecture that for k = o(n), equality holds in (3.12) for *adaptive* group testing. This conjecture was recently shown to be true [132] for the Z channel noise model (Example 3.4), but false when $k = \Theta(n^{\alpha})$ for α sufficiently close to one under the symmetric noise and addition noise models (Examples 3.1 and 3.2).

The argument given in [16] to prove Theorem 3.1 uses the fact that the test outcome vector $\mathbf{y} = (y_1, \ldots, y_T)$ acts like the output of the channel whose input codeword is indexed by the defective set. However, here the tests can only verify whether a subset intersects the defective set, whereas in a general communication channel the encoding may incorporate more information.

We remark that the noisy defective channel property of Definition 3.3 is satisfied by the models described in Equations (3.3), (3.4), (3.5), (3.7), and (3.8) (though not the dilution model (3.6) or threshold model (3.9)). For example, we can deduce that the binary symmetric model Definition 3.4 has group testing capacity $C \leq 1 - h(\rho)$. It remains an open problem to determine under what conditions this bound is sharp; in Section 4.4, we will see that it is sharp in the sparse regime $k = O(n^{\alpha})$ when α is sufficiently small.

One noisy model where we can determine the adaptive group testing capacity is the erasure model; the following result is from [16, Theorem 1.3.1].

Theorem 3.2. The capacity of adaptive group testing is $C = 1 - \xi$ for the erasure model of Example 3.5 when k = o(n).

Proof. This is achieved by simply using a noiseless adaptive group testing scheme (see Section 1.5), and repeating tests for which $y_t = ?$. Standard concentrationof-measure results tell us that, for any $\epsilon > 0$, with high probability no more than $T(\xi + \epsilon)$ tests will need repeating, and the result follows from Theorem 1.3.

A similar argument can be used to determine bounds on the rates of nonadaptive algorithms under Bernoulli designs for the erasure noise model of Example 3.5. Again, with high probability, given T tests, we know there should be at least $T(1 - \xi - \epsilon)$ tests that are not erased. Hence, simply ignoring the tests which return a ?, it is as if we have been given a Bernoulli design matrix with at least $T(1 - \xi - \epsilon)$ rows.

Hence, for example, if there are $k=\Theta(n^{\alpha})$ defectives, then building on Theorem 2.4, we can achieve a rate of

$$\frac{1-\xi}{e\ln 2}\min\left\{1,\frac{1-\alpha}{\alpha}\right\} \tag{3.13}$$

using the DD algorithm and Bernoulli matrix designs. Similarly, building on Theorem 2.2, we know that no algorithm can achieve a rate greater than

$$(1-\xi) \max_{\nu>0} \min\left\{h(e^{-\nu}), \frac{\nu}{e^{\nu}\ln 2}\frac{1-\alpha}{\alpha}\right\}.$$
 (3.14)

for Bernoulli designs.

We also briefly mention that since the addition noise channel (Example 3.2) satisfies the property that a negative outcome is definitive proof of no defectives being present, we can easily extend the analysis of the COMP algorithm to deduce a counterpart to Theorem 2.3 (see [139, Lemma 1] for details). Specifically, since a proportion φ of the negative tests are flipped at random, we can achieve a rate of

$$\frac{1-\varphi}{e\ln 2}(1-\alpha) \tag{3.15}$$

using the COMP algorithm (see [139, eq. (149)]).

In the remainder of the chapter, we describe a variety of algorithms that can be used to solve noisy group testing problems in the presence of both false positives and false negatives (e.g., for the binary symmetric noise model). Most of these are in fact extensions of the noiseless algorithms presented in Chapter 2.

3.2 Noisy linear programming relaxations

Recall the linear programming relaxation for the noiseless setting in Section 2.6. A similar idea can in fact be used in the noisy setting by introducing *slack variables*, which leads to a formulation allowing 'flipped' test outcomes but paying a penalty in the objective function for doing so. Using this idea, the following formulation was proposed in [115]:

minimize_z
$$\sum_{i=1}^{n} z_i + \zeta \sum_{t=1}^{T} \xi_j$$
subject to
$$u_i \ge 0$$
$$\xi_t \ge 0$$
$$\xi_t \le 1 \qquad \text{when } y_t = 1$$
$$\sum_{i=1}^{n} x_{ti} z_i = \xi_t \qquad \text{when } y_t = 0$$
$$\sum_{i=1}^{n} x_{ti} z_i + \xi_t \ge 1 \quad \text{when } y_t = 1.$$

As in the noiseless setting, \mathbf{z} represents an estimate of the defectivity indicator vector \mathbf{u} (see Definition 1.2). The parameter ζ controls the trade-off between declaring a small number of items to be defective (i.e., sparsity) and the degree to which the test outcomes are in agreement with the decoded z_i (i.e., most slack variables being zero).

The above formulation treats 'false positives' and 'false negatives' in the test outcomes equally, and is thus particularly suited to symmetric noise models such as Example 3.1. However, it can easily be modified to weigh the two differently; in the extreme case, if it is known that a test with no defectives *definitely* results in a negative outcome (e.g., dilution noise of Example 3.3, or Z channel noise of Example 3.4), then we could replace all of the slack variables corresponding to negative tests by zero. An analogous statement holds true when a test with at least one defective *definitely* results in a positive outcome (e.g., addition noise of Example 3.2).

While no theoretical results are known for the above noisy LP relaxation, this method has been seen to provide state-of-the-art performance in numerical experiments [115]. See Section 3.8 for an illustration.

A related noisy LP relaxation using *negative tests only* was proved to achieve positive rates in [26]. However, there are two notable limitations. First, from a theoretical view, the constants were not optimized in the proofs, and so the rates are far from optimal. Second, from a practical view, ignoring the tests with positive outcomes can significantly worsen the performance.

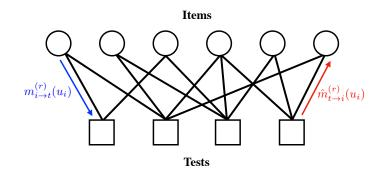


Figure 3.1: Example bipartite graph used in belief propagation decoding. Edges represent the inclusion of items in tests, and messages are passed in both directions.

3.3 Belief propagation

A decoding algorithm based on belief propagation was described in [141, Section III]. Although there was no attempt to calculate performance bounds or rates, there was some numerical evidence presented to show that this approach can work very well (see also Section 3.8). The apparent success of belief propagation may not be a surprise, since it has been successfully applied to the decoding of LDPC codes over noisy channels, a problem that shares characteristics with group testing.

Recall from Definition 1.2 that we write $u_i = \mathbf{1}\{i \in \mathcal{K}\}$ to indicate whether or not item *i* is defective. The idea is to estimate the defective set by working with the marginals of the posterior distribution, and for each *i*, to estimate u_i as

$$\widehat{u_i} := \operatorname*{arg\,max}_{u_i \in \{0,1\}} \mathbb{P}(u_i \mid \mathbf{y}), \tag{3.16}$$

where **y** represents the outcome of all the tests. Clearly, we would prefer to optimize this posterior probability as a function of all the $(u_i)_{i \in \{1,...,n\}}$, but this would be computationally infeasible due to the size of the search space.

While exactly computing the probability $\mathbb{P}(u_i \mid \mathbf{y})$ appearing in (3.16) is also difficult, we can approximately compute it using loopy belief propagation. To understand this, we set up a bipartite graph with n nodes on one side corresponding to items, and T nodes on the other side corresponding to tests. Each test is connected to all of the nodes corresponding to items included in the tests. See Figure 3.1 for a simple example.

Since k out of n items are defective, a natural prior is given by

$$\mathbb{P}(U_i = 1) = \frac{k}{n} =: \lambda, \qquad (3.17)$$

and for analytical tractability, an independent prior $\mathbb{P}(\mathbf{u}) = \prod_{i=1}^{n} \mathbb{P}(u_i)$ is adopted. Even for a combinatorial prior where \mathcal{K} is uniform over $\binom{n}{k}$ possible defective sets, (3.17) yields a good approximation for large k due to concentration of measure. In either case, as described, this method requires at least approximate knowledge of k. In accordance with general-purpose techniques for loopy belief propagation (e.g., see [110, Ch. 26]), messages are iteratively passed from items to tests and tests to items. Letting $\mathcal{N}(i)$ and $\mathcal{N}(t)$ denote the neighbours of an item node and test node respectively, the item-to-test and test-to-item message are given as follows:

$$m_{i \to t}^{(r)}(u_i) \propto \left(\lambda \mathbf{1}\{u_i = 1\} + (1 - \lambda)\mathbf{1}\{u_i = 0\}\right) \prod_{t' \in \mathcal{N}(i) \setminus \{t\}} \widehat{m}_{t' \to i}^{(r)}(u_i) \quad (3.18)$$

$$\widehat{m}_{t \to i}^{(r)}(u_i) \propto \sum_{\{u_{i'}\}_{i' \in \mathcal{N}(t) \setminus \{i\}}} \mathbb{P}(y_t \mid u_{[t]}) \prod_{i' \in \mathcal{N}(t) \setminus \{i\}} m_{i' \to t}^{(r)}(u_i),$$
(3.19)

where r indexes the round of message passing, \propto denotes equality up to a normalizing constant, and $u_{[t]}$ denotes the sub-vector of **u** corresponding to the items in test t, which are the only ones that impact y_t . These messages amount to updating beliefs of the test outcomes y_t in terms of u_i , and beliefs of u_i in terms of the test outcomes y_t . By iterating these steps, we hope to converge to a sufficiently good approximation of the posterior.

The sum over $\{u_{i'}\}_{i' \in N(t) \setminus \{i\}}$ in (3.19) grows exponentially in the number of items in the test, so these messages are still expensive to compute if the computation is done naively. Fortunately, at least for certain noise models, it is possible to rewrite the messages in a form that permits efficient computation. In [141], this was shown for the following model that combines the addition and dilution models of Examples 3.2 and 3.3:

$$p(\mathbf{1} \mid m, \ell) = 1 - (1 - \varphi)\vartheta^{\ell}, \quad p(\mathbf{0} \mid m, \ell) = (1 - \varphi)\vartheta^{\ell}, \quad \text{for all } \ell \ge 0.$$
(3.20)

Observe that setting $\varphi = 0$ recovers the dilution model, whereas setting $\vartheta = 0$ recovers the addition model.

For this model, it is more convenient to work with log-ratios of the messages, defined as

$$L_{i \to t}^{(r)} = \ln \frac{m_{i \to t}^{(r)}(1)}{m_{i \to t}^{(r)}(0)} \quad \text{and} \quad \widehat{L}_{t \to i}^{(r)} = \ln \frac{\widehat{m}_{t \to i}^{(r)}(1)}{\widehat{m}_{t \to i}^{(r)}(0)}.$$
 (3.21)

The natural prior $\mathbb{P}(u_i = 1) = \lambda$ mentioned above means that $L_{i \to t}^{(r)}$ should be initialized as $L_{i \to t}^{(0)} = \ln\left(\frac{\lambda}{1-\lambda}\right)$. Then the item-to-test updates in subsequent rounds easily follow from (3.18):

$$L_{i \to t}^{(r+1)} = \ln\left(\frac{\lambda}{1-\lambda}\right) + \sum_{b \in \mathcal{N}(i) \setminus t} \widehat{L}_{b \to i}^{(r)}.$$
(3.22)

The test-to-item messages require a bit more effort to derive, but the analysis is entirely elementary. If the test t is positive $(y_t = 1)$, we obtain

$$\widehat{L}_{t \to i}^{(r)} = \ln \left(\vartheta + \frac{1 - \vartheta}{1 - (1 - \varphi) \prod_{j \in \mathcal{N}(t) \setminus \{i\}} \left(\vartheta + \frac{1 - \vartheta}{1 + \exp(L_{j \to t}^{(r)})} \right)} \right),$$

and if the test t is negative $(y_t = 0)$, we simply have $\widehat{L}_{i \to i}^{(r)} = \ln \vartheta$ [141].

We are not aware of any works simplifying the messages (or their log-ratios) for general noise models. Since the symmetric noise model of Example 3.1 (with parameter ρ) is particularly widely-adopted, we also state such a simplification here without proof. If $y_t = 1$, then

$$\hat{m}_{t \to i}^{(r+1)}(u_i) \propto \begin{cases} \rho \prod_{i' \in N(t) \setminus \{i\}} \left(m_{i' \to t}^{(r)}(0) + m_{i' \to t}^{(r)}(1) \right) & u_i = 1 \\ \rho \prod_{i' \in N(t) \setminus \{i\}} \left(m_{i' \to t}^{(r)}(0) + m_{i' \to t}^{(r)}(1) \right) & \\ + (1 - 2\rho) \prod_{i' \in N(t) \setminus \{i\}} m_{i' \to t}^{(r)}(0) & u_i = 0, \end{cases}$$

while if $y_t = 0$, then

$$\hat{m}_{t \to i}^{(r+1)}(u_i) \propto \begin{cases} (1-\rho) \prod_{i' \in N(t) \setminus \{i\}} \left(m_{i' \to t}^{(r)}(0) + m_{i' \to t}^{(r)}(1) \right) & u_i = 1 \\ (1-\rho) \prod_{i' \in N(t) \setminus \{i\}} \left(m_{i' \to t}^{(r)}(0) + m_{i' \to t}^{(r)}(1) \right) & \\ - (1-2\rho) \prod_{i' \in N(t) \setminus \{i\}} m_{i' \to t}^{(r)}(0) & u_i = 0. \end{cases}$$

Here we found it more convenient to work directly with the messages rather than their log-ratios; the two are equivalent in the sense that any one of the two can be computed from the other.

In the case that k is known exactly, instead of declaring \hat{u}_i to be zero or one according to (3.16), one can sort the estimates of $\mathbb{P}(u_i = 1 \mid \mathbf{y})$ in decreasing order and declare the resulting top k items to be the defective set. Moreover, while (3.16) amounts to declaring an item defective if the estimate of $\mathbb{P}(u_i = 1 \mid \mathbf{y})$ exceeds $\frac{1}{2}$, one could threshold at values other than $\frac{1}{2}$. This would be of interest, for example, in scenarios where false positives and false negatives are not considered equally bad.

3.4 Noisy COMP

In the noiseless case, we discussed the analysis of [27, 26] for the simple COMP algorithm. In the same works, the authors also introduced a noisy version of COMP, which we refer to as NCOMP. The authors focused on the symmetric noise model (Example 3.1) with parameter $\rho \in (0, \frac{1}{2})$, but the algorithm could also potentially be applied to other noise models.

The idea of NCOMP is that for any item $i \in \{1, \ldots, n\}$, if the item is defective, then among the tests where *i* is included, we should expect roughly a fraction $1 - \rho$ of the outcomes to be positive. In contrast, if the item is nondefective, we should expect a smaller fraction of the outcomes to be positive. Thus, the algorithm declares item *i* to be defective or nondefective according to the following rule:

Declare *i* defective
$$\iff \frac{\sum_{t=1}^{T} \mathbf{1}\{X_{ti} = 1 \cap y_t = 1\}}{\sum_{t=1}^{T} \mathbf{1}\{X_{ti} = 1\}} \ge 1 - \rho(1 + \Delta) \quad (3.23)$$

for some parameter $\Delta > 0$. Note that this rule requires knowledge of the noise level ρ .

It was shown in [27, 26] that with a suitable choice of Δ , NCOMP achieves a positive rate for all $\alpha \in (0, 1)$, albeit generally far from the information-theoretic limits of Section 4.4. The relevant rates will be compared visually in Section 3.7.

3.5 Separate decoding of items

The NCOMP algorithm described above decodes each item individually, i.e., the decision on whether or not item i is defective is based only on the *i*-th column of X, along with y. This general principle of decoding items separately was in fact introduced in an early work of Malyutov and Mateev [119], and shown to come with strong theoretical guarantees in the case that k = O(1). It was originally referred to as *separate testing of inputs*, but we adopt the terminology *separate decoding of items* to avoid confusion with the idea of tests that contain only a single item.

Again, recall that $u_i = \mathbf{1}\{i \in \mathcal{K}\}$ indicates whether or not item *i* is defective. The decoding rule for item *i* proposed in [119] is as follows:

Declare *i* defective
$$\iff \sum_{t=1}^{T} \log_2 \frac{P_{Y|X_i,U_i}(y_t|x_{ti},1)}{P_Y(y_t)} \ge \gamma$$
 (3.24)

where $\gamma > 0$ is a threshold. This can be interpreted as the Neyman-Pearson test for binary hypothesis testing with hypotheses $H_0: u_i = 0$ and $H_1: u_i = 1$.

The results of [119] indicate the following somewhat surprising fact: When k = O(1) and $n \to \infty$, the rate achieved by separate decoding of items for the noiseless model or symmetric noise model is within a ln 2 factor of the optimal joint decoder. For instance, in the noiseless setting, a rate of $\ln 2 \approx 0.7$ bits/test is attained, thus being quite close to the optimal rate of one.

More generally, under Bernoulli testing, a sufficient condition on the number of tests for vanishing error probability is [119]

$$T \ge \frac{\log_2 p}{I_1} (1 + o(1)),$$

where the single-item mutual information I_1 is defined as follows, with implicit conditioning on item 1 being defective, and X_1 denoting whether it was included in a given test that produced the outcome Y:

$$I_1 = I(X_1; Y). (3.25)$$

In a follow-up work [120], similar results were shown when the rule (3.24) is replaced by a *universal* rule (i.e., not depending on the noise distribution) based on empirical mutual information.

In this monograph, we are primarily interested in the sparse regime $k = \Theta(n^{\alpha})$, as opposed to the very sparse regime k = O(1). Separate decoding of items was studied under the former setting in [136], with the main results for specific models including the following.

Theorem 3.3. Consider the separate decoding of items technique under *i.i.d.* Bernoulli testing with parameter $p = \frac{\ln 2}{k}$. Then we have the following: • Under the noiseless model, there exists a constant $c(\delta') > 0$ such that the rate

$$R^{\rm SD} = \max_{\delta'>0} \min\left\{ (\ln 2)(1-\alpha)(1-\delta'), c(\delta')\frac{1-\alpha}{\alpha} \right\}$$
(3.26)

is achievable. In particular, as $\alpha \to 0$, the rate approaches $\ln 2$ bits/test.

• Under the symmetric noise mode with parameter $\rho \in (0, \frac{1}{2})$, there exists a constant $c_{\rho}(\delta') > 0$ such that the rate

$$R_{\rho}^{\rm SD} = \max_{\delta'>0} \min\left\{ (\ln 2)(1 - H_2(\rho))(1 - \alpha)(1 - \delta'), c_{\rho}(\delta')\frac{1 - \alpha}{\alpha} \right\} \quad (3.27)$$

is achievable. In particular, as $\alpha \to 0$, the rate approaches $(\ln 2)(1 - H_2(\rho))$.

Explicit expressions for $c(\delta)$ and $c_{\rho}(\delta)$ can be found in [136], but they are omitted here since they are somewhat complicated and do not provide significant insight. For both the noiseless and symmetric noise models, in the limit as $\alpha \to 0$, the rate comes within a ln 2 factor of the channel capacity, which cannot be exceeded by any group testing algorithm (see Theorem 3.1).

The notion of separate vs. joint decoding was also studied in the context of fingerprinting [125]. In a recent work, the fingerprinting problem was explicitly connected to group testing [103], and characterizations of the mutual information I_1 in (3.25) were given for several noise models of interest. We note that while these works refer to I_1 is a 'separate capacity', the proof given in [125] only proves the achievability part, and does not claim a converse.

Overview of proof of Theorem 3.3 As stated following (3.24), the decoder for a given item simply performs a binary hypothesis test to determine whether the item is defective. As a result, analysing the error probability amounts to characterizing the probabilities of false positives and false negatives.

We first consider false positives. Letting *i* represent a nondefective item, and letting $\mathbf{X}_i = [X_{1i}, \ldots, X_{Ti}]^T$ be the corresponding sub-column of X, the probability of being declared defective is

$$P_{\rm fp} = \sum_{\mathbf{x}_i, \mathbf{y}} \mathbb{P}(\mathbf{x}_i) \mathbb{P}(\mathbf{y}) \mathbf{1} \left\{ \sum_{t=1}^T \log_2 \frac{P_{Y|X_i, U_i}(y_i \mid x_{ti}, 1)}{P_Y(y_t)} \ge \gamma \right\}$$
(3.28)

$$\leq \sum_{\mathbf{x}_i, \mathbf{y}} \mathbb{P}(\mathbf{x}_i) \bigg(\prod_{t=1}^T P_{Y|X_i, U_i}(y_i \mid x_{ti}, 1) \bigg) 2^{-\gamma}$$
(3.29)

$$=2^{-\gamma},\tag{3.30}$$

where the first line uses the fact that \mathbf{x}_i and \mathbf{y} are independent for nondefective items, and the second line follows by writing the sum of logarithms as the logarithm of a product and noting that $\mathbb{P}(\mathbf{y}) = \prod_{t=1}^{T} P_Y(y_t)$. Since there are n-k nondefectives, we can use the union bound to conclude that for any $\delta > 0$, the choice

$$\gamma = \log_2 \frac{n-k}{\delta}$$

52

3.6. NOISY (NEAR-)DEFINITE DEFECTIVES

suffices to ensure that the probability of any false positives is at most δ .

With this choice of γ , the probability of any given defective item *i* being declared as nondefective is given by

$$P_{\rm fn} = \mathbb{P}\bigg(\sum_{t=1}^{T} \log_2 \frac{P_{Y|X_i, U_i}(Y_t|X_{ti}, 1)}{P_Y(Y_t)} \le \log_2 \frac{n-k}{\delta}\bigg).$$
(3.31)

Observe that the mean of the left-hand side inside the probability is exactly TI_1 . Moreover, the probability itself is simply the lower tail probability of an i.i.d. sum, and hence, we should expect some degree of concentration around the mean. To see this more concretely, we note that as long as

$$T \ge \frac{\log_2 \frac{n-k}{\delta}}{I_1(1-\delta')} \tag{3.32}$$

for some $\delta' \in (0, 1)$, we have

$$P_{\rm fn} \le \mathbb{P}\bigg(\sum_{t=1}^{T} \log_2 \frac{P_{Y|X_i, U_i}(Y_t \mid X_{ti}, 1)}{P_Y(Y_t)} \le TI_1(1 - \delta')\bigg), \tag{3.33}$$

which is the probability of an i.i.d. sum being a factor $1 - \delta'$ below its mean.

In the very sparse regime k = O(1), establishing the required concentration is in fact straightforward – it suffices to apply Chebyshev's inequality to conclude that $P_{\text{fn}} \to 0$ for arbitrarily small δ' . We can then apply a union bound over the k defective items to deduce that the probability of any false negatives vanishes, and we readily deduce (3.5).

The sparse regime $k = \Theta(n^{\alpha})$ is more challenging, and the choice of concentration inequality can differ depending on the specific noise model. We omit the details, and merely state that in Theorem 3.3, the second result makes use of a general bound based on Bernstein's inequality, whereas the first result uses a sharper bound specifically tailored to the noiseless model. See [136] for details.

3.6 Noisy (near-)definite defectives

We saw in Chapter 2 that the Definite Defectives (DD) algorithm (Algorithm 2.3) achieves the best provable rates for practical algorithms in the noiseless setting. As a result, there is substantial motivation for analogous algorithms in noisy settings. Here we present such an algorithm, developed by Scarlett and Johnson [139], which is suitable for general noise models satisfying the noisy defective channel property (Definition 3.3), and is again practical in the sense of Section 2.1.

Under Bernoulli testing with parameter $\nu > 0$, the algorithm accepts two parameters (γ_1, γ_2) and proceeds as follows:

1. For each $i \in \{1, ..., n\}$, let $T_{\text{neg}}(i)$ be the number of negative tests in which item *i* is included. In the first step, we construct the following set of items that are believed to be nondefective:

$$\widehat{\text{ND}} = \left\{ i \, : \, T_{\text{neg}}(i) > \frac{\gamma_1 T \nu}{k} \right\} \tag{3.34}$$

for some threshold γ_1 . The remaining items, $\widehat{PD} = [n] \setminus \widehat{ND}$, are believed to be 'possibly defective'.

2. For each $j \in \widehat{\text{PD}}$, let $\widetilde{T}_{\text{pos}}(j)$ be the number of positive tests that include item j and no other item from $\widehat{\text{PD}}$. In the second step, we estimate the defective set as follows:

$$\hat{\mathcal{K}} = \left\{ i \in \widehat{\text{PD}} : \widetilde{T}_{\text{pos}}(i) > \frac{\gamma_2 T \nu e^{-\nu}}{k} \right\}$$
(3.35)

for some threshold γ_2 .

In the noiseless case, setting $\gamma_1 = \gamma_2 = 0$ recovers the standard DD algorithm, Algorithm 2.3. For the addition noise model (Example 3.2), since negative test outcomes are perfectly reliable, one can set $\gamma_1 = 0$. Similarly, for the Z channel noise model Example 3.4, since positive test outcomes are perfectly reliable, one can set $\gamma_2 = 0$. In fact, one of the main goals of [139] was to show that these two noise models can behave quite differently in group testing despite corresponding to channels with the same Shannon capacity.

Using concentration of measure results, it is possible to give exponential tail bounds for error events corresponding to particular values of γ_1 and γ_2 . By balancing these tail bounds, in certain cases [139] explicitly give optimal values of these parameters, and deduce the associated achievable rates.

The strongest results among those in [139] are for the addition noise model (Example 3.4), in which the achievability curve matches an algorithm-independent converse for Bernoulli testing for a wide range of $\alpha \in (0, 1)$. Various rates are also provided for the reverse Z channel and symmetric noise models; see the following section for example plots for the latter case. For all of these models, the rate converges to the noiseless DD rate (Section 2.4) in the low noise limit. We omit a formal statement of these rates, as they are somewhat notationally heavy compared to the other algorithms presented in this chapter.

3.7 Rate comparisons

In this section, we compare the achievable rates of the algorithms considered throughout this chapter. We focus here on the symmetric noise model (Definition 3.1), since it has received the most attention in the context of proving achievable rates of algorithms.

In Figure 3.2, we plot the achievable rates of NCOMP, separate decoding of items, and noisy DD with noise levels $\rho = 10^{-4}$ and $\rho = 0.11$. We also plot information-theoretic achievability and converse bounds to be presented in Chapter 4, with the achievability part corresponding to a computationally intractable decoding rule.

We observe that at least in this example, the rates for separate decoding of items and noisy DD are uniformly stronger than the rate proved for NCOMP. In the low noise case, noisy DD provides the best rate among the practical algorithms for most values of α , but separate decoding of items provides a better rate for very small α . At the higher noise level, separate decoding of items provides a better rate over a wider range of α , but noisy DD still dominates for most values of α .

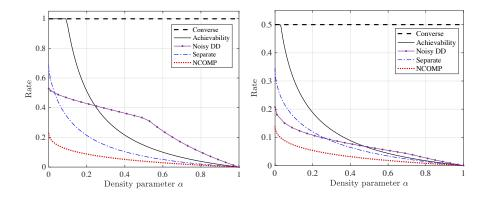


Figure 3.2: Achievable rates for the symmetric noise model with noise levels $\rho = 10^{-4}$ (Left) and $\rho = 0.11$ (Right). The converse and achievability curves correspond to information-theoretic limits given in Chapter 4.

Overall, the rates for the noisy setting remain somewhat less well-understand than the noiseless setting (see Figure 2.1), and closing the remaining gaps remains an interesting direction for further research.

3.8 Numerical simulations

We conclude this chapter by briefly examining the empirical performance of several noisy group testing algorithms; this is far from being an extensive treatment, and is only meant to give an initial indication of their performance.

In Figure 3.3, we plot experimental simulation results under the symmetric noise model with parameter $\rho = 0.05$, and with n = 500 items and k = 10 defectives. We use i.i.d. Bernoulli testing with parameter $\nu = \ln 2$, along with the following decoding rules:

- Noisy LP as described in Section 3.2, with parameter $\zeta = 0.5$ and each u_i rounded to the nearest integer in $\{0, 1\}$;
- Belief propagation (BP) as described in Section 3.3, with 10 message passing iterations;
- NCOMP as described in Section 3.4, with $\Delta = \frac{0.1(1-2\rho)}{\rho}$ based on the theoretical choice in [27] along with some manual tuning of the constant factor;
- Separate decoding of items as described in Section 3.5, with $\gamma = (1 \delta)I(X_1; Y)$ in accordance with the theoretical analysis, and δ chosen based on manual tuning to be $\frac{1}{3}$;
- Noisy DD as described in Section 3.6, with parameters $\gamma_1 = \gamma_2 = 0.175$ based on manual tuning.

We observe that BP performs best, followed closely by LP. There is then a larger gap to NDD and separate decoding, and finally NCOMP requires the most tests.

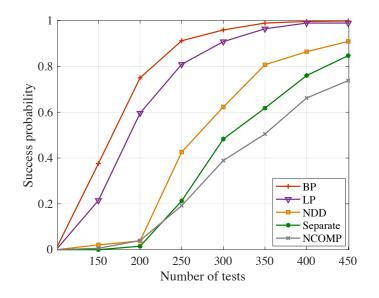


Figure 3.3: Experimental simulations for the symmetric noise model under Bernoulli testing with parameter $\nu = \ln 2$, with n = 500 items, k = 10 defectives, and noise parameter $\rho = 0.05$.

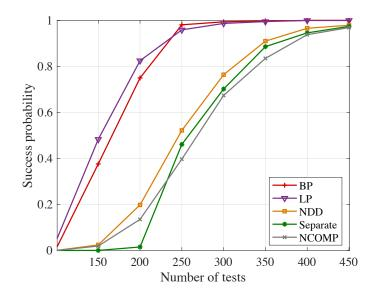


Figure 3.4: Performance of oracle versions of the respective algorithms under the same setup as that of Figure 3.3.

In Figure 3.4, we repeat the experiment with "oracle" versions of the algorithms for the case that the number of defectives k is known:

- Noisy LP includes the additional constraint that the estimates of u_i sum to k;
- Instead of thresholding, BP chooses the k items with the highest estimated probabilities of being defective.
- NCOMP takes the k items for which the proportions of positive tests (relative to those the item is included in) are highest;
- Separate decoding of items chooses the k items with the highest sum of log-probability ratios (see (3.24));
- NCOMP estimates the "possible defectives" to be the set of 1.5k items in the lowest number of negative tests, and then estimates the defective set to be the set of k items with the highest number of positive tests in which it is the unique possible defective.

We observe that knowledge of k brings the performance of NCOMP, separate decoding, and NDD closer together, but generally maintains their relative order. On the other hand, the performance of LP improves more than that of BP, making it become the best performing algorithm for most values of T.

Our numerical results indicate somewhat of a gap between the current theory and practice, with the best-performing methods BP and LP also being the least well-understood from a theoretical point of view. Closing this gap remains an interesting direction for further research.

Chapter 4

Information-Theoretic Limits

In this chapter, we present information-theoretic achievability and converse bounds characterizing the fundamental limits of group testing regardless of the computational complexity. We have already seen a few converse results in the previous chapters, including the counting bound Theorem 1.1 in the noiseless setting, and the capacity-based bounds for noisy settings in Theorem 3.1.

The main results presented in this chapter are as follows:

- An achievability bound for the noiseless setting under Bernoulli testing, which matches or outperforms all the algorithms considered in Chapter 2 (see the discussion in Section 4.1 and the proof in Section 4.2);
- A matching converse bound for the noiseless setting establishing the exact maximum achievable rate of nonadaptive testing with a Bernoulli design (see Section 4.3);
- Analogous achievability and converse bounds for noisy settings, with applications to specific models (see Section 4.4).

4.1 Overview of the standard noiseless model

The first main result of this chapter is an achievable rate for noiseless nonadaptive group testing, due to Scarlett and Cevher [135, 137].

Theorem 4.1. Consider noiseless nonadaptive group testing, under the exact recovery criterion in the small error setting, and $k = \Theta(n^{\alpha})$ defectives with $\alpha \in [0, 1)$. Then the rate

$$\overline{R}_{\text{Bern}} = \max_{\nu > 0} \min\left\{ h(e^{-\nu}), \frac{\nu e^{-\nu}}{\ln 2} \frac{1-\alpha}{\alpha} \right\}$$
(4.1)

is achievable, and can be achieved by a Bernoulli test design.

The result is proved in Section 4.2 using information-theoretic methods akin to those used in studies of channel coding.

It is worth further considering what (4.1) shows. Equation (4.1) is graphed in Figure 1.4. It will become apparent in the forthcoming proof of Theorem 4.1 that the parameter ν enters through the choice of the Bernoulli parameter to be $p = \nu/k$. It is easy to see that the first minimand of (4.1) is maximized at $\nu = \ln 2$, and is the value of p that corresponds to (asymptotically) 50 : 50 positive and negative tests. By differentiation, we see that the second minimand of (4.1) is maximized at $\nu = 1$, which corresponds to p = 1/k, and is the value of p that corresponds to an average of one defective per test. Using these findings, we can check that the following simplification of (4.1) holds:

$$\overline{R}_{\text{Bern}} = \begin{cases} 1 & \text{for } \alpha \le 1/3 \\ \text{as in } (4.1) & \text{for } 1/3 < \alpha < 0.359 \\ \frac{1}{e \ln 2} \frac{1-\alpha}{\alpha} & \text{for } \alpha \ge 0.359. \end{cases}$$

Thus, we see that for $\alpha \leq 1/3$ nonadaptive group testing achieves the rate 1 of the counting bound (see Section 1.4) and has the same rate as adaptive testing. On the other hand, for $\alpha > 1/3$, this rate is strictly below the counting bound and the capacity of adaptive testing. In fact, Theorem 4.1 is the best possible rate using Bernoulli tests (see Section 4.3), meaning Bernoulli nonadaptive testing is provably worse than adaptive testing in this regime.

Before continuing, we briefly review work on achievable rates for noiseless nonadaptive group testing that preceded Theorem 4.1 (although these papers did not necessarily phrase their results this way). Unless stated otherwise, the results are based on Bernoulli test designs.

Freidlina [69] and Malyutov [118] showed that rate 1 is achievable in the very sparse regime where k is constant as $n \to \infty$. Malyutov used an information-theoretic approach based on a multiple access channel model with one input for each defective item. Sebő [140] also attained a rate of 1 for constant k using a more direct probabilistic method.

Aldridge, Baldassini, and Gunderson [10] generalized Sebő's approach to all $\alpha \in [0, 1)$, showing a nonzero rate for all α that meets the Freidlina–Malyutov–Sebő rate of 1 at $\alpha = 0$, but that is suboptimal compared to (4.1) for $\alpha \in (0, 1)$.

Atia and Saligrama [14] reignited interest in using information-theoretic methods to study group testing. They used a model of channel coding with correlated codewords, where each potential defective set is a message (recall the channel coding interpretation of group testing shown in Figure 1.1). Atia and Saligrama showed that, in the limiting regime where $k \to \infty$ after $n \to \infty$, one can succeed with $T = O(k \log n)$ tests, although they did not specify the implicit constant. Effectively, in our notation, this shows a nonzero rate for $\alpha = 0$, but does not prove the Freidlina–Malyutov–Sebő rate of 1. They also showed that $T = O(k \log n \log^2 k)$ suffices for any k = o(n), though this falls short of proving a nonzero rate for $\alpha \in (0, 1)$. They also gave order-wise results for some noisy models. A similar approach to Atia and Saligrama is taken by Scarlett and Cevher [135] and here, but with tighter analysis and careful calculation of constants giving the better rates of Theorem 4.1.

In Chapter 2 of this monograph, we saw some rates that can be achieved with practical algorithms. Chan *et al.* [27, 26] were the first to show a nonzero rate for all $\alpha \in (0, 1)$, albeit one suboptimal compared to (4.1), by analysing the COMP algorithm (Theorem 2.3). They also showed nonzero rates for some non-Bernoulli designs. The DD algorithm of Aldridge, Baldassini, and Johnson [11] also achieves nonzero rates for all $\alpha \in (0, 1)$, which with a Bernoulli design meet (4.1) for $\alpha > 1/2$ (Theorem 2.4). We direct the reader back to Chapter 2 for detailed discussions of these results and other algorithms.

Clearly (4.1) is in fact the capacity of nonadaptive group testing for $\alpha \leq 1/3$, since it meets the counting bound C = 1. However, as we saw in Section 2.7, the rate can be improved for some $\alpha > 1/3$ by using the near-constant column weight design. Mézard, Tarzia and Toninelli [123] used heuristics from statistical physics to suggest that a constant column weight design (and also a design with constant column weights and row weights) may achieve the rate

$$\max\left\{1, \ln 2 \frac{1-\alpha}{\alpha}\right\} = \begin{cases} 1 & \text{for } \alpha \le 0.409, \\ 0.693 \frac{1-\alpha}{\alpha} & \text{for } \alpha > 0.409. \end{cases}$$
(4.2)

It remains an open problem to rigorously prove this. Note that (4.2) is equal to the rigorously proven upper bound for the rate of SSS algorithm with a near-constant column weight design (Theorem 2.9). If the rate (4.2) is indeed achievable, this would improve on (4.1) for all $\alpha > 1/3$ (see Figure 1.4). For $\alpha \ge 1/2$, this would be equal to the rate rigorously proven to achievable by the DD algorithm (Theorem 2.8).

4.2 **Proof of achievable rate**

4.2.1 Discussion of proof techniques

Our proof follows Scarlett and Cevher [135], who proved Theorem 4.1 as a special case of a more general framework for noiseless and noisy group testing. The analysis is based on *thresholding techniques* that are rooted in early information-theoretic works, such as [64, 144], as well as recent developments in *information-spectrum methods* [82]. In fact, we also saw a simple version of this approach when studying separate decoding of items in Section 3.5.

To describe these methods in more detail, we momentarily depart from the group testing problem and consider a simple channel coding scenario where M codewords are drawn from some distribution $P_{\mathbf{X}}$, and one of them is transmitted over a channel $P_{\mathbf{Y}|\mathbf{X}}$ to produce an output sequence \mathbf{y} . The optimal (yet generally computationally intractable) decoding rule chooses the codeword \mathbf{x} maximizing the likelihood $P_{\mathbf{Y}|\mathbf{X}}(\mathbf{y}|\mathbf{x})$, and the resulting error probability is upper bounded by the probability that the true codeword is the only one such that $\log_2 \frac{P_{\mathbf{Y}|\mathbf{X}}(\mathbf{y}|\mathbf{x})}{P_{\mathbf{Y}|\mathbf{Y}}}$ exceeds a suitably-chosen threshold. Intuitively, we should expect $P_{\mathbf{Y}|\mathbf{X}}(\mathbf{y}|\mathbf{x})$ to be considerably larger than $P_{\mathbf{Y}}(\mathbf{y})$ when \mathbf{x} is the true transmitted codeword, whereas if \mathbf{x} is an incorrect codeword then this is unlikely to be the case.

More precisely, by a simple change of measure technique, the probability of $\log_2 \frac{P_{\mathbf{Y}|\mathbf{X}}(\mathbf{y}|\mathbf{x})}{P_{\mathbf{Y}}(\mathbf{y})}$ exceeding any threshold γ for a single non-transmitted codeword is at most $2^{-\gamma}$, and hence the union of these events across all M-1non-transmitted codewords has probability at most $(M-1)2^{-\gamma}$. Choosing γ slightly larger than $\log_2 M$ ensures that this probability is small, and hence the error probability is roughly the probability that the true codeword \mathbf{x} fails the threshold test, i.e., $\log_2 \frac{P_{\mathbf{Y}|\mathbf{X}}(\mathbf{y}|\mathbf{x})}{P_{\mathbf{Y}}(\mathbf{y})} < \gamma \approx \log_2 M$. Finally, for a memoryless channel taking the form $P_{\mathbf{Y}|\mathbf{X}}(\mathbf{y}|\mathbf{x}) = \prod_{i=1}^{n} P_{Y|X}(y_i|x_i)$, and an i.i.d. codeword distribution of the form $P_{\mathbf{X}}(\mathbf{x}) = \prod_{i=1}^{n} P_X(x_i)$, the quantity $\log_2 \frac{P_{\mathbf{Y}|\mathbf{X}}(\mathbf{y}|\mathbf{x})}{P_{\mathbf{Y}}(\mathbf{y})}$ concentrates about its mean nI(X;Y). As a result, we get vanishing error probability when the number of codewords satisfies $M \leq 2^{nI(X;Y)}$, and we can achieve any coding rate up to the mutual information I(X;Y).

For group testing, we follow the same general idea, but with a notable change: the "codewords" (i.e., $T \times k$ sub-matrices $X_{\mathcal{K}}$ of the testing matrix for \mathcal{K} of cardinality k) are not independent. For example, the codewords corresponding to $\mathcal{K}_1 = \{1, 2, 3\}$ and $\{\mathcal{K}_2\} = \{1, 4, 7\}$ have a common first column. To handle this issue, we treat different incorrect codewords separately depending on their amount of overlap with the true codeword: If there is no overlap then the analysis is similar to that of channel coding above, while if there is overlap then we consider probabilities of the form $\log_2 \frac{P_1(\mathbf{y}|\cdot)}{P_2(\mathbf{y}|\cdot)}$, where P_1 conditions on the true codeword, and P_2 only conditions on the overlapping part.

We now proceed with the proof of Theorem 4.1. We first introduce some notation that will allow the initial steps to be re-used for the noisy setting, then formally specify the decoder used, provide the non-asymptotic bound that forms the starting point of the analysis, and finally, outline the subsequent asymptotic analysis that leads to the final result.

4.2.2 Information-theoretic notation

While our focus is primarily on the noiseless setting, the initial steps of the analysis are just as easily done simultaneously for general noise models. Specifically, we consider an arbitrary model studying the *only defects matter* property, given in Definition 3.2. Due to this property and the symmetry in the random construction of X, the analysis will not be impacted by the realization of \mathcal{K} , and we will therefore set $\mathcal{K} = \{1, \ldots, k\}$ without loss of generality.

We now introduce some notation. We again consider the Bernoulli design (Definition 2.2), in which each item is included in each test independently with probability p. For convenience, we write $p = \nu/k$ for some $\nu > 0$, and as usual the $T \times n$ test matrix is denoted by X.

The submatrix $X_{\mathcal{K}}$ denotes only the columns of the matrix X indexed by \mathcal{K} , and $\mathbf{X}_{\mathcal{K}}$ denotes a single row of $X_{\mathcal{K}}$. We write $\mathcal{L} = \mathcal{L}(\mathbf{X}_{\mathcal{K}})$ for the random number of defective items in the test indicated by \mathbf{X} .

The observation $Y \in \{0, 1\}$ is generated according to some general distribution $P_{Y|\mathbf{X}_{\mathcal{K}}}$ depending on $\mathbf{X}_{\mathcal{K}}$ only through \mathcal{L} :

$$(Y \mid \mathbf{X}, \mathcal{K}) \sim P_{Y \mid \mathbf{X}_{\mathcal{K}}} = P_{Y \mid \mathcal{L}}.$$
(4.3)

This is precisely the only defects matter property of Definition 3.2. The *T*-fold product of $P_{Y|\mathbf{X}_{\mathcal{K}}}$ gives the distribution of the overall test vector $\mathbf{Y} = (Y_1, \ldots, Y_T)$ given $\mathbf{X}_{\mathcal{K}}$, and is denoted by $P_{\mathbf{Y}|\mathbf{X}_{\mathcal{K}}}$.

As discussed above, we consider separate error events according to how much an incorrect defective set \mathcal{K}' overlaps with \mathcal{K} . To facilitate this, for a given partition (S_0, S_1) of \mathcal{K} , we write

$$P_{Y|\mathbf{X}_{S_0},\mathbf{X}_{S_1}}(y \mid \mathbf{x}_{S_0}, \mathbf{x}_{S_1}) = P_{Y|\mathbf{X}_{\mathcal{K}}}(y \mid \mathbf{x}_{\mathcal{K}}), \tag{4.4}$$

and use this to define the marginal distribution

$$P_{Y|\mathbf{X}_{S_1}}(y|\mathbf{x}_{S_1}) = \sum_{\mathbf{x}_{S_0}} P_{\mathbf{X}_{S_0}}(\mathbf{x}_{S_0}) P_{Y|\mathbf{X}_{S_0},\mathbf{X}_{S_1}}(y \mid \mathbf{x}_{S_0}, \mathbf{x}_{S_1}).$$
(4.5)

In the analysis, S_1 will represent the intersection $\mathcal{K} \cap \mathcal{K}'$ between the defective set \mathcal{K} and some incorrect set \mathcal{K}' , whereas S_0 will represent the items $\mathcal{K} \setminus \mathcal{K}'$ in one set but not the other.

Finally, in accordance with the techniques outlined in Section 4.2.1, we define the $information\ density$

$$i(\mathbf{x}_{S_0}; y \mid \mathbf{x}_{S_1}) = \log_2 \frac{P_{Y \mid \mathbf{X}_{S_0}, \mathbf{X}_{S_1}}(y \mid \mathbf{x}_{S_0}, \mathbf{x}_{S_1})}{P_{Y \mid \mathbf{X}_{S_1}}(y \mid \mathbf{x}_{S_1})},$$
(4.6)

and let $i^T(\mathsf{X}_{S_0}; \mathbf{Y} | \mathsf{X}_{S_1})$ be the *T*-letter extension obtained by summing (4.6) over the *T* tests. Since the tests are independent, writing the sum of logarithms as the logarithm of a product yields

$$i^{T}(\mathsf{X}_{S_{0}};\mathbf{Y} \mid \mathsf{X}_{S_{1}}) = \log_{2} \frac{P_{\mathbf{Y} \mid \mathsf{X}_{S_{0}},\mathsf{X}_{S_{1}}}(\mathbf{Y} \mid \mathsf{X}_{S_{0}},\mathsf{X}_{S_{1}})}{P_{\mathbf{Y} \mid \mathsf{X}_{S_{1}}}(\mathbf{Y} \mid \mathsf{X}_{S_{1}})}.$$
(4.7)

We also note that the expectation of (4.6) is equal to the conditional mutual information $I(\mathbf{X}_{S_0}; Y \mid \mathbf{X}_{S_1})$, and the expectation of $i^T(\mathsf{X}_{S_0}; \mathbf{Y} \mid \mathsf{X}_{S_1})$ is equal to $T \cdot I(\mathbf{X}_{S_0}; Y \mid \mathbf{X}_{S_1})$.

4.2.3 Choice of decoder

Inspired by classical information-theoretic works such as [64], we consider a decoder that searches for a defective set $\mathcal{K} \subseteq \{1, \ldots, n\}$ of cardinality k such that

$$i^{T}(\mathsf{X}_{S_{0}}; \mathbf{Y} \mid \mathsf{X}_{S_{1}}) > \gamma_{|S_{0}|} \quad \text{for all } (S_{0}, S_{1}) \text{ partitioning } \mathcal{K} \text{ with } S_{0} \neq \varnothing \quad (4.8)$$

for suitable constants $\gamma_1, \ldots, \gamma_K$ to be chosen later. If no such set exists, or if multiple sets exist, then an error is declared.

The rule (4.8) can be viewed as a weakened version of the maximum-likelihood (ML) rule, i.e., the decoder that chooses the set \mathcal{K} maximizing $P_{\mathbf{Y}|\mathbf{X}_{\mathcal{K}}}$. Specifically, if a unique set satisfies (4.8), it must be the ML choice, whereas sometimes the ML decoder might succeed where the above decoder fails (e.g., in cases where no \mathcal{K} passes the threshold tests).

Note that the above decoder is unlikely to be computationally feasible in practice even for moderate problem sizes. The focus in this section is on information-theoretic achievability regardless of such considerations. Moreover, while this rule requires knowledge of k, we argue in Section 4.3 that at least in the noiseless setting, the resulting rate can be achieved even without this knowledge.

4.2.4 Non-asymptotic bound

Observe that in order for an error to occur, it must be the case that either the true defective set $\mathcal{K} = \{1, \ldots, k\}$ fails one of the threshold tests in (4.8), or some

incorrect set \mathcal{K}' passes all of the threshold tests. As a result, the union bound gives

$$\mathbb{P}(\mathrm{err}) \leq \mathbb{P}\bigg(\bigcup_{(S_0, S_1)} \big\{ \imath^T (\mathsf{X}_{S_0}; \mathbf{Y} \mid \mathsf{X}_{S_1}) \leq \gamma_{|S_0|} \big\} \bigg) + \sum_{\mathcal{K}' \neq \mathcal{K}} \mathbb{P}\bigg(\imath^T (\mathsf{X}_{\mathcal{K}' \setminus \mathcal{K}}; \mathbf{Y} \mid \mathsf{X}_{\mathcal{K} \cap \mathcal{K}'}) > \gamma_{\mathcal{K}' \setminus \mathcal{K}} \bigg),$$

$$(4.9)$$

where in the first term the union is implicitly subject to the conditions in (4.8), and in the second term, we upper bound the probability of passing all threshold tests by the probability of passing a single one.

Using the form of i^T in (4.7), we can upper bound any given summand of (4.9) as follows with $S_0 = \mathcal{K}' \setminus \mathcal{K}$, $S_1 = \mathcal{K} \cap \mathcal{K}'$, and $\tau = |\mathcal{K}' \setminus \mathcal{K}|$:

$$\mathbb{P}\Big(\imath^{T}(\mathsf{X}_{\mathcal{K}'\setminus\mathcal{K}};\mathbf{Y}\mid\mathsf{X}_{\mathcal{K}\cap\mathcal{K}'})>\gamma_{\tau}\Big)$$
(4.10)

$$= \sum_{\mathsf{X}_{S_0},\mathsf{X}_{S_1},\mathbf{y}} \mathbb{P}(\mathsf{X}_{S_0},\mathsf{X}_{S_1}) P_{\mathbf{Y}|\mathsf{X}_{S_1}}(\mathbf{y} \mid \mathsf{X}_{S_1})$$

$$(4.11)$$

$$\times \mathbf{1} \left\{ \log_2 \frac{|\mathbf{Y}_{\mathbf{X}_{S_1}}(\mathbf{y} + \mathbf{X}_{S_1})|^2}{P_{\mathbf{Y}|\mathbf{X}_{S_1}}(\mathbf{y} + \mathbf{X}_{S_1})} > \gamma_{\tau} \right\}$$

$$\sum_{\mathbf{y} \in \mathbf{X}_{S_1}} \mathbb{P}_{\mathbf{Y}|\mathbf{y}} \times (\mathbf{y} + \mathbf{X}_{S_1} + \mathbf{X}_{S_1})^{2-\gamma_{\tau}} \qquad (4.12)$$

$$\leq \sum_{\mathsf{X}_{S_0},\mathsf{X}_{S_1},\mathbf{y}} \mathbb{P}(\mathsf{X}_{S_0},\mathsf{X}_{S_1}) P_{\mathbf{Y}|\mathsf{X}_{S_0},\mathsf{X}_{S_1}}(\mathbf{y} \mid \mathsf{X}_{S_0},\mathsf{X}_{S_1}) 2^{-\gamma_{\tau}}$$
(4.12)

$$=2^{-\gamma_{\tau}}.$$
(4.13)

Here, (4.11) follows since the observations depend on $X_{\mathcal{K}'}$ only through the columns $S_1 = \mathcal{K} \cap \mathcal{K}'$ overlapping with \mathcal{K} , (4.12) follows by upper bounding $P_{\mathbf{Y}|\mathbf{X}_{S_1}}(\mathbf{y} \mid \mathbf{X}_{S_1})$ according to the event in the indicator function and then upper bounding the indicator function by one, and (4.13) follows from the fact that we are summing a joint distribution over all of its values.

Combining (4.9) and (4.13), and also applying the union bound in the first term of the former, we obtain

$$\mathbb{P}(\mathrm{err}) \leq \sum_{(S_0, S_1)} \mathbb{P}\left(\imath^T(\mathsf{X}_{S_0}; \mathbf{Y} \mid \mathsf{X}_{S_1}) \leq \gamma_{|S_0|} \right) + \sum_{\mathcal{K}' \neq \mathcal{K}} 2^{-\gamma_{|\mathcal{K}' \setminus \mathcal{K}|}}.$$

where we have applied the definition $\tau = |\mathcal{K}' \setminus \mathcal{K}|$. By counting the number of $S_0 \subset \mathcal{K}$ of cardinality $\tau \in \{1, \ldots, k\}$, as well as the number of $\mathcal{K}' \neq \mathcal{K}$ such that $|\mathcal{K}' \setminus \mathcal{K}| = \tau \in \{1, \ldots, k\}$, we can simplify the above to

$$\mathbb{P}(\mathrm{err}) \leq \sum_{\tau=1}^{k} \binom{k}{\tau} \mathbb{P}\left(i^{T}(\mathsf{X}_{0,\tau}; \mathbf{Y} \mid \mathsf{X}_{1,\tau}) \leq \gamma_{\tau}\right) + \sum_{\tau=1}^{k} \binom{k}{\tau} \binom{n-k}{\tau} 2^{-\gamma_{\tau}}, \quad (4.14)$$

where $X_{0,\tau} = X_{S_0}$ and $X_{1,\tau} = X_{S_1}$ for an arbitrary partition (S_0, S_1) of $\{1, \ldots, k\}$ with $|S_0| = \tau$; note that by the i.i.d. test design and model assumption (4.3), the probability in (4.14) is the same for any such partition.

Finally, choosing

$$\gamma_{\tau} = \log_2 \frac{\delta}{k\binom{k}{\tau}\binom{n-k}{\tau}}$$

for some $\delta > 0$, we obtain the non-asymptotic bound

$$\mathbb{P}(\operatorname{err}) \leq \sum_{\tau=1}^{k} \binom{k}{\tau} \mathbb{P}\left(i^{T}(\mathsf{X}_{0,\tau}; \mathbf{Y} \mid \mathsf{X}_{1,\tau}) \leq \log_{2} \frac{\delta}{k\binom{k}{\tau}\binom{n-k}{\tau}}\right) + \delta.$$
(4.15)

4.2.5 Characterizing the tail probabilities

The next step is to characterize the probability appearing on the right-hand side of (4.15). The idea is to note that this is the tail probability of an i.i.d. sum, and hence we should expect some concentration around the mean. Recall from Section 4.2.2 that the mean of the information density is the conditional mutual information:

$$\mathbb{E}\left[i^{T}(\mathsf{X}_{0,\tau};\mathbf{Y} \mid \mathsf{X}_{1,\tau})\right] = T \cdot I(\mathbf{X}_{0,\tau};Y \mid \mathbf{X}_{1,\tau}) =: T \cdot I_{\tau}, \qquad (4.16)$$

where $(\mathbf{X}_{0,\tau}, \mathbf{X}_{1,\tau})$ correspond to single rows in $(\mathsf{X}_{0,\tau}, \mathsf{X}_{1,\tau})$, and Y is the corresponding entry of **Y**. The following lemma characterizes I_{τ} for the noiseless model; we return to the noisy setting in Section 4.4.

Lemma 4.1. Under the noiseless group testing model using Bernoulli testing with probability $p = \nu/k$ for some fixed $\nu > 0$, the conditional mutual information I_{τ} behaves as follows as $k \to \infty$:

1. If $\tau/k \to 0$, then

$$I_{\tau} \sim \mathrm{e}^{-\nu} \nu \frac{\tau}{k} \log_2 \frac{k}{\tau}.$$

2. If $\tau/k \to \psi \in (0,1]$, then

$$I_{\tau} \sim \mathrm{e}^{-(1-\psi)\nu} h(\mathrm{e}^{-\psi\nu}),$$

where $h(\psi)$ is the binary entropy function.

Proof. In the noiseless setting, we have $I(\mathbf{X}_{0,\tau}; Y | \mathbf{X}_{1,\tau}) = H(Y | \mathbf{X}_{1,\tau})$. If $X_{1,\tau}$ contains any ones, then the conditional entropy of Y is zero, and otherwise, the conditional entropy is the binary entropy function evaluated at the conditional probability of Y = 1. Evaluating these probabilities explicitly, we obtain

$$I_{\tau} = (1-p)^{k-\tau} h((1-p)^{\tau}) = \left(1 - \frac{\nu}{k}\right)^{k-\tau} h\left(\left(1 - \frac{\nu}{k}\right)^{\tau}\right).$$

In the case that $\tau/k \to 0$, the lemma now follows from the asymptotic expressions $(1-\nu/k)^{k-\tau} \to e^{-\nu}$ and $(1-\nu/k)^{\tau} \sim 1-\nu\tau/k$, as well as $h(1-x) \sim -x \log_2 x$ as $x \to 0$.

In the case that $\tau/k \to \psi \in (0,1]$, the lemma follows from the limits $(1 - \nu/k)^{k-\tau} \to e^{-(1-\psi)\nu}$ and $(1 - \nu/k)^{\tau} \to e^{-\psi\nu}$, as well as the continuity of entropy.

We now fix the constants δ'_{τ} for $\tau = 1, \ldots, k$, and observe that as long as

$$T \ge \frac{\log_2 \binom{n-k}{\tau} + \log_2 \left(\frac{k}{\delta} \binom{k}{\tau}\right)}{(1-\delta_{\tau}')I_{\tau}},\tag{4.17}$$

4.2. PROOF OF ACHIEVABLE RATE

we can upper bound the probability in (4.15) by

$$\mathbb{P}\big(\imath^T(\mathsf{X}_{0,\tau};\mathbf{Y} \mid \mathsf{X}_{1,\tau}) < (1-\delta_{\tau}')TI_{\tau}\big). \tag{4.18}$$

As mentioned above, i^T is a sum of T i.i.d. random variables having mean I_{τ} , and as a result, we can bound (4.18) using concentration inequalities.

In fact, in the case that k is constant (i.e., not growing with n), it suffices to use Chebyshev's inequality to show that each term of the form (4.18) vanishes for arbitrarily small δ'_{τ} [137]. Since each such term vanishes, then so does the weighted sum of all such terms in (4.15) (again using the fact that k is constant), and we are left only with the sufficient condition in (4.17) for $\mathbb{P}(\text{err}) \leq \delta + o(1)$. By taking $\delta \to 0$ sufficiently slowly, we are left with the condition

$$T \ge \max_{\tau=1,\dots,k} \frac{\log_2 \binom{n-k}{\tau}}{I_{\tau}} (1+o(1))$$

for $\mathbb{P}(\operatorname{err}) \to 0$.

However, our main interest is not in the fixed-k regime, but in the regime $k = \Theta(n^{\alpha})$ for $\alpha \in (0, 1)$. In this case, more sophisticated concentration bounds are needed, and these turn out to introduce extra requirements on T beyond (4.17) alone.

Lemma 4.2. Set $\tau^* = k/\sqrt{\log_2 k}$. Under Bernoulli group testing with probability $p = \nu/k$, the quantities $i_{\tau,T} := i^T (X_{0,\tau}; \mathbf{Y} \mid X_{1,\tau})$ satisfy the following provided that the quantities δ'_{τ} are uniformly bounded away from zero and one:

1. For $\tau \leq \tau^*$, we have

$$\mathbb{P}\big(i_{\tau,T} < TI_{\tau}(1-\delta_{\tau}')\big)$$

$$\leq \exp\bigg(-T\frac{\tau}{k}e^{-\nu}\nu(1-\delta_{\tau}')\log_2(1-\delta_{\tau}')(1+o(1))\bigg).$$

2. For $\tau > \tau^*$, we have

$$\mathbb{P}\big(i_{\tau,T} < TI_{\tau}(1-\delta_{\tau}')\big) \le 2\exp\bigg(-\frac{(\delta_{\tau}'I_{\tau})^2T}{4(8+\delta_{\tau}'I_{\tau})}\bigg).$$

Proof. The first bound is proved by lower bounding $i_{\tau,T}$ by a scaled binomial random variable and applying a well-known concentration bound specific to the binomial distribution. The second bound is proved using Bernstein's inequality. The details can be found in [135].

The remainder of the proof amounts to rather tedious yet simple algebraic manipulations, and we therefore provide only an outline. We start by choosing choose $\delta'_{\tau} = 1 - \epsilon$ for $\tau \leq \tau^*$, and $\delta'_{\tau} = \epsilon$ for $\tau > \tau^*$, where $\epsilon > 0$ is arbitrarily small.

The first requirement on T is that it satisfies (4.17) for all $\tau = 1, \ldots, k$. Using Lemma 4.1 and the preceding choices of δ'_{τ} , one can show that the value of τ that gives the most stringent requirement on T is $\tau = k$, at least in the asymptotic limit. As a result, we get the condition

$$T \ge \left(k \log_2 \frac{n}{k}\right) \left(1 + O(\epsilon) + o(1)\right). \tag{4.19}$$

This arises from the fact that the numerator in (4.17) with $\tau = k$ is dominated by $\log_2 {\binom{n-k}{k}}$, which behaves as $\left(k \log_2 \frac{n}{k}\right)(1+o(1))$ whenever k = o(n).

The second requirement on T is that, upon substituting the bounds of Lemma 4.2 into (4.15) and taking $\delta \to 0$, the resulting summation on the righthand side vanishes. For this to be true, it suffices that both the summations over $\tau \in \{1, \ldots, \tau^*\}$ and $\tau \in \{\tau^* + 1, \ldots, k\}$ vanish. The second of these turns out to already vanish under the condition in (4.19). On the other hand, after some rearranging and asymptotic simplifications, we find that the first of these summations vanishes provided that

$$T \ge \left(\frac{\frac{\alpha}{1-\alpha}k\log_2 \frac{n}{k}}{\nu e^{-\nu}}\right) \left(1 + O(\epsilon) + o(1)\right).$$
(4.20)

Theorem 4.1 follows by combining these bounds and taking $\epsilon \to 0$.

4.3 Converse bound for Bernoulli testing

We have seen that nonadaptive Bernoulli matrix designs achieve a rate of 1 bit per test whenever $\alpha \leq \frac{1}{3}$, thus matching the counting bound and proving their asymptotic optimality. On the other hand, for $\alpha \in (\frac{1}{3}, 1)$, there remains a gap between the two, with the gap growing larger as α approaches one.

A priori, there are at several possible reasons for the remaining gaps: The analysis in Section 4.2 could be loose, the use of Bernoulli tests could be suboptimal, or the counting bound itself could be loose. The following result, due to Aldridge [9], rules out the first of these, showing that Theorem 4.1 provides the best rate that one could hope for given that Bernoulli designs are used.

Theorem 4.2. Consider noiseless group testing in the sparse regime $k = \Theta(n^{\alpha})$, with the exact recovery criterion, and Bernoulli testing. If the rate exceeds $\overline{R}_{\text{Bern}}$ defined in (4.1), then the error probability averaged over the testing matrix is bounded away from zero, regardless of the decoding algorithm.

Proof. The idea of the proof is as follows. First, we argue that if both the COMP and SSS (see Chapter 2) algorithms fail, then any algorithm fails with a certain probability. Second, we argue that for rates above $\overline{R}_{\text{Bern}}$, both COMP and SSS fail.

Let $\hat{\mathcal{K}}_{\text{COMP}}$ and $\hat{\mathcal{K}}_{\text{SSS}}$ be the sets returned by COMP and SSS, respectively. Recall that these are respectively the largest (see Lemma 2.1) and smallest satisfying sets, where a satisfying set is any potential set of defective items that could have produced the observed output (see Definition 2.1). The key observation is that if $|\hat{\mathcal{K}}_{\text{COMP}}| > k$ and $|\hat{\mathcal{K}}_{\text{SSS}}| < k$, then there exist at least two satisfying sets \mathcal{L} with $|\mathcal{L}| = k$; any such set can be found by adding elements of $\hat{\mathcal{K}}_{\text{COMP}}$ to $\hat{\mathcal{K}}_{\text{SSS}}$ until reaching size k. Then, even if k is known, the best one can do, given multiple such sets, is to choose one arbitrarily, yielding an error probability of at least 1/2. Thus,

$$\mathbb{P}(\text{err}) \geq \frac{1}{2} \mathbb{P}(|\hat{\mathcal{K}}_{\text{COMP}}| > k \cap |\hat{\mathcal{K}}_{\text{SSS}}| < k) \\\geq \frac{1}{2} (1 - \mathbb{P}(|\hat{\mathcal{K}}_{\text{COMP}}| = k) - \mathbb{P}(|\hat{\mathcal{K}}_{\text{SSS}}| = k))$$
(4.21)

by the union bound.

We handle the terms separately. First, observe that $\mathbb{P}(|\hat{\mathcal{K}}_{\text{COMP}}| = k)$ is precisely the probability of COMP succeeding, since the largest satisfying set is necessarily unique. In Remark 2.2, it was shown that the success probability of COMP tends to zero for rates above the value $R_{\text{Bern}}^{\text{COMP}}$ defined in (2.6), which is strictly less than the rate $\overline{R}_{\text{Bern}}$ we consider here. Second, $\{|\hat{\mathcal{K}}_{\text{SSS}}| = k\}$ cannot occur when a defective item is masked, and such a masking event was shown to occur with probability bounded away from zero in the proof of Theorem 2.2. Combining these two results, we find that (4.21) is bounded away from 0, which completes the proof.

We briefly mention that the same approach was adopted in [94] to establish that under a near-constant column weight design (see Definition 2.3), no rate higher than min $\{1, \ln 2\frac{1-\alpha}{\alpha}\}$ can be achieved by any decoding algorithm. This result was stated as Theorem 2.9 above. The proof steps just given for Theorem 4.2 remain essentially unchanged, although the analogue of Theorem 2.2 for the SSS algorithm is more involved despite still using the Bonferroni inequality.

Similarly to Bernoulli testing, the converse bound of min $\{1, \ln 2\frac{1-\alpha}{\alpha}\}$ bits per test for the near-constant column weight design (Theorem 2.9) matches the achievability result for the DD algorithm stated in Theorem 2.8 when $\alpha \geq 1/2$, thus certifying the optimality of DD in this regime. However, it remains an open problem to rigorously prove that this rate is achievable for $\alpha < 1/2$.

4.4 Noisy settings

We now turn our attention to noisy settings, considering general noise models of the form (4.3), i.e., those that satisfy the only defects matter property of Definition 3.2. As we discussed previously, our initial achievability analysis leading to the non-asymptotic bound (4.15) is valid for any such model, and hence, a reasonable approach is to follow the subsequent steps of the noiseless model. The main difficulty in doing so is establishing suitable concentration inequalities analogous to Lemma 4.2.

We proceed by presenting a general achievability result for the very sparse regime k = O(1), where establishing the desired concentration is straightforward. We also give a matching converse bound that remains valid for the sparse regime $k = \Theta(n^{\alpha})$. Achievability in the sparse regime is more difficult, and is postponed to Section 4.4.2.

4.4.1 General noise models in the very sparse regime

The following theorem provides a general characterization of the required number of tests in terms of suitable conditional mutual information quantities. This result is due to Malyutov [118] and Atia and Saligrama [14].

Theorem 4.3. Consider any noiseless group testing setup of the form (4.3), with Bernoulli(p) testing and $k = \Theta(n^{\alpha})$ with $\alpha \in [0, 1)$. Then in order to achieve vanishing error probability as $n \to \infty$, it is necessary that

$$T \ge \max_{\tau=1,\dots,k} \frac{\tau \log_2 \frac{n}{\tau}}{I(\mathbf{X}_{0,\tau}; Y \mid \mathbf{X}_{1,\tau})} (1 - o(1)),$$
(4.22)

where the mutual information is with respect to the independent random vectors $(\mathbf{X}_{0,\tau}, \mathbf{X}_{1,\tau})$ of sizes $(\tau, k-\tau)$ containing independent Bernoulli(p) entries, along with the noise model $P_{Y|\mathcal{L}}$ in (4.3). Moreover, in the case that $\alpha = 0$ (i.e., k = O(1)) a matching achievability bound holds, and the maximum achievable rate is given by

$$\overline{R}_{\text{Bern}}^{\text{noisy}} = \min_{\tau=1,\dots,k} \frac{1}{\tau} I(\mathbf{X}_{0,\tau}; Y \mid \mathbf{X}_{1,\tau})$$
(4.23)

$$=I(\mathbf{X}_{0,k};Y).$$
(4.24)

Observe that the equality (4.24) states that the minimum in (4.23) is achieved by $\tau = k$, and the capacity reduces to a simple mutual information term. For instance, if the noisy defective channel property holds (Definition 3.3) and the Bernoulli testing parameter is optimized, this mutual information term reduces to the corresponding channel capacity (e.g., $I(U;Y) = 1 - h(\rho)$ for the symmetric noise model).

However, the capacity equalling (4.24) crucially relies on two assumptions: (i) The observation model (4.3) is symmetric in the sense of depending on the number of defectives in the test, and not the specific defectives; (ii) The number of defectives is bounded, k = O(1). Counter-examples to (4.24) in cases that the former condition fails can be found in [118]. As for the latter condition, we observe that the term $\log_2 \frac{n}{\tau}$ can range from $\log_2 \frac{n}{k}$ to $\log_2 n$, and these two terms can have a non-negligible difference when $k \to \infty$. For instance, the analysis of [137] reveals that the term corresponding to $\tau = 1$ can dominate when $\alpha \in (0, 1)$ is sufficiently close to one.

The assumption k = O(1) in the achievability part is rather restrictive; we discuss this point further in Section 4.4.2. Another limitation of Theorem 4.3 is that the converse part is specific to Bernoulli testing; however, we present variants for arbitrary test matrices in Section 4.4.3.

Discussion of achievability proof

Proofs of the achievability part of Theorem 4.3 can be found in [119, 14, 137]; continuing the earlier analysis, we discuss the approach of [137].

As mentioned above, the bound (4.15) remains valid in the noisy setting, and the main step in the subsequent analysis is establishing the concentration of $i^T(X_{0,\tau}; \mathbf{Y}|X_{1,\tau})$. In general, this can be difficult, and even introduce extra conditions on T, as we saw in the proof of Theorem 4.1. However, it turns out that when k = O(1), the concentration bound given in the second part of Lemma 4.2 (which extends immediately to general noise models [135]) is sufficient. Indeed, bounded k greatly simplifies matters, since it means that the combinatorial term $\binom{k}{\tau}$ in (4.15) is also bounded.

The equality (4.24) follows from elementary information-theoretic arguments, which we outline here. Assuming without loss of generality that $\mathcal{K} = \{1, \ldots, k\}$, writing the entries of $\mathbf{X}_{\mathcal{K}}$ as (X_1, \ldots, X_k) accordingly, and letting $\mathbf{X}_j^{j'}$ denote

4.4. NOISY SETTINGS

the collection $(X_j, \ldots, X_{j'})$ for indices $1 \le j \le j' \le k$, we have

$$\frac{1}{\tau}I(\mathbf{X}_{0,\tau};Y \mid \mathbf{X}_{1,\tau}) = \frac{1}{\tau}I(\mathbf{X}_{k-\tau+1}^k;Y \mid \mathbf{X}_1^{k-\tau})$$
(4.25)

$$= \frac{1}{\tau} \sum_{j=k-\tau+1}^{k} I(X_j; Y \mid \mathbf{X}_1^{j-1})$$
(4.26)

$$= \frac{1}{\tau} \sum_{j=k-\tau+1}^{k} \left(H(X_j) - H(X_j \mid Y, \mathbf{X}_1^{j-1}) \right), \qquad (4.27)$$

where (4.25) follows from the definition of $(\mathbf{X}_{0,\tau}, \mathbf{X}_{1,\tau})$ and the symmetry of the noise model in (4.3), (4.26) follows from the chain rule for mutual information, and (4.27) follows since X_j is independent of \mathbf{X}_1^{j-1} . We establish the desired claim by observing that (4.27) is decreasing in τ : The term $H(X_j)$ is the same for all j, whereas the term $H(X_j|Y, \mathbf{X}_1^{j-1})$ is smaller for higher values of j because conditioning reduces entropy.

Discussion of converse proof

In light of the apparent connection between channel coding and group testing, a natural starting point is to apply Fano's inequality, which states that in order to achieve an error probability of δ , it is necessary that

$$I(\mathcal{K}; \mathbf{Y} \mid \mathsf{X}) \ge \log_2 \binom{n}{k} (1 - \delta) - 1.$$
(4.28)

Note that \mathbf{Y} depends on \mathcal{K} only through $X_{\mathcal{K}}$, which corresponds to $X_{0,k}$ in the above notation. We can therefore replace $I(\mathcal{K}; \mathbf{Y} \mid X)$ by $I(X_{0,k}; \mathbf{Y})$, which in turn equals $TI(\mathbf{X}_{0,k}; Y)$ since the tests are independent. Substituting into (4.28) and rearranging, we obtain the necessary condition

$$T \ge \frac{\log_2 \binom{n}{k}}{I(\mathbf{X}_{0,k};Y)} \left(1 - \delta - \frac{1}{\log_2 \binom{n}{k}}\right).$$

$$(4.29)$$

This bound matches (4.22) whenever the maximum therein is achieved by $\tau = k$. However, as discussed above, this is not always the case.

The key to overcoming this limitation is to use a genie argument [14], in which a subset of \mathcal{K} is revealed to the decoder, and it only remains to estimate the non-revealed part. This clearly only makes the recovery problem easier, so any converse for this genie-aided setting remains valid in the original setting. Note that since X is generated in a symmetric i.i.d. manner and the assumed model (4.3) is invariant to relabelling, it makes no difference precisely which indices are revealed; all that matters is the number revealed. Letting τ denote the number of defectives left to estimate, the number revealed is equal to $k - \tau$.

In the genie-aided setting, the number of possible defective sets reduces from $\binom{n}{k}$ to $\binom{n-k+\tau}{\tau}$. Moreover, the relevant mutual information in Fano's inequality is no longer $I(\mathcal{K}; \mathbf{Y} | \mathbf{X})$, but instead $I(\mathcal{K}_{0,\tau}; \mathbf{Y} | \mathcal{K}_{1,\tau}, \mathbf{X})$, where $\mathcal{K}_{0,\tau}$ (respectively, $\mathcal{K}_{1,\tau}$) denotes the non-revealed (respectively, revealed) defective item indices. Upon upper bounding the mutual information via the data processing inequality, we obtain the following analogue of (4.29):

$$T \ge \frac{\log_2 \binom{n-k+\tau}{\tau}}{I(\mathbf{X}_{0,\tau}; Y | \mathbf{X}_{1,\tau})} \left(1 - \delta - \frac{1}{\log_2 \binom{n}{k}}\right).$$
(4.30)

We then recover (4.22) by maximizing over $\tau = 1, \ldots, k$ and noting that

$$\log_2 \binom{n-k+\tau}{\tau} = \left(\tau \log_2 \frac{n}{\tau}\right)(1+o(1)).$$

We mention that an alternative approach was taken in [137], bearing a stronger resemblance to the above achievability proof and again relying on change-of-measure techniques from the channel coding literature. The proof of [137] has the advantage of recovering the so-called *strong converse* (see Remark 1.3), but it requires additional effort in ensuring that the suitable sums of information densities concentrate around the conditional mutual information.

Examples: Addition and dilution noise

We briefly discuss the application of Theorem 4.3 to two asymmetric noise models introduced above (symmetric noise will be handled in greater generality in Section 4.4.2):

- Recall from Example 3.2 that the *addition noise* model takes the form $Y_t = \bigvee_{i \in \mathcal{K}} X_{ti} \lor Z_t$, where $Z_t \sim \text{Bernoulli}(\varphi)$. By bounding the mutual information in Theorem 4.3, it was shown in [14] that the optimal number of tests behaves as $O\left(\frac{k \log_2 \frac{\pi}{k}}{1-\varphi}\right)$. Hence, we have a simple linear dependence on the addition noise parameter.
- Recall from Example 3.3 that the *dilution noise* model takes the form $Y_t = \bigvee_{i \in \mathcal{K}} \{\mathsf{X}_{ti} \land Z_{ti}\}$, where $Z_{ti} \sim \text{Bernoulli}(\vartheta)$. By bounding the mutual information in Theorem 4.3, it was shown in [14] that the optimal number of tests behaves as $O(\frac{k \log_2 n}{(1-\vartheta)^2})$. Hence, the dependence in the denominator is quadratic.

Additional expressions for the relevant mutual information terms for various noise models, often including precise constant factors, can be found in [103].

4.4.2 Achievability in general sparse regimes

Here we outline techniques and results for attaining achievability bounds for the noisy setting in the sparse regime $k = O(n^{\alpha})$, as opposed to the very sparse regime k = O(1) stated in Theorem 4.3. We focus on the symmetric noise model (Example 3.1), which we re-state as follows:

$$Y_t = \bigvee_{i \in \mathcal{K}} X_{ti} \oplus Z_t,$$

where $Z_t \sim \text{Bernoulli}(\rho)$ for some noise parameter ϵ , and \oplus denotes modulo-2 addition. The techniques that we discuss can also be applied to other noise models.

We state the main achievability result of Scarlett and Cevher [137] as follows, and then discuss the proof.

Theorem 4.4. Under the symmetric noise model with parameter ρ , under Bernoulli testing with an optimized parameter, in the regime $k = O(n^{\alpha})$ there exists a decoder achieving the rate

$$R_{\text{symm}}^{\text{Bern}} = \min\left\{1 - h(\rho), c(\rho, \alpha)\right\},\tag{4.31}$$

4.4. NOISY SETTINGS

where $h(\rho)$ is the binary entropy function in bits, and $c(\rho, \alpha)$ is a continuous function with $c(\rho, 0) < 1 - h(\rho)$. In particular, for sufficiently small α , the capacity is given by

$$C_{\text{symm}} = 1 - h(\rho).$$

An explicit expression for $c(\rho, \alpha)$ is given in [137], but it is omitted here since it is complicated and does not provide additional insight. Most interesting is the fact that Theorem 4.4 provides the *exact* capacity (even for non-Bernoulli and possibly adaptive tests) for all $\alpha \in (0, \alpha_0)$, where α_0 is strictly positive but may depend on ρ .

The rates of Theorem 4.4 are plotted in Figure 3.2 for two different noise levels. The achievability and converse bounds are identical for sufficiently small α , albeit over a much smaller range compared to the noiseless case. This range could potentially be widened by improving a step of the proof (outlined below) based on concentration of measure; currently Bernstein's inequality is used, which is a somewhat crude bound.

Outline of proof Starting with the non-asymptotic bound (4.22), the analysis proceeds as follows:

• Analogously to Lemma 4.1, a direct evaluation of the conditional mutual information I_{τ} yields the following: If $\frac{\tau}{k} = o(1)$, then

$$I_{\tau} = \left(e^{-\nu}\nu \frac{\tau}{k}(1-2\rho)\log_2 \frac{1-\rho}{\rho}\right)(1+o(1)),$$
(4.32)

whereas if $\frac{\tau}{k} \to \psi \in (0, 1]$, then

$$I_{\tau} = e^{-(1-\psi)\nu} \left(h \left(e^{-\psi\nu} \star \rho \right) - h(\rho) \right) (1+o(1)),$$
(4.33)

where we use the notation $a \star b = ab + (1 - a)(1 - b)$.

• In the same way as the noiseless setting, we adopt the condition

$$T \ge \frac{\log_2 \binom{n-k}{\tau} + \log_2 \left(\frac{k}{\delta} \binom{k}{\tau}\right)}{I_{\tau} (1 - \delta_{\tau}')},\tag{4.34}$$

and upper bound the probability in (4.15) by $\mathbb{P}(i^T(\mathsf{X}_{0,\tau};\mathbf{Y}|\mathsf{X}_{1,\tau}) < TI_{\tau}(1-\delta'_{\tau}))$. Hence, we are again faced with the problem of establishing the concentration of i^T .

- As before, we write $\tau^* = k/\sqrt{\log_2 k}$. The values δ'_{τ} are again set to some small value ϵ for $\tau > \tau^*$, whereas for $\tau \leq \tau^*$, they are set to a common value; this value is left as a free parameter $\delta'' \in (0, 1)$ to optimize at the end.¹
- For $\tau > \tau^*$, we use the concentration bound in the second part of Theorem 4.2, which is valid for any noise model as long as the observations are binary [137]. Some manipulations show that no matter how small the value of $\delta'_{\tau} = \epsilon$, the concentration is sufficiently sharp to contribute a negligible amount to the error probability as long as $T = \Omega(k \log n)$.

¹ This method for choosing δ'_{τ} differently for small and large τ was not mentioned explicitly in the noisy section of [137], but is necessary for establishing Theorem 4.4. See [132, Appendix A] for further discussion.

- For $\tau \leq \tau^*$, a different concentration bound is needed. This is established using Bernstein's inequality; recall that the same approach was used for separate decoding of items in Section 3.5. The need for sufficiently sharp concentration, and the condition in (4.34) for $\tau \leq \tau^*$ (with free parameter $\delta'_{\tau} = \delta''$), lead to the presence of the term $c(\rho, \alpha)$ in (4.31). The optimal choice of δ'' varies depending on both ρ and α .
- The remaining term $1 h(\rho)$ arises from (4.34) for $\tau \ge \tau^*$, which turns out to be maximized asymptotically by $\tau = k$. Recall that for this range of τ , we have $\delta'_{\tau} = \epsilon$ for arbitrarily small $\epsilon > 0$.

The interested reader is referred to [137] for details.

4.4.3 Converse bounds for general test designs

A weakness of the converse result in Theorem 4.3 is that it only holds for Bernoulli test matrices. We conclude this chapter by briefly discussing converse results that hold for arbitrary (but still nonadaptively designed) test matrices.

Ideally, to match the achievability bound, we would have a converse bound of a similar form to that of Theorem 4.3 with a maximization over $\tau = 1, \ldots, k$. However, as discussed in Section 4.4, the term corresponding to $\tau = k$ is arguably the most important, and lower bounding the maximum in (4.22) by this term, we obtain the following necessary condition under Bernoulli testing:

$$T \ge \frac{(1 - \zeta_T)\binom{n}{k}}{I(\mathsf{X}_{\mathcal{K}}; Y) + \eta_T}.$$
(4.35)

We proceed by stating an extension of this converse to arbitrary test matrices, rather than only Bernoulli test matrices. Despite holding for arbitrary test matrices, the result is still stated in terms of the mutual information term

$$I_{\max} = \max_{p \in [0,1]} I(\mathsf{X}'_{\mathcal{K}}; Y')$$

with $X'_{\mathcal{K}}$ defined as an i.i.d. Bernoulli test matrix with probability p of each entry equalling 1, and Y' generated from $X'_{\mathcal{K}}$ according to the noise model under consideration.

Theorem 4.5. For any noise model satisfying the only defects matter property (Definition 3.2), if

$$T \le \frac{\log_2 \binom{n}{k}}{I_{\max}} (1 - \eta) \tag{4.36}$$

for arbitrarily small $\eta > 0$, then the error probability satisfies $\mathbb{P}(\text{err}) \ge 1 - O\left(\frac{1}{nI_{\max}^2}\right)$.

We note that this is a *strong converse* result giving conditions under which $\mathbb{P}(\text{err}) \to 1$, as opposed to the weaker statement that $\mathbb{P}(\text{err})$ is bounded away from zero. We made a similar distinction in the noiseless setting, noting that Theorem 1.1 implies a strong converse there.

For channels satisfying the defective channel property (Definition 3.3), it is straightforward to show that I_{max} is simply the corresponding channel capacity.

72

4.4. NOISY SETTINGS

For example, under the symmetric noise model (Examples 3.1), the bound on the number of tests is simply

$$T \leq \frac{k \log_2 \frac{n}{k}}{1 - h(\rho)} (1 - \eta),$$

for any $\eta > 0$, where as usual we write h for the binary entropy.

Finally, we briefly remark that (weak) converse bounds for arbitrary test matrices including a maximum over $\tau = 1, \ldots, k$ were given in [117, p. 630-631] and [133]. We avoid stating the result of [133] explicitly, but highlight that when k = O(1) it recovers a necessary condition of the form

$$T \ge \max_{\tau=1,\dots,k} \min_{p \in [0,1]} \frac{\tau \log_2 \frac{n}{\tau}}{I(\mathbf{X}_{0,\tau}; Y | \mathbf{X}_{1,\tau})} (1 - o(1)),$$
(4.37)

where $p \in [0, 1]$ is the Bernoulli probability parameter defining $\mathbf{X}_{0,\tau}$ and $\mathbf{X}_{1,\tau}$. This matches the achievability result of Theorem 4.3 up to the max-min ordering; to our knowledge, it is currently unknown whether this difference in ordering can introduce a gap in the achievability and converse bounds.

Chapter 5

Other Topics in Group Testing

In this chapter, we explore extensions of group testing beyond the standard settings of primary consideration in the previous chapters, which included nonadaptive group testing to exactly recover a small number of defectives with a small probability of error in noiseless and noisy settings.

Many of the extensions considered below have natural analogues in classical information theory– we attempt to draw such parallels when they arise naturally.

5.1 Partial recovery

In many group testing situations, one might be satisfied with an estimate of the defective set $\hat{\mathcal{K}}$ being very close to the true defective set \mathcal{K} , without demanding the exact recovery criterion we have considered throughout this survey. That is, while one would wish for the number of *false negatives* $|\hat{\mathcal{K}}^{c} \cap \mathcal{K}|$ and the number of *false positives* $|\hat{\mathcal{K}} \cap \mathcal{K}^{c}|$ to be small, it might not always be necessary for both to be zero. For example, when screening for diseases, a small number of false positives might lead to slightly more medical attention for those who did not need it, a cost which might be small compared to performing many more pooled tests.

We briefly mention that moving to approximate recovery is known to significantly help in the zero-error setting, allowing one to break the $\Omega(k^2)$ barrier discussed in Section 1.6 and use only $O(k \log n)$ tests, even in the presence of adversarial errors [35]. In the following, we focus only on the small-error setting.

Permitting a limited number of mistakes in the reconstruction is analogous to the notion of *rate-distortion theory* in communication, where one only requires a source to be reconstructed approximately (see for example [41, Chapter 10] for a review of this topic). A natural performance criterion that treats both error types equally is

$$\mathbb{P}_d(\operatorname{err}) = \mathbb{P}(|\mathcal{K} \cap \hat{\mathcal{K}}^{\mathsf{c}}| > d \text{ and } |\hat{\mathcal{K}} \cap \mathcal{K}^{\mathsf{c}}| > d),$$

which declares an error if either the number of false negatives or false positives exceeds a common threshold d.

The following result, due to Scarlett and Cevher [137], characterizes how this relaxed criterion affects the required number of tests when this threshold is a constant fraction of the number of defectives.

Theorem 5.1. Under nonadaptive Bernoulli(p) group testing with k = o(n)and $d = \gamma k$ for some $\gamma \in (0, 1)$, we have the following:

- With $p = \ln 2/k$, there exists an algorithm such that $\mathbb{P}_d(\operatorname{err}) \to 0$ provided that $T > (1+\eta)T^*$, for some $\eta > 0$, where $T^* = k \log_2 n/k$.
- For any p and any algorithm, in order to achieve P_d(err) → 0 it is necessary that T > (1 + η)T^{*}_γ, for some η > 0, where

$$T_{\gamma}^* = (1-\gamma)k \log_2 \frac{n}{k} = (1-\gamma)T^*$$

This result implies both positive and negative results on the extent to which approximate recovery reduces the number of tests compared with the bounds discussed in Chapter 4. Letting α be the exponent such that $k = \Theta(n^{\alpha})$ as usual, we observe the following:

- For $\alpha \leq 1/3$, the gain is very limited, amounting to at most a reduction by the multiplicative factor 1γ , which vanishes as $\gamma \to 0$.
- For $\alpha > 1/3$, the gain is more significant the rate of 1 bit/test remains achievable with approximate recovery, whereas for exact recovery the best known rate tends to zero as $\theta \to 1$.

We briefly mention that extensions of Theorem 5.1 are given in [134] to a *list decoding* setting, in which the decoder outputs a list of length $L \ge k$ and it is only required that the list contains $(1 - \gamma)k$ defectives. If L is much larger than k, this means that we are potentially allowing a large number of "false positives". However, a key finding of [134] is that this relaxation often only amounts to a replacement of $k \log_2 \frac{n}{k}$ by $k \log_2 \frac{n}{L}$ in the required number of tests (asymptotically), which is a rather minimal gain.

It is also of interest to understand the achievable rates of the practical algorithms studied in Chapter 2 and 3 under the partial recovery criterion. In the noiseless case, it is in fact straightforward to extend the exact recovery analysis of COMP and DD:

- The COMP algorithm (Algorithm 2.2) always has no false negatives, and the analysis of Section 2.3 shows that when $T \ge (ek \ln n)(1 + \eta)$ (i.e., the rate is below $(1 - \alpha)/(e \ln 2)$), the average number of false positives tends to zero, and therefore the probability of having one or more false positives also tends to zero. By a nearly identical analysis, one finds that when $T \ge (ek \ln \frac{n}{k})(1 + \eta)$, the average number of false positives behaves as o(k), and therefore the probability of having more than γk false positives tends to zero for any fixed $\gamma \in (0, 1)$, by Markov's inequality.
- The DD algorithm (Algorithm 2.3) always has no false positives, and the analysis of Section 2.4 shows that when $T \ge (ek \ln \frac{n}{k})(1 + \eta)$, any given defective item is the unique "possible defective" (PD) in some test, with probability approaching one. For exact recovery, an additional condition

 $T \ge (ek \ln k)(1 + \eta)$ arises from a union bound over the k defective items. In the case of partial recovery, however, we can simply use the fact that the number of defective items failing to be the unique PD in some test behaves as o(k), and therefore, the probability of having more than γk false negatives tends to zero for any fixed $\gamma \in (0, 1)$, by Markov's inequality.

Hence, using Definition 1.7 and (1.11), a rate of $R = 1/e \ln 2 \approx 0.531$ is achieved by COMP with no false negatives, and by DD with no false positives.

Using similar arguments based on avoiding the union bound and instead applying Markov's inequality, it has been shown that separate decoding of items (see Section 3.5) achieves a rate of $\ln 2 \approx 0.693$ in the noiseless setting when both γk false positives and γk false negatives are allowed [136]. This rate is slightly higher than that of COMP and DD above, but comes with the caveat of requiring both false positives and false negatives.

Analogous results have also been given in noisy settings. For instance, under the symmetric noise model with parameter $\rho \in (0, 1/2)$, the informationtheoretic rate given in Theorem 5.1 naturally decreases to $1 - h(\rho)$, and the rate based on separate decoding of items decreases to $(1 - h(\rho)) \ln 2$. The interested reader is referred to [136, 137].

5.2 Adaptive testing with limited stages

We saw in Section 1.5 that adaptive testing permits the exact zero-error identification of \mathcal{K} with an information-theoretically optimal rate R = 1. This offers two key advantages over nonadaptive testing: replacing small-error by zeroerror, and achieving R = 1 which is only known to be possible for $k = O(n^{1/3})$ in the nonadaptive case (and even then, it is not known how to achieve it *efficiently*). On the other hand, adaptive testing schemes may come with considerable overhead compared to nonadaptive testing, since it is no longer possible to perform all of the tests in parallel.

An interesting variation that potentially attains the benefits of both worlds is *two-stage testing*, in which a very limited amount of adaptivity is allowed; namely, one can only perform two stages of testing, in which the tests in the second stage can depend on the outcomes in the first stage. The binary splitting algorithm (Algorithm 1.1) described in Section 1.5 does not fall into this category, and in fact uses $O(\log n)$ stages.

A variety of algorithms and results have been proposed for the two-stage setting [19, 111, 47, 46, 124]. Here we present the information-theoretic bounds of [124], which improve on the earlier bounds of [19]. Note that here and throughout the section, the 'rate' and 'capacity' are defined with respect to the *average* number of tests for a random defective set; we refer to this as the *variable-T* setting.

Theorem 5.2. Let C_2 denote the capacity of two-stage group testing in the variable-T setting with zero error, and with the additional limitation that the second stage consists of one-by-one testing of all items that are undetermined after the first stage. Then, when $k = \Theta(n^{\alpha})$ for some $\alpha \in (0, 1)$,¹ the following holds:

¹More precisely, [124] assumes that the defectivity status of the items is i.i.d. with $\mathbb{E}[|\mathcal{K}|] = \Theta(n^{\alpha})$, rather than uniform over the defective sets with cardinality $k = \Theta(n^{\alpha})$. Since $\alpha > 0$,

• For $\alpha \leq 1/2$, we have

$$0.531 \approx \frac{1}{e \ln 2} \le C_2 \le \ln 2 \approx 0.693$$

• For $\alpha > 1/2$, we have $C_2 = \ln 2 \approx 0.693$.

Since the second stage tests all undetermined items one-by-one, the freedom in the test design is entirely in the first stage. For $\alpha > 1/2$, this stage is based on the standard i.i.d. Bernoulli testing procedure considered throughout this monograph, whereas for $\alpha \leq 1/2$, an alternative construction is used in which X has both constant row weight and constant column weight.

We observe that two-stage testing with zero error requires *considerably* fewer tests than nonadaptive testing with zero error (see Section 1.6). However, for small α , it still requires strictly more tests than nonadaptive testing with vanishing error (for example, for $\alpha \leq 1/3$, the latter is possible with rate one). Of course, it also requires more tests compared to general adaptive testing, where a rate of one is attained for all $\alpha \in (0, 1)$.

At this point, it is natural to question whether there exists a more general trade-off between the number of stages and the rate. This question was addressed in [46] in both the small-error and zero-error regimes. Among other things, it was proved that even in the zero-error setting, four stages is enough to attain a rate of one.

Theorem 5.3. For any k = o(n), the capacity of four-stage adaptive group testing in the variable-T setting with zero error is $C_4 = 1$.

A high-level description of the four-stage algorithm establishing this result is as follows:

- The *n* items are split into $\frac{k}{\Delta}$ "cells" of size $\frac{\Delta n}{k}$, where $\Delta \to 0$ sufficiently slowly so that $\Delta \log \frac{n}{k} \to \infty$.
- In the first stage, each test (one per cell) consists of all the items in a given cell, and hence, all empty cells are identified.
- In the second stage, for each non-empty cell, a known nonadaptive procedure is used to identify whether the cell has one defective item (and if so, the index of that item) or more than one item.
- In the third and fourth stages, the cells having multiple items are merged, and a two-stage group testing procedure is applied (e.g., the one corresponding to Theorem 5.2 suffices).

It is natural to question whether an analogous result holds with two or three stages. Theorem 5.2 above reveals that with two stages, the answer is negative: Although $O(k \log_2 \frac{n}{k})$ scaling can be achieved, the rate cannot exceed $\ln 2 \approx 0.693$ bits/test. On the other hand, if one considers *vanishing error* in place of zero-error, a rate of one can be achieved, as shown in the following result of [132].

we have sharp concentration of $|\mathcal{K}|$ around the mean in the i.i.d. setting, so with the second stage individually testing all undetermined items, there is essentially no difference between these two models.

Theorem 5.4. For any $k = \Theta(n^{\alpha})$ with $\alpha \in (0, 1)$, the capacity of two-stage adaptive group testing in the fixed-T setting with vanishing error is $C_2 = 1$.

The high-level idea of the proof is straightforward:

- By the partial recovery result of Theorem 5.1, in the first stage, we can find an estimate $\hat{\mathcal{K}}_1$ of cardinality k with at most γk false positives and γk false negatives, where $\gamma > 0$ is an arbitrarily small constant.
- In the second stage, we apply any nonadaptive noisy strategy on the reduced ground set $\{1, \ldots, n\} \setminus \hat{\mathcal{K}}_1$ to resolve the false negatives. As long as this strategy achieves a positive rate, the required number of tests will be $O(\gamma k \log n)$, which is negligible since γ is arbitrarily small.
- Simultaneously in the second stage, we test the items in $\hat{\mathcal{K}}_1$ individually to resolve the false positives. This only requires k tests.

This approach was adopted in [132] not only for the noiseless setting, but also the noisy setting. The changes compared to the noiseless setting are outlined as follows. In the first step, one can make use of the partial recovery results for the noisy setting outlined at the end of Section 5.1. In the second step, one can use a noisy nonadaptive algorithm that achieves a positive rate, such as the NCOMP algorithm introduced in Section 3.4. In the third step, testing each item once is no longer sufficient, but testing each item $\Theta(\log_2 k)$ times is enough to combat the noise.

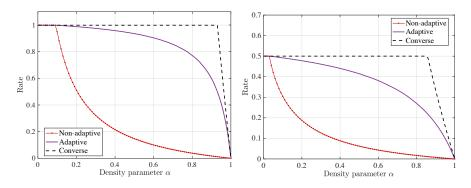


Figure 5.1: Achievable rates for the symmetric noise model (Example 3.1) with noise levels $\rho = 10^{-4}$ (Left) and $\rho = 0.11$ (Right).

This approach, as well as a slightly refined three-stage version, led to significant improvements over the best known information-theoretic achievable rates for noisy nonadaptive group testing, as illustrated in Figure 5.1. Another contribution of [132], also demonstrated in this figure, was to provide an algorithm-independent converse demonstrating that the rate must approach zero as $\alpha \to 1$ (regardless of the number of stages of adaptivity), in stark contrast to the noise-less setting in which a rate of one can be achieved for all $\alpha \in (0, 1)$. Closing the remaining gaps between the achievability and converse bounds remains an important open problem.

5.3 Universality and counting defectives

A natural consideration in group-testing is that of *universality* – that is, how robust the paradigm of group testing is to lack of *a priori* knowledge of the number of defectives k (or suitable upper and/or lower bounds). This question certainly arises quite naturally when nothing is known in advance of the statistical process generating the defectives.

A related issue, as discussed in Section 1.7, is that for certain applications the problem of interest is not to identify defective individuals \mathcal{K} , but merely to estimate their total number $k = |\mathcal{K}|$. This focus may arise because identifying the individuals themselves is simply not necessary, is not desirable for reasons of privacy, or is not feasible because of the impracticality of distinguishing between test items (for example when studying mosquitoes).

The idea of counting the number of defectives using group testing dates back at least as far as work of Sobel and Elashoff [148], with their ideas being developed in various works including [29] and [154]. In the following, we describe an argument based on random Bernoulli testing that forms a key part of many defective-counting papers.

Remark 5.1. If there are k defectives in some set A, and if each item in A lies in a particular test independently with probability p, the test will be positive with probability

$$1 - (1 - p)^k. (5.1)$$

Inverting this relationship, using Bernoulli designs with probability

$$p(\ell) := 1 - 2^{-1/\ell},\tag{5.2}$$

we would expect half the tests to be positive on average, if the true number of defectives k was equal to ℓ . Hence, using a Bernoulli design with parameter $p(\ell)$, if empirically we see many more (respectively, many fewer) than half the tests being positive, then this is evidence that $k \gg \ell$ (respectively, $k \ll \ell$).

We proceed by discussing the adaptive setting, and then turn to the nonadaptive setting. In both cases, we only consider noiseless group testing, since it has received by far the most attention in the relevant literature.

5.3.1 Adaptive testing

We first highlight the work of Cheng [32, Theorem 3.1] for adaptive testing, in which the following result was proved.

Theorem 5.5 (Exact adaptive defective counting). For any parameter c > 1, there exists an adaptive algorithm that can find the exact number of defective items k with error probability at most $1/k^{c-1}$, using a number of tests upper bounded by

$$4k\left(\left\lceil c\log_2 k + c\right\rceil + 2\right).\tag{5.3}$$

Cheng's argument is based on a recursive binary splitting argument reminiscent of the binary search technique of Algorithm 1.1. Given a set A that contains at least one defective, we randomly partition it via independent fair coin flips into two subsets A_1 and A_2 of roughly equal size. Note that this construction is equivalent to taking p = 1/2 in (5.1). Observe that:

- 1. If A contains exactly one defective, one of A_1 and A_2 will certainly contain no defectives.
- 2. If A contains d > 1 defectives, the probability that all of these defectives are placed in the same subset A_i is $1/2^{d-1} \le 1/2$.

Consider testing both subsets A_1 and A_2 . In case 1, one of the two tests will certainly be negative. In case 2, the probability that there is a negative test is at most 1/2 (since this only occurs if all d defectives lie in the same subset).

Furthermore, if we repeatedly and independently partition A by using the above coin-tossing procedure r times, the outcomes will be independent between partitions. Hence, our decision rule is simply to ask 'did we see r negative tests?'. In case 1, this certainly happens, and in case 2, the probability that this happens is at most $1/2^r$. In other words, repeatedly randomly partitioning A in this way allows us to efficiently distinguish cases 1 and 2. This allows us to eventually partition the full set of items $\{1, 2, \ldots, n\}$ into subsets, each of which contains exactly one defective with high probability, so that k is successfully identified.

A standard information-theoretic argument shows that, with no prior information on the number of defectives, to estimate the exact value of k with zero error probability will require at least $\log_2(n+1)$ tests. In this sense, the question of the optimal order of the number of tests required for exact recovery remains open. Indeed, we note that individual testing of every item will give the exact number of defectives in n tests, which outperforms Cheng's bound (5.3) in the regime where $k = \Theta(n)$.

However, as argued by Falahatgar *et al.* [62], the requirement to know the number of defectives *exactly* may be unnecessarily restrictive. They developed a four-stage adaptive algorithm, for which they were able to prove that that an $O(\log \log k)$ expected number of tests achieves an *approximate recovery* criterion with high probability [62, Theorem 15]. The algorithm works by successively refining estimates, with each stage creating a better estimate with a certain probability of error. The first stage finds an estimated number of defectives that (with high probability) lies in the interval (k, k^2) , and later stages tighten this to $(k\epsilon^2, k/\epsilon^2)$ to (k/4, 4k) to $((1 - \delta)k, (1 + \delta)k)$, using binary search.

By tuning the performance of the algorithm of [62], Bshouty *et al.* [23] were able to improve the performance guarantee by a constant factor, obtaining the following result [23, Theorem 8].

Theorem 5.6 (Approximate adaptive defective counting). For any c > 1, $\delta \in (0, 1)$ and $\epsilon \in (0, 1)$, there exists a four-stage adaptive algorithm providing an estimate of k that, with probability at least $1 - \epsilon$, lies in the range $((1 - \delta)k, (1 + \delta)k)$, using an expected number of at most

$$(1 - \epsilon + \epsilon^c) \log_2(\log_2 k) + O\left(\sqrt{\log\log k}\right) + O\left(\frac{c}{\delta^2} \log \frac{1}{\epsilon}\right).$$
(5.4)

Taking c arbitrarily large gives a leading order term which is arbitrarily close to $(1 - \epsilon) \log_2 (\log_2 k)$. This result is essentially optimal, since [62, Theorem 16] previously used Fano's inequality to prove an information-theoretic lower bound showing that any such algorithm requires at least $(1 - \epsilon) \log_2 (\log_2 k) - 1$ tests.

A comparison between the $\log_2(n+1)$ converse result for exact recovery and the significantly tighter $O(\log \log k)$ approximate recovery bound of Theorem 5.6 indicates that the criterion for successful recovery consistently makes a significant difference in this case (in contrast to the more complicated situation described in Theorem 5.1 above). Note that since any subsequent group testing strategy to estimate \mathcal{K} typically requires $\Theta(k \log_2 \frac{n}{k})$ tests, it is highly desirable to use $o(k \log_2 \frac{n}{k})$ tests in the defective-counting stage, and this is achieved in Theorem 5.6 but not Theorem 5.5 (unless $\log k \ll \log n$).

5.3.2 Nonadaptive testing

One challenge associated with creating nonadaptive algorithms to count defectives is that (without further information) any value of $k \in [0, n]$ is possible. Constructions based on (5.2) for a particular $p(\ell)$ will struggle to distinguish between putative values k_1 and k_2 that are both far from ℓ . As a result, Damaschke and Muhammad [45, Section 4] propose a geometric construction, by dividing the range of tests into subintervals of exponentially increasing size and using a series of $p(\ell)$ values tailored to each subinterval.

To be more precise, the (nonadaptive) algorithm of [45] constructs parallel group tests indexed by integers t. Each item lies in the t-th test independently with probability

$$p_t := 1 - \left(1 - \frac{1}{n}\right)^{b^t},\tag{5.5}$$

for some fixed positive b > 1. Again using (5.1), this means that each test is negative with probability $q_t := (1 - 1/n)^{b^t k}$. Hence, if t^* is the largest index of a negative pool, we may imagine that $q_{t^*} \simeq 1/2$ and invert this to construct an estimate of k. More precisely, [45] propose an offset of this, taking

$$\widehat{k} = -\frac{1}{b^{t^*-s}\log_2\left(1-\frac{1}{n}\right)},$$
(5.6)

for an integer s. The following result [45, Theorem 4.3] shows that (5.6) satisfies certain success criteria.

Theorem 5.7 (Approximate nonadaptive defective counting). For a given $value^2 \ b \in (1,2]$ and integer s, the estimate \hat{k} of (5.6) can be formed using $\log_b n$ tests overall such that:

- 1. The probability $\mathbb{P}(\hat{k} \leq k) = O(\frac{1}{2^{b^s} \log b}),$
- 2. The expectation $\mathbb{E}(\hat{k}/k) \leq b^s F(b)$ for a certain explicit function F. This function F is monotone increasing in b, with F(b) < 1.466 for all $b \leq 2$.

Observe that the first part bounds the probability that the estimate \hat{k} underestimates k, and the second part shows that \hat{k} overestimates k by at most an explicit constant factor on average.

Returning to the question of universality of group testing (that is, whether we can recover the defective set \mathcal{K} with no prior knowledge of k), we can regard Damaschke and Muhammad's algorithm [45] as the first (pre-processing) stage of a two-stage universal algorithm. In the second stage, we can use their estimate

²We assume an upper bound $b \leq 2$ to simplify the theorem statement, but this could be replaced by any absolute constant.

of k to determine \mathcal{K} using the COMP algorithm under Bernoulli testing with parameter $p = 1/\hat{k}$. Assuming that the number of tests in the second stage behaves as $\Theta(k \log \frac{n}{k})$, the $O(\log n)$ requirement of the first stage is negligible. However, while we know that COMP attains a positive rate when \hat{k} is within a constant factor of k (see Remark 2.3 above), Theorem 5.7 would need to be strengthened to establish that this holds with probability approaching one. The above theorem statement only guarantees a fixed target success probability (e.g., 0.99).

5.3.3 Discussion

It is worth mentioning a fundamental limitation regarding the quest for universality: If we require the test design to be completely nonadaptive, then achieving a positive rate when $k = \Theta(n^{\alpha})$ for some α precludes achieving a positive rate for $\alpha' < \alpha$. This is because the former requirement needs $n = \Omega(n^{\alpha} \log n)$ by the counting bound, and any such scaling on n gives zero rate for $\alpha' < \alpha$. Hence, having multiple stages (or being fully adaptive) is essential to universally attaining a positive rate.

On the other hand, if the number of defectives is known to be upper bounded by some known value k^* , then under Bernoulli testing with $p = 1/k^*$, the analysis of COMP (*cf.*, Section 2.3) leads to vanishing error probability with $T = O(k^* \log n)$ tests, even if the true value of k is much smaller than k^* . More specifically, this can be seen by setting $p = 1/k^*$ in (2.7), upper bounding $k \leq k^*$, and continuing the analysis with k^* in place of k. Therefore, we still have guarantees on the performance when only an upper bound on k is known, but we pay a penalty in the number of tests if that bound is loose.

This notion of universal group testing can be viewed as a counterpart to information-theoretic problems of universal source coding, where one does not have access to the underlying distribution of the source. A prominent example of an adaptive universal source coding algorithm is that of Lempel and Ziv, which achieves asymptotically optimal compression for any stationary ergodic source by parsing strings into trees (e.g., see [41, Section 13], [110, Section 6.4]).

Of course, there may be uncertainty regarding the group testing setup in a broader sense than simply a lack of knowledge of the number of defectives k. For example, in the noisy settings of Chapter 4.4, we may lack information regarding the parameters of the particular group testing model, or even which model applies. The problem of decoding with no knowledge of the model was referred to as 'blind group testing' in the recent work of Huleihel *et al.* [88], who proved universal variants of the information-theoretic joint and separate decoding rules (see Sections 4.4 and 3.5 respectively). In the sparse regime with $\alpha \to 0$, they show that their decoders achieve the same asymptotic performance as when the channel is known. An earlier work of Malyutov and Sadaka [120] showed such a result in the very sparse regime k = O(1).

Again, we can connect this with classical information-theoretic results, namely, for the problem of universal channel coding. Here a transmitter seeks to send a message over a noisy channel, despite not having precise channel statistics other than a guarantee that its capacity exceeds the transmission rate. The maximum empirical mutual information decoder (e.g., see [42, p. 100]) is the most well-known decoding method for this scenario, and such a decoder was in fact adopted for group testing in [120]. The decoder adopted in [88] is slightly different, but still based on empirical probability measures.

5.4 Sublinear-time algorithms

The decoding algorithms such as COMP and DD studied in Chapters 2 and 3 are efficient, in the sense that they operate in time O(nT). However, in the case that n is extremely large, or practical considerations require a very fast decoding rule, it is of interest to seek algorithms that reduce this runtime further.

To address this question, a recent line of works has considered *sublinear-time* algorithms that run in time that is linear or polynomial in $k \log n$, rather than in n. Since even specifying the defective set requires $k \log_2 n$ bits, one cannot improve on $O(k \log n)$ scaling.

To our knowledge, the study of sublinear-time decoding for group testing was initiated by Cheraghchi [35], and also pursued in the early works of [92, 127]. The latter works focused on the noiseless zero-error setting, leading to algorithms that require $T = O(k^2 \log n)$ tests and run in time $O(T^c)$ for some c > 1. The work of [35] additionally considered the presence of adversarial noise.

Our focus in this manuscript is on the small-error regime, as opposed to zero-error, and we therefore focus on more recent algorithms targeted at this setting. We immediately see that we cannot rely on the main ideas used in Chapters 2 and 3; for instance:

- Merely traversing the entries of a Bernoulli test matrix requires $\Omega(nT)$ time. Structured test matrices often permit faster computation, but the only structure inherent in the Bernoulli(p) case is sparsity, and there are still $\Omega(n \log n)$ entries equal to one in the case that $T = \Omega(k \log n)$ and $p = \Theta(\frac{1}{k})$.
- Both COMP and DD use the idea of marking items as nondefective if they appear in a negative test. However, individually marking n k items (or even just a constant fraction thereof) as nondefective already requires linear time.

The first observation suggests either using a highly structured test design, or designing a scheme where the decoder does not need to read the entire test matrix. The second observation suggests that achieving sublinear runtime requires using a decoding algorithm that positively identifies defective items, rather than ruling out nondefective items.

We note that the notion of 'sublinear time' here applies purely to the decoding. Indeed, if we assume that placing an item in a test takes constant time, then *encoding* obviously requires at least linear time in total, if each item is tested at least once. Thus, sublinear time algorithms will be of interest in the case that the encoding work naturally parallelizes over the n elements themselves.

In this section, we discuss two schemes for group testing with sublinear-time decoding and arbitrarily small error probability:

SAFFRON [104] is a scheme for nonadaptive noiseless testing. It requires a number of tests and runtime both of order $O(k \log k \log n)$. We also discuss a partial recovery result, and briefly mention a variant for noisy testing.

GROTESQUE [25] is a scheme with three variants: adaptive, two-stage, and nonadaptive. All three variants work for both noiseless testing and noisy testing. The adaptive variant performs $O(k \log n)$ tests and requires $O(k \log n)$ runtime, both of which are the optimal scaling, while the twostage variant achieves a positive rate for some scaling regimes.

5.4.1 SAFFRON

SAFFRON is a scheme for nonadaptive group testing with sublinear complexity due to Lee, Pedarsani and Ramtin [104]. We present here the simple 'singleton-only SAFFRON' version of the scheme.

The basic idea is as follows: The T tests are split into 'bundles' of size 2m, where $m = \lceil \log_2 n \rceil \sim \log_2 n$. Each item is chosen to either 'appear' or 'not appear' in each bundle. Items appear in bundles according to an outer Bernoulli design, where each item appears in each bundle independently with probability p.

If item *i* it does not appear in a given bundle, then it is absent from all 2m tests in that bundle. If item *i* does appear in a given bundle, it is placed in the tests within that bundle that correspond to the 1s in the vector $(\mathbf{b}(i), \overline{\mathbf{b}(i)}) \in \{0, 1\}^{2m}$, where $\mathbf{b}(i) \in \{0, 1\}^m$ is the binary expansion of the number *i*, and $\overline{\mathbf{b}(i)} = \mathbf{1} - \mathbf{b}(i)$ is $\mathbf{b}(i)$ with the 0s and 1s reversed. Note that since the vector $(\mathbf{b}(i), \overline{\mathbf{b}(i)})$ always has weight *m*, any item appearing in a bundle is in exactly *m* tests within that bundle.

The key to SAFFRON is in the decoder. When considering the outputs from a given bundle of 2m tests, we first look at the the weight of those outputs – that is, the number of positive outcomes within the bundle. If the weight is 0, then no defective items appeared in the bundle; if the weight is exactly m, then precisely one defective item appeared in the bundle; if the weight is greater than m, then two or more defective items appeared in the bundle. The simplified SAFFRON decoder considers only those bundles containing precisely one defective. The first m outputs from such a bundle give the binary expansion of the label of the defective item, which is therefore immediately identifiable. Repeating this process for each bundle collects a number of defective items, which form our estimate of the defective set.

The key point here is that the SAFFRON decoder first *detects* a bundle containing exactly one defective item, by calculating the output weight, then affirmatively *identifies* that defective item, using the binary expansion. Thus, it does not rely on ruling out nondefective items, which inevitably takes at least linear time. Note also that while it would take more than linear time to read the Bernoulli outer design, it is not necessary to do so, as defective items identify themselves through their binary expansion.

We then have the following result:

Theorem 5.8. Consider standard nonadaptive group testing with n items, k defectives, and T tests. Singleton-only SAFFRON succeeds at exact recovery with vanishing error probability provided that

$$T \ge (1+\delta) 2e k \ln k \log_2 n$$

for some $\delta > 0$.

5.4. SUBLINEAR-TIME ALGORITHMS

Furthermore, we have the following partial recovery result: SAFFRON finds at least $(1 - \gamma)k$ defective items and no false positives with error probability tending to 0 provided that

$$T \ge (1+\delta) 2 \mathbf{e} \, k \ln\left(\frac{1}{\gamma}\right) \log_2 n$$

for some $\delta > 0$.

(The first part of the above theorem is Theorem 4.2 of [104]. The second part is not explicitly stated there, but follows from the same argument.)

We note the rate of SAFFRON in the sparse regime when $k = \Theta(n^{\alpha})$ for $\alpha \in (0, 1)$: The exact recovery result has logarithmic factor more tests than the optimal scaling, so has rate 0. The partial recovery result has a positive rate for fixed $\gamma \in (0, 1)$ of

$$\frac{1}{2e\ln\frac{1}{\gamma}}(1-\alpha) \simeq \frac{0.184}{\ln\frac{1}{\gamma}}(1-\alpha),$$

although this rate tends to 0 as $\gamma \to 0$.

Proof sketch. We sketch a proof based on the coupon collector problem. Write B for the number of bundles, recalling that $T = 2mB \sim 2B \log_2 n$. By picking the Bernoulli parameter as p = 1/k, we maximize the average number of bundles containing exactly one defective, and by standard concentration bounds the actual number is close to the resulting average $e^{-1}B$ with high probability.

For exact recovery, we need to 'collect' all k defective items. The standard coupon collector problem states that we require $k \ln k$ such bundles to collect the k items (see Remark 2.2). Hence, we need $e^{-1}B \sim k \ln k$, and thus $T \sim 2e k \ln k \log_2 n$.

For the partial recovery problem, another standard coupon collector result states that that collecting $(1 - \gamma)k$ coupons out of k requires $k \ln(1/\gamma)$ such bundles. The result then follows in the same way.

For each bundle, the outputs are read in time $\Theta(\log n)$, the weight computed in time $\Theta(\log n)$, and the single defective – if there is one – identified in time $\Theta(\log n)$. Hence, the running time for the decoder is $\Theta(B \log n) = \Theta(T)$, which is $\Theta(k \log k \log n)$ for exact recovery and $\Theta(k \log(1/\gamma) \log n)$ for partial recovery. The latter of these is again order-optimal for fixed γ , but not in the limit as $\gamma \to 0$.

We re-iterate that the above result concerns the simplified 'singleton-only' SAFFRON scheme; the full SAFFRON scheme of [104] improves the constant factors in the results of Theorem 5.8. When a bundle contains two defective items, one of which has been identified elsewhere in the 'simplified' manner, they show that the second defective can be then also be identified with high probability. They also replace the outer Bernoulli design with a design with constant bundles-per-item.

The authors also give a 'robustified SAFFRON' for noisy group testing. Here, the vectors $(\mathbf{b}(i), \overline{\mathbf{b}(i)})$ are extended with parity-check bits of a positiverate code in order to provide robustness to noise. The resulting scheme is very similar to the nonadaptive variant of GROTESQUE below.

5.4.2 GROTESQUE

In this subsection, we give an overview of a recent sublinear-time algorithm called GROTESQUE (Group Testing, Quick and Efficient) due to Cai, Jahang-oshahi, Bakshi and Jaggi [25]. This approach crucially uses expander codes [151] in its construction, thus highlighting that practical channel coding techniques (e.g., see [130]) can play a key role in group testing constructions. This complements the fundamental limits presented in Chapter 4, which were proved using information-theoretic methods.

Overview of results

There are three variations of GROTESQUE with different guarantees on the number of tests and decoding runtime, corresponding to the fully adaptive, two-stage adaptive, and nonadaptive settings. We first summarize the respective performance guarantees, and then give an overview of the algorithms themselves.

Theorem 5.9. There exists an adaptive variant of GROTESQUE using $O(\log n)$ stages of adaptivity that achieves vanishing error probability, performs $O(k \log n)$ tests and requires $O(k \log n)$ decoding time.

Observe that this result attains the best scaling laws possible when $k = \Theta(n^{\alpha})$ with $\alpha < 1$. In particular, the algorithm achieves a positive rate; however, the rate itself may be low according to the current proof, which does not optimize the constant factors.

Theorem 5.10. There exists a nonadaptive variant of GROTESQUE that achieves vanishing error probability with $O(k \log n \log k)$ tests and $O(k(\log n + \log^2 k))$ decoding time.

Observe that the number of tests matches that of SAFFRON up to constant factors. In particular, although the rate is zero, the scaling laws are only a log factor away from optimality. While it may seem unusual for the number of tests to exceed the decoding time (e.g., when $k = O(\log n)$), the idea is that the algorithm can "adaptively" decide which test outcomes to observe, and ultimately leave some tests unobserved.

Theorem 5.11. The two-stage adaptive variant of GROTESQUE achieves vanishing error probability with $O(k(\log n + \log^2 k))$ tests and $O(k(\log n + \log^2 k))$ decoding time.

This result improves on the number of tests used by the nonadaptive algorithm, and achieves a positive rate whenever $\log^2 k = O(\log n)$.

We briefly mention that all of the above guarantees hold not only in the noiseless setting, but also for the symmetric noise model with a fixed crossover probability in $(0, \frac{1}{2})$.

Overview of algorithm

The basic building block of all three variants of the algorithm are two types of 'tests' (in the general sense of the word, rather than the sense of a single group test) that operate on subsets of $\{1, \ldots, n\}$, described as follows.

Multiplicity test A multiplicity test considers a subset S of size n' < n, and only seeks to establish whether the number of defective items in the subset is 0, 1, or more than 1. To do this, we perform $T_{\text{mul}} = O(\log n)$ tests, where each item in S is included in each test independently with probability $\frac{1}{2}$. It is easy to show (see also Remark 5.1 above) that the following holds for each such test:

- If S has no defective items, the output must be 0 (noiseless case), or have a probability strictly less than $\frac{1}{2}$ of being 1 (noisy case).
- If S has one defective item, the output is equal to 0 or 1 with probability exactly $\frac{1}{2}$ each.
- If S has more than one defective item, then the output equals 1 with probability at least $\frac{3}{4}$ (noiseless case), or with probability strictly higher than $\frac{1}{2}$ (noisy case).

Therefore, by standard exponential concentration bounds, we can correctly categorize S into these three categories with probability at least $1 - O(\frac{1}{n^c})$ (for any constant c > 0) using $O(\log n)$ tests.

Notice that the reason this procedure can be done efficiently is that we pay no attention to which items are included in each test; we merely count the number of positive and negative test outcomes.

Localization test After a multiplicity test is performed on a subset S, we only continue to this step if the set is found to contain exactly one defective item. If this is indeed the case, we perform a *localization test* to deduce the index $i \in \{1, \ldots, n\}$ of that defective item.

To do this, we perform another set of $T_{\text{loc}} = O(\log n)$ tests on S, but this time we use a structured 'test sub-matrix' of size $T_{\text{loc}} \times |S|$. Specifically, we let the columns of this matrix be the codewords of an expander code [151]. We do not give the details of such a code, but instead highlight its desirable properties:

- The decoding time is linear in the block length (i.e., $O(\log n)$);
- The error probability decays exponentially in the block length (i.e., $O(n^{-c})$ for some c > 0);
- The rate is constant (i.e., one out of *n* items can be reliably identified with a block length $O(\log n)$);
- The code is robust to independent random bit flips (i.e., symmetric noise).

These properties suffice to perform a single localization test sufficiently reliably using $O(\log n)$ tests and $O(\log n)$ runtime.

In SAFFRON above, the bundles consisting of binary expansions vectors work a lot like the multiplicity and localization step here: A bundle having output weight exactly m certifies that it contains exactly one defective (multiplicity test with $T_{\text{mul}} = 2m \sim 2 \log_2 n$), and reading off the binary expansion 'localizes' the defective item (with no extra steps).

With the preceding building blocks in place, we can now describe the three variations of the algorithm.

Adaptive algorithm The adaptive algorithm uses $J = O(\log n)$ stages of adaptivity, with all stages except the last using a common procedure. Specifically, the goal of the first J - 1 stages is to identify all except at most $\log_2 k$ defective items. Letting k_i denote the number of unresolved defective items before the *i*-th stage, we randomly partition the $n - k + k_i$ items (excluding resolved defectives) into $2k_i$ groups, and perform a multiplicity test on each such group.

By standard concentration via McDiarmid's inequality [122], it can be shown that with high probability, a constant fraction of the groups contain a single defective item. Assuming the multiplicity tests are successful (which occurs with high probability), all such groups are identified, and the corresponding defective item can then be found via a localization test.

When the number of remaining defectives k_i falls far below $\log_2 n$, the desired concentration behaviour starts to fail to hold. To address this, in the final stage, we form $O((\log k)^2 \log \log k)$ groups, each containing $O(\frac{n}{\log k})$ unresolved items chosen uniformly at random. These choices of scaling laws, with suitably-chosen implied constants, ensure that each unresolved defective appears in at least one group by itself with high probability. As a result, we can identify these remaining items via multiplicity and localization tests as above.

By the fact that the number of unresolved defectives decays geometrically in the first J-1 stages, it can be shown that these stages collectively only require $O(k \log n)$ tests and runtime. The final stage requires $O((\log k)^2 \log \log k \log n)$ tests and runtime, which is strictly smaller than $O(k \log n)$.

Nonadaptive algorithm The simplest way to make the algorithm nonadaptive is to note that, since the first stage identifies a random constant fraction of the defective items, repeating that stage independently $O(\log n)$ times is enough to identify all defective items with high probability. This approach gives the $O(k \log k \log n)$ number of tests stated in Section 5.4.2, but requires $O(k \log k \log n)$ runtime instead of the improved $O(k(\log n + \log^2 k))$. To achieve the latter, one adopts a more sophisticated approach that adaptively chooses which tests to observe; we refer the reader to [25] for details.

Two-stage algorithm Once the previously-mentioned guarantees of the nonadaptive algorithm are in place, analysing the two-stage algorithm is straightforward. In the first stage, one randomly partitions the n items into k^3 bins. Since there are k defective items, a standard "birthday paradox" argument (see for example [65, p. 33]) reveals that with high probability, each such bin contains either 0 or 1 defective items.

In the first stage, a 'grouped group testing' procedure is applied with k^3 'super-items'. Each super-item corresponds to an entire bin, and testing a superitem amounts to including all the bin's items in the test simultaneously. Using the above nonadaptive algorithm accordingly with k^3 in place of n, we see that we can reliably identify the k defective bins using $O(k \log^2 k)$ tests and runtime. In the second stage, we simply apply the localization procedure separately to each defective bin, thereby identifying the k defective items using $O(k \log n)$ tests and runtime.

Discussion

The GROTESQUE algorithm, as described above, assumes exact knowledge of k. However, as highlighted in [25], it can be adapted to the case that k is only known up to a constant factor. As we saw in Section 5.3, such knowledge can be attained with one extra stage of adaptivity using only $O(\log n)$ tests.

A subtle point is that the computational requirements of translating a codeword in the expander code to an index in $\{1, \ldots, n\}$ were ignored above. The justification for this is that the required computation can be done as *preprocessing*, which is done completely offline. Specifically, one can construct a binary tree whose branches correspond to bits in the codeword, and whose leaves are given the appropriate labels in $\{1, \ldots, n\}$. This tree can be constructed in time O(n). Given access to this tree and a codeword of interest, the decoder can use the codeword bits to traverse the tree and find the corresponding label at the leaf in time $O(\log n)$. (The above-described SAFFRON algorithm, on the other hand, does not require preprocessing.)

5.5 The linear regime

For the majority of this survey, we have focused on the regime where the number of defective items k scales as k = o(n), and specifically when $k = \Theta(n^{\alpha})$ for $\alpha < 1$. However, for many real-world applications, it may be more realistic to assume that each item has a *constant* probability of being defective as $n \to \infty$, rather than tending to 0. This is the regime we consider in this section.

In short, we are interested in the asymptotic behaviour of group testing where $k = \Theta(n)$. It will turn out that, in contrast to the sparse regime $k = \Theta(n^{\alpha})$ with $\alpha < 1$, the constant term in front of the *n* is important; thus, we will consider a limiting regime where $k \sim \beta n$, by which we mean that $k/n \to \beta$, for some constant $\beta \in (0, 1)$.

The theory of group testing in this regime turns out to be decidedly different to the sparse regime studied throughout the monograph. Note that (see for example [39, p. 1187]) in contrast to (1.11) the term $\log_2 \binom{n}{k}$ from the counting bound (Theorem 1.1) behaves in this regime as

$$\log_2 \binom{n}{k} \sim nh\left(\frac{k}{n}\right) \sim nh(\beta),\tag{5.7}$$

which is linear in n. (Here, as before, h is the binary entropy.) Hence, for algorithms having a nonzero rate, we seek a number of tests scaling as T = O(n) = O(k). In this regime, algorithms and designs requiring $T = \Omega(k \log n)$ tests, as we found before, will have rate 0. Moreover, we see here that simply testing each item individually in T = n tests gives a positive rate of

$$\frac{\log_2\binom{n}{k}}{T} = \frac{\log_2\binom{n}{k}}{n} \to h(\beta).$$
(5.8)

(In fact, in the combinatorial setting, where k is known, we only require T = n-1 tests, since we will know whether or not the final item is defective by whether we have found k - 1 or k defectives so far. This still has rate $h(\beta)$, of course. Henceforth we will use the word 'optimal' to mean 'has optimal rate' to avoid considering such 'second-order' behaviour.)

Combining (5.8) with the counting bound, we see that the capacity $C = C(\beta)$ (or zero-error capacity C_0) of group testing in the linear regime is bounded by

$$h(\beta) \le C(\beta) \le 1.$$

In fact, we shall see in this section that for nonadaptive testing, individual testing is optimal, and so we have equality with the lower bound $C(\beta) = C_0(\beta) = h(\beta)$. Further, even for adaptive testing, individual testing is optimal for large β , but can be improved on for small β .

In the rest of this section, we briefly discuss results for the following four types of group testing. Recall that in the combinatorial setting we have exactly k = k(n) defectives, with $k/n \rightarrow \beta$, while under the i.i.d. prior each item is independently defective with probability β .

- Nonadaptive zero-error combinatorial Individual testing is optimal for all $\beta \in (0, 1)$, so the capacity is $C_0(\beta) = h(\beta)$.
- **Nonadaptive small-error i.i.d.** Individual testing is optimal for all $\beta \in (0, 1)$, so the capacity is $C(\beta) = h(\beta)$.
- Adaptive zero-error combinatorial Individual testing is optimal for $\beta \geq 1 \log_3 2 \approx 0.369$ giving $C_0(\beta) = h(\beta)$, and this is conjectured to be true for all $\beta \geq 1/3$. For $\beta < 1/3$, there are algorithms giving rates of at least $0.9 > h(\beta)$, so individual testing is suboptimal.
- Adaptive small-error i.i.d. Let $\beta^* = (3 \sqrt{5})/2 \approx 0.382$. Individual testing is optimal for $\beta \geq \beta^*$ giving $C(\beta) = h(\beta)$. For $\beta < \beta^*$, there are algorithms giving rates of at least $0.95 > h(\beta)$, so individual testing is suboptimal.

5.5.1 Nonadaptive testing

We begin with the nonadaptive cases. That individual testing is optimal for the nonadaptive zero-error combinatorial setting follows immediately from the results discussed in Section 1.6. That the same is true for the small-error setting with a combinatorial prior was shown by Aldridge [5]. (This result improved on an earlier converse result of Agarwal, Jaggi and Mazumdar [2].)

Theorem 5.12. Consider nonadaptive group testing with an i.i.d. prior where each of the n items is independently defective with a given probability $\beta \in (0, 1)$, independent of n. Suppose we use T < n tests. Then there exists a constant $\epsilon = \epsilon(\beta) > 0$, independent of n, such that the average error probability is at least ϵ .

The key idea of [5] is the following: Suppose some item *i* is *totally disguised*, in that every test containing *i* also contains a defective item distinct from *i*. Then every test containing *i* is positive, no matter whether *i* is defective or nondefective. Thus, we cannot know whether *i* is defective or not: We either guess that *i* is defective, and are correct with probability β ; guess that *i* is nondefective, and are correct with probability $1 - \beta$; or take a random choice between the two. Whichever way, the error probability is bounded below by the constant min{ β , $1 - \beta$ }, which is nonzero for $\beta \in (0, 1)$. Thus, we can attain a converse bound by showing that, again with probability bounded away from 0, there is such a totally disguised item i. The probability that item i is totally disguised is bounded by

$$\mathbb{P}(D_i) \ge \prod_{t:x_{ti}=1} \left(1 - (1 - \beta)^{w_t - 1} \right), \tag{5.9}$$

where w_t is the number of items in test t (that is, the weight of test t). The bound (5.9) can easily be shown using the FKG inequality [5, Lemma 4]. (An alternative elementary but longer proof is given in [2, Lemma 4].)

The proof of Theorem 5.12 given in [5] first shows that when T < n one can assume, without loss of generality, that there are no tests of weight 0 or 1. It then uses (5.9) to show that, for any design with $w_t \ge 2$ for all t, the mean probability $\mathbb{P}(D_i)$ of an item being totally disguised, averaged over all items i, is bounded away from 0. Hence, *some* item certainly has a probability of being totally disguised which is bounded away from zero, thus proving the theorem.

While Theorem 5.12 shows the error probability is bounded away from 0, the given bound on the error probability is very small for small β , say $\beta < 0.1$ [5]. Thus, in applications, for a given *n*, rather than in a limiting regime, it might be that a desired small error tolerance can be achieved with fewer than *n* tests. Further work on 'finite size' group testing might help resolve this. For example, Wadayama [162] suggests the use of doubly regular designs may be useful in this regime (although some results of [162] are incorrect [161, 5]).

5.5.2 Adaptive testing

We now turn to adaptive testing. Following Aldridge [8], we can look at generalized binary splitting algorithms, such as that of Hwang [89] described in Section 1.5. Here we consider the following variant.

Algorithm 5.1. The following algorithm finds the defectivity status of every item in a set. The algorithm depends on a parameter m; we pick $m = 2^s$ to be a power of 2 here for convenience.

- 1. Choose a subset of m items say, the first m items. Test this set.
 - (a) If the test is negative, we find $m = 2^s$ nondefective items in 1 test.
 - (b) If the test is positive, perform binary splitting (Algorithm 1.1); we find 1 defective item and between 0 and m-1 nondefective items in $1 + \log_2 m = s + 1$ tests.

Remove any items whose statuses are discovered.

2. Repeat step 1 until no items remain.

We proceed by discussing the zero-error and small-error settings separately.

Zero-error combinatorial setting For the purposes of the zero-error criterion, we take a worst-case analysis and can assume we are always unlucky in step 1(b) and find 0 nondefective items. Thus, in each stage we find either 1

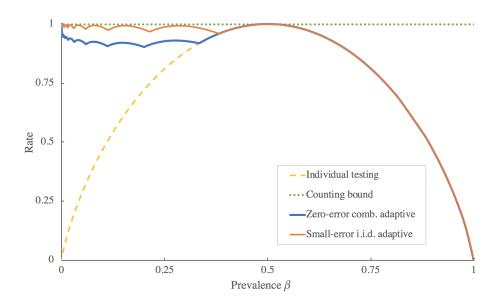


Figure 5.2: A graph showing some rates of group testing in the linear regime $k \sim \beta n$: an achievable rate of combinatorial zero-error adaptive testing (5.10); an achievable rate of small-error adaptive testing with an i.i.d. prior (5.12); the rate $H(\beta)$ of individual testing, which is the capacity of nonadaptive testing (Theorem 5.12); and the counting bound $C \leq 1$.

defective in s + 1 tests or 2^s defectives in one test, where $s = \log_2 m$. We see that the number of tests required is

$$T \sim (s+1)k + \frac{1}{2^s}(n-k) \sim \left(\frac{1}{2^s} + \left(s+1-\frac{1}{2^s}\right)\beta\right)n.$$
(5.10)

The resulting rate achieved by this algorithm is shown in Figure 5.2. We observe that there are numerous 'bumps' with endpoints at locations where the optimal value of s in (5.10) changes, owing to the fact that s needs to be integer-valued. We obtain a rate of at least 0.9 for all $\beta \leq 1/2$.

We see that setting $m = 2^0 = 1$ recovers individual testing, requiring T = n tests. Setting $m = 2^1 = 1$, we see that we outperform individual testing when

$$\frac{1}{2} + \left(1+1-\frac{1}{2}\right)\beta < 1$$

which is precisely when $\beta < 1/3$. That individual testing is suboptimal for $\beta < 1/3$ was first shown by Hu, Hwang and Wang [87], and was also noted in [67]. Hu, Hwang and Wang [87] conjecture that this is the best possible, in the sense that individual testing is optimal for $\beta \geq 1/3$. The best result in this direction is by Riccio and Colbourn [129], who show that individual testing is optimal for $\beta \geq 1 - \log_3 2 \approx 0.369$.

Small-error i.i.d. setting By analysing the average-case behaviour of this binary splitting algorithm, it can be shown that step 1(b) learns, on average,

the status of

$$E = \sum_{j=1}^{m} j\beta (1-\beta)^{j-1} + m(1-\beta)^{m}$$

= $\frac{1}{\beta} (1+m(1-\beta)^{m+1} - (m+1)(1-\beta)^{m}) + m(1-\beta)^{m}$ (5.11)

items. We can then show (see [8]) that the average number of tests required by this binary splitting algorithm is

$$T_{\rm av} \sim \frac{1 + \left(1 - (1 - \beta)^m\right)s}{E}n.$$
 (5.12)

The corresponding achievable rate is shown in Figure 5.2.

Zaman and Pippenger [171] adopt a similar algorithm but allow m to be any integer, not just a power of 2, and use an optimal Huffman code to perform the binary splitting. Under such a Huffman code, the a defective item will be found in either $\lfloor \log_2 m \rfloor$ or $\lceil \log_2 m \rceil$ tests. After optimising over all integers m, Zaman and Pippenger show that this algorithm is optimal among a subset of adaptive algorithms called *nested* algorithms.

In [8], the above findings are combined with a concentration argument to show that one requires no more that $(1+\epsilon)T_{\rm av}$ with probability arbitrarily close to one for *n* sufficiently large. Note from Figure 5.2 that we achieve rates of at least 0.95 for all $\beta \leq 1/2$.

Again, setting $m = 2^0 = 1$ recovers individual testing. Setting $m = 2^1 = 2$ recovers an algorithm of Fischer, Klasner and Wegenera [67], which, as they note, outperforms individual testing when $\beta < \beta^* = (3 - \sqrt{5})/2 \approx 0.382$. Note that $H((1 - \beta)^2) > H(1 - \beta)$ precisely when $\beta < \beta^*$, so intuitively $\beta < \beta^*$ is the regime where a test of two items is 'more informative' than a test of one item. Fischer, Klasner and Wegenera combine this observation with a converse result showing that this is best possible, since individual testing is optimal for $\beta \ge \beta^*$ [67].

5.6 Group testing with prior statistics

5.6.1 Prior defectivity model

In Section 1.1, we discussed the distinction between the combinatorial prior (every defective set of size k is equally likely) and i.i.d. prior (every item is defective with the same probability p). Both of these models have the common feature of exchangeability of items: We can swap the labels on any two items without affecting overall defectivity probabilities.

Although such a feature is attractive in some ways, it can also be unnecessarily restrictive. In particular, if certain items are *a priori* more likely to be defective than others, then we should ideally try to exploit this additional prior information. In this section, we describe some test designs and results along these lines. We focus on the setting described in the following definition.

Definition 5.1 (Prior defectivity model). Each item *i* has a (known) prior probability $p_i \in [0, 1]$ of being defective, and individual items are defective independently of one another.

For example, this could model a situation where different individuals have a particular level of immunity to infection according to their genetics and date of vaccination. In the following, we assume that all of the values of p_i are known exactly, though we expect the resulting techniques to work well even when they are only known approximately.

Under the model in Definition 5.1, the key metrics of success will be expressed in terms of the overall entropy $H := H(n) = \sum_{i=1}^{n} h(p_i)$ (where, as before, h denotes the standard binary entropy) and the mean $\mu := \mu(n) = \sum_{i} p_i$. A similar information-theoretic argument to that used to prove the counting bound (*cf.*, Theorem 1.1) shows that at least H tests are required to ensure that success probability tends to 1. As before, we will regard this counting bound as the benchmark for performance of any algorithms.

Recall that for any defectivity model, we write $\mathbf{U} = (U_1, \ldots, U_n)$ for a random vector which encodes the defectivity status of all the items, with U_i being the indicator function of the event that item *i* is defective, as in Definition 1.2. We make the following definition, which generalizes Definition 1.7 (since in the combinatorial case $H(\mathbf{U}) = \log_2 {n \choose k}$).

Definition 5.2. Given a random process generating the defectivity vector \mathbf{U} , and T tests, we define the *rate* to be

$$rate := \frac{H(\mathbf{U})}{T}.$$
(5.13)

Of course, one may wish to create richer models of defectivity under which **U** is generated. For example, one could imagine individuals represented by the vertices of some graph, and the probability of defectivity of an item being affected by the defectivity status of each individual's graph neighbours, perhaps according to a Markov process. However, such a model is beyond the scope of our discussion here.

We briefly describe the contributions of two specific papers here. In each case, the key idea is that, by grouping items with a similar value of p_i together, we can reduce the problem to one which behaves 'locally approximately' like the standard i.i.d. prior. The design of these algorithms can be understood in analogy with the design of lossless data compression algorithms. In this sense, one can design binary search trees that are balanced (with roughly equal probability on each branch to maximize the information gained from each test). These search trees can be understood in analogy with Huffman codes, which are known to achieve optimal lossless data compression (see for example [79]).

5.6.2 Adaptive testing

Kealy, Johnson and Piechocki [99] give a Hwang-type algorithm in the adaptive case, building on an earlier work of Li *et al.* [106] who developed the 'laminar algorithm' for the prior model (Definition 5.1). They discard very low probability items (which are unlikely to be defective anyway, so can be assumed nondefective without wasting tests). The remaining items are grouped together to form a collection of search sets S_j that contain items with $\max_{l,m\in S_j} p_l/p_m \leq \Gamma$ (for some Γ) and with total probability $\sum_{i\in S_j} p_i \geq 1/2$ wherever possible. Then, one can perform a binary search over each of these search sets S_j one by one.

Using this approach, [99, Theorem 3.9] gives a technical condition on p_i under which a rate of 1 (in the sense of Definition 5.2) is achievable in a regime where $\mu(n)/H(n) \to 0$. In other words, H plus a negligible number of tests suffice to make the success probability tend to 1. This algorithm can be viewed as the non-identical version of Hwang's generalized binary splitting algorithm [89], and this result is the non-identical version of Theorem 1.3.

5.6.3 Nonadaptive testing

In the nonadaptive setting, relatively less is known. As a baseline for the performance, we point out that if the number of defectives behaves as k(1+o(1)) with probability approaching one (as we should usually expect for growing k = k(n)due to concentration), then the sufficient number of tests proved for various algorithms in Chapter 2 (e.g., COMP and DD) remain valid. This is because the analysis of these algorithms was based on fixing a defective set of cardinality k and bounding the probability with respect to the randomness in the test design. Hence, other than the slight modification of k to k(1+o(1)) (which was discussed previously in Remark 2.3), the non-uniform prior does not impact the analysis. It should be noted, however, that using the same number of tests as the uniform setting does not amount to achieving the same rate; the rate can be much smaller for a given number of tests when $H(\mathbf{U}) \ll k \log_2 \frac{n}{k}$.

Nonadaptive test designs that introduce block structure into the test matrix were explored in [106]. The performance guarantee given for this approach does not quite amount to a positive rate, as the scaling achieved is $T = O(H(\mathbf{U}) \log n)$ rather than $T = O(H(\mathbf{U}))$. We refer the interested reader to [106] for further details, and instead focus our attention on providing evidence towards designs that achieve a positive rate, or even a rate of one.

To do so, we consider a simplified setting in which the items are arranged into disjoint groups G_1, \ldots, G_m whose union equals $\{1, \ldots, n\}$. Suppose that group j contains n_j items, each of which is defective with probability $\frac{k_j}{n_j}$. Motivated by the idea of using block designs [106], we can consider a simple approach in which we apply a standard group testing algorithm on each group of items separately.

Specifically, for group j, we fix a number of tests T_j and form a $T_j \times n_j$ i.i.d. Bernoulli test matrix in which each entry is positive with probability $\frac{\nu}{k_j}$, for some $\nu > 0$. We can study each such group using the techniques of the previous chapters, apply a union bound over the m groups to deduce an overall upper bound on the error probability, and note that the total number of tests is $T = \sum_{j=1}^{m} T_j$.

For instance, putting aside computational considerations, suppose that we use the SSS decoding algorithm that achieves a rate of one (in the standard setting) when $k = O(n^{1/3})$ (cf., Section 4.3). To simplify the analysis, we make the following assumptions:

- Both $n_j \to \infty$ and $k_j \to \infty$ as $n \to \infty$, with $k_j = O(n_j^{1/3})$. These assumptions readily yield that group j contains $k_j(1 + o(1))$ defectives with probability approaching one.
- The number of groups is bounded (i.e., m = O(1)), so if the error probability for each group vanishes, then so does the overall error probability.

In light of these observations and the fact that SSS achieves a rate of one when $k = O(n^{1/3})$, one can achieve vanishing error probability with a number of tests

satisfying

$$T = \sum_{j=1}^{m} \left(k_j \log_2 \frac{n_j}{k_j} \right) (1 + o(1)).$$
 (5.14)

We claim that this in fact corresponds to a rate of one in the non-uniform prior model. To see this, note that

$$H(\mathbf{U}) = \sum_{j=1}^{m} n_j h\left(\frac{k_j}{n_j}\right)$$
(5.15)

$$= \sum_{j=1}^{m} \left(k_j \log_2 \frac{n_j}{k_j} \right) (1 + o(1)), \tag{5.16}$$

where we have used $h(\alpha) = (-\alpha \log_2 \alpha)(1 + o(1))$ as $\alpha \to 0$.

It remains an interesting direction for future research to generalize the above approach to general values of (p_1, \ldots, p_n) and understand what rates can be achieved, both information-theoretically and with practical decoding techniques.

5.7 Explicit constructions

Throughout the monograph, we have focused on randomized test designs, in particular Bernoulli designs and near-constant column weight designs. The sublinear-time algorithms described in Section 5.4 also use randomization in the design stage. The understanding of *explicit deterministic constructions* that achieve vanishing error probability, by contrast, is only in its early stages. In this section, we give an overview of some progress in this direction.

In the zero-error setting, several explicit constructions have been studied. A prominent early example was provided by Kautz and Singleton [98], and achieves zero-error reconstruction in the noiseless setting with $T = O(k^2 \log n)$ tests. A related but more recent construction due to Porat and Rothschild [128] achieves $T = O(k^2 \frac{\log^2 n}{\log^2 k})$. Of course, these results are not sufficient for achieving a positive rate when $k = \Theta(n^{\alpha})$ for some $\alpha \in (0, 1)$. The interested reader is referred to [128] for more detailed overview of deterministic constructions in the zero-error setting, and to [33] for an overview of alternative approaches based on derandomization.

Interestingly, recent developments on achieving a positive rate in the vanishingerror setting have made use of very similar constructions. All of these constructions are based on the same basic idea, depicted in Figure 5.3. The construction starts with a nonbinary channel code $C = \{\mathbf{c}_1, \ldots, \mathbf{c}_n\}$ containing *n* codewords of length T_0 , with symbols taking one of *q* values. As shown in the left of the figure, these codewords are arranged in columns to form an $T_0 \times n$ matrix. To construct the final group testing matrix, each symbol is replaced by a length-*q* binary vector with a one in the entry indexing the corresponding nonbinary symbol. This produces a *constant-column weight* design, and the idea is that if the original codewords are sufficiently well-separated then different defective sets will lead to different test outcomes.

For zero-error group testing, the performance of this construction depends crucially on the *minimum distance* of the code C. In contrast, Mazumdar [121] related the (nonzero) error probability of the construction to both the minimum

96

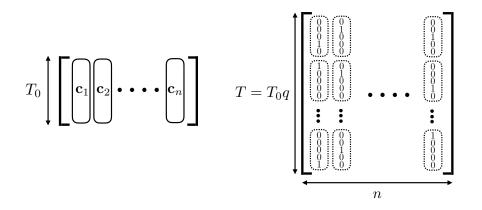


Figure 5.3: (Left) The codewords $\{\mathbf{c}_1, \ldots, \mathbf{c}_n\}$ of a length- T_0 nonbinary code of size n are arranged to form a $T_0 \times n$ nonbinary matrix, with each symbol taking one of q values; (Right) Each nonbinary symbol of the matrix on the left is replaced by a length-q binary string with a 1 in the entry indexing the value (out of q possibilities) of the corresponding nonbinary symbol.

distance and the average distance. This led to vanishing error probability with a number of tests of the form $T = O\left(k \frac{\log^2 n}{\log k}\right)$ using either of the following two nonbinary codes: (i) the above-mentioned construction of Porat and Rothschild [128], which achieves the Gilbert-Varshamov bound; (ii) a construction based on algebraic-geometric codes due to Tsfasman *et al.* [157]. The behaviour $T = O\left(k \frac{\log^2 n}{\log k}\right)$ leads to a positive rate whenever $k = \Theta(n^{\alpha})$ for some $\alpha \in (0, 1)$, though the rate vanishes as $\alpha \to 0$.

In contrast to these choices, the original construction of Kautz and Singleton [98] used a Reed-Solomon code. In a very recent work, Inan *et al.* [90] performed a direct analysis of this construction³ without relying on distance properties, and showed that one can achieve vanishing error with $T = O(k \log n)$ tests as long as $k = \Omega(\log^2 n)$. As a result, a positive rate is achieved even in the limit $\alpha \to 0$.

Both [121] and [90] obtained the preceding results using the COMP algorithm (under a different name). In addition, in [90] the same construction was combined with the NCOMP algorithm (Section 3.4) to obtain the same $T = O(k \log n)$ scaling under the symmetric noise model.

While these results provide very important contributions in understanding explicit constructions in the vanishing-error regime, their focus is on the scaling laws rather than the constant factors (i.e., the rates achieved). It remains an important open challenge to develop achievable rates for explicit constructions that can compete with those of randomized constructions, or better yet, approach the algorithm-independent converse bounds.

³While a Reed-Solomon code is still used, it is used with rather different parameters. In particular, Kautz and Singleton set $T_0 = q - 1$ and $n = q^k$, whereas [90] chooses $T_0 = \Theta(\log n)$ while still using $n = q^k$.

5.8 Constrained group testing

Thus far, we have assumed that any given group test can contain an arbitrary set of items. However, in several practical applications, the tests are in fact subject to certain constraints that may make standard designs (e.g., i.i.d. Bernoulli) infeasible. In this section, we give an overview of several such constraints and how they are motivated by particular applications of interest.

5.8.1 Path constraints on a graph

The work of Cheraghchi *et al.* [36] considers a model in which items may correspond to either nodes or edges in a graph (but not both), and the only tests allowed are those that correspond to a path on that graph. One of the main motivating applications for this scenario is the problem of network tomography (see Section 1.7 above), in which the nodes correspond to machines and the edges correspond to connections between machines. The goal is to identify faults in the network, and this is done by checking whether a packet sent from one machine successfully arrived at a target machine. There are at least two interesting variants of this setup:

- If the goal is to find faulty connections between machines, then one can consider the edges as corresponding to items, and a test corresponds to sending a packet between two machines along a specific path and checking whether it arrived successfully. Hence, each test is constrained to be the set of edges along some path in the graph.
- If the goal is to find faulty machines, then one can consider the nodes as corresponding to items, and a test again corresponds to sending a packet between two machines along a specific path and checking whether it arrived successfully. Hence, each test is constrained to be the set of nodes along some path in the graph.

For both of these models, [36] propose random testing designs constructed by performing a random walk on the graph, thus ensuring that the path constraint is not violated. It was shown the $O(k^2 \log n)$ achievability result for zero-error group testing can be generalized to $O(k^2 \tau(n)^2 \log n)$, where $\tau(n) \ge 1$ is a property of the graph known as the mixing time. For many graphs, $\tau(n)$ is small (e.g., constant or logarithmic in n), meaning that the additional constraints do not considerably increase the required number of tests in the zero-error setting.

To our knowledge, these constraints have not been studied in the small-error setting, which is the main focus of this monograph. This poses a potentially interesting direction for future research.

5.8.2 Edge constraints on a graph

A series of works rooted in early works in theoretical computer science [28, 3] have considered a different type of constraint imposed by a graph G = (V, E). Here, the edges correspond to items, and k of the |E| items are defective. However, the each test is a group of *nodes* rather than edges, and the test outcome is positive if and only if there is at least one defective edge connecting two different nodes in the group. An interesting special case of this problem is obtained when E is the complete graph, and the goal is to identify a sub-graph of k edges corresponding to those that are defective.

As an example application, this might correspond to a scenario where we wish to identify interactions between chemicals, and each test amounts to combining a number of chemicals and observing whether any reaction occurs.

The work of [93] considers the adaptive setting, and shows that even in the general formulation, it suffices to use $k \log_2 \frac{|E|}{k} + O(k)$, which matches (a slight variation of) the counting bound asymptotically whenever k = o(|E|). More recently, significant effort has been put into developing algorithms with limited stages of adaptivity. We refer the reader to [1] and the references therein for further details, and only highlight one particularly interesting result: In the special case that E is the complete graph, it is known that when k grows sufficiently slowly compared to |V|,⁴ any nonadaptive algorithm requires $\Omega(k^2 \log |V|)$ tests even to achieve vanishing error probability. This is in stark contrast with standard group testing, where k^2 terms only arise under the zero-error criterion (see Section 1.6).

5.8.3 Sparse designs

Here we consider simple constraints on the number of tests-per-item or itemsper-test. Specifically, using the terminology of Gandikota *et al.* [72], we consider the following:

- The constraint of γ -divisibility requires that each item participates in at most γ tests. If one considers the classical application of testing blood for diseases, this corresponds to the case that each patient's blood sample can only be split into a limited number of smaller subsamples.
- The constraint of ρ -sized tests requires that any given test contains at most ρ items. This may correspond to equipment limitations that prevent arbitrarily many items from being included in a pool.

As noted in [72], the interesting cases are the regimes $\gamma = o(\log n)$ and $\rho = o(\frac{n}{k})$; this is because if one allows $\gamma = O(\log n)$ or $\rho = O(\frac{n}{k})$ and the implied constants are not too small, then even standard designs (such as constant column weight designs) can be used that are already near-optimal in the unconstrained sense.

Under the γ -divisibility constraint with $\gamma = o(\log n)$, we have the following results:

• A simple adaptive algorithm requires $\gamma k(n/k)^{1/\gamma}$ tests, as noted by Li [105]. The algorithm is a ' γ -stage' algorithm in the sense of Section 5.2, and is defined inductively. The case $\gamma = 1$ uses individual testing. Then the algorithm for γ -divisibility is as follows: Split the *n* items into $A = k(n/k)^{1/\gamma}$ sets of size n/A, and test each set. All items in negative tests are nondefective. For the remaining items – of which there are kn/A in the worst case – continue with the $(\gamma - 1)$ -divisibility algorithm. The first step takes $k(n/k)^{1/\gamma}$ tests, and the worst-case number of tests in each subsequent step is easily checked to also be $k(n/k)^{1/\gamma}$, giving the desired

⁴This is a more stringent requirement than it may seem, since there are $\binom{|V|}{2} \approx \frac{1}{2}|V|^2$ items in total.

result. The case $\gamma = 2$ gives Dorfman's original adaptive algorithm [51] (see equation (1.13) of this survey).

• For nonadaptive small-error testing, Gandikota *et al.* [72] show that one requires at least $\gamma k(n/k)^{1/\gamma}$ tests. They give an algorithm that requires roughly $e\gamma kn^{1/\gamma}$ tests.

Under the ρ -sized tests constraint with $\rho = \Theta((n/k)^{\beta})$ for some $\beta \in [0, 1)$ and in the sparse regime $k = \Theta(n^{\alpha}), \alpha < 1$, we have the following results:

• Any testing requires at least n/ρ tests, as this many tests is required to test each item once. Applying the generalized binary splitting algorithm (see Sections 1.5 and 5.5) starting with sets of size ρ requires

$$\frac{n}{\rho} + k \log_2 \rho + O(k) \sim \frac{n}{\rho}$$

tests, where n/ρ is for testing each set once and $k \log_2 \rho + O(k)$ is for k rounds of binary splitting.

• For nonadaptive small-error testing, Gandikota *et al.* [72] show that one requires at least $\frac{1}{1-\beta}\frac{n}{\rho}$ tests. They give an algorithm that requires roughly

$$\frac{1}{(1-\beta)(1-\alpha)}\,\frac{n}{\rho}$$

tests.

In both cases, the number of tests required can be far higher than the usual $O(k \log n)$. While some gaps remain between the upper and lower bounds, the two exhibit similar behaviour in broad scaling regimes of interest.

The lower bounds of Gandikota *et al.* [72] are based on Fano's inequality, but with more careful entropy bounds than the standard approach of upper bounding the entropy of a test outcome by 1. For instance, if each test contains at most $\rho = o(n/k)$ items, then the probability of the test being positive tends to zero, so the entropy per test is much smaller than one bit. The upper bounds of [72] are based on test designs with exactly γ tests per item or exactly ρ items per test, along with the use of the basic COMP algorithm. Analysing more sophisticated algorithms such as DD may lead to further improvements.

5.9 Other group testing models

Throughout the monograph, we have focused primarily on the noiseless model and certain simple random noise models such as symmetric noise, addition noise, and dilution noise. There are extensive additional models that have been considered previously in the literature, but in most cases, understanding them via the information-theoretic viewpoint remains open. We provide an incomplete list of examples as follows:

• The *linear model* outputs the number of defectives in the test, thus providing much more information than the presence or absence of at least one defective. In fact, this reduces the required number of tests from $O(k \log \frac{n}{k})$ to $O(k \frac{\log \frac{n}{k}}{\log k})$ [140, 138]; in the sparse regime $k = \Theta(n^{\alpha})$ for $\alpha < 1$, this is an improvement from $O(k \log n)$ to O(k). This setting can be viewed as a very special case of compressive sensing (see, for example, [68]) in which both the measurement matrix and unknown signal are binary-valued.

- The semi-quantitative model [57] lies in between the two extremes of the standard model and the linear model. We have a number of thresholds, and we get to observe the largest of those thresholds that the number of defective items in the test $|\{i \in \mathcal{K} : x_i = 1\}|$ is greater than or equal to.
- Various forms of *threshold group testing* output a 0 if there are too few defectives, output a 1 if there are sufficiently many defectives, and exhibit either random [103] or adversarial [44, 34] behaviour in between the two corresponding thresholds.
- Other models have been considered with more than two types of items, with a prominent example being group testing with inhibitors introduced by Farach et al. [63] and discussed for example in [53, Chapter 8]. In the simplest case, each item is either defective, an inhibitor, or neither of the two, and the test is positive if and only if it contains at least one defective but no inhibitors. In other words, inhibitors may 'hide' the fact that the test contains one or more defective items. Some results concerning this model are provided in [50, 74] for example.
- Different items may have different 'defectivity levels' represented by a nonnegative real number, and one may either observe the sum of defectivity levels of the tested items (linear case), or only the highest defectivity level (nonlinear case) [52, Ch. 6]. If all the defectivity levels are zero or one, then we recover linear group testing (linear case) or standard group testing (nonlinear case).

While some of these models can be studied under the general informationtheoretic framework considered in Chapter 4, characterizing the number of tests still requires the non-trivial step of bounding mutual information terms, for example, as in Theorem 4.3. To our knowledge, this has only been done explicitly for the linear model in the more general context of pooled data problems with multiple types of items (that is, possibly more than two) [138], and in certain random models for threshold group testing [103].

On the other hand, several upper and lower bounds on the number of tests required in the above models have indeed been developed, often using rather different approaches compared to the standard setting. A detailed discussion is beyond the scope of this monograph.

References

- H. Abasi and N. H. Bshouty. On learning graphs with edge-detecting queries. 2018. eprint: arXiv:1803.10639.
- [2] A. Agarwal, S. Jaggi, and A. Mazumdar. Novel impossibility results for group-testing. 2018. eprint: arXiv:1801.02701.
- [3] M. Aigner and E. Triesch. "Searching for an edge in a graph". In: *Journal of Graph Theory* 12.1 (1988), pp. 45–57. DOI: 10.1002/jgt.3190120106.
- [4] C. Aksoylar, G. K. Atia, and V. Saligrama. "Sparse signal processing with linear and nonlinear observations: A unified Shannon-theoretic approach". In: *IEEE Transactions on Information Theory* 63.2 (2017), pp. 749–776. DOI: 10.1109/TIT.2016.2605122.
- [5] M. Aldridge. "Individual testing is optimal for nonadaptive group testing in the linear regime". In: *IEEE Transactions on Information Theory* (early access) (2018). DOI: 10.1109/TIT.2018.2873136.
- [6] M. Aldridge. "Interference mitigation in large random wireless networks". PhD thesis. University of Bristol, 2011. eprint: arXiv:1109.1255.
- M. Aldridge. "On the optimality of some group testing algorithms". In: *IEEE International Symposium on Information Theory (ISIT)*. 2017, pp. 3085–3089. DOI: 10.1109/ISIT.2017.8007097.
- [8] M. Aldridge. Rates for adaptive group testing in the linear regime. 2019. eprint: arXiv:1901.09687.
- M. Aldridge. "The capacity of Bernoulli nonadaptive group testing". In: *IEEE Transactions on Information Theory* 63.11 (2017), pp. 7142–4148.
 DOI: 10.1109/TIT.2017.2748564.
- [10] M. Aldridge, L. Baldassini, and K. Gunderson. "Almost separable matrices". In: *Journal of Combinatorial Optimization* 33.1 (2017), pp. 215– 236. DOI: 10.1007/s10878-015-9951-1.
- [11] M. Aldridge, L. Baldassini, and O. T. Johnson. "Group testing algorithms: Bounds and simulations". In: *IEEE Transactions on Information Theory* 60.6 (2014), pp. 3671–3687. DOI: 10.1109/TIT.2014.2314472.
- A. Allemann. "An efficient algorithm for combinatorial group testing". In: Information Theory, Combinatorics, and Search Theory: In Memory of Rudolf Ahlswede. Ed. by H. Aydinian, F. Cicalese, and C. Deppe. Springer, 2013, pp. 569–596. DOI: 10.1007/978-3-642-36899-8_29.

- [13] A. Ambainis et al. "Efficient quantum algorithms for (gapped) group testing and junta testing". In: Proceedings of the 27th Annual ACM-SIAM Symposium On Discrete Algorithms (SODA). 2016, pp. 903–922.
 DOI: 10.1137/1.9781611974331.ch65.
- [14] G. K. Atia and V. Saligrama. "Boolean compressed sensing and noisy group testing". In: *IEEE Transactions on Information Theory* 58.3 (2012), pp. 1880–1901. DOI: 10.1109/TIT.2011.2178156.
- [15] G. K. Atia et al. "On throughput maximization and interference avoidance in cognitive radios". In: 5th IEEE Consumer Communications and Networking Conference (CCNC). 2008, pp. 963–967. DOI: 10.1109/ ccnc08.2007.222.
- [16] L. Baldassini, O. T. Johnson, and M. Aldridge. "The capacity of adaptive group testing". In: *IEEE International Symposium on Information Theory (ISIT)*. 2013, pp. 2676–2680. DOI: 10.1109/ISIT.2013.6620712.
- D. J. Balding et al. "A comparative survey of non-adaptive pooling designs". In: *Genetic Mapping and DNA Sequencing*. Ed. by T. Speed and M. S. Waterman. Springer, 1996, pp. 133–154. DOI: 10.1007/978-1-4612-0751-1_8.
- [18] A. Belovs. "Quantum algorithms for learning symmetric juntas via the adversary bound". In: Computational Complexity 24.2 (2015), pp. 255– 293. DOI: 10.1007/s00037-015-0099-2.
- [19] T. Berger and V. I. Levenshtein. "Asymptotic efficiency of two-stage disjunctive testing". In: *IEEE Transactions on Information Theory* 48.7 (2002), pp. 1741–1749. DOI: 10.1109/TIT.2002.1013122.
- [20] T. Berger et al. "Random multiple-access communication and group testing". In: *IEEE Transactions on Communications* 32.7 (1984), pp. 769– 779. DOI: 10.1109/TCOM.1984.1096146.
- [21] E. Blais. "Testing juntas: A brief survey". In: Property Testing: Current Research and Surveys. Ed. by O. Goldreich. Vol. 6390. Lecture Notes in Computer Science. Springer, 2010, pp. 32–40. DOI: 10.1007/978-3-642-16367-8_4.
- [22] B. H. Bloom. "Space/time trade-offs in hash coding with allowable errors". In: *Communications of the ACM* 13.7 (1970), pp. 422–426. DOI: 10.1145/362686.362692.
- [23] N. H. Bshouty et al. "Adaptive group testing algorithms to estimate the number of defectives". In: *Proceedings of Algorithmic Learning Theory*. Vol. 83. Proceedings of Machine Learning Research. 2018, pp. 93-110. URL: http://proceedings.mlr.press/v83/bshouty18a.html.
- [24] P. Busschbach. Constructive methods to solve problems of s-surjectivity, conflict resolution, coding in defective memories. Rapport Interne ENST 84 D005. 1984.
- S. Cai et al. "Efficient Algorithms for Noisy Group Testing". In: *IEEE Transactions on Information Theory* 63.4 (2017), pp. 2113–2136. DOI: 10.1109/TIT.2017.2659619.

- [26] C. L. Chan et al. "Non-adaptive group testing: Explicit bounds and novel algorithms". In: *IEEE Transactions on Information Theory* 60.5 (2014), pp. 3019–3035. DOI: 10.1109/TIT.2014.2310477.
- [27] C. L. Chan et al. "Non-adaptive probabilistic group testing with noisy measurements: Near-optimal bounds with efficient algorithms". In: 49th Annual Allerton Conference on Communication, Control, and Computing. 2011, pp. 1832–1839. DOI: 10.1109/ALLERTON.2011.6120391.
- [28] G. J. Chang and F. K. Hwang. "A group testing problem on two disjoint sets". In: SIAM Journal on Algebraic Discrete Methods 2.1 (1981), pp. 35–38. DOI: 10.1137/0602005.
- [29] C. L. Chen and W. H. Swallow. "Using group testing to estimate a proportion, and to test the binomial model". In: *Biometrics* 46.4 (1990), pp. 1035–1046. DOI: 10.2307/2532446.
- [30] H.-B. Chen and F. K. Hwang. "A survey on nonadaptive group testing algorithms through the angle of decoding". In: *Journal of Combinatorial Optimization* 15.1 (2008), pp. 49–59. DOI: 10.1007/s10878-007-9083-3.
- [31] H.-B. Chen and F. K. Hwang. "Exploring the missing link among dseparable, d-separable and d-disjunct matrices". In: Discrete Applied Mathematics 155.5 (2007), pp. 662–664. DOI: 10.1016/j.dam.2006. 10.009.
- Y. Cheng. "An efficient randomized group testing procedure to determine the number of defectives". In: *Operations Research Letters* 39.5 (2011), pp. 352–354. DOI: 10.1016/j.orl.2011.07.001.
- [33] M. Cheraghchi. "Applications of derandomization in coding theory". PhD thesis. EPFL, Lausanne, Switzerland, 2010. DOI: 10.5075/epflthesis-4767.
- [34] M. Cheraghchi. "Improved constructions for non-adaptive threshold group testing". In: Algorithmica 67.3 (2013), pp. 384–417. DOI: 10.1007/ s00453-013-9754-7.
- [35] M. Cheraghchi. "Noise-resilient group testing: Limitations and constructions". In: International Symposium on Fundamentals of Computation Theory. 2009, pp. 62–73. DOI: 10.1007/978-3-642-03409-1_7.
- [36] M. Cheraghchi et al. "Graph-constrained group testing". In: *IEEE Trans*actions on Information Theory 58.1 (2012), pp. 248–262. DOI: 10.1109/ TIT.2011.2169535.
- [37] V. Chvatal. "A greedy heuristic for the set-covering problem". In: Mathematics of Operations Research 4.3 (1979), pp. 233-235. DOI: 10.1287/ moor.4.3.233.
- [38] R. Clifford et al. "Pattern matching with don't cares and few errors". In: Journal of Computer and System Sciences 76.2 (2010), pp. 115–124. DOI: 10.1016/j.jcss.2009.06.002.
- [39] T. H. Cormen et al. Introduction to Algorithms. 3rd edition. The MIT Press, 2009. ISBN: 978-0262033848.

- [40] G. Cormode and S. Muthukrishnan. "What's hot and what's not: Tracking most frequent items dynamically". In: ACM Transactions on Database Systems (TODS) 30.1 (2005), pp. 249–278. DOI: 10.1145/1061318. 1061325.
- [41] T. M. Cover and J. A. Thomas. Elements of Information Theory. 2nd edition. Wiley-Interscience, 2006. ISBN: 978-0-471-24195-9. DOI: 10.1002/ 047174882X.
- [42] I. Csiszár and J. Körner. Information theory: Coding theorems for discrete memoryless systems. 2nd edition. Cambridge University Press, 2011.
 ISBN: 9780521196819. DOI: 10.1017/CB09780511921889.
- [43] R. N. Curnow and A. P. Morris. "Pooling DNA in the identification of parents". In: *Heredity* 80.1 (1998), pp. 101–109. DOI: 10.1038/sj.hdy. 6882420.
- [44] P. Damaschke. "Threshold group testing". In: General Theory of Information Transfer and Combinatorics. Springer, 2006, pp. 707–718. DOI: 10.1007/11889342_45.
- [45] P. Damaschke and A. S. Muhammad. "Competitive group testing and learning hidden vertex covers with minimum adaptivity". In: *Discrete Mathematics, Algorithms and Applications* 2.03 (2010), pp. 291–311. DOI: 10.1142/S179383091000067X.
- [46] P. Damaschke and A. S. Muhammad. "Randomized group testing both query-optimal and minimal adaptive". In: International Conference on Current Trends in Theory and Practice of Computer Science. 2012, pp. 214– 225. DOI: 10.1007/978-3-642-27660-6_18.
- [47] A. De Bonis, L. Gasieniec, and U. Vaccaro. "Optimal two-stage algorithms for group testing problems". In: SIAM Journal on Computing 34.5 (2005), pp. 1253–1270. DOI: 10.1137/S0097539703428002.
- [48] A. De Bonis and U. Vaccaro. "ε-almost selectors and their applications to multiple-access communication". In: *IEEE Transactions on Information Theory* 63.11 (2017), pp. 7304–7319. DOI: 10.1109/TIT.2017.2750178.
- [49] A. De Bonis and U. Vaccaro. "Constructions of generalized superimposed codes with applications to group testing and conflict resolution in multiple access channels". In: *Theoretical Computer Science* 306.1-3 (2003), pp. 223–243. DOI: 10.1016/S0304-3975(03)00281-0.
- [50] A. De Bonis and U. Vaccaro. "Improved algorithms for group testing with inhibitors". In: *Information Processing Letters* 67.2 (1998), pp. 57– 64. DOI: 10.1016/S0020-0190(98)00088-X.
- [51] R. Dorfman. "The detection of defective members of large populations". In: *The Annals of Mathematical Statistics* 14.4 (1943), pp. 436–440. DOI: 10.1214/aoms/1177731363.
- [52] D.-Z. Du and F. Hwang. Combinatorial Group Testing and Its Applications. 2nd edition. World Scientific, 1999. ISBN: 978-9810241070. DOI: 10.1142/4252.
- [53] D.-Z. Du and F. K. Hwang. Pooling Designs and Nonadaptive Group Testing: Important tools for DNA sequencing. World Scientific, 2006. ISBN: 9789812568229. DOI: 10.1142/6122.

- [54] A. G. D'yachkov and V. V. Rykov. "Bounds on the length of disjunctive codes". In: Problemy Peredachi Informatsii 18.3 (1982). Translation: Problems of Information Transmission. 18(3): 166-171., pp. 7-13. URL: https://www.researchgate.net/publication/268498029_Bounds_ on_the_length_of_disjunctive_codes.
- [55] A. G. Dyachkov and V. V. Rykov. "A survey of superimposed code theory". In: Problems of Control and Information Theory 12.4 (1983), pp. 1– 13. URL: https://www.researchgate.net/publication/235008674_ Survey_of_Superimposed_Code_Theory.
- [56] A. Emad and O. Milenkovic. "Poisson group testing: A probabilistic model for nonadaptive streaming Boolean compressed sensing". In: *IEEE International Conference on Acoustics, Speech and Signal Processing (ICASSP)*, 2014. 2014, pp. 3335–3339. DOI: 10.1109/ICASSP.2014.6854218.
- [57] A. Emad and O. Milenkovic. "Semiquantitative group testing". In: *IEEE Transactions on Information Theory* 60.8 (2014), pp. 4614–4636. DOI: 10.1109/TIT.2014.2327630.
- [58] P. Erdős and A. Rényi. "On a classical problem of probability theory". In: A Magyar Tudományos Akadémia Matematikai Kutató Intézetének Közleményei 6 (1961), pp. 215-220. URL: http://www.renyi.hu/~p_ erdos/1961-09.pdf.
- [59] P. Erdős and A. Rényi. "On two problems of information theory". In: A Magyar Tudományos Akadémia Matematikai Kutató Intézetének Közleményei 8 (1963), pp. 229-243. URL: https://www.renyi.hu/~p_erdos/1963-12.pdf.
- [60] Y. Erlich et al. "Biological screens from linear codes: Theory and tools". In: *bioRxiv* (2015). DOI: 10.1101/035352.
- Y. Erlich et al. "Compressed genotyping". In: *IEEE Transactions on Information Theory* 56.2 (2010), pp. 706–723. DOI: 10.1109/TIT.2009. 2037043.
- [62] M. Falahatgar et al. "Estimating the number of defectives with group testing". In: *IEEE International Symposium on Information Theory (ISIT)*. 2016, pp. 1376–1380. DOI: 10.1109/ISIT.2016.7541524.
- [63] M. Farach et al. "Group testing problems with sequences in experimental molecular biology". In: Proceedings of Compression and Complexity of SEQUENCES 1997. 1997, pp. 357–367. DOI: 10.1109/SEQUEN.1997. 666930.
- [64] A. Feinstein. "A new basic theorem of information theory". In: Transactions of the IRE Professional Group on Information Theory 4.4 (Sept. 1954), pp. 2–22. DOI: 10.1109/TIT.1954.1057459.
- [65] W. Feller. An Introduction to Probability Theory and Its Applications, Volume I. 3rd edition. John Wiley & Sons, 1968. ISBN: 978-0471257080.
- [66] H. M. Finucan. "The blood testing problem". In: Journal of the Royal Statistical Society Series C (Applied Statistics) (1964), pp. 43–50. DOI: 10.2307/2985222.

- [67] P. Fischer, N. Klasner, and I. Wegenera. "On the cut-off point for combinatorial group testing". In: *Discrete Applied Mathematics* 91.1 (1999), pp. 83–92. DOI: 10.1016/S0166-218X(98)00119-X.
- [68] S. Foucart and H. Rauhut. A Mathematical Introduction to Compressive Sensing. Birkhäuser, 2013. ISBN: 978-0817649470. DOI: 10.1007/978-0-8176-4948-7.
- [69] V. L. Freidlina. "On a design problem for screening experiments". In: *Teoriya Veroyatnostei i ee Primeneniya* 20.1 (1975). Translation: *Theory* of Probability & Its Applications. 20(1): 102–115., pp. 100–114. DOI: 10. 1137/1120008.
- [70] Z. Füredi. "On r-cover-free families". In: Journal of Combinatorial Theory, Series A 73.1 (1996), pp. 172–173. DOI: 10.1006/jcta.1996.0012.
- [71] T. Furon. *The illusion of group testing*. Tech. rep. RR-9164. Inria Rennes Bretagne Atlantique, 2018. URL: https://hal.inria.fr/hal-01744252.
- [72] V. Gandikota et al. "Nearly optimal sparse group testing". In: 54th Annual Allerton Conference on Communication, Control, and Computing. Sept. 2016, pp. 401–408. DOI: 10.1109/ALLERTON.2016.7852259.
- [73] A. Ganesan, S. Jaggi, and V. Saligrama. "Learning immune-defectives graph through group tests". In: *IEEE International Symposium on Information Theory (ISIT)*. 2015, pp. 66–70. DOI: 10.1109/ISIT.2015. 7282418.
- [74] A. Ganesan, S. Jaggi, and V. Saligrama. "Non-adaptive group testing with inhibitors". In: 2015 IEEE Information Theory Workshop (ITW). 2015, pp. 1–5. DOI: 10.1109/ITW.2015.7133108.
- [75] J. L. Gastwirth and P. A. Hammick. "Estimation of the prevalence of a rare disease, preserving the anonymity of the subjects by group testing: Application to estimating the prevalence of AIDS antibodies in blood donors". In: *Journal of Statistical Planning and Inference* 22.1 (1989), pp. 15–27. DOI: 10.1016/0378-3758(89)90061-X.
- [76] A. C. Gilbert et al. "Recovering simple signals". In: 2012 Information Theory and Applications Workshop (ITA). 2012, pp. 382–391. DOI: 10. 1109/ITA.2012.6181772.
- [77] A. C. Gilbert, M. A. Iwen, and M. J. Strauss. "Group testing and sparse signal recovery". In: 2008 42nd Asilomar Conference on Signals, Systems and Computers. 2008, pp. 1059–1063. DOI: 10.1109/ACSSC.2008. 5074574.
- [78] C. Gille, K. Grade, and C. Coutelle. "A pooling strategy for heterozygote screening of the Δ F508 cystic fibrosis mutation". In: *Human Genetics* 86.3 (1991), pp. 289–291. DOI: 10.1007/BF00202411.
- [79] C. Goldie and R. Pinch. Communication Theory. Cambridge University Press, 1991. ISBN: 978-0521404563. DOI: 10.1017/CB09781139172448.
- [80] M. T. Goodrich, M. J. Atallah, and R. Tamassia. "Indexing information for data forensics". In: *Applied Cryptography and Network Security*. 2005, pp. 206–221. DOI: 10.1007/11496137_15.

- [81] M. T. Goodrich and D. S. Hirschberg. "Improved adaptive group testing algorithms with applications to multiple access channels and dead sensor diagnosis". In: *Journal of Combinatorial Optimization* 15.1 (2008), pp. 95–121. DOI: 10.1007/s10878-007-9087-z.
- [82] T. S. Han. Information-Spectrum Methods in Information Theory. Springer-Verlag, 2003. ISBN: 978-3-642-07812-5. DOI: 10.1007/978-3-662-12066-8.
- [83] N. J. Harvey et al. "Non-adaptive fault diagnosis for all-optical networks via combinatorial group testing on graphs". In: 26th IEEE International Conference on Computer Communications (INFOCOM). IEEE. 2007, pp. 697–705. DOI: 10.1109/INFCOM.2007.87.
- [84] J. F. Hayes. "An adaptive technique for local distribution". In: *IEEE Transactions on Communications* 26.8 (1978), pp. 1178–1186. DOI: 10. 1109/TCOM.1978.1094204.
- [85] E. S. Hong and R. E. Ladner. "Group testing for image compression". In: *IEEE Transactions on Image Processing* 11.8 (2002), pp. 901–911. DOI: 10.1109/TIP.2002.801124.
- [86] Y.-W. Hong and A. Scaglione. "Group testing for sensor networks: The value of asking the right questions". In: 38th Asilomar Conference on Signals, Systems and Computers. Vol. 2. 2004, pp. 1297–1301. DOI: 10. 1109/ACSSC.2004.1399362.
- [87] M. C. Hu, F. K. Hwang, and J. K. Wang. "A boundary problem for group testing". In: SIAM Journal on Algebraic Discrete Methods 2.2 (1981), pp. 81–87. DOI: 10.1137/0602011.
- [88] W. Huleihel, O. Elishco, and M. Médard. "Blind group testing". In: IEEE International Symposium on Information Theory (ISIT). 2018, pp. 2594– 2598. DOI: 10.1109/ISIT.2018.8437582.
- [89] F. K. Hwang. "A method for detecting all defective members in a population by group testing". In: *Journal of the American Statistical Association* 67.339 (1972), pp. 605–608. DOI: 10.1080/01621459.1972. 10481257.
- [90] H. A. Inan et al. "On the optimality of the Kautz-Singleton construction in probabilistic group testing". In: (2018). eprint: arXiv:1808.01457.
- [91] P. Indyk. "Deterministic superimposed coding with applications to pattern matching". In: 38th Annual Symposium on Foundations of Computer Science (FOCS). 1997, pp. 127–136. DOI: 10.1109/SFCS.1997.646101.
- [92] P. Indyk, H. Q. Ngo, and A. Rudra. "Efficiently decodable non-adaptive group testing". In: 21st Annual ACM-SIAM Symposium on Discrete Algorithms (SODA). 2010, pp. 1126–1142. DOI: 10.1137/1.9781611973075.91.
- [93] P. Johann. "A group testing problem for graphs with several defective edges". In: *Discrete Applied Mathematics* 117.1-3 (2002), pp. 99–108. DOI: 10.1016/S0166-218X(01)00181-0.

- [94] O. T. Johnson, M. Aldridge, and J. Scarlett. "Performance of group testing algorithms with near-constant tests-per-item". In: *IEEE Transactions on Information Theory* 65.2 (2019), pp. 707–723. DOI: 10.1109/ TIT.2018.2861772.
- [95] R. M. Kainkaryam and P. J. Woolf. "Pooling in high-throughput drug screening". In: *Current Opinion on Drug Discovery and Development* 12.3 (2009), p. 339. URL: https://www.ncbi.nlm.nih.gov/pubmed/ 19396735.
- [96] C. R. Katholi et al. "Determining the prevalence of Onchocerca volvulus infection in vector populations by polymerase chain reaction screening of pools of black flies". In: Journal of Infectious Diseases 172.5 (1995), pp. 1414–1417. DOI: 10.1093/infdis/172.5.1414.
- [97] G. O. H. Katona. "Combinatorial search problems". In: A Survey of Combinatorial Theory. Ed. by J. N. Srivastava. North-Holland, 1973, pp. 285–308. DOI: 10.1016/B978-0-7204-2262-7.50028-4.
- [98] W. Kautz and R. Singleton. "Nonrandom binary superimposed codes". In: *IEEE Transactions on Information Theory* 10.4 (1964), pp. 363–377. DOI: 10.1109/TIT.1964.1053689.
- [99] T. Kealy, O. Johnson, and R. Piechocki. "The capacity of non-identical adaptive group testing". In: 52nd Annual Allerton Conference on Communication, Control, and Computing. 2014, pp. 101–108. DOI: 10.1109/ ALLERTON.2014.7028442.
- [100] S. A. Khan et al. "Detection of West Nile virus in six mosquito species in synchrony with seroconversion among sentinel chickens in India". In: *Parasites and Vectors* 10.1 (2017), p. 13. DOI: 10.1186/s13071-016-1948-9.
- [101] S. Khattab et al. "Live baiting for service-level DoS attackers". In: 27th IEEE International Conference on Computer Communications (INFO-COM). 2008, pp. 171–175. DOI: 10.1109/INFOCOM.2008.43.
- [102] J. Komlos and A. Greenberg. "An asymptotically fast nonadaptive algorithm for conflict resolution in multiple-access channels". In: *IEEE Transactions on Information Theory* 31.2 (1985), pp. 302–306. DOI: 10. 1109/TIT.1985.1057020.
- [103] T. Laarhoven. "Asymptotics of fingerprinting and group testing: Tight bounds from channel capacities". In: *IEEE Transactions on Information Forensics and Security* 10.9 (2015), pp. 1967–1980. DOI: 10.1109/TIFS. 2015.2440190.
- [104] K. Lee, R. Pedarsani, and K. Ramchandran. SAFFRON: A fast, efficient, and robust framework for group testing based on sparse-graph codes. 2015. eprint: arXiv:1508.04485.
- [105] C. H. Li. "A sequential method for screening experimental variables". In: Journal of the American Statistical Association 57.298 (1962), pp. 455– 477. DOI: 10.1080/01621459.1962.10480672.
- [106] T. Li et al. "Group testing with prior statistics". In: IEEE International Symposium on Information Theory (ISIT). 2014, pp. 2346–2350. DOI: 10.1109/ISIT.2014.6875253.

- [107] C. Lo et al. "Efficient sensor fault detection using combinatorial group testing". In: *IEEE International Conference on Distributed Computing* in Sensor Systems (DCOSS), 2013, pp. 199–206. DOI: 10.1109/DCOSS. 2013.57.
- [108] J. Luo and D. Guo. "Neighbor discovery in wireless ad hoc networks based on group testing". In: 46th Annual Allerton Conference on Communication, Control, and Computing. 2008, pp. 791–797. DOI: 10.1109/ ALLERTON.2008.4797638.
- [109] L. Ma et al. "Node failure localization via network tomography". In: Proceedings of the 2014 Conference on Internet Measurement Conference (IMC). 2014, pp. 195–208. DOI: 10.1145/2663716.2663723.
- [110] D. J. C. MacKay. Information Theory, Inference and Learning Algorithms. Cambridge University Press, 2003. ISBN: 978-0521642989.
- [111] A. J. Macula. "Probabilistic nonadaptive and two-stage group testing with relatively small pools and DNA library screening". In: *Journal of Combinatorial Optimization* 2.4 (1998), pp. 385–397. DOI: 10.1023/A: 1009732820981.
- [112] A. J. Macula. "Probabilistic nonadaptive group testing in the presence of errors and DNA library screening". In: Annals of Combinatorics 3.1 (1999), pp. 61–69. DOI: 10.1007/BF01609876.
- [113] A. J. Macula and L. J. Popyack. "A group testing method for finding patterns in data". In: Discrete Applied Mathematics 144.1 (2004), pp. 149– 157. DOI: 10.1016/j.dam.2003.07.009.
- [114] T. Madej. "An application of group testing to the file comparison problem". In: 9th International Conference on Distributed Computing Systems. 1989, pp. 237–243. DOI: 10.1109/ICDCS.1989.37952.
- [115] D. Malioutov and M. Malyutov. "Boolean compressed sensing: LP relaxation for group testing". In: 2012 IEEE International Conference on Acoustics, Speech and Signal Processing (ICASSP). 2012, pp. 3305–3308. DOI: 10.1109/ICASSP.2012.6288622.
- [116] D. Malioutov and K. Varshney. "Exact rule learning via Boolean compressed sensing". In: Proceedings of the 30th International Conference on Machine Learning. Vol. 28. Proceedings of Machine Learning Research 3. 2013, pp. 765-773. URL: http://proceedings.mlr.press/v28/ malioutov13.html.
- [117] M. B. Malyutov. "Search for sparse active inputs: A review". In: Information Theory, Combinatorics, and Search Theory: In Memory of Rudolf Ahlswede. Ed. by H. Aydinian, F. Cicalese, and C. Deppe. Springer, 2013, pp. 609–647. DOI: 10.1007/978-3-642-36899-8_31.
- [118] M. B. Malyutov. "The separating property of random matrices". In: Matematicheskie Zametki 23.1 (1978). Translation: Mathematical Notes of the Academy of Sciences of the USSR. 23(1): 84–91., pp. 155–167. DOI: 10.1007/BF01104893.
- [119] M. B. Malyutov and P. S. Mateev. "Planning of screening experiments for a nonsymmetric response function". In: *Matematicheskie Zametki* 27 (1 1980). Translation: *Mathematical Notes of the Academy of Sciences of the USSR*. 27(1): 57–68., pp. 109–127. DOI: 10.1007/BF01149816.

- M. Malyutov and H. Sadaka. "Maximization of ESI. Jaynes principle in testing significant inputs of linear model". In: *Random Operators and Stochastic Equations* 6.4 (1998), pp. 311–330. DOI: 10.1515/rose.1998.
 6.4.311.
- [121] A. Mazumdar. "Nonadaptive group testing with random set of defectives". In: *IEEE Transactions on Information Theory* 62.12 (2016), pp. 7522–7531. DOI: 10.1109/TIT.2016.2613870.
- [122] C. McDiarmid. "On the method of bounded differences". In: Surveys in Combinatorics 1989: Invited Papers at the Twelfth British Combinatorial Conference. Ed. by J. Siemons. Vol. 141. London Mathematical Society Lecture Note Series. Cambridge University Press, 1989, pp. 148–188. DOI: 10.1017/CB09781107359949.008.
- [123] M. Mézard, M. Tarzia, and C. Toninelli. "Group testing with random pools: Phase transitions and optimal strategy". In: *Journal of Statistical Physics* 131.5 (2008), pp. 783–801. DOI: 10.1007/s10955-008-9528-9.
- M. Mézard and C. Toninelli. "Group testing with random pools: Optimal two-stage algorithms". In: *IEEE Transactions on Information Theory* 57.3 (2011), pp. 1736–1745. DOI: 10.1109/TIT.2010.2103752.
- [125] P. Moulin. "Universal fingerprinting: Capacity and random-coding exponents". In: (2011). eprint: arXiv:0801.3837v3.
- [126] R. Mourad, Z. Dawy, and F. Morcos. "Designing pooling systems for noisy high-throughput protein-protein interaction experiments using Boolean compressed sensing". In: *IEEE/ACM Transactions on Computational Biology and Bioinformatics* 10.6 (2013), pp. 1478–1490. DOI: 10.1109/ TCBB.2013.129.
- [127] H. Q. Ngo, E. Porat, and A. Rudra. "Efficiently decodable error-correcting list disjunct matrices and applications". In: Automata, Languages and Programming. Ed. by L. Aceto, M. Henzinger, and J. Sgall. Springer Berlin Heidelberg, 2011, pp. 557–568. DOI: 10.1007/978-3-642-22006-7_47.
- [128] E. Porat and A. Rothschild. "Explicit nonadaptive combinatorial group testing schemes". In: *IEEE Transactions on Information Theory* 57.12 (2011), pp. 7982–7989. DOI: 10.1109/TIT.2011.2163296.
- [129] L. Riccio and C. J. Colbourn. "Sharper bounds in adaptive group testing". In: *Taiwanese Journal of Mathematics* 4.4 (2000), pp. 669–673. DOI: 10.11650/twjm/1500407300.
- [130] T. Richardson and R. Urbanke. *Modern Coding Theory*. Cambridge University Press, 2008. ISBN: 978-0-521-85229-6.
- M. Ruszinkó. "On the upper bound of the size of the r-cover-free families". In: Journal of Combinatorial Theory, Series A 66.2 (1994), pp. 302– 310. DOI: 10.1016/0097-3165(94)90067-1.
- J. Scarlett. "Noisy adaptive group testing: Bounds and algorithms". In: *IEEE Transactions on Information Theory (early access)* (2018). DOI: 10.1109/TIT.2018.2883604.

- [133] J. Scarlett and V. Cevher. "Converse bounds for noisy group testing with arbitrary measurement matrices". In: *IEEE International Symposium on Information Theory (ISIT)*. July 2016, pp. 2868–2872. DOI: 10.1109/ ISIT.2016.7541823.
- [134] J. Scarlett and V. Cevher. "How little does non-exact recovery help in group testing?" In: *IEEE International Conference on Acoustics, Speech* and Signal Processing (ICASSP). Mar. 2017, pp. 6090–6094. DOI: 10. 1109/ICASSP.2017.7953326.
- [135] J. Scarlett and V. Cevher. "Limits on support recovery With probabilistic models: An information-theoretic framework". In: *IEEE Transactions on Information Theory* 63.1 (Jan. 2017), pp. 593–620. DOI: 10.1109/TIT. 2016.2606605.
- [136] J. Scarlett and V. Cevher. "Near-optimal noisy group testing via separate decoding of items". In: *IEEE Journal of Selelected Topics in Signal Processing* 2.4 (2018), pp. 625–638. DOI: 10.1109/JSTSP.2018.2844818.
- [137] J. Scarlett and V. Cevher. "Phase transitions in group testing". In: 27th Annual ACM-SIAM Symposium on Discrete Algorithms (SODA). 2016, pp. 40–53. DOI: 10.1137/1.9781611974331.ch4.
- [138] J. Scarlett and V. Cevher. "Phase transitions in the pooled data problem". In: Advances in Neural Information Processing Systems 30 (NIPS 2017). 2017, pp. 377-385. URL: https://papers.nips.cc/paper/6641phase-transitions-in-the-pooled-data-problem.
- [139] J. Scarlett and O. T. Johnson. Noisy non-adaptive group testing: A (near-)definite defectives approach. 2018. eprint: arXiv:1808.09143.
- [140] A. Sebő. "On two random search problems". In: Journal of Statistical Planning and Inference 11.1 (1985), pp. 23–31. DOI: 10.1016/0378-3758(85)90022-9.
- [141] D. Sejdinovic and O. T. Johnson. "Note on noisy group testing: Asymptotic bounds and belief propagation reconstruction". In: 48th Annual Allerton Conference on Communication, Control, and Computing. Sept. 2010, pp. 998–1003. DOI: 10.1109/ALLERTON.2010.5707018.
- P. Sham et al. "DNA pooling: A tool for large-scale association studies". In: Nature Reviews Genetics 3.11 (2002), pp. 862–871. DOI: 10.1038/ nrg930.
- [143] C. Shangguan and G. Ge. "New bounds on the number of tests for disjunct matrices". In: *IEEE Transactions on Information Theory* 62.12 (2016), pp. 7518–7521. DOI: 10.1109/TIT.2016.2614726.
- C. E. Shannon. "Certain results in coding theory for noisy channels". In: Information and Control 1.1 (1957), pp. 6–25. DOI: 10.1016/S0019-9958(57)90039-6.
- [145] A. Sharma and C. R. Murthy. "Group testing-based spectrum hole search for cognitive radios". In: *IEEE Transactions on Vehicular Technology* 63.8 (2014), pp. 3794–3805. DOI: 10.1109/TVT.2014.2305978.
- [146] N. Shental, A. Amir, and O. Zuk. "Identification of rare alleles and their carriers using compressed se(que)nsing". In: *Nucleic Acids Research* 38.19 (2010), e179. DOI: 10.1093/nar/gkq675.

- [147] M. Shi, T. Furon, and H. Jégou. "A group testing framework for similarity search in high-dimensional spaces". In: *Proceedings of the ACM International Conference on Multimedia*. 2014, pp. 407–416. DOI: 10. 1145/2647868.2654895.
- M. Sobel and R. Elashoff. "Group testing with a new goal, estimation". In: *Biometrika* (1975), pp. 181–193. DOI: 10.2307/2334502.
- [149] M. Sobel and P. A. Groll. "Binomial group-testing with an unknown proportion of defectives". In: *Technometrics* 8.4 (1966), pp. 631–656. DOI: 10.1080/00401706.1966.10490408.
- [150] M. Sobel and P. A. Groll. "Group testing to eliminate efficiently all defectives in a binomial sample". In: *Bell Labs Technical Journal* 38.5 (1959), pp. 1179–1252. DOI: 10.1002/j.1538-7305.1959.tb03914.x.
- [151] D. A. Spielman. "Linear-time encodable and decodable error-correcting codes". In: *IEEE Transactions on Information Theory* 42.6 (1996), pp. 1723– 1731. DOI: 10.1109/18.556668.
- [152] M. R. Stan et al. "Molecular electronics: From devices and interconnect to circuits and architecture". In: *Proceedings of the IEEE* 91.11 (Nov. 2003), pp. 1940–1957. DOI: 10.1109/JPROC.2003.818327.
- [153] A. Sterrett. "On the detection of defective members of large populations". In: *The Annals of Mathematical Statistics* 28.4 (Dec. 1957), pp. 1033–1036. DOI: 10.1214/aoms/1177706807.
- [154] W. H. Swallow. "Group testing for estimating infection rates and probabilities of disease transmission". In: *Phytopathology* 75.8 (1985), pp. 882–889. DOI: 10.1094/Phyto-75-882.
- [155] K. H. Thompson. "Estimation of the proportion of vectors in a natural population of insects". In: *Biometrics* 18.4 (1962), pp. 568–578. DOI: 10.2307/2527902.
- [156] M. Tilghman et al. "Pooled nucleic acid testing to detect antiretroviral treatment failure in HIV-infected patients in Mozambique". In: Journal of Acquired Immune Deficiency Syndromes 70.3 (2015), p. 256. DOI: 10. 1097/QAI.00000000000724.
- [157] M. A. Tsfasman, S. G. Vlădut, and T. Zink. "Modular curves, Shimura curves, and Goppa codes, better than Varshamov-Gilbert bound". In: *Mathematische Nachrichten* 109.1 (1982), pp. 21–28. DOI: 10.1002/ mana.19821090103.
- [158] X. M. Tu, E. Litvak, and M. Pagano. "On the informativeness and accuracy of pooled testing in estimating prevalence of a rare disease: Application to HIV screening". In: *Biometrika* (1995), pp. 287–297. DOI: 10.2307/2337408.
- [159] M. K. Varanasi. "Group detection for synchronous Gaussian code-division multiple-access channels". In: *IEEE Transactions on Information Theory* 41.4 (1995), pp. 1083–1096. DOI: 10.1109/18.391251.
- [160] V. V. Vazirani. Approximation Algorithms. Springer, 2001. ISBN: 978-3540653677. DOI: 10.1007/978-3-662-04565-7.

- [161] T. Wadayama. "Comments on 'Nonadaptive group testing based on sparse pooling graphs". In: *IEEE Transactions on Information Theory* 64.6 (June 2018), pp. 4686–4686. DOI: 10.1109/TIT.2018.2827463.
- T. Wadayama. "Nonadaptive group testing based on sparse pooling graphs". In: *IEEE Transactions on Information Theory* 63.3 (Mar. 2017). See also
 [161], pp. 1525–1534. DOI: 10.1109/TIT.2016.2621112.
- [163] S. D. Walter, S. W. Hildreth, and B. J. Beaty. "Estimation of infection rates in populations of organisms using pools of variable size". In: American Journal of Epidemiology 112.1 (1980), pp. 124–128. DOI: 10.1093/ oxfordjournals.aje.a112961.
- [164] C. Wang, Q. Zhao, and C.-N. Chuah. "Optimal nested test plan for combinatorial quantitative group testing". In: *IEEE Transactions on Signal Processing* 66.4 (2018), pp. 992–1006. DOI: 10.1109/TSP.2017.2780053.
- [165] J. Wang, E. Lo, and M. L. Yiu. "Identifying the most connected vertices in hidden bipartite graphs using group testing". In: *IEEE Transactions* on Knowledge and Data Engineering 25.10 (2013), pp. 2245–2256. DOI: 10.1109/TKDE.2012.178.
- [166] J. K. Wolf. "Born again group testing: Multiaccess communications". In: *IEEE Transactions on Information Theory* 31.2 (1985), pp. 185–191. DOI: 10.1109/TIT.1985.1057026.
- S. Wu et al. "Achievable partition information rate over noisy multiaccess Boolean channel". In: *IEEE International Symposium on Information Theory (ISIT)*. 2014, pp. 1206–1210. DOI: 10.1109/ISIT.2014.
 6875024.
- [168] S. Wu et al. "Partition information and its transmission over Boolean multi-access channels". In: *IEEE Transactions on Information Theory* 61.2 (2015), pp. 1010–1027. DOI: 10.1109/TIT.2014.2375211.
- [169] W. Xu et al. "Recent results on sparse recovery over graphs". In: 45th Asilomar Conference on Signals, Systems and Computers. Nov. 2011, pp. 413–417. DOI: 10.1109/ACSSC.2011.6190031.
- [170] Y. Xuan et al. "Detecting application denial-of-service attacks: A group-testing-based approach". In: *IEEE Transactions on Parallel and Distributed Systems* 21.8 (2010), pp. 1203–1216. DOI: 10.1109/TPDS.2009. 147.
- [171] N. Zaman and N. Pippenger. "Asymptotic analysis of optimal nested group-testing procedures". In: Probability in the Engineering and Informational Sciences 30.4 (2016), pp. 547–552. DOI: 10.1017/S0269964816000267.