AN ESTIMATE FOR THE RADIAL CHEMICAL DISTANCE IN 2d CRITICAL PERCOLATION CLUSTERS

PHILIPPE SOSOE AND LILY Z. WANG

ABSTRACT. We derive an estimate for the distance inside percolation clusters, measured in lattice spacings, from the origin to the boundary of the box of side length 2n in two-dimensional critical percolation, conditioned on the existence of an open connection. The estimate we obtain is the radial analog of the one found in the work of Damron, Hanson, and Sosoe. In the present case, however, there is no lowest crossing in the box to compare to.

As an auxiliary result, we derive an approximate color-switching lemma enabling us to compare polychromatic and monochromatic arm probabilities on the square lattice, using an inequality of Reimer.

1. INTRODUCTION

1.1. **Chemical distance.** We consider Bernoulli percolation on the two dimensional lattice \mathbb{Z}^2 , at the critical density $p_c = \frac{1}{2}$. In this context, the *chemical distance* between two subsets *A* and *B* of \mathbb{Z}^2 is the least number of edges in any path of open edges connecting *A* to *B*. We denote this distance by dist_c(*A*, *B*).

From the physics literature [6, 7, 8, 9, 10, 11, 20], it is expected that there exists an exponent s > 1 such that if *A* and *B* are at Euclidean distance *n*, then:

(1)
$$\mathbb{E}[\operatorname{dist}_{c}(A, B) \mid A \leftrightarrow B] \approx n^{s}.$$

Here, $A \leftrightarrow B$ is the event that A and B are connected by a path of open edges. Despite remarkable progress on the derivation of other critical exponents, no approximation of the form (1) is known for any reasonable interpretation of \approx . See Schramm's survey [18] for a list of problems where the determination of the exponent *s* is listed as an important open problem. In particular, no clear connection to the SLE process, which is used to derive other critical exponents in two-dimensional percolation, has yet been discovered. It is not at all clear how to relate the chemical distance, measured in lattice spacings, to any conformal invariant classes.

It is known from work of M. Aizenman and A. Burchard [1] that unlike in the supercritical case, the chemical distance for critical percolation is super-linear: there is $\eta > 0$ such that, with high probability

$$\operatorname{dist}_{c}(A, B) \geq n^{1+\eta}$$

if *A* and *B* are at Euclidean distance greater than or equal to *n*. The size of η is not made explicit in [1], and no other lower bound is known.

In [14], Kesten and Zhang noted that if one restricts attention to paths inside a square box $B(n) = [-n, n] \times [-n, n]$, and lets $A = \{-n\} \times [-n, n]$ and $B = \{n\} \times [-n, n]$ be the two vertical sides

P.S.'s research is partially supported by NSF grant DMS 1811093.

of B(n), one obtains an upper bound by considering the *lowest crossing* ℓ_n of B(n):

$$\mathbb{E}[\operatorname{dist}_{c}(A, B) \mid A \leftrightarrow B] \leq \mathbb{E}[\#\ell_{n} \mid A \leftrightarrow B].$$

By now standard computations, the expected size of the lowest crossing can be expressed in terms of the *three-arm probability* to distance *n*:

(2)
$$\mathbb{E}[\#\ell_n \mid A \leftrightarrow B] \le Cn^2 \pi_3(n),$$

see Morrow, Zhang [15]. Here $\pi_3(n) = \mathbb{P}(A_3(n))$ is the probability that there are two open and one closed dual connections from the origin to the boundary of the box B(n). On the triangular lattice, the corresponding probability is computed in [19]

$$\pi_3(n) = n^{-\frac{2}{3} + o(1)}.$$

In [3], [5], M. Damron, J. Hanson and the first author answered a question of Kesten-Zhang, showing that the upper bound (2) can be improved by a factor $n^{-\delta}$, for some $\delta > 0$:

(3)
$$\mathbb{E}[\operatorname{dist}_{c}(A, B) \mid A \leftrightarrow B] \leq Cn^{-\delta} \mathbb{E}[\#\ell_{n} \mid A \leftrightarrow B]$$

Rather than the shortest crossing across a box, in this paper we consider the expected distance from the origin to the boundary of a box B_n , conditioned on the existence of an open connection. Unlike in the case of a horizontal crossing, there is no natural crossing to compare to in this case. Nevertheless, we show that a bound of the form (3) also holds for the radial chemical distance.

Theorem 1.1. Let $\{0 \leftrightarrow \partial B_n\}$ be the event that there is an open connection from the origin (0,0) to $\partial B_n(0)$. On $\{0 \leftrightarrow \partial B_n\}$, the random variable S_{B_n} is defined as the chemical distance between the origin and ∂B_n .

There exist some $\delta > 0$ *and constant* C > 0 *independent of n such that*

(4)
$$\mathbb{E}[S_{B_n} \mid 0 \leftrightarrow \partial B_n] \le C n^{2-\delta} \pi_3(n).$$

Simulation results in [20] suggest that the critical exponent *s* in (1) for the chemical distance is approximately 1.1308. The value of $\pi_3(n)$ on the square lattice is expected to be on the order of $n^{-2/3}$, as on the triangular lattice, although this has not yet been proved. Thus, we expect the optimal value of δ to be approximately 0.2. This is out of reach of current methods.

1.2. **Overview of the paper.** We use the key estimate in [5], see (18) in Section 3. This allows us to construct, with high probability, shortcuts around paths consisting of "three-arm" points (see the next section for detailed discussion).

As already mentioned, in the radial case, unlike the case considered in [5], there is no canonical path of three-arm points connecting the origin to the boundary of B_n . In Section 2, we present a construction developed in [4] to find a path γ of expected length $n^2\pi_3(n)$ conditional on the existence of a path from the origin to ∂B_n . Completing the argument in [4] requires a estimate comparing monochromatic to polychromatic arm probabilities, which we provide in Section 5.

In Section 3 we show how to use the key estimate in [5] to find a path of expected length of $n^{2-\delta}\pi_3(n)$ by finding shortcuts around the path γ constructed in Section 2. The argument here assumes an estimate comparing the probability of a certain shortcut event around *e*, conditional on *e* belonging to γ , to the probability of the same shortcut event conditional on a three-arm event centered at *e*. This is obtained in Section 4.

The gluing constructions in Section 4 serve to show that constructing a shortcut around an edge e in γ has a probability cost comparable to constructing a shortcut around a generic three-arm point. The RSW/generalized FKG estimates here are more involved than those appearing in [4, 3, 5] because the definition of γ is more complicated that that of the lowest path.

In Section 5, we present a method to translate open or closed arms in a subregion of an annulus B(n, N) from the primal to the dual lattice of \mathbb{Z}^2 and use this to compare monochromatic to polychromatic k-arm events. We also explain how this can be used to obtain an approximate color switching result for arm events on the square lattice, analogous to that known on the triangular lattice [16].

1.3. Notations. In this section we summarize the notations we will use. We mostly follow the conventions established in [4] and [5].

For most of this paper (except for when indicated in Section 5), we consider Bernoulli percolation on the square lattice \mathbb{Z}^2 seen as a graph with the edge set \mathcal{E} consisting of all pairs of nearest-neighbor vertices.

We let \mathbb{P} be the critical bond percolation measure

$$\mathbb{P} = \prod_{e \in \mathcal{E}} \frac{1}{2} (\delta_0 + \delta_1)$$

on the state space $\Omega = \{0, 1\}^{\mathcal{E}}$, with the product σ -algebra. An edge e is said to be open in the configuration $\omega \in \Omega$ if $\omega(e) = 1$ and closed otherwise.

A (lattice) path is a sequence $(v_0, e_1, v_1, \dots, v_{N-1}, e_N, v_N)$ such that for all $k = 1, \dots, N$, $||v_{k-1} - 1$ $v_k \parallel_1 = 1$ and $e_k = \{v_{k-1}, v_k\}$. A *circuit* is a path with $v_0 = v_N$. A path γ is said to be (vertex) self-avoiding if $v_i = v_j$ implies i = j and a circuit is (vertex) self-avoiding if $v_i = v_j \neq v_0$ implies i = j. Given $\omega \in \Omega$, we say that $\gamma = (e_k)_{k=1,\dots,N}$ is open in ω if $\omega(e_k) = 1$ for $k = 1,\dots,N$.

The coordinate vectors $\mathbf{e}_1, \mathbf{e}_2$ are

$$\mathbf{e}_1 = (1, 0), \quad \mathbf{e}_2 = (0, 1).$$

The dual lattice is written $((\mathbb{Z}^2)^*, \mathcal{E}^*)$, where

$$(\mathbb{Z}^2)^* = \mathbb{Z}^2 + (1/2)(\mathbf{e}_1 + \mathbf{e}_2)$$

with its nearest-neighbor edges.

Given $\omega \in \Omega$, we obtain $\omega^* \in \Omega^* = \{0, 1\}^{\mathcal{E}^*}$ by the relation $\omega^*(e^*) = \omega(e)$, where e^* is the dual edge that shares a midpoint with *e*. For any $V \subset \mathbb{R}^2$ we write

$$V^* = V + (\frac{1}{2}, \frac{1}{2}).$$

For $x \in \mathbb{Z}^2$, we define

$$B(x,n) = \{(x_1, x_2) \in \mathcal{E} : x_1 \sim x_2, |x_1 - x|_{\infty} \le n, |x_2 - x|_{\infty} \le n\}.$$

 $x \sim y$ means x and y are nearest neighbors on the lattice \mathbb{Z}^2 . When x is the origin (0,0), we sometimes abbreviate B((0, 0), n) by B_n or B(n). We denote by $\partial B(x, n)$ the set

$$\partial B(x,n) = \{(x_1, x_2) \in \mathcal{E} : x_1 \sim x_2, |x_1 - x|_{\infty} = n, |x_2 - x|_{\infty} = n\}.$$

In this paper, we sometimes abuse notation and write B(e, n) for an edge *e* to mean the box $B(e_x, n)$ where e_x is the lower-left endpoint of *e*, defined as the first of the two endpoints of *e* in the lexicographic order on \mathbb{Z}^2 .

For the purpose of this paper, we define an annulus centered at $x \in \mathbb{Z}^2$ as the difference between two boxes of different sizes centered at *x*:

For
$$0 < n < N$$
, $B(x, n, N) = B(x, N) \setminus B(x, n)$.

We often abbreviate B((0, 0), n, N) as B(n, N) when x = (0, 0) is implied.

The distance notion in this paper is measured by the L_{∞} norm

$$||x - y||_{\infty} = \max_{i=1,2} |x_i - y_i|, \text{ where } x, y \in \mathbb{Z}^2.$$

A color sequence σ of length k is a sequence $(\sigma_1, \ldots, \sigma_k) \in \{0, 1\}^k$. Each σ_i indicates a "color", with O representing white (closed) and 1 representing black or (open). On the square lattice, the colors are encoded O for open, C for closed, O^* for dual open, and C^* for dual closed, although we are mostly interested in color sequences on the square lattice consisting of only open and closed dual.

An open (respectively, closed) primal arm in B(n, N) connecting ∂B_n and ∂B_N is a path of open (respectively, closed) edges in B(n, N) with one endpoint lying in ∂B_n and another endpoint in ∂B_N . We define an open (closed, resp.) *dual* arm in $B(n, N)^*$ connecting ∂B_n and ∂B_N to be a path on of open (respectively, closed) dual dual edges lying in $(B(n, N))^*$ and connecting ∂B_n to ∂B_N . Equivalently, a dual arm σ is a dual path such the (primal) path obtained by shifting (-1/2, -1/2) is an arm connecting ∂B_n and ∂B_N .

For 0 < n < N, we define a *k*-arm event with color sequence σ to be the event that there are *k* disjoint paths whose colors are specified by σ in the annulus B(n, N) connecting ∂B_n and ∂B_N .

$$A_{k,\sigma}(n,N) := \{\partial B_n \leftrightarrow_{k,\sigma} \partial B_N\}.$$

We note a technical point: for $A_{k,\sigma}(n, N)$ to be defined, *n* needs to be big enough for all *k* arms to be (vertex)-disjoint. We define $n_0(k)$ to be the smallest integer such that $|\partial B(n_0(k))| \ge k$. Color sequences that are equivalent up to cyclic order denote the same arm event.

In Section 4, we use *half-plane* versions of the arm events above. The half-plane event $A_{k,\sigma}^{hp}(n, N)$ is the event that $A_{k,\sigma}(n, N)$ occurs and all arms are contained in a half-plane $\{(x, y) \in \mathbb{R}^2 : \theta_1 x + \theta_2 y \le 0\}$ for some unit vector (θ_1, θ_2) .

We use special notation for the probabilities of certain arm events that occur frequently. We denote by $\pi_2(n, N)$ the two-arm probability for two arms, one open and one closed dual:

$$\pi_2(n,N) := \mathbb{P}(A_{2,OC}(n,N));$$

by $\pi_3(n, N)$ the three-arm probability for the event that there are two open arms and one closed dual arm in B(n, N)

$$\pi_3(n,N) := \mathbb{P}(A_{3,OOC}(n,N));$$

by $\pi_4(n, N)$ we denote the alternating four-arm probability $A_{4,OCOC}$

$$\pi_4(n,N) = \mathbb{P}(A_{4,OCOC}(n,N)).$$

Monochromatic k-arm probabilities are denoted by π'_k :

$$\pi'_k(n,N) := \mathbb{P}(A_{k,O\cdots O}(n,N)) = \mathbb{P}(A_{k,C\cdots C}(n,N)).$$

One of our results extends approximate color switching results to percolation on the square lattice (see Section 5). Thus, all polychromatic k-arm events, regardless of their color sequences, have comparable probabilities.

A crucial feature of arm events is their "smoothness", expressed in the following two Propositions. See [16, Proposition 12].

Proposition 1.2. Let $k \ge 1$ be an integer, and $\sigma \in \{O, C\}^k$ a color sequence. Then there are constants c, C > 0 such that, uniformly in n,

$$c\mathbb{P}(A_{k,\sigma}(n/2,N)) \le \mathbb{P}(A_{k,\sigma}(n,N)) \le CP(A_{k,\sigma}(n,2N))$$

and, for n < n' < N,

(5) $\mathbb{P}(A_{k,\sigma}(n,N)) \ge c \mathbb{P}(A_{k,\sigma}(n,n')) \mathbb{P}(A_{k,\sigma}(n',N)).$

Generally, we reserve the letter A for arm events, the letter B for boxes, the capital letter C (with various fonts) for circuits and events related to circuits, and the small letter c for various constants. All other notations will be specified as needed.

1.4. **The standard gluing construction.** One technique that we will repeatedly use in the proof, presented in Section 4, of the main estimate Proposition 3.1, is the standard gluing construction using the generalized Fortuin-Kasteleyn-Ginibre inequality (FKG) combined with Russo-Seymour-Welsh (RSW) estimates. This methodology was first applied extensively in H. Kesten's papers on critical percolation [13], [12]. Let us begin by stating the FKG and RSW estimates.

Theorem 1.3 (Generalized FKG, [16]). Consider two increasing events A^+ , \tilde{A}^+ , and two decreasing events A^- , \tilde{A}^- . Assume that there exist three disjoint finite sets of vertices \mathcal{A} , \mathcal{A}^+ and \mathcal{A}^- such that A^+ , A^- , \tilde{A}^+ and \tilde{A}^- depend only on the sites in, respectively, $\mathcal{A} \cup \mathcal{A}^+$, $\mathcal{A} \cup \mathcal{A}^-$, \mathcal{A}^+ and \mathcal{A}^- . Then we have

(6)
$$\hat{\mathbb{P}}(\tilde{A}^+ \cap \tilde{A}^- \mid A^+ \cap A^-) \ge \hat{\mathbb{P}}(\tilde{A}^+)\hat{\mathbb{P}}(\tilde{A}^-)$$

for any product measure $\hat{\mathbb{P}}$ on Ω .

Theorem 1.4 (Russo-Seymour-Welsh, [16]). Let k > 0, and let $H_k(n)$ be the event that there is a horizontal open crossing of the rectangle $[0, kn] \times [0, n]$. There exist $\delta_k > 0$ such that

(7)
$$\mathbb{P}(H_k(n)) \ge \delta_k, \quad n \ge 1$$

We illustrate the combination of the above results with an elementary construction showing that two pairs of arms, two open and two closed dual, from the origin to distance *n* and across the annulus B(n, N), respectively, can be glued to form the event $A_{2,OC}(N)$. The example is represented schematically in Figure 1, the blue box denotes the set of vertices \mathcal{A}^+ , the red box denotes the set of vertices \mathcal{A}^- , and the rest of B_N is \mathcal{A} . Then, A^+ is the event signifying the two open arms, A^- the two closed arms, with \tilde{A}^+ and \tilde{A}^- signifying the crossings in the blue and the red boxes respectively. Then, generalized FKG states we have

$$\mathbb{P}(\tilde{A}^+ \cap \tilde{A}^- \cap A^+ \cap A^-) \ge \mathbb{P}(\tilde{A}^+)\mathbb{P}(\tilde{A}^-)\mathbb{P}(A^+ \cap A^-).$$

By (7), one has $\mathbb{P}(\tilde{A}^+) \ge \delta > 0$ and $\mathbb{P}(\tilde{A}^-) \ge \delta' > 0$. Thus,

$$\mathbb{P}(A_{2,OC}(N)) \ge c \mathbb{P}(A_{2,OC}(n), A_{2,OC}(n, N)) = c \mathbb{P}(A_{2,OC}(n)) \mathbb{P}(A_{2,OC}(n, N)).$$

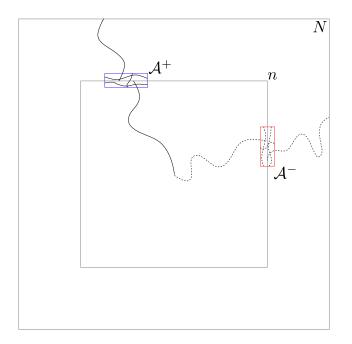


FIGURE 1. An example of a gluing construction using the generalized FKG and RSW estimates.

1.5. Acknowledgements. We wish to thank Michael Damron and Jack Hanson, with whom some of the ideas appearing here were developed and recorded in the unpublished note [4].

2. A three-arm path to $\partial B(n)$

The first step towards proving our main result is to find a replacement for the lowest path in [3]. Here we use ideas in the (unpublished) note [4]. The goal in this section is to derive the following lemma:

Lemma 2.1. There is a constant C > 0 independent of n such that

$$\mathbb{E}[S_{B_n(0)} \mid 0 \leftrightarrow \partial B_n] \le Cn^2 \pi_3(n).$$

The lemma is proved by constructing, on the event $\{0 \leftrightarrow \partial B_n\}$, a path γ from the origin to $\partial B(n)$ with expected length of order $n^2 \pi_3(n)$. Clearly, we then have

$$(8) S_{B_n(0)} \le \#\gamma.$$

In our construction, we frequently refer to the following quantity M = M(e), defined for each edge *e* inside B_n :

(9)
$$M(e) := \min(\operatorname{dist}(e, 0), \operatorname{dist}(e, \partial B_n)).$$

Proof of Lemma 2.1. On the event $\{0 \leftrightarrow \partial B_n\}$, let C_0 be the event that there is an open circuit around the origin in B_n . The definition of γ , and our estimate for S_n will depend on whether C_0 or C_0^c occurs.

2.1. Estimate on the event C_0^c . On $\{0 \leftrightarrow \partial B_n\} \cap C_0^c$, since there is no circuit, there exists a closed dual arm from the origin to the boundary. Let c be the first such path in the deterministic order of paths fixed in Section 1.3. We let γ be the open arm from the origin to ∂B_n closest to the counterclockwise side of c. Here, "closest" is measured by the number of edges (or area) between γ and c. By duality, for each edge $e \in \gamma$, there is a closed dual path coming from an endpoint of e^* to c.

For each edge $e \in \gamma$, there are two open arms and a closed dual arm from e to distance M(e). The open arms are obtained by following γ from e in either direction, and the closed dual arm is obtained following the closed dual path from e^* to \mathfrak{c} , and then following \mathfrak{c} to the origin or ∂B_n . Combining this fact with (8), we obtain:

(10)
$$\mathbb{E}[S_{B_n}, C_0^c \mid 0 \leftrightarrow \partial B_n] \leq \mathbb{E}[\#\gamma, C_0^c \mid 0 \leftrightarrow \partial B_n] \\\leq C \sum_{k=1}^{\lfloor n/2 \rfloor} \sum_{e:M(e)=k} \mathbb{P}(A_3(e, k) \mid 0 \leftrightarrow \partial B_n).$$

By independence, we have (11)

$$\mathbb{P}(A_{3}(e,k) \mid 0 \leftrightarrow \partial B_{n}) \leq \frac{\mathbb{P}(0 \leftrightarrow \partial B(\operatorname{dist}(0,e)/2))\mathbb{P}(A_{3}(e,k/2))\mathbb{P}(\partial B(\operatorname{dist}(0,e)/2+k) \leftrightarrow \partial B(n))}{\mathbb{P}(0 \leftrightarrow \partial B_{n})}$$

Since $k \leq \text{dist}(0, e)$, by quasi-multiplicativity as in [16, Proposition 12.2], we have for some constant C > 0,

(12) $\mathbb{P}(0 \leftrightarrow \partial B_n) \ge C\mathbb{P}(0 \leftrightarrow \partial B(\operatorname{dist}(0, e)/2))\mathbb{P}(\partial B(\operatorname{dist}(0, e)/2 + k) \leftrightarrow \partial B(n)).$

Using (11), (12) to estimate (10), we have

(13)
$$\mathbb{E}[S_{B_n}, C_0^c \mid 0 \leftrightarrow \partial B_n] \le C \sum_{k=1}^{\lfloor n/2 \rfloor} \mathbb{P}(A_3(e, k/2))$$
$$\le C \sum_{k=1}^{\lfloor n/2 \rfloor} k \pi_3(k).$$

To bound the final quantity, we use the following result, proved for example in [13, Eqn. (7)] and [3, Proposition 16].

Proposition 2.2. There exists C > 0 such that for all $L \in \mathbb{Z}^+$,

$$\sum_{l=1}^{L} l\pi_3(l) \le CL^2 \pi_3(L).$$

Applying this to (13), we immediately obtain the desired bound

$$\mathbb{E}[S_{B_n}, C_0^c \mid 0 \leftrightarrow \partial B_n] \le Cn^2 \pi_3(n).$$

2.2. Estimate on the event C_0 . On the event C_0 , we construct an open path γ from 0 to ∂B_n based on an idea in [4, Section 2.3]. We first need a number of definitions.

Begin by enumerating the disjoint open circuits around the origin. We denote the number of such circuits by \mathcal{K} . Let C_m be the *m*-th inner-most open circuit around the origin.

By definition, there is a closed dual path c_1 from a dual neighbor of the origin to the endpoint of the dual edge to an edge of the inner-most circuit C_1 . On $\{0 \leftrightarrow \partial B_n\}$, there is also an open path from the origin to C_1 . We let σ_1 the open path from the origin to C_1 that is closest to the counterclockwisde side of c_1 . Similarly, for $m = 2, ..., \mathcal{K}$, there is a closed dual path inside the region bounded by C_m but outside C_{m-1} joining the endpoint of a dual edge to C_{m-1} to the endpoint of a dual edge to C_m . We let c_m be the first such dual path, and σ_m be the open path connecting C_{m-1} to C_m that is closest to the counterclockwise side of c_m . Finally, by definition of \mathcal{K} , there necessarily is a dual path joining a dual edge to $C_{\mathcal{K}}$ to ∂B_n . We let $c_{\mathcal{K}}$ be the first such dual path. We define $\sigma_{\mathcal{K}+1}$ to be the open path joining $C_{\mathcal{K}}$ to ∂B_n that is closest to the counterclockwise side of $c_{\mathcal{K}}$.

The definition of the path γ from 0 to ∂B_n is now as follows. The initial segment of γ is σ_1 . From the endpoint of σ_1 on C_1 , we follow the circuit C_1 in the counterclockwise (?) direction to the endpoint of σ_2 on the circuit. Then, we repeat this procedure for $m = 2, ..., \mathcal{K}$, concatenating σ_m with the open subpath \tilde{C}_m of C_m obtained by following this circuit in the counterclockwise (?) direction, joining the endpoint of σ_m belonging to C_m to the endpoint σ_{m+1} on C_m . Finally, we add $\sigma_{\mathcal{K}+1}$ to the path γ .

It remains to estimate the expected volume $\mathbb{E}[\#\gamma \mid 0 \leftrightarrow \partial B_n]$. Proceeding as in the previous case C_0^c (see (10)), it suffices to estimate the conditional probability that an edge $e \in B_n$ belongs to any portion of γ .

2.2.1. The initial path σ_1 . Since σ_1 is the innermost circuit, if $e \in \sigma_1$, then by duality there is a closed dual path from *e* to the origin. Following the open circuit σ_1 in either direction starting from *e*, there are also two open arms from *e* to distance at least dist(*e*, 0). Recalling the notation (9), we have the estimate:

(14)
$$\mathbb{P}(e \in \sigma_1 \mid 0 \leftrightarrow \partial B_n) \le \mathbb{P}(A_3(e, M(e)) \mid 0 \leftrightarrow \partial B_n) \asymp \pi_3(\operatorname{dist}(e, 0)) \le \pi_3(M(e))$$

2.2.2. The final path $\sigma_{\mathcal{K}+1}$. For an edge $e \in \tilde{\sigma}^{\mathcal{K}+1}$, since $\tilde{\sigma}^{\mathcal{K}+1}$ is the outermost circuit, there is a closed dual path from *e* to the boundary. There are also two open arms along the open circuit $\tilde{\sigma}^{\mathcal{K}+1}$ to at least distance M(e). As in the previous case, we obtain the bound

(15)
$$\mathbb{P}(e \in \sigma_{\mathcal{K}+1} \mid 0 \leftrightarrow \partial B_n) \le C\pi_3(M(e)).$$

2.2.3. The intermediate paths σ_m for $m = 2, ..., \mathcal{K}$. In this case, we use the following lemma from [4]. We present here with the original proof for the reader's convenience.

Lemma 2.3 ([4], Lemma 11). Suppose $e \in \sigma_m$ for $1 \le m \le \mathcal{K}$. There is $1 \le l \le \frac{1}{2} \lfloor \log M(e) \rfloor$ such that

- (1) There are two disjoint open arms and one closed dual arm from e to $B(e, 2^{l-1})$.
- (2) If $l < \lfloor \log M(e) \rfloor$, there are four disjoint open arms from $\partial B(e, 2^l)$ to $\partial B(e, \frac{1}{2}M(e))$.

Proof. Let *x* be the endpoint of $\tilde{\sigma}^m$ with the least Euclidean distance to either endpoint of *e* (breaking ties arbitrarily), and let *y* be the other endpoint. Let l'' be the smallest l' such that $2l' \ge M$ or $B(e, 2^{l'})$ contains both *x* and *y*. Suppose first that $2^{l''} \ge M$. In this case, we let $l = \lfloor \log M \rfloor$. The two ends of $\tilde{\sigma}^m$ inside $B(e, 2^{l-1})$ form two open arms from *e* to $\partial B(e, 2^l)$. The edge of $\tilde{\sigma}^m$ with endpoint *y* has a dual edge connected by a dual closed path to c_k . Since the same is true of the edge e^* , we obtain a closed arm from e^* which extends at least to distance dist $(e, y) \ge 2^{l-1}$.

If $2^{l''} < M$, we let l = l''. As in the previous case, we obtain two open arms and a dual closed arm from *e* to distance 2^{l-1} . In addition, both *x* and *y* are contained in $B(e, 2^l)$, and each lies on one of the open circuits C_k and C_{k+1} around 0, whereas $0 \notin B(e, 2^{l-1})$ by the condition $2^l < M$. By following the circuits in both directions starting from *x*, *y*, we obtain four open arms from $\partial B(e, 2^l)$ to $\partial B(e, M)$.

On the event $\{e \in (\bigcup_{k=2}^{\mathcal{K}} \sigma_m)\}$, by Lemma 2.3, (11), (12) and a union bound over $l = 1, \ldots, \lfloor \log M \rfloor$, we have

(16)
$$\mathbb{P}\left(e \in \bigcup_{k=2}^{\mathcal{K}} \sigma_m \mid 0 \leftrightarrow \partial B_n\right) \le C \sum_{l=1}^{\lfloor \log M(e) \rfloor} \pi_3(2^{l-1}) \pi'_4(2^l, M(e))$$

where π'_4 denotes the monochromatic four-arm event. We show in Section 5, Proposition 5.2, that the monochromatic and polychromatic arm probabilities are ordered:

$$\pi'_4(n) \le \pi_4(n).$$

Therefore, using Reimer's inequality in the form

$$\pi_4(2^l, M(e)) \le \pi_3(2^l, M(e))\pi_1(2^l, M(e)),$$

we have

$$\begin{split} \sum_{l=1}^{\lfloor \log M(e) \rfloor} \pi_3(2^{l-1}) \pi_3(2^l, M(e)) \pi_1(2^l, M(e)) &\leq \sum_{l=1}^{\lfloor \log M(e) \rfloor} \pi_3(2^{l-1}) \pi_3(2^l, M(e)) \frac{2^{\epsilon l}}{M(e)^{\epsilon}} \\ &\leq \pi_3(M(e)) \sum_{l=1}^{\lfloor \log M(e) \rfloor} \frac{2^{\epsilon l}}{M(e)^{\epsilon}} \leq C \pi_3(M(e)) \end{split}$$

Inserting this estimate into (16), we obtain

$$\mathbb{P}(e \in \bigcup_{m=2}^{\mathcal{K}} \sigma_m \mid 0 \leftrightarrow \partial B_n) \leq C\pi_3(M(e)).$$

2.2.4. The circuits C_m for $m = 1, ..., \mathcal{K}$. 8 For this estimate, we again use a lemma from [4].

Lemma 2.4 ([4], Lemma 12). Suppose C_0 occurs and $e \in C_m$ for some $1 \le m \le \mathcal{K}$. There is $1 \le l \le \lceil \log M(e) \rceil$ such that:

- (1) *e* has two disjoint open arms and one closed dual arm to $\partial B(e, 2^{l-1})$
- (2) If $2^l < M$, there are four disjoint open arms from $\partial B(e, 2^l)$ to $\partial B(e, M(e))$.

Proof. By duality, since $e \in C_m$, there is a closed dual path in $int(C_m)$ connecting e^* to a dual neighbor of 0 if m = 1 or to the dual of some edge $e' \in C_{m-1}$ if m > 1. Let l be the minimum l' such that $2^{l'} \ge dist(e, e')$ if m > 1 (or $2^l \ge dist(e, 0)$ if m = 1). Then there are three arms from e to $\partial B(e, 2^l)$.

If $2^l < M(e)$, since $e' \in B(e, 2^l)$, we can find four arms from $\partial B(e, 2^l)$ by following the circuits C_k and C_{m-1} from e and e' in both directions.

Applying the above lemma and summing over *l*,

(17)
$$\mathbb{P}(e \in C_m \mid 0 \leftrightarrow \partial B_n) \le C\pi_3(\operatorname{dist}(e, 0)) \le C\pi_3(M(e)).$$

2.2.5. Summation on C_0 . As in the case of the C_0^c , we bound the length of the shortest path by the length of the path γ defined at the beginning of this subsection.

$$\mathbb{E}[S_{B_n}, C_0 \mid 0 \leftrightarrow \partial B_n] \leq \mathbb{E}[\#\gamma, C_0 \mid 0 \leftrightarrow \partial B_n]$$

$$\leq \sum_{e \in B_n} \mathbb{P}(e \in \{\sigma_1, \sigma_{\mathcal{K}+1}\} \mid 0 \leftrightarrow \partial B_n)$$

$$+ \sum_{e \in B_n} \mathbb{P}(e \in \cup_{m=2}^{\mathcal{K}} \sigma_m \mid 0 \leftrightarrow \partial B_n)$$

$$+ \sum_{e \in B_n} \mathbb{P}(e \in \cup_{m=1}^{\mathcal{K}} C_k \mid 0 \leftrightarrow \partial B_n).$$

Using (14), (15), (17) and summing over the values of e and M as in (10), we find

$$\mathbb{E}[S_{B_n(0)}, C_0 \mid 0 \leftrightarrow B_n] \le C n^2 \pi_3(n).$$

1

3. Proof of Theorem 1.1

In this section, we combine the result in [5], stated as Proposition 3.1, with the estimate of Lemma 2.1 to prove Theorem 1.1.

Let *j* be a sufficiently large integer, and ϵ , $\eta > 0$ be (small) parameters. In [5], the authors define a sequence of events $E_i(e, \epsilon, \nu)$ such that

• Each event depends only on the status of edges in the annulus

$$Ann_i = e_x + B(2^j, 2^{j + \lfloor \log \frac{1}{\epsilon} \rfloor})$$

around *e*. Recall the vertex $e_x \in \mathbb{Z}^2$ is the lower left endpoint of the edge *e*.

- If σ is any open path consisting of edges with three arms, two open and one dual closed extending to the outside of Ann_j which includes *e*, then there exists an open path *r* inside Ann_j which is edge-disjoint from σ , but whose endpoints *u* and *v* lie on σ .
- Denoting by τ the portion of σ between u and v, we have $e \in \tau$.
- The number of edges in *r* is at most *ν* times the number of edges in *τ*. We say that *r* is a *ν*-shortcut around *e*:

$$\#\tau \leq v \cdot \#r.$$

See [5], Section 5 and Appendix A for proofs of these statements.

The main result in [5], Proposition 5.6, is that, for $0 < \delta < 1$ and for $\epsilon > 0$ sufficiently small, there exist constants $c, \hat{c} > 0$ such that

(18)
$$\mathbb{P}\Big(\bigcap_{j=\lceil\frac{\delta}{8}\log n\rceil}^{\lfloor\frac{\delta}{4}\log n\rfloor} E_j(e,\epsilon,n^{-c})^c \mid A_3(e,n^{\delta/4})\Big) \le 2^{-\hat{c}\frac{\delta\epsilon^4\log n}{8\log(1/\epsilon)}}.$$

The estimate (18) implies that, conditional on the existence of 3 arms to distance $n^{\delta/4}$ with probability at least $1 - n^{-\eta}$, there is a shortcut around *e* which saves n^{-c} edges. See (19). We will apply this to find shortcuts around the path γ constructed in Section 2.

Our main result follows from (18) and the Proposition, the anologue of Proposition 8 in [5], with the lowest crossing of a box replaced by our path γ .

Proposition 3.1. For k < d and any event *E* depending only on the status of edges in B(e, k) there exists C > 0 such that

 $\mathbb{P}(E \mid 0 \leftrightarrow \partial B_n, e \in \gamma) \leq C\mathbb{P}(E \mid A_3(e, d)).$

Proposition 3.1 is proved in Section 4.

Proof of Theorem 1.1. Applying Proposition 3.1 and using (18) with some choice of $\delta > 0$ and $j \in (\frac{\delta}{8} \log n, \frac{\delta}{4} \log n)$, we have

(19)

$$\mathbb{P}(\text{there is no } n^{-c}\text{-shortcut around } e \mid e \in \gamma) \leq \mathbb{P}\left(\bigcap_{\substack{j \in \lceil \frac{\delta}{8} \log n \rceil \\ j \in \lceil \frac{\delta}{8} \log n \rceil}}^{\lfloor \frac{\delta}{4} \log n \rfloor} E_j(e, \epsilon, n^{-c})^c \mid e \in \gamma\right) \\
\leq c \mathbb{P}\left(\bigcap_{\substack{j \in \lceil \frac{\delta}{8} \log n \rceil \\ 8 \log (1/\epsilon)}}^{\lfloor \frac{\delta}{4} \log n \rfloor} E_j(e, \epsilon, n^{-c})^c \mid A_3(e, n^{\delta/4})\right) \\
\leq 2^{-c \frac{\delta \epsilon^4 \log n}{8 \log (1/\epsilon)}} \\
\leq n^{-\eta}.$$

Choose $\delta > 0$ small enough so that

$$(20) n^{1+2\delta} \le n^2 \pi_3(n),$$

and define the truncated box $\hat{B}(n) = B(n - n^{\delta})$.

Along the path γ , we now choose a collection of (vertex)-disjoint n^{-c} -shortcuts r_l in the sense such that the total length of the corresponding detoured paths τ_l is maximal. We define a path *s* from 0 to ∂B_n by taking the union of all the shortcuts r_l , together with all the edges of γ around which no detour exists.

Partitioning the edges in γ given $0 \leftrightarrow \partial B_n$ into the truncated part of the box, the edges with n^{-c} -shortcuts, and the edges without shortcut, we estimate the expected size of *s* as follows:

$$\mathbb{E}[\#s \mid 0 \leftrightarrow \partial B_n] \leq Cn^{1+\delta} + n^{-c} \sum_l \mathbb{E}[\#\tau_l \mid 0 \leftrightarrow \partial B_n] \\ + \mathbb{E}[\#\{e \in \gamma \cap \hat{B}(n) : e \text{ has no } n^{-c} \text{-shortcut}\} \mid 0 \leftrightarrow \partial B_n] \\ \leq Cn^{1+\delta} + n^{-c} \mathbb{E}[\#\gamma \cap \hat{B}(n) \mid 0 \leftrightarrow \partial B_n] + n^{-\eta} \mathbb{E}[\#\gamma \cap \hat{B}(n) \mid 0 \leftrightarrow \partial B_n] \\ \leq Cn^{1+\delta} + n^{-\min\{c,\eta\}} \mathbb{E}[\#\gamma \mid 0 \leftrightarrow \partial B_n].$$

By (20) and Lemma 2.1, we now have

$$\mathbb{E}[S_{B(0,n)} \mid 0 \leftrightarrow \partial B_n] \le \mathbb{E}[\#s \mid 0 \leftrightarrow \partial B_n] \le Cn^{2-\min\{c,\eta\}}\pi_3(n).$$

4. Improving on γ : connecting shortcuts around three-arm points

In this section, we derive the main estimate in Proposition 3.1 in Section 3: there is a constant C > 0 such that

(21)
$$\mathbb{P}(E(e,k) \mid 0 \leftrightarrow \partial B_n, e \in \gamma) \le C\mathbb{P}(E(e,k) \mid A_3(e,d))$$

where E(e, k) is any event that depends only on a box of size k such that

$$100k < M := \min\{\operatorname{dist}(e, 0), \operatorname{dist}(e, \partial B_n)\}$$

centered at *e* and $k < d \leq M$.

As in Section 2, we split the event $\{0 \leftrightarrow \partial B_n\}$ into the event C_0 that there exists an open circuit around the origin in B_n and its complement C_0^c . In Sections 2.1 and 2.2 respectively, we have defined a path γ from the origin to ∂B_n on each of these events. We estimate the conditional probability in (21) by splitting $\{0 \leftrightarrow \partial B_n\} \cap \{e \in \gamma\}$ into a number of cases, depending on the location of *e* and which part of the path γ the edge lies on. By the decomposition

$$\{0 \leftrightarrow \partial B_n\} \cap \{e \in \gamma\} = (\{e \in \gamma\} \cap C_0) \cup (\{e \in \gamma\} \cap C_0^c),$$

we have

(22) $\mathbb{P}(E(e,k) \mid 0 \leftrightarrow \partial B_n, e \in \gamma) \le \mathbb{P}(E(e,k) \mid e \in \gamma, C_0^c) + \mathbb{P}(E(e,k) \mid e \in \gamma, C_0).$

Hence it suffices to derive the estimate (21) with the left side replaced by $\mathbb{P}(E(e, k) | C, e \in \gamma)$, for $C = C_0$ or $C = C_0^c$. This involves intricate but standard gluing constructions using Russo-Seymour-Welsh and generalized Fortuin-Kasteleyn-Ginibre estimates. See Section 1.4 for a discussion of such constructions. In the interest of brevity, we do not spell out the full details of the applications of FKG and RSW, but only indicate the relevant connections and provide figures for the reader's guidance.

4.1. Estimate on C_0^c . Recall from Section 2.1 that C_0^c is the event that there is no open circuit around the origin in B_n . To minimize repetition, we treat this basic case carefully, and later indicate the necessary modifications to the argument for all other cases.

Recall also from Section 2.1 that c is the first closed dual path from the origin to ∂B_n in a fixed deterministic ordering of paths on the dual lattice. The path γ from the origin to ∂B_n was constructed by choosing the closest open path to c on the counterclockwise side. Therefore, for each edge $e \in \gamma$, there must be a closed dual path connecting e and c, resulting in an intersection point of the two closed dual paths.

Applying (22) to the splitting

$$\{0 \leftrightarrow \partial B_n\} = (C_0 \cap \{0 \leftrightarrow \partial B_n\}) \cup (C_0^c \cap \{0 \leftrightarrow \partial B_n\}),\$$

our task is to estimate

(23)
$$\mathbb{P}(E(e,k) \mid e \in \gamma, C_0^c) = \frac{\mathbb{P}(E(e,k), e \in \gamma, C_0^c)}{\mathbb{P}(e \in \gamma, C_0^c)}.$$

We find an upper bound for the numerator in (23) and, by a gluing construction, a lower bound for the denominator. We distinguish the two cases, depending on the location of e.

4.1.1. *Case A. e* is closer to the origin than to ∂B_n . In this case, M = dist(e, 0). The event in the probability in the numerator in (23), $\{E(e, k), C_0^c, e \in \gamma\}$, implies the occurence of

- a two-arm event in B(0, M/2),
- a three-arm event and E(e, k) in B(e, M/2),
- a two-arm event in the annulus B(5M/2, n).

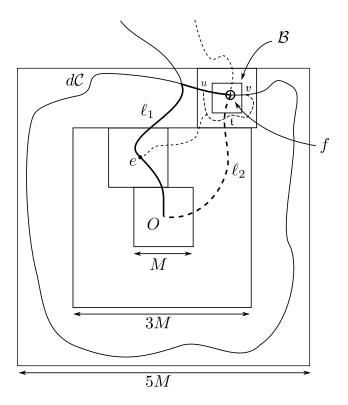


FIGURE 2. The construction on scale *M* around the origin 0 on the event C_0^c , Case A (M = dist(e, 0)). Here ℓ_1 is an open path from the origin to ∂B_n and ℓ_2 is a closed dual path from 0^{*} to ∂B_n^* . Such paths necessarily exist on the event C_0^c . The circuit in black represents dC, a circuit with defect. The area bounded by the bold black and dotted curves is the domain *J* in the definition of the event *D*. The construction in the figure forces the edge *e* to belong to the open path γ .

By independence, this gives the estimate

$$\mathbb{P}(E(e,k), e \in \gamma, C_0^c) \le \mathbb{P}(E(e,k), A_{2,OC}(M/2), A_{3,OOC}(e,M/2), A_{2,OC}(5M/2,n))$$

$$= \mathbb{P}(A_{2,OC}(M/2))\mathbb{P}(E(e,k), A_{3,OOC}(e,M/2))\mathbb{P}(A_{2,OC}(5M/2,n)).$$

$$(24)$$

The estimate for the denominator in (23) is somewhat more delicate, because we need to construct an event with probability of order

$$\mathbb{P}(A_{2,OC}(M/2))\mathbb{P}(A_{3,OOC}(e, M/2))\mathbb{P}(A_{2,OC}(5M/2, n))$$

which ensures the occurrence of $\{e \in \gamma\}$. The relevant construction is illustrated in Figure 2.

Definition 1. Let *D* be the event that

- (1) The edge *e* lies on an open arm ℓ_1 from the origin to ∂B_n .
- (2) There is an open circuit dC with a defect in the annulus B(3M/2, 5M/2). The defect edge f is contained in a box $\mathcal{B} \subset B(7M/4, 9M/4)$ of side length M/2.
- (3) There is a closed dual arc \mathfrak{k} inside dC, between the box \mathcal{B} and a box \mathcal{B}' with the same center as \mathcal{B} and twice the sidelength of \mathcal{B} . This arc connects two edges that are dual to two open edges u and v on the circuit with defect dC. u lies on the arc of dC between f and the endpoint of ℓ_1 on the circuit when the circuit is traversed in the counterclockwise direction. v lies between f and the endpoint of ℓ_1 when the circuit is traversed in the

clockwise direction. u and v are connected by an arc that consists only of open edges of dC inside \mathcal{B} as well as the (closed) defect edge f.

- (4) A dual neighbor 0^* of the origin is connected to ∂B_n^* by a closed dual path ℓ_2 , which necessarily contains the dual edge f^* , the dual of the defect edge in the first item. Consider the closed curve obtained by joining the origin to 0^* , followed by ℓ_2 , then following the circuit with defect *dC* in the *counterclockwise* direction from *f* to the endpoint of ℓ_1 on *dC*, and finally following ℓ_1 back to the origin. Denote the region bounded by this curve by *J*.
- (5) The dual edge e^* is connected to the arc f by a closed dual path lying inside J. In other words, f is connected to e^* to the *clockwise* side of ℓ_1 .

The importance of the event *D* is revealed by the following

Lemma 4.1. *The event* D *implies* $C_0^c \cap \{e \in \gamma\}$ *.*

Proof. The closed dual connections from the origin to ∂B_n^* imply the occurrence of C_0^c . Any closed dual path from the origin to ∂B_n must contain the edge f^* , and thus cross the dual arc \mathfrak{t} . This includes the arc \mathfrak{c} in the definition of γ in Section 2. Thus e^* is connected to \mathfrak{c} by a closed dual path starting at \mathfrak{c} such that the other endpoint is connected to the clockwise side of ℓ_1 . e must thus be part of the counterclockwise closest open path to \mathfrak{c} in B_n , so $e \in \gamma$.

Standard gluing constructions using generalized FKG as in previous sections give the following.

Lemma 4.2. There is a constant c > 0 such that if M = dist(e, 0) then, uniformly in the location of $e \in B_n$, we have

$$\mathbb{P}(D) \ge c \mathbb{P}(A_{2,OC}(M/2)) \mathbb{P}(A_{3,OOC}(e, M/2)) \mathbb{P}(A_{2,OC}(5M/2, n)).$$

Proof. The proof involves a repeated application of the generalized FKG (6) and RSW (7) estimates, as well as Proposition 1.2, to construct the connections indicated in Figure 4 and force the occurrence of the event D, following two general principles:

- connections across boxes or annuli with aspect ratio on a fixed scale (either *n* or *M*) have probabilities lower bounded by constants independent of *n*, and
- open (resp. dual closed) connections between differents scales $n_1 \ll n_2$ have probability costs comparable to arm events across the annulus $B(n_1, n_2)$.

For the construction inside the box \mathcal{B} , which contains the defect edge f, we use a second moment method. See Figure 3. Denoting by \mathcal{N} the number of closed dual edges e' in the box of side length M/8 with the same center as \mathcal{B} , such that e' is connected to I_1 and I_2 by two disjoint closed duals arms, and connected to I_3 and I_4 by two disjoint open arms, we have

$$cM^2\pi_{4,OCOC}(M) \leq \mathbb{E}[\mathcal{N}] \leq CM^2\pi_{4,OCOC}(M),$$

for some M > 0. A calculation analogous to that in [3, Proposition 5.9] shows that

$$\mathbb{E}[\mathcal{N}^2] \le C(\mathbb{E}[\mathcal{N}])^2.$$

By the second moment method, it follows that N > 0 with positive probability, in which case there as at least one such edge e'. Using generalized FKG, the closed dual arms emanating from e' are extended into a closed dual arm from the origin to ∂B_n , while the open arms are extended into the circuit with defect dC, as shown in Figure 2.

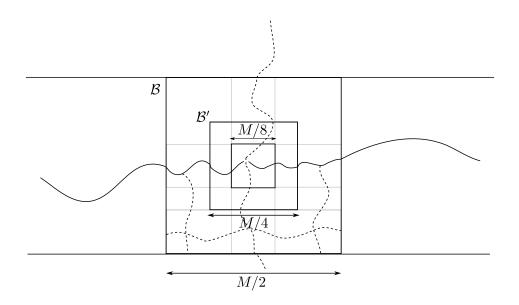


FIGURE 3. The construction inside the box \mathcal{B} to obtain a defect edge: we use the second moment method to show that, with probability bounded below uniformly in n, there is an edge inside a box of side length M/8 with four alternating arms (open, dual closed, open, dual closed) connecting to prescribed sides of the box \mathcal{B} . The open connections are then extended into an open circuit with defect. The closed dual connections are extended into an arm from the origin to ∂B_n . The overall cost of all connections indicated in this figure is bounded below by a constant.

Combining the previous two lemmas and using (5), we obtain that the denominator in (23) is bounded below:

$$\mathbb{P}(e \in \gamma, C_0^c) \ge c \mathbb{P}(A_{2,OC}(M/2)) \mathbb{P}(A_{3,OOC}(e, M/2)) \mathbb{P}(A_{2,OC}(2M, n)),$$

where c > 0 is a positive constant. Together with the upper bound (24), this implies the estimate

$$\mathbb{P}(E(e,k) \mid C_0^c, e \in \gamma) \le C\mathbb{P}(E(e,k) \mid A_{3,OOC}(e,M/2)),$$

in Case A, M = dist(e, 0).

4.1.2. *Case B. e is closer to* ∂B_n . In this case, $M = \text{dist}(e, \partial B_n)$, and we choose *l* such that $l \leq M$.

To estimate the numerator in (23), we separate B_n into three regions: the inner box $B_{n/2}$, the small box B(e, l) around e, and the region

$$B(n/2,n) \setminus B(e,l).$$

The event $\{E(e, k), e \in \gamma, C_0^c\}$ implies

- the existence of two arms, one open and one closed dual arm in $B_{n/2}$; the open arm connects the origin to $\partial B_{n/2}$, the closed dual arm connects a dual neighbor of the origin to $\partial B_{n/2}^*$;
- the joint occurrence, inside B(e, l), of E(e, k) and a three-arm event (two open arms, one closed dual) from e to distance l and

the existence, inside the region B_n ∩ (B(p(e), n/2)) \ B(e, l) of two arms, one open and one closed dual, from ∂B(e, l) to ∂B(p(e), n/2). Here p(e) is the orthogonal projection of the lower left endpoint of the edge e onto the boundary ∂B_n.

By independence, this gives the upper bound:

(25)

$$\mathbb{P}(E(e,k), e \in \gamma, C_0^c) \le \mathbb{P}(E(e,k), A_{2,OC}(n/2), A_{3,OOC}(l)) \\ = \mathbb{P}(A_{2,OC}(n/2))\mathbb{P}(A_{2,OC}^{hp}(l,n/2))\mathbb{P}(E(e,k), A_{3,OOC}(l)).$$

For the lower bound, we introduce an event *F* that implies the event $\{e \in \gamma\} \cap C_0^c$ when $M = \text{dist}(e, \partial B_n)$. See Figure 4 for an illustration.

Definition 2. The event F is defined by the simultaneous occurrence of the following

- (1) the edge *e* lies on an open arm ℓ_1 from the origin to ∂B_n ;
- (2) there is an open circuit dC with a defect in the annulus B(n/2, 3n/2). The defect edge f is contained in a box $\mathcal{B} \subset B(7n/16, 9n/16)$ of side length n/8;
- (3) there is a closed dual arc t outside dC in the annulus between the box B and a box B' with the same center as B and twice the side length of B. This arc connects two edges that are dual to two open edges u and v on the circuit with defect dC. u lies on the arc of dC between f and the endpoint of l₁ on the circuit when the circuit is traversed in the counterclockwise direction. v lies between f and the endpoint of l₁ when the circuit is traversed in the circuit is traversed in the clockwise direction. u and v are connected by an arc that consists only of open edges of dC inside B as well as the (closed) defect edge f;
- (4) a dual neighbor 0^* of the origin is connected to ∂B_n^* by a closed dual path ℓ_2 , which necessarily contains the dual edge f^* , the dual to the defect edge in the first item. Consider the closed curve formed by concatenating f^* and the portion of ℓ_2 from f^* to ∂B_n , then following ∂B_n in the *counterclockwise* direction from the endpoint of ℓ_2 on ∂B_n to the endpoint of ℓ_1 on dC, and finally following dC in the clockwise direction until one reaches f. Denote by J the region bounded by this curve.
- (5) The dual edge e^* is connected to the arc t by a closed dual path lying inside J. In other words, t is connected at e^* to the *clockwise* side of ℓ_1 .

By the same argument as for Lemma 4.2, we obtain the following.

Lemma 4.3. Let $e \in B_n$ and suppose that $M = \text{dist}(e, \partial B_n)$. The event F implies $\{e \in \gamma \cap C_0^c\}$.

By standard gluing constructions illustrated in Figure 4, one has the following:

Lemma 4.4. There is a constant c > 0 such that, if $M = \text{dist}(e, \partial B_n)$ then, uniformly in the location of e, we have

$$\mathbb{P}(F) \ge c \mathbb{P}(A_{2,OC}(n/2)) \mathbb{P}(A_{2,OC}^{hp}(p(e), 2M, n)) \mathbb{P}(E(e, k), A_{3,OOC}(e, M)).$$

Taken together, the last two lemmas give a lower bound for the denominator in (23) in case $M = \text{dist}(e, \partial B_n)$:

(26)
$$\mathbb{P}(e \in \gamma, C_0^c) \ge c \mathbb{P}(A_{2,OC}(n/2)) \mathbb{P}(A_{2,OC}^{hp}(p(e), 2M, n)) \mathbb{P}(E(e, k), A_{3,OOC}(e, M)).$$

Combining the upper bound (25) with the lower bound (26), we find

$$\mathbb{P}(E(e,k) \mid e \in \gamma, C_0^c) \le C\mathbb{P}(E(e,k) \mid A_3(e,M)).$$

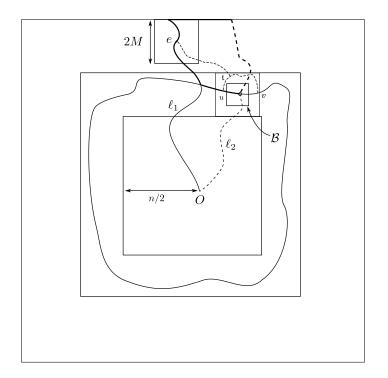


FIGURE 4. The construction in B_n on the event C_0^c in Case B ($M = \text{dist}(e, \partial B_n)$). As in Figure 2, ℓ_1 and ℓ_2 are open, respectively closed dual paths from the origin to distance *n* and the circuit in black represents a closed dual circuit with defect. The construction forces $e \in \gamma$.

4.2. Estimate on C_0 . When there exists at least one open circuit around the origin (C_0 occurs), the path γ , defined in Section 2.2, consists of portions of the successive innermost open circuits C_1, \ldots, C_K around the origin, as well as open paths $\sigma_1, \ldots, \sigma_{K+1}$ joining the origin to C_1 , the successive circuits to each other, and finally C_K to ∂B_n .

We write

$$\mathbb{P}(E(e,k) \mid e \in \gamma, C_0) = \frac{\mathbb{P}(E(e,k), e \in \gamma, C_0)}{\mathbb{P}(e \in \gamma, C_0)}.$$

The upper bound for the numerator will be obtained by a union bound along the decomposition

$$\gamma \subset \left(\cup_{m=1}^{\mathcal{K}} C_m\right) \cup \left(\cup_{m=1}^{\mathcal{K}+1} \sigma_m\right),$$

using estimates close to those obtained in Section 2 for the volume $\#\gamma$. For the denominator, we use

(27)
$$\mathbb{P}(e \in \gamma, C_0) \ge \mathbb{P}(e \in \sigma_1, C_0) + \mathbb{P}(e \in \bigcup_{m=2}^{\mathcal{K}} \sigma_m, C_0) + \mathbb{P}(e \in \sigma_{\mathcal{K}+1}, C_0).$$

We then obtain lower bounds on the terms on the right side of (27) by RSW/FKG constructions which force a given edge to belong to one of the portions of γ . As in the previous case, the constructions used depend on the location of the edge *e* in B_n .

4.2.1. Case A: the edge e is closer to the origin than to ∂B_n . In this case, we have

$$M = \operatorname{dist}(e, 0).$$

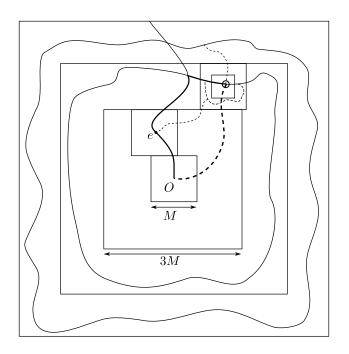


Figure 5

We write

(28)
$$\frac{\mathbb{P}(E(e,k), e \in \gamma, C_0)}{\mathbb{P}(e \in \gamma, C_0)} \leq \mathbb{P}(E(e,k) \mid e \in \sigma_1, C_0) + \mathbb{P}(E(e,k) \mid e \in \sigma_{\mathcal{K}+1}, C_0) + \mathbb{P}(E(e,k) \mid e \in \cup_{m=2}^{\mathcal{K}} \sigma_m, C_0) + \frac{\mathbb{P}(E(e,k), e \in \cup_{m=2}^{\mathcal{K}} C_m, C_0)}{\mathbb{P}(e \in \gamma, C_0)}$$

Estimate for $e \in \sigma_1$. We estimate the conditional probability

(29)
$$\mathbb{P}(E(e,k) \mid e \in \gamma, C_0)$$

When M = dist(e, 0) (e is closer to the origin), the event $\{E(e, k), e \in \sigma_1, C_0\}$ implies

- a two-arm event in B(0, M/2): an open arm from the origin to $\partial B(0, M/2)$, and a closed dual arm from a dual neighbor of the origin to $\partial B(0, M/2)^*$;
- the occurrence of E(e, k) and a three-arm event (two open, one closed dual) in B(e, M/2) and
- an open arm in the annulus B(2M, n) from $\partial B(2M)$ to ∂B_n .

By independence of the regions involved, we obtain the upper bound

(30)
$$\mathbb{P}(e \in \sigma_1, C_0, E(e, k)) \le \mathbb{P}(A_{2,OC}(M/2))\mathbb{P}(E(e, k), A_{3,OOC}(e, M/2))\mathbb{P}(A_{1,O}(2M, n))$$

We bound the denominator in (29), $\mathbb{P}(e \in \sigma_1, C_0)$, below using a construction analogous to that in Section 4.1, Case A, but inside an open circuit on scale *M*. See Figure 5. This forces $e \in \sigma_1$. Thus:

(31)
$$\mathbb{P}(e \in \sigma_1, C_0) \ge c \mathbb{P}(A_{2,OC}(M/2)) \mathbb{P}(A_{1,O}(2M, n)) \mathbb{P}(A_{3,OOC}(M/2)).$$

Combining (30) and (31), we have

$$\mathbb{P}(E(e,k) \mid e \in \sigma_1, C_0) \le C\mathbb{P}(E(e,k) \mid A_3(e,M/2)).$$

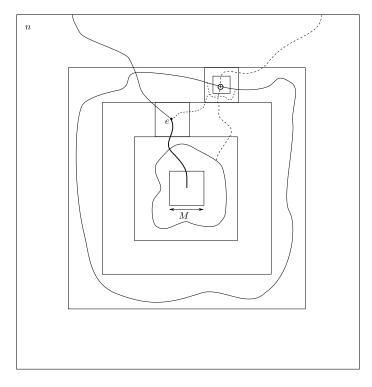


Figure 6

Estimate for $\sigma_{\mathcal{K}+1}$. We now estimate the conditional probability

 $\mathbb{P}(E(e,k) \mid e \in \sigma_{\mathcal{K}+1}, C_0).$

When *e* is closer to the origin, the event $\{E(e, k), e \in \sigma_{\mathcal{K}+1}, C_0\}$ implies

- the joint occurrence, inside B(e, M/2), of the event E(e, k), and a three-arm event $A_{3,OOC}(e, M/2)$;
- a two-arm event (one open arm and one closed dual arm) in the annular region B(2M, n); and
- the existence of an open arm connection in B(0, M/2).

This gives the upper bound:

$$\mathbb{P}(E(e,k), e \in \sigma_{\mathcal{K}+1}, C_0) \le \mathbb{P}(A_{1,O}(e, M/2))\mathbb{P}(E(e,k), A_{3,OOC}(e, M/2))\mathbb{P}(A_{2,OC}(2M, n)) \le \mathbb{P}(A_{2,OC}(2M, n)) \le \mathbb{P}(A_{2,OC$$

By the construction illustrated in Figure 6, we also have the lower bound

$$\mathbb{P}(e \in \sigma_{\mathcal{K}+1}, C_0) \ge c \mathbb{P}(A_{1,O}(e, M/2)) \mathbb{P}(A_{3,OOC}(e, M/2)) \mathbb{P}(A_{2,OC}(2M, n)).$$

Combining the previous two estimates, we obtain

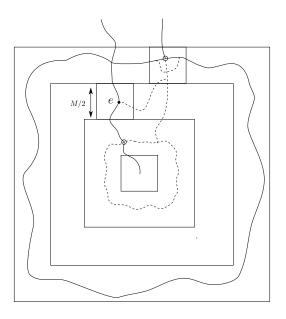
$$\mathbb{P}(E(e,k) \mid e \in \sigma_{\mathcal{K}+1}, C_0) \le C\mathbb{P}(E(e,k) \mid A_3(e, M/2)).$$

The intermediate paths σ_m for $m = 2, ..., \mathcal{K}$. To estimate the conditional probability

(32)
$$\mathbb{P}(E(e,k) \mid e \in \bigcup_{m=2}^{\mathcal{K}} \sigma_m, C_0).$$

Here we use a modification of Lemma 2.3 from Section 2 to obtain an upper bound.

Lemma 4.5. Suppose $e \in \sigma_m$ for some $m = 2, ..., \mathcal{K}$. Then there exists $\log(2k) \le j \le \log M$ such that





- (1) E(e, k) and $A_{3,OOC}(e, 2k)$ occur;
- (2) there are two arms, one open and one closed dual, inside $B(e, 2k, 2^j)$, from $\partial B(e, 2k)$ to $\partial B(e, 2^j)$;
- (3) there are four open arms from $\partial B(e, 2^j)$ to B(e, M); and
- (4) there is an open arm from the origin to distance M.

Assuming Lemma 4.5, using (the half-plane analog of) Theorem 5.2, we have the estimate

$$\mathbb{P}(E(e,k), e \in \bigcup_{m=1}^{\mathcal{K}} \sigma_m, C_0)$$

$$\leq \mathbb{P}(A_{1,O}(M)) \sum_{j=\lceil \log(2k) \rceil}^{\lfloor \log M \rfloor} \mathbb{P}(E(e,k), A_{3,OOC}(e,2k)) \mathbb{P}(A_{3,OOC}(e,2k,2^j)) \mathbb{P}(A_{4,OOOO}(2^j,M))$$

(33)

$$\leq \mathbb{P}(A_{1,O}(M))\mathbb{P}(E(e,k), A_{3,OOC}(e,M)) \sum_{j=\lceil \log(2k) \rceil}^{\lfloor \log M \rfloor} \frac{2^{j\epsilon}}{M^{\epsilon}}$$

$$\leq C\mathbb{P}(A_{1,O}(M))\mathbb{P}(E(e,k), A_{3,OOC}(e,M)).$$

Thus, we obtain the upper bound,

(34)
$$\mathbb{P}(E(e,k), e \in \bigcup_{m=2}^{\mathcal{K}} \sigma_m, C_0) \le C\mathbb{P}(E(e,k), A_{3,OOC}(M))\mathbb{P}(A_{1,O}(M))$$

For the denominator in (32), we have the following lower bound, a consequence of the construction illustrated in Figure 7:

(35)
$$\mathbb{P}(e \in \bigcup_{m=1}^{\mathcal{K}} \sigma_m, C_0) \ge c \mathbb{P}(A_{3,OOC}(M)) \mathbb{P}(A_{1,O}(M)).$$

The circuits C_m , $m = 1, ..., \mathcal{K}$. This case is dealt with in a manner similar to the probability of the event $\{e \in \bigcup_{m=2}^{\mathcal{K}} \sigma_m, C_0\}$. The upper bound in this case is of the same form as (34):

$$\mathbb{P}(E(e,k), e \in \bigcup_{m=1}^{\mathcal{K}+1} C_m, C_0) \le C\mathbb{P}(E(e,k), A_{3,OOC}(e,M))\mathbb{P}(A_{1,O}(M)).$$
²⁰

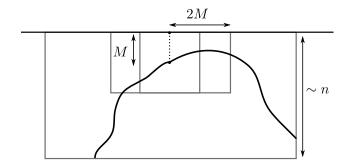


FIGURE 8. The existence of a two open arms to distance *n* from an edge *e* at distance *M* from ∂B_n implies the two-arm event $A_{2,OO}(M)$ and the half-plane event $A_{2,OO}^{hp}(p(e), 2M, n)$.

To control the denominator in the last term of (28), we use the lower bound (35)

$$\mathbb{P}(e \in \gamma, C_0) \ge \mathbb{P}(e \in \bigcup_{m=1}^{\mathcal{R}} \sigma_m, C_0) \ge c \mathbb{P}(A_{3,OOC}(e, M)) \mathbb{P}(A_{1,O}(M)).$$

4.2.2. Case B: e is closer to ∂B_n than the origin. In this case, we estimate the ratio

$$\frac{\mathbb{P}(E(e,k), e \in \gamma, C_0)}{\mathbb{P}(e \in \gamma, C_0)}$$

using the lower bound (27) instead of (28). Since it requires constructions close to the boundary of the box B_n , this case is more involved.

Denote by $p_x(e)$ the projection onto ∂B_n of the lower left endpoint of e (the first of the two endpoints in the lexicographic order on \mathbb{Z}^2) along the *x*-axis, and by $p_y(e)$ the projection of the lower left endpoint onto ∂B_n along the *y*-axis. Finally, let p(e) be the ℓ^2 projection of the lower left endpoint onto ∂B_n . To simplify the proofs of the estimates below, we will assume that

 $M = \operatorname{dist}(e, \partial B_n) = \operatorname{dist}(e, p(e)) \ll \max\{\operatorname{dist}(e, p_x(e)), \operatorname{dist}(e, p_y(e))\} \ge cn.$

This amounts to assuming that the edge *e* is not close to a corner of the box ∂B_n . The case when *e* is close to a corner is dealt with by similar constructions to those in this section, involving the use of quarter-plane arm events instead of half-plane events.

We make extensive use of the *half-plane* events $A_{k,\sigma}^{hp}$. Their relevance here is illustrated in Figure 8. For example, if $e \in \partial B_n$ is at distance $M \ll n$ from the boundary and has two open arms to distance $\sim n$, then this implies the simultaneous occurrence of the two-arm event $A_{2,OO}(e, M)$ and the occurrence of two open arms inside $B_n \cap B(p(e), 2M, n)$ of two open arms from $\partial B(2M)$ to $\partial B(n)$. This last event is the half-plane arm event $A_{2,OO}(e, 2M, n)$.

Estimate for $e \in \sigma_1$. We estimate

$$\frac{\mathbb{P}(E(e,k), e \in \sigma_1, C_0)}{\mathbb{P}(e \in \gamma, C_0)}$$

When the edge e is closer to the boundary $(M = \text{dist}(e, \partial B_n))$, the following occur:

- three arms, two open and one closed dual, inside B(e, M) from e to $\partial B(e, M)$;
- four arms, three open and one closed dual, in the semi-annular region $B_n \cap B(p(e), 2M, n/4)$ and

• two arms, one open and one closed dual, from the origin to distance n/4.

By independence, this results in the bound

(36)
$$\mathbb{P}(e \in \sigma_1, C_0) \le \mathbb{P}(A_{3,OOC}(e, M), E(e, k))\mathbb{P}(A_{2,OC}(n/4))\mathbb{P}(A_{2,OC}^{hp}(M, n/4)).$$

For the lower bound, we use the construction illustrated in Figure 9 to obtain bound

$$\mathbb{P}(e \in \gamma, C_0) \geq \mathbb{P}(e \in \sigma_{\mathcal{K}+1})$$

$$\geq c \mathbb{P}(A_{3,OOC}(e, M)) \mathbb{P}(A_{1,O}(n/4)) \mathbb{P}(A_{2,OC}^{hp}(M, n/4))$$

$$\geq c \mathbb{P}(A_{3,OOC}(e, M)) \mathbb{P}(A_{2,OC}(n/4)) \mathbb{P}(A_{2,OC}^{hp}(M, n/4)).$$

Using (36) and (37), we have

$$\frac{\mathbb{P}(E(e,k), e \in \sigma_1, C_0)}{\mathbb{P}(e \in \gamma, C_0)} \le C\mathbb{P}(E(e,k) \mid A_3(e,M)).$$

Estimate for $e \in \sigma_{\mathcal{K}+1}$. When *e* is closer to the boundary $(M = \text{dist}(e, \partial B_n))$, we use the following lemma to obtain an upper bound for the probability $\mathbb{P}(E(e, k), e \in \sigma_{\mathcal{K}+1}, C_0)$.

Lemma 4.6. Suppose $e \in \sigma_{\mathcal{K}+1}$ and $M = \text{dist}(e, \partial B_n)$. If $E(e, k) \cap C_0$ occurs, then there exists $\log(2k) < j \le l \le \log(n/4)$ such that

- E(e, k) and the three-arm event $A_{3,OOC}(e, M)$ occur;
- there are two arms in $B_n \cap B(p(e), 2M, 2^j)$, one open and one closed dual, from $\partial B(p(e), 2M)$ to $\partial B(p(e), 2^j)$;
- there are three arms, two open and one closed dual, in $B_n \cap B(p(e), 2^j, 2^l)$ from $\partial B(p(e), 2^j)$ to $\partial B(p(e), 2^l)$;
- there are four open arms inside $B_n \cap B(p(e), 2^l, n/4)$ and
- there is an open arm in B(0, n/4) from the origin to $\partial B(0, n/4)$.

Proof. On C_0 , enumerate the successive innermost circuits as $C_1, \ldots, C_{\mathcal{K}}$. If $e \in \sigma_{\mathcal{K}+1}$, then e and p(e) lie outside $C_{\mathcal{K}}$. We let j be the least integer such that $B(p(e), 2^j) \cap C_{\mathcal{K}} \neq \emptyset$, and $l \ge j$ be the least l such that $B(p(e), 2^l) \cap C_{\mathcal{K}-1} \neq \emptyset$ if $\mathcal{K} \ge 2$. Otherwise, we set $l = \lceil \log(n/4) \rceil$. It is now easy to check that the claims regarding the arm events hold.

Decomposing according to the distances 2^{j} , 2^{l} , we estimate

$$\frac{\mathbb{P}(e \in \sigma_{\mathcal{K}+1}, C_0)}{\mathbb{P}(A_{1,O}(n/4))\mathbb{P}(E(e, k), A_{3,OOC}(e, M))}$$

by the sum

$$\sum_{\log(2k) < j \le l \le \log(n/4)} \mathbb{P}(A_{2,OC}^{hp}(p(e), 2M, 2^j)) \mathbb{P}(A_{3,OOC}^{hp}(p(e), 2^j, 2^l)) \mathbb{P}(A_{4,OOOO}^{hp}(2^l, n/4))$$

$$(38) \leq \sum_{\log(2k) < j \le l \le \log(n/4)} \mathbb{P}(A_{2,OC}^{hp}(p(e), 2M, 2^j)) \mathbb{P}(A_{2,OC}^{hp}(p(e), 2^j, 2^l)) \frac{2^{\epsilon j}}{2^{\epsilon l}} \mathbb{P}(A_{2,OO}^{hp}(2^l, n/4)) \frac{2^{2\epsilon l}}{n^{2\epsilon}} \le C \mathbb{P}(A_{2,OC}^{hp}(p(e), 2M, n/4)).$$

This gives the upper bound

(39)
$$\mathbb{P}(e \in \sigma_{\mathcal{K}+1}, C_0) \le C\mathbb{P}(A_{1,O}(n/4))\mathbb{P}(E(e,k), A_{3,OOC}(e,M/2))\mathbb{P}(A_{2,OC}^{hp}(p(e), 2M, n/4)).$$

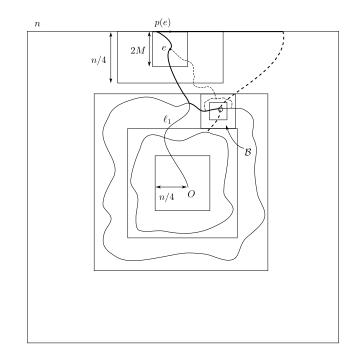


FIGURE 9. The construction near the boundary used to obtain the lower bound (40).

The main estimate for the denominator $\mathbb{P}(e \in \gamma, C_0)$ in this case is:

(40) $\mathbb{P}(e \in \gamma, C_0) \ge \mathbb{P}(e \in \sigma_{\mathcal{K}+1}, C_0) \ge c \mathbb{P}(A_{1,O}(n/4)) \mathbb{P}(A_{3,OOC}(e, M)) \mathbb{P}(A_{2,OC}^{hp}(p(e), M, n/4))).$

This is obtained by the construction illustrated in Figure 9. Combining (39) and (40), we obtain the desired estimate:

 $\mathbb{P}(E(e,k) \mid e \in \sigma_{\mathcal{K}+1}, C_0) \le C\mathbb{P}(E(e,k) \mid A_3(e,M)), \quad \text{if } M = \text{dist}(e, \partial B_n).$

Estimate for $e \in \bigcup_{m=2}^{\mathcal{K}} \sigma_m$. When $M = \operatorname{dist}(e, \partial B_n)$, we have the upper bound (41)

$$\mathbb{P}(E(e,k), e \in \bigcup_{m=1}^{\mathcal{K}+1} \sigma_m, C_0) \le C \mathbb{P}(A_{3,OOC}(e,M), E(e,k)) \mathbb{P}(A_{1,O}(e,n/4)) \mathbb{P}(A_{2,OC}^{hp}(p(e), 2M, n/4)).$$

This estimate follows from the following lemma, which is proved along the same lines as Lemma 2.3 in Section 2 and Lemma 4.6 in Section 4.2.2.

Lemma 4.7. Suppose $M = \text{dist}(e, \partial B_n)$. Then, either

- the event E(e, k) and the three-arm event $A_{3,OOC}(e, M)$ occur;
- there are four open arms $B_n \cap B(p(e), 2M, n/4)$ and
- there is an open arm in B(e, n/4) from the origin to $\partial B(e, n/4)$.

or there is $\log(2k) \le j \le \log M$ such that

- the event E(e, k) and the three-arm event $A_{3,OOC}(e, M)$ occur;
- there are two arms, one open and one closed dual arm in $B_n \cap B(p(e), 2M, 2^j)$ from $\partial B(p(e), M)$ to $\partial B(p(e), 2^j)$;
- there are four open arms in $B_n \cap B(p(e), 2^j, n/4)$ from $\partial B(p(e), 2^j)$ to $\partial B(p(e), n/4)$ and
- there is an open arm in B(e, n/4) from the origin to $\partial B(e, n/4)$.

Applying the lemma and decomposing according to the distance j as in (33), (38), we obtain the estimate (41).

For the denominator, we use the lower bound (40) already established for the the event $\{e \in \sigma^{\mathcal{K}+1}\}$.

(42)
$$\mathbb{P}(e \in \sigma_{\mathcal{K}+1}, C_0) \ge c \mathbb{P}(A_{3,OOC}(e, M)) \mathbb{P}(A_{2,OC}^{hp}(p(e), M, n/4)) \mathbb{P}(A_{1,O}(n/4)).$$

Combining (41) and (42), we find

$$\frac{\mathbb{P}(e \in \bigcup_{m=2}^{\mathcal{K}} \sigma_m, C_0)}{\mathbb{P}(e \in \gamma, C_0)} \le \mathbb{P}(E(e, k) \mid A_{3,OOC}(e, M)).$$

Estimate for $e \in \bigcup_{m=1}^{\mathcal{K}+1} C_m$. This case can be handled very similarly to that in the previous section. By a variant of Lemma 4.7, we obtain the upper bound:

(43)
$$\mathbb{P}(E(e,k), e \in \bigcup_{m=1}^{\mathcal{K}+1} C_m, C_0) \le C\mathbb{P}(E(e,k), A_3(e,M))\mathbb{P}(A_{2,OC}^{hp}(p(e),M,n/4))\mathbb{P}(A_{1,O}(n/4)).$$

We use the lower bound established for $\mathbb{P}(e \in \gamma, C_0)$ in (40). Combined with the upper bound (43), we obtain

$$\frac{\mathbb{P}(E(e,k), e \in \bigcup_{m=1}^{\mathcal{K}+1} C_m, C_0)}{\mathbb{P}(e \in \gamma, C_0)} \le C\mathbb{P}(E(e,k) \mid A_{3,OOC}(M))$$

5. Comparing Monochromatic and Polychromatic k-Arm Events and Color Switching

In the final summation of Section 2, we have used the estimate

(44)
$$\pi'_4(n) \le \pi_4(n).$$

Recall that π'_k denotes the monochromatic *k*-arm event and π_k denotes the polychromatic *k*-arm event. An inequality like (44) was obtained for site percolation on the triangular lattice by Beffara and Nolin [2] as a consequence of an inequality of Reimer's, which we now state. For any $A, B \subset \Omega$ (here Ω is a general percolation space), $A \circ B$ denotes the disjoint occurrence of *A* and *B*. \overline{B} is defined by "flipping" every configuration in $B: \overline{B} := \{1 - \omega : \omega \in B\}$. Reimer's inequality states

Theorem 5.1 ([17], Theorem 1.2). *For any* $A, B \subset \Omega$ *, we have*

$$\mathbb{P}(A \circ B) \le \mathbb{P}(A \cap \overline{B})$$

On the triangular lattice, we consider a site percolation on the vertices

$$V = \{ x + e^{i\pi/3} y : x, y \in Z \}.$$

The edge set is $\mathcal{E} = \{(v, v') : |v - v'|_1 = 1\}$. The percolation probability measure is defined on the state space $\{0, 1\}^V$. We color open sites black (denoted by *B*) and closed sites white (denoted by *W*). Duality is conveniently obtained on the triangular lattice as the dual lattice coincides with the original and the dual configuration $\omega^* \in \Omega^* = \Omega$ for each configuration $\omega \in \Omega$ is defined by $\omega^*(v) = 1 - \omega(v)$.

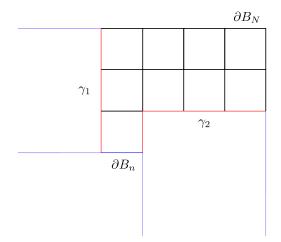


FIGURE 10. The region enclosed by γ_1 , γ_2 (in red), a portion of ∂B_n (in blue), and a portion of ∂B_N consists of all the edges in black.

On the triangular lattice, let $E_1 = A_{k-1,B...B}$ be a black (k-1)-arm event, and $E_2 = A_{1,B}$ be a black 1-arm event. We have $\overline{E}_2 = A_{1,W}$. Applying Theorem 5.1, we have

(45)

$$\mathbb{P}(A_{k,B...B}) = \mathbb{P}(A_{k-1,B...B} \circ A_{1,B})$$

$$\leq \mathbb{P}(A_{k-1,B...B} \cap A_{1,W})$$

$$= \mathbb{P}(A_{k,B...BW}).$$

The following theorem comparing monochromatic and polychromatic k-arm events has been expected on the square lattice, where it no longer follows directly from Reimer's inequality.

Theorem 5.2. For Bernoulli bond percolation on the square lattice, for any $k \ge 2$, $n_0(k) < n < N$,

(46)
$$\pi'_k(n,N) \le \pi_k(n,N).$$

Remark. Minor modifications of the proofs below show the estimate (46) with the arm events $A_{k,\sigma}(n, N)$ replaced by the half-plane versions $A_{k,\sigma}^{hp}(n, N)$.

On the square lattice, Theorem 5.2 does not follow from Theorem 5.1 as on the triangular lattice. This is because flipping a configuration with an open arm creates a closed arm on the primal lattice instead of a closed dual arm. To overcome this difficulty, we introduce a procedure to shift the configuration in a region S from the primal lattice to the dual lattice.

A connected region in \mathcal{E} is a connected set of edges. We consider regions that are defined by including all the edges in a two-dimensional domain bounded by some Jordan curves. For the purpose of our application, we consider connected regions $S \subset B(n, N)$ enclosed by two disjoint (primal) arms from ∂B_n to ∂B_N , as well as portions of the boundaries of B_n and B_N . For technical reasons, we exclude the (topological) boundary of S in the definition of S except for the portion on ∂B_N .

We define the event $A_{k,\sigma}(S)$ in a similar manner to the arm event $A_{k,\sigma}(n, N)$, but with the *k* disjoint arms (connecting ∂B_n and ∂B_N) are restricted to lie in a subset *S* of B(n, N) instead. We also note that, since we have excluded the edges in the two disjoint arms that form parts of the boundary of *S*, say γ_1, γ_2 , in the definition of the region *S*, the *k* arms in $A_{k,\sigma}(S)$ are automatically

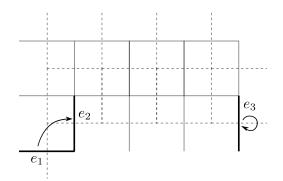


FIGURE 11. All solid lines are edges in S and all dotted lines are dual edges of the edges in S. e_2 inherits its status in ω' from e_1 (in ω). e_3 inherits its status in ω' from itself.

disjoint from γ_1, γ_2 . The goal is to find a bijection of configurations on S which maps the event $A_{1,C}(S)$ to $A_{1,C^*}(S)$.

Lemma 5.3. For any n < N and any connected region $S \subset \mathcal{E}$ enclosed by the four arcs: two disjoint paths from ∂B_n to ∂B_N , a sub-interval of ∂B_n , and a sub-interval of ∂B_N , we have

$$\mathbb{P}(A_{1,C}(S)) = \mathbb{P}(A_{1,C^*}(S)).$$

Proof. Our goal is to define a measure-preserving transformation T on configurations of the edges in S. We first set some deterministic ordering of all edges in B_N . This induces an ordering of the edges in *S*, which we enumerate as e_1, \ldots, e_m .

Given an initial configuration $(\omega(e_1), \ldots, \omega(e_m)) \in \{0, 1\}^S$, we determine the image configuration $(\omega'(e_1), \ldots, \omega'(e_m))$ by the following correspondence:

• If $(e_i)^* - \frac{1}{2}(\mathbf{e}_1 + \mathbf{e}_2) \in S$, then we let

$$\omega'^{*}((e_{i})^{*}) = \omega'(e_{i}) := \omega((e_{i})^{*} - \frac{1}{2}(\mathbf{e}_{1} + \mathbf{e}_{2})).$$

(Note that $(e_i)^* - \frac{1}{2}(\mathbf{e}_1 + \mathbf{e}_2)$ is on the primal lattice \mathcal{E} .) In this case, we say that e_i inherited its status in ω' from (the status of) $(e_i)^* - \frac{1}{2}(\mathbf{e}_1 + \mathbf{e}_2)$ (in ω).

• If $(e_i)^* - \frac{1}{2}(\mathbf{e}_1 + \mathbf{e}_2) \notin S$, then the status of e_i in ω' remains the same as in ω :

$$\omega'(e_i) := \omega(e_i)$$

In this case, we say e_i inherited its status in ω' from itself.

We classify the edges of *S* into three sets:

- (1) An edge *e* is in $\mathcal{E}_0(T)$ if no edge inherits its status in ω' from *e* in ω .
- (2) An edge e is in $\mathcal{E}_1(T)$ if exactly one edge (including possibly e itself) inherits its status in ω' from *e* in ω .
- (3) An edge e is in $\mathcal{E}_2(T)$ if two edges (including possibly e itself) inherit their status in ω' from *e* in ω .

By counting the number of edges inheriting their status from each of the sets \mathcal{E}_i , i = 0, 1, 2, we have:

$$|S| = |\mathcal{E}_0| + |\mathcal{E}_1| + |\mathcal{E}_2| = 0 \cdot |\mathcal{E}_0| + |\mathcal{E}_1| + 2|\mathcal{E}_2|$$

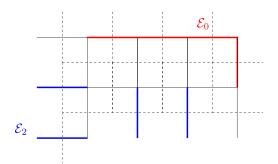


FIGURE 12. All solid lines are edges in *S* and all dotted lines are dual edges of the edges in *S*. Under transformation *T*, the red edges belong to \mathcal{E}_0 ; the blue edges belong to \mathcal{E}_2 ; and the black edges belong to \mathcal{E}_1 .

Therefore, $|\mathcal{E}_0| = |\mathcal{E}_2|$.

We now assign new status to the edges in \mathcal{E}_2 . Enumerate the edges in \mathcal{E}_0 and \mathcal{E}_2 according to the deterministic order fixed in the beginning so that

$$\mathcal{E}_0 = (e_{\alpha_1}, \dots, e_{\alpha_K})$$
$$\mathcal{E}_2 = (e_{\beta_1}, \dots, e_{\beta_K})$$

where $K = |\mathcal{E}_0| = |\mathcal{E}_2|$. Set

(47) $\omega'(e_{\beta_i}) := \omega(e_{\alpha_i}), \quad i = 1, \dots, K.$

This definition guarantees that this transformation is invertible, as no information (status of edges in \mathcal{E}_0) is lost. We define an analogous transformation T', which we will show to be the inverse of T. Given an initial configuration ($\omega'(e_1), \ldots, \omega'(e_m)$), first assign the status of each edge e_i as follows.

$$\omega(e_i) = \omega'((e_i)^* + \frac{1}{2}(\mathbf{e}_1 + \mathbf{e}_2)), \text{ if } (e_i)^* + \frac{1}{2}(\mathbf{e}_1 + \mathbf{e}_2) \in S.$$

Under the transformation T', we define $\mathcal{E}'_0 = \mathcal{E}_0(T')$ to be the set of edges such that no edge inherits its status in ω , and $\mathcal{E}'_2 = \mathcal{E}_2(T')$ to be the set of edges such that two edges inherit their status in ω . Here, "inheritance" is used analougously as it was used in the definition of the transformation T. Then, \mathcal{E}'_0 and \mathcal{E}'_2 are exactly the sets \mathcal{E}_2 and \mathcal{E}_0 defined in terms of the transformation T.

To show that *T* is a bijective transformation, it suffices to show that $T \circ T' = I$ and $T' \circ T = I$ where *I* is the identity transformation. For any edge *e* in \mathcal{E}_1 , $\mathcal{E}_1 = \mathcal{E}'_1 = \mathcal{E}_1(T')$, $T' \circ T$ operates on a configuration ω by mapping the status of *e* to its "upper-right" neighbor edge, $e^* + \frac{1}{2}(\mathbf{e}_1 + \mathbf{e}_2)$, and mapping the status of that edge back to *e*. Therefore, $T' \circ T$ is the identity transformation on the configurations on \mathcal{E}_1 . Similarly, $T \circ T'$ is also the identity on the configurations on \mathcal{E}_1 .

For an edge e in \mathcal{E}_0 , its status is passed to some deterministic edge in \mathcal{E}_2 by T and passed back to e from the same edge by T'. Therefore $T' \circ T$, and similarly $T \circ T'$, is the identity transformation on the configurations on \mathcal{E}_0 and \mathcal{E}_2 , and thus the entire set S.

It remains to note that

$$T(A_{1,C}(S)) = A_{1,C^*}(S).$$

For any closed arm γ in a configuration $\omega \in A_{1,C}(S)$, $T(\omega)$ contains a closed dual arm, γ^* , that is a translate of the arm γ by (1/2, 1/2). γ^* is contained in *S*, and by definition connects $(\partial B_n)^*$ and $(\partial B_N)^*$. All edges in γ^* except for the edge adjacent to ∂B_N are in \mathcal{E}_1 , and thus inherit their status from the corresponding edges in γ . The edge of γ^* that is adjacent to $(\partial B_N)^*$ inherits its status from the edge adjacent to ∂B_N in γ because it cannot be an edge in \mathcal{E}_2 and therefore its status is not reassigned in step (47).

To prove Theorem 5.2, we use a result in [16], where Nolin proved that the probability of a k-arm event with some color sequence is comparable to the probability of the same event with extra landing conditions. A landing sequence $\{I_i\}_{1 \le i \le k}$ on ∂B_n is a sequence of disjoint sub-intervals of ∂B_n in counterclockwise order. A landing sequence on ∂B_N is defined analogously. The theorem cited below is originally stated with additional "well-separatedness" condition, which is omitted here.

Theorem 5.4 ([16], Theorem 11). Fix an integer $k \ge 1$ and some k-color sequence σ . Then we have

$$\mathbb{P}(A_{k,\sigma}^{1/T}(n,N)) \asymp \mathbb{P}(A_{k,\sigma}(n,N)),$$

where I, I' are the landing sequences on ∂B_n and ∂B_N respectively.

Proof of Theorem 5.2. We use Reimer's inequality to compare monochromatic *k*-arm events and polychromatic *k*-arm events on the 2-D square lattice. The plan is to break the *k* monochromatic open arms into k - 1 open arms and one disjoint open arm, apply Reimer's inequality, then use Lemma 5.3 to obtain a closed dual arm.

We now proceed with the proof. Using Theorem 5.4, we may work with the events with prescribed landing zones for all arms. Consider the event $A_{k-1,O,\dots,O}^{I/I'}(n,N) \cap A_{1,C}^{I_0/I'_0}(n,N)$. We choose the closest open arms to the closed dual arm's clock- and counterclock-wise side, arriving on their respective landing zones. Denote these two extremal open arms γ_1 and γ_2 . We denote by *S* the region enclosed by γ_1 , γ_2 , ∂B_n , and ∂B_N containing the previously chosen closed arm. Conditional on γ_1, γ_2 and the other portions of the boundary of *S*, the percolation configuration on *S* is independent of the configuration outside *S*. Using this independence, we apply Lemma 5.3 to obtain a dual closed arm in *S* with the same probability. Thus:

$$\mathbb{P}(A_{k-1,O,\dots,O}^{I/I'}(n,N) \cap A_{1,C}^{I_0/I'_0}(n,N)) = \mathbb{P}(A_{k-1,O,\dots,O}^{I/I'}(n,N) \cap A_{1,C^*}^{I_0/I'_0}(n,N))$$

Using Theorem 5.4 again to get rid of the landing conditions, the result follows from the same argument as in (45). \Box

Applications to color switching. The color switching lemma in [16] is a useful tool for site percolation on the triangular lattice. The lemma states

Lemma 5.5 ([16], Proposition 20). For site percolation on the triangular lattice, let $k \ge 2$, $n_0(k) < n < N$. If σ, σ' are two polychromatic color sequences, then

$$\mathbb{P}(A_{k,\sigma}(n,N)) \asymp \mathbb{P}(A_{k,\sigma'}(n,N)).$$

Using a generalization of Lemma 5.3, we extend this result, with essentially the same proof as in [16], to the square lattice case. In Nolin's proof, there exist at least one black arm and one white arm. Then, prescribing a landing zone I_1 for the black arm and a landing zone I_2 for the white arm, one can find the black arm γ_1 arriving on I_1 that is closest to any white arm arriving on I_2 . Similarly, one can find the white arm γ_2 arriving on I_2 that is closest to γ_1 . Note that the existence of arms of both colors is crucial for this construction. Once γ_1 and γ_2 are determined, the two regions separated by γ_1 and γ_2 are independent of each other. We then flip the configuration in the

part of the plane that contains all landing zones except for I_1 , I_2 . Then, all other arms' colors are flipped.

Lemma 5.6. Consider percolation on the square lattice, and let $k \ge 3$, $n_0(k) < n < N$. If σ, σ' are two polychromatic color sequences, then

$$\mathbb{P}(A_{k,\sigma}(n,N)) \asymp \mathbb{P}(A_{k,\sigma'}(n,N)).$$

Proof. Consider a polychromatic *k*-arm event consisting of both open (primal) and closed dual arms. Fix two consecutive landing zones for an open and a closed dual arm respectively. Denote by γ_1 , resp. γ_2 the open arm, resp. the closed dual arm, that are closest to each other, enclosing a minimal region U^c , arriving on their respective landing zones I_1 and I_2 . With fixed γ_1 and γ_2 , we flip the percolation configuration in the region U. Once U^c is fixed and equal to a region S, the percolation configurations in S and

$$S^c := B(n, N) \setminus S$$

are independent. We obtain

$$\mathbb{P}(A_{k,O,C^*,\sigma_3,\ldots,\sigma_k}(n,N)) = \sum_{\text{admissible } S} \mathbb{P}(A_{2,O,C^*}(U^c) \cap A_{k-2,\sigma_3,\ldots,\sigma_k}(U), U = S)$$
$$= \sum_{\text{admissible } S} \mathbb{P}(A_{2,O,C^*}(U^c), U = S) \mathbb{P}(A_{k,\sigma_3,\ldots,\sigma_k}(S))$$
$$= \sum_{\text{admissible } S} \mathbb{P}(A_{2,O,C^*}(U^c), U = S) \mathbb{P}(A_{k,\overline{\sigma}_3,\ldots,\overline{\sigma}_k}(S))$$

where $\overline{\sigma}$ denotes the flipped color sequence, e.g. $\overline{O} = C$. Each of the sums above is over all subsets *S* of *B*(*n*, *N*), which are possible values of the (random) region *U*.

Having flipped the configuration in S, we use the transformation T defined in the proof of Lemma 5.3 to shift the configuration in the flipped region to the dual lattice.

Shifting a primal arm by (1/2, 1/2) guarantees that the resulting dual arm connects $(\partial B_n)^*$ and $(\partial B_N)^*$. See the Notations Section 1.3 for the definition of a dual arm. On the other hand, shifting a dual arm by (1/2, 1/2) may result in the image arm not being connected to ∂B_n . In any case, the image arm is at most distance 1 apart from ∂B_n . It follows that *T* is a surjective transformation from $A_{k-2,\sigma}(S)$ to $A_{k-2,\sigma^*}(S \setminus B(n, n + 1))$. We have

$$\mathbb{P}(A_{k-2,\sigma}(S)) \ge \mathbb{P}(A_{k-2,\sigma^*}(S \setminus B(n, n+1))).$$

Inserting this inequality into (48) we have

$$\mathbb{P}(A_{k,O,C^*,\sigma_3,\ldots,\sigma_k}(n,N)) \geq \sum_{\substack{\text{admissible } S \\ \geq \mathbb{P}(A_{k,O,C^*,\overline{\sigma}_3^*,\ldots,\overline{\sigma}_k^*}(n,N))}} \mathbb{P}(A_{k,O,C^*,\overline{\sigma}_3^*,\ldots,\overline{\sigma}_k^*}(n,N)).$$

Similarly, the inverse transformation T^{-1} is a surjective transformation from $A_{k-2,\sigma^*}(S)$ to $A_{k-2,\sigma}(S \setminus B(N-1,N))$, which yields:

$$\mathbb{P}(A_{k-2,\sigma^*}(S)) \ge \mathbb{P}(A_{k-2,\sigma}(S \setminus B(N-1,N))).$$
29

Proceeding as previously, we have:

$$\begin{split} \mathbb{P}(A_{k,O,C^*,\overline{\sigma}_3^*,\ldots,\overline{\sigma}_k^*}(n,N)) &= \sum_{\text{admissible } S} \mathbb{P}(A_{2,O,C^*}(U^c), U = S) \mathbb{P}(A_{k-2,\sigma_3^*,\ldots,\sigma_k^*}(S)) \\ &\geq \sum_{\text{admissible } S} \mathbb{P}(A_{2,O,C^*}(U^c), U = S) \mathbb{P}(A_{k-2,\sigma_3,\ldots,\sigma_k}(S \setminus B(N-1,N))) \\ &\geq \mathbb{P}(A_{k,O,C^*,\sigma_3,\ldots,\sigma_k}(n,N)). \end{split}$$

Therefore,

$$\mathbb{P}(A_{k,O,C^*,\sigma_3,\ldots,\sigma_k}(n,N)) \asymp \mathbb{P}(A_{k,O,C^*,\overline{\sigma}_3^*,\ldots,\overline{\sigma}_k^*}(n,N)).$$

More generally, one can extend the above calculations by conditioning on the location of any number of consecutive arms around the two consecutive arms of open and closed dual colors. Starting from these two arms, one can order the disjoint arms to the closed dual arm's counterclockwise side and the disjoint arms to the open arm's clockwise side. By conditioning on all arms except for one, any polychromatic color sequence σ can be changed to any other σ' .

References

- [1] Michael Aizenman and Almut Burchard. "Hölder Regularity and Dimension Bounds for Random Curves". In: *Duke Mathematical Journal* 99 (1999), pp. 419–453.
- [2] Vincent Beffara and Pierre Nolin. "On monochromatic arm exponents for 2D critical percolation". In: *Ann. Probab.* 39.4 (July 2011), pp. 1286–1304.
- [3] Michael Damron, Jack Hanson, and Philippe Sosoe. "On the chemical distance in critical percolation". In: *Electron. J. Probab.* 22 (2017), pp. 1–43.
- [4] Michael Damron, Jack Hanson, and Philippe Sosoe. "On the chemical distance in critical percolation II". In: *arXiv e-prints* (2016).
- [5] Michael Damron, Jack Hanson, and Philippe Sosoe. "Strict inequality for the chemical distance exponent in two-dimensional critical percolation". In: *Commun. Pure Appl. Math* (2019). to appear.
- [6] B F Edwards and A R Kerstein. "Is there a lower critical dimension for chemical distance?" In: *Journal of Physics A: Mathematical and General* 18.17 (1985), pp. L1081–L1086.
- [7] Peter Grassberger. "Pair connectedness and shortest-path scaling in critical percolation". In: *Journal of Physics A: Mathematical and General* 32.35 (1999), pp. 6233–6238.
- [8] S Havlin and R Nossal. "Topological properties of percolation clusters". In: *Journal of Physics A: Mathematical and General* 17.8 (1984), pp. L427–L432.
- [9] S Havlin et al. "The chemical distance distribution in percolation clusters". In: *Journal of Physics A: Mathematical and General* 18.5 (1985), pp. L247–L249.
- [10] H J Herrmann, D C Hong, and H E Stanley. "Backbone and elastic backbone of percolation clusters obtained by the new method of 'burning'". In: *Journal of Physics A: Mathematical and General* 17.5 (1984), pp. L261–L266.
- [11] H J Herrmann and H E Stanley. "The fractal dimension of the minimum path in two- and three-dimensional percolation". In: *Journal of Physics A: Mathematical and General* 21.17 (1988), pp. L829–L833.
- [12] Harry Kesten. "Scaling relations for 2D-percolation". In: Comm. Math. Phys. 109.1 (1987), pp. 109–156.
- [13] Harry Kesten. "The incipient infinite cluster in two-dimensional percolation". In: *Probability Theory and Related Fields* 73 (1986), pp. 369–394.
- [14] Harry Kesten and Yu Zhang. "The tortuosity of occupied crossings of a box in critical percolation". In: *Journal of Statistical Physics* 70.3 (1993), pp. 599–611. ISSN: 1572-9613.
- [15] G. J. Morrow and Y. Zhang. "The sizes of the pioneering, lowest crossing and pivotal sites in critical percolation on the triangular lattice". In: Ann. Appl. Probab. 15.3 (Aug. 2005), pp. 1832–1886.
- [16] Pierre Nolin. "Near-critical percolation in two dimensions". In: *Electron. J. Probab.* 13 (2008), pp. 1562–1623.
- [17] David Reimer. "Proof of the Van den Berg-Kesten Conjecture". In: *Combinatorics, Probability and Computing* 9.1 (2000), pp. 27–32.
- [18] Oded Schramm. "Conformally invariant scaling limits: an overview and a collection of problems". In: *Selected Works of Oded Schramm*. New York, NY: Springer New York, 2011, pp. 1161–1191. ISBN: 978-1-4419-9675-6.
- [19] Stanislav Smirnov and Wendelin Werner. "Critical exponents for two-dimensional percolation". In: *Math Research Letters* 8 (2001), pp. 729–744.

[20] Zongzheng Zhou et al. "Shortest-path fractal dimension for percolation in two and three dimensions". In: *Phys. Rev. E* 86 (6 2012), p. 061101.

Department of Mathematics, Cornell University. Malott Hall, Ithaca, NY 14853. *E-mail address*: psosoe@math.cornell.edu

Center for Applied Mathematics, Cornell University. Frank H.T. Rhodes Hall, Ithaca 14850. *E-mail address*: zw477@cornell.edu