# Time- and frequency-limited $\mathcal{H}_2$ -optimal model order reduction of bilinear control systems

Umair Zulfiqar<sup>a</sup>, Victor Sreeram<sup>a</sup>, Mian Ilyas Ahmad<sup>b</sup>, and Xin Du<sup>c</sup>

<sup>a</sup>School of Electrical, Electronics and Computer Engineering, The University of Western Australia (UWA), Perth, Australia; <sup>b</sup>Research Centre for Modelling and Simulation, National University of Sciences and Technology (NUST), Islamabad, Pakistan; <sup>c</sup>School of Mechatronic Engineering and Automation, and Shanghai Key Laboratory of Power Station Automation Technology, Shanghai University, Shanghai, China

#### ARTICLE HISTORY

Compiled January 29, 2021

#### ABSTRACT

In the time- and frequency-limited model order reduction, a reduced-order approximation of the original high-order model is sought to ensure superior accuracy in some desired time and frequency intervals. We first consider the time-limited  $\mathcal{H}_2$ -optimal model order reduction problem for bilinear control systems and derive first-order optimality conditions that a local optimum reduced-order model should satisfy. We then propose a heuristic algorithm that generates a reduced-order model, which tends to achieve these optimality conditions. The frequency-limited and the time-limited  $\mathcal{H}_2$ -pseudo-optimal model reduction problems are also considered wherein we restrict our focus on constructing a reduced-order model that satisfies a subset of the respective optimality conditions for the local optimum. Two new algorithms have been proposed that enforce two out of four optimality conditions on the reduced-order model upon convergence. The algorithms are tested on three numerical examples to validate the theoretical results presented in the paper. The numerical results confirm the efficacy of the proposed algorithms.

#### **KEYWORDS**

 $\mathcal{H}_2$ -optimal; bilinear systems; frequency-limited; model order reduction; pseudo-optimal; time-limited

## 1. Introduction

The dynamic behaviour of a physical system is often studied by developing a mathematical model that effectively encompasses its physical characteristics. Conventionally, a direct numerical simulation is conducted using the mathematical model of the system to study its behavior. However, in many applications, we deal with large scale models for which direct simulations are computationally expensive. This motivates the use of model order reduction (MOR) algorithms that generate a reduced-order approximation of the original large-scale model, which effectively mimics its characteristics at a significantly low computational cost (Schilders et al., 2008). In this paper, we discuss the problem of MOR for bilinear systems, which is a special class of nonlinear systems. The strength of bilinear systems lies in the fact that much of its system theory

can be developed from linear systems (Isidori and Ruberti, 1973). Bilinear systems find applications in a variety of practical problems like electrical networks, heat transfer, hydraulic systems, fluid flow, and chemical process (Mohler, 1973; Rugh, 1981). They also find applications in stochastic control problems (Benner and Damm, 2011; Hartmann et al., 2013).

Balanced truncation (BT) is a well-used classical MOR technique for linear systems (Moore, 1981). The approach is famous for its good approximation accuracy, stability preservation, and *apriori* error bound expression. Its theory is extended to bilinear systems in (Al-Baiyat and Bettayeb, 1993; Hsu et al., 1983; Zhang et al., 2003). A new definition of the system gramians for bilinear systems is presented in (Benner et al., 2017), and its connection with the energy functionals is established. Then the BT method is performed using this new definition of the system gramians to obtain the reduced-order model (ROM).

In the frequency-limited and time-limited MOR scenarios, the goal is to obtain a superior approximation accuracy within some desired frequency and time intervals instead of trying to maintain accuracy over the entire frequency and time ranges. For linear systems, the BT method is generalized to the frequency-limited BT (FLBT) and the time-limited BT (TLBT) in (Gawronski and Juang, 1990). Several extensions of the FLBT and the TLBT have been reported in the literature to reduce the computational cost (Benner et al., 2016; Jazlan et al., 2015; Kürschner, 2018). The FLBT and the TLBT have been extended to bilinear systems in (Shaker and Tahavori, 2013) and (Shaker and Tahavori, 2014), respectively.

The  $\mathcal{H}_2$ -optimal MOR problem has received a lot of attention in the literature wherein the ROM satisfies an optimization criteria in  $\mathcal{H}_2$ -norm. In (Wilson, 1970), first-order optimality conditions for the  $\mathcal{H}_2$ -optimal MOR of a linear system are derived that serve as a foundation for most of the algorithms presented for this problem. The interpolation-based framework for obtaining a ROM that satisfies these optimality conditions is proposed in (Gugercin et al., 2008; Van Dooren et al., 2008). The  $\mathcal{H}_2$ -optimal MOR for bilinear systems is considered in (Zhang and Lam, 2002). For more general multi-input multi-output (MIMO) bilinear systems, the problem is addressed using tangential interpolation theory as discussed in (Breiten and Benner, 2012; Flagg and Gugercin, 2015).

In the  $\mathcal{H}_2$ -pseudo-optimal MOR problem, a subset of first-order optimality conditions is satisfied instead of the full set to guarantee some other properties like stability. This is the central theme of the work presented in (Panzer, 2014; Wolf, 2014; Wolf et al., 2013) for linear systems. In (Cruz Varona et al., 2016), the  $\mathcal{H}_2$ -pseudo-optimal MOR theory is extended to bilinear systems.

The frequency-limited scenario of the  $\mathcal{H}_2$ -optimal MOR problem for linear systems is considered in (Petersson and Löfberg, 2014), and first-order optimality conditions for the local optimum are derived. The optimal ROM in these algorithms is obtained using nonlinear optimization algorithms. In (Vuillemin, 2014), these optimality conditions are described as bi-tangential Hermite interpolation conditions, and a descent-based algorithm is presented. In (Vuillemin et al., 2013), the algorithms in (Xu and Zeng, 2011) and (Gugercin, 2008) are heuristically generalized to the frequency-limited MOR scenario. This algorithm does not satisfy any optimality condition but provides good approximation accuracy. In (Zulfiqar et al., 2020a), the frequency-limited case of the  $\mathcal{H}_2$ -pseudo-optimal MOR is considered, and iteration-free algorithms are presented that generate a ROM, which satisfies a subset of first-order optimality conditions. The frequency-limited  $\mathcal{H}_2$ -optimal MOR problem for the bilinear systems is considered in (Xu and Jiang, 2017), and first-order optimality conditions are derived. Then a

heuristic algorithm (similar to the one in (Vuillemin et al., 2013)) is presented that tends to achieve these optimality conditions.

The time-limited scenario of the  $\mathcal{H}_2$ -optimal MOR problem for linear systems is considered in (Goyal and Redmann, 2019), and first-order optimality conditions for the local optimum are derived. A heuristic generalization of (Xu and Zeng, 2011) is also presented in (Goyal and Redmann, 2019) that tends to achieve these optimality conditions. In (Sinani and Gugercin, 2019), the optimality conditions are described as bi-tangential Hermite interpolation conditions, and a descent-based algorithm is presented. The time-limited case of the  $\mathcal{H}_2$ -pseudo-optimal MOR problem is considered in (Zulfiqar et al., 2020b), and iteration-free algorithms are presented that generates a ROM, which satisfies a subset of first-order optimality conditions. To the best of our knowledge, the time-limited  $\mathcal{H}_2$ -optimal MOR problem for bilinear systems is not considered so far in the existing literature.

In this paper, we first define the time-limited  $\mathcal{H}_2$ -norm for bilinear systems. We then formulate the time-limited  $\mathcal{H}_2$ -optimal MOR problem using this definition. Then we derive first-order optimality conditions for this problem and give a heuristic algorithm (similar to the one in (Goyal and Redmann, 2019)) that construct a ROM, which tends to achieve these optimality conditions. Also, we discuss the reasons why our algorithm and the algorithm in (Xu and Jiang, 2017) may not achieve first-order optimality conditions for their respective problems. In addition, the pseudo-optimal cases are considered for both the time-limited and frequency-limited  $\mathcal{H}_2$ -MOR problems. Two new algorithms are proposed that achieve a subset of first-order optimality conditions. Lastly, we validate the theory developed in this paper with the help of three numerical examples.

## 2. Preliminaries

Consider a bilinear control system  $\Sigma$  with the following state-space equations

$$\Sigma: \begin{cases} \dot{x}(t) = Ax(t) + \sum_{k=1}^{m} N_k x(t) u_k(t) + Bu(t), \\ y(t) = Cx(t) \end{cases}$$

$$(1)$$

where  $A \in \mathbb{R}^{n \times n}$ ,  $N_k \in \mathbb{R}^{n \times n}$ ,  $B \in \mathbb{R}^{n \times m}$ , and  $C \in \mathbb{R}^{p \times n}$ . Moreover, x(t), u(t), y(t) are states, control inputs, and outputs, respectively. If the initial conditions are zero, i.e., x(0) = 0, the output y(t) can be written as the following Volterra series, i.e.,

$$y(t) = \sum_{i=1}^{+\infty} \int_0^t \int_{t_1}^t \cdots \int_{t_{i-1}}^t \sum_{k_1, k_2, \cdots, k_i}^m h_i^{(k_1, k_2, \cdots, k_i)}(t_1, t_2, \cdots, t_i) u_{k_1}(t - t_i) u_{k_2}(t - t_{i-1}) \cdots u_{k_i}(t - t_1) dt_1 \cdots dt_i$$

where

$$h_i^{(k_1,k_2,\cdots,k_i)}(t_1,t_2,\cdots,t_i) = Ce^{At_i}N_{k_1}e^{At_{i-1}}N_{k_2}\cdots N_{k_{i-1}}e^{At_1}b_{k_i}$$
 (2)

and  $b_{k_i}$  is the  $k_i^{th}$  column of B (Al-Baiyat and Bettayeb, 1993). The  $i^{th}$  transfer function of  $\Sigma$  can be obtained by taking multivariate Laplace transform of (2), i.e.,

$$H_i^{(k_1,k_2,\cdots,k_i)}(s_1,s_2,\cdots,s_i) = C(s_iI-A)^{-1}N_{k_1}N_{k_2}\cdots N_{k_{i-1}}(s_1I-A)^{-1}b_{k_i}.$$

The controllability gramian P (Al-Baiyat and Bettayeb, 1993) for the system in (1) is defined as

$$P = \sum_{i=1}^{\infty} \int_{0}^{\infty} \cdots \int_{0}^{\infty} P_{i} P_{i}^{T} dt_{1} \cdots dt_{i}$$

where

$$P_1 = e^{At_1}B, \ P_i = e^{At_i} [N_1P_{i-1} \cdots N_mP_{i-1}], \ i = 2, 3, 4, \dots$$

The observability gramian Q (Al-Baiyat and Bettayeb, 1993) for the system in (1) is defined as

$$Q = \sum_{i=1}^{\infty} \int_{0}^{\infty} \cdots \int_{0}^{\infty} Q_{i}^{T} Q_{i} dt_{1} \cdots dt_{i}$$

where

$$Q_1 = Ce^{At_1}, \ Q_i = \begin{bmatrix} N_1^T Q_{i-1}^T & \cdots & N_m^T Q_{i-1}^T \end{bmatrix}^T e^{At_i}, \ i = 2, 3, 4, \dots$$

The gramians P and Q solve the following generalized Lyapunov equations

$$AP + PA^{T} + \sum_{k=1}^{m} N_{k}PN_{k}^{T} + BB^{T} = 0,$$

$$A^{T}Q + QA + \sum_{k=1}^{m} N_{k}^{T}QN_{k} + C^{T}C = 0.$$

A detailed discussion about the existence, uniqueness, and solvability of these generalized Lyapunov equations can be found in (Benner and Damm, 2011).

The time-limited controllability gramian  $P_{\tau}$  (Shaker and Tahavori, 2014) for the system in (1) within the time interval  $[0, \tau]$  sec is defined as

$$P_{\tau} = \sum_{i=1}^{\infty} \int_0^{\tau} \cdots \int_0^{\tau} P_i P_i^T dt_1 \cdots dt_i.$$

Similarly, the time-limited observability gramian  $Q_{\tau}$  (Shaker and Tahavori, 2014) for the system in (1) within the time interval  $[0, \tau]$  sec is defined as

$$Q_{\tau} = \sum_{i=1}^{\infty} \int_{0}^{\tau} \cdots \int_{0}^{\tau} Q_{i}^{T} Q_{i} dt_{1} \cdots dt_{i}.$$

The gramians  $P_{\tau}$  and  $Q_{\tau}$  solve the following generalized Lyapunov equations

$$AP_{\tau} + P_{\tau}A^{T} + \sum_{k=1}^{m} (N_{k}P_{\tau}N_{k}^{T} - e^{A\tau}N_{k}P_{\tau}N_{k}^{T}e^{A^{T}\tau}) + BB^{T} - e^{A\tau}BB^{T}e^{A^{T}\tau} = 0, \quad (3)$$

$$A^{T}Q_{\tau} + Q_{\tau}A + \sum_{k=1}^{m} (N_{k}^{T}Q_{\tau}N_{k} - e^{A^{T}\tau}N_{k}^{T}Q_{\tau}N_{k}e^{A\tau}) + C^{T}C - e^{A^{T}\tau}C^{T}Ce^{A\tau} = 0.$$
 (4)

A detailed discussion about the existence, uniqueness, and solvability of these generalized Lyapunov equations can be found in (Shaker and Tahavori, 2014).

The frequency-limited controllability gramian  $P_{\omega}$  (Shaker and Tahavori, 2013) for the system in (1) within the frequency interval  $[0, \omega]$  rad/sec is defined as

$$P_{\omega} = \sum_{i=1}^{\infty} \frac{1}{(2\pi)^i} \int_{-\omega}^{\omega} \cdots \int_{-\omega}^{\omega} \bar{P}_i \bar{P}_i^T d\nu_1 \cdots d\nu_i$$

where

$$\bar{P}_1 = (j\nu_1 I - A)^{-1}B, \ \bar{P}_i = (j\nu_i I - A)^{-1} [N_1 \bar{P}_{i-1} \ \cdots \ N_m \bar{P}_{i-1}], \ i = 2, 3, 4, \dots$$

Similarly, the frequency-limited observability gramian  $Q_{\omega}$  (Shaker and Tahavori, 2013) for the system in (1) within the frequency interval  $[0, \omega]$  rad/sec is defined as

$$Q_{\omega} = \sum_{i=1}^{\infty} \frac{1}{(2\pi)^i} \int_{-\omega}^{\omega} \cdots \int_{-\omega}^{\omega} \bar{Q}_i^T \bar{Q}_i d\nu_1 \cdots d\nu_i$$

where

$$\bar{Q}_1 = C(j\nu_1 I - A)^{-1}, \ \bar{Q}_i = \begin{bmatrix} N_1^T \bar{Q}_{i-1}^T & \cdots & N_m^T \bar{Q}_{i-1}^T \end{bmatrix}^T (j\nu_i I - A)^{-1}, \ i = 2, 3, 4, \dots$$

The gramians  $P_{\omega}$  and  $Q_{\omega}$  solve the following generalized Lyapunov equations

$$AP_{\omega} + P_{\omega}A^{T} + \sum_{k=1}^{m} (F_{\omega}[A]N_{k}P_{\omega}N_{k}^{T} + N_{k}P_{\omega}N_{k}^{T}F_{\omega}[A]^{T}) + F_{\omega}[A]BB^{T} + BB^{T}F_{\omega}[A]^{T} = 0,$$
 (5)

$$A^{T}Q_{\omega} + Q_{\omega}A + \sum_{k=1}^{m} (F_{\omega}[A]^{T} N_{k}^{T} Q_{\omega} N_{k} + N_{k}^{T} Q_{\omega} N_{k} F_{\omega}[A]) + F_{\omega}[A]^{T} C^{T} C + C^{T} C F_{\omega}[A] = 0$$
 (6)

where  $F_{\omega}[A] = \frac{1}{2\pi} \int_{-\omega}^{\omega} (j\nu I - A)^{-1} d\nu = Real(\frac{j}{\pi}ln(-A - j\omega I))$  (Petersson and Löfberg, 2014). A detailed discussion about the existence, uniqueness, and solvability of these generalized Lyapunov equations can be found in (Shaker and Tahavori, 2013).

The frequency-limited  $\mathcal{H}_2$ -norm (Xu and Jiang, 2017), i.e,  $\mathcal{H}_{2,\omega}$ -norm, of  $\Sigma$  within

the frequency interval  $[0,\omega]$  rad/sec is defined as the following

$$\begin{split} ||\Sigma||_{\mathcal{H}_{2,\omega}} &= \sqrt{trace\Big(\sum_{i=1}^{\infty} \frac{1}{(2\pi)^i} \int_{-\omega}^{\omega} \cdots \int_{-\omega}^{\omega} \sum_{k_1, \cdots, k_i = 1}^{m} H_i^{(k_1, k_2, \cdots, k_i)}(j\nu_1, j\nu_2, \cdots, j\nu_i)} \\ &\qquad \qquad \times \Big(H_i^{(k_1, k_2, \cdots, k_i)}(j\nu_1, j\nu_2, \cdots, j\nu_i)\Big)^* d\nu_1 \cdots d\nu_i\Big) \\ &= \sqrt{trace\Big(\sum_{i=1}^{\infty} \frac{1}{(2\pi)^i} \int_{-\omega}^{\omega} \cdots \int_{-\omega}^{\omega} \sum_{k_1, \cdots, k_i = 1}^{m} \Big(H_i^{(k_1, k_2, \cdots, k_i)}(j\nu_1, j\nu_2, \cdots, j\nu_i)\Big)^*} \\ &\qquad \qquad \times H_i^{(k_1, k_2, \cdots, k_i)}(j\nu_1, j\nu_2, \cdots, j\nu_i) d\nu_1 \cdots d\nu_i\Big)} \\ &= \sqrt{trace(B^T Q_{\omega} B)} \end{split}$$

where  $\left[\cdot\right]^*$  represents the Hermitian.

#### 2.1. Problem Statement

The MOR problem under consideration is to obtain a ROM  $\tilde{\Sigma}$  of  $\Sigma$  such that  $\tilde{\Sigma}$  accurately mimics  $\Sigma$  when used as a surrogate. Let  $\tilde{\Sigma}$  is represented by the following state-space equations

$$\tilde{\Sigma}: \begin{cases} \dot{\tilde{x}}(t) &= \tilde{A}\tilde{x}(t) + \sum_{k=1}^{m} \tilde{N}_{k}\tilde{x}(t)u_{k}(t) + \tilde{B}u(t), \\ \tilde{y}(t) &= \tilde{C}\tilde{x}(t) \end{cases}$$
(7)

where  $\tilde{A} \in \mathbb{R}^{r \times r}$ ,  $\tilde{N}_k \in \mathbb{R}^{r \times r}$ ,  $\tilde{B} \in \mathbb{R}^{r \times m}$ , and  $\tilde{C} \in \mathbb{R}^{p \times r}$  such that  $r \ll n$ . In projection-based MOR,  $\tilde{\Sigma}$  is computed as the following

$$\tilde{A} = W^T A V, \qquad \tilde{N}_k = W^T N_k V, \qquad \tilde{B} = W^T B, \qquad \tilde{C} = C V$$
 (8)

where  $W^TV=I$  and  $V,W\in\mathbb{R}^{n\times r}$  such that their column spans form basis to some specific r-dimensional subspaces. The quality of the approximation of  $\Sigma$  is quantified by using various norms for the error expression  $\Sigma_e=\Sigma-\tilde{\Sigma}$ . The error system  $\Sigma_e$  has the following state-space realization

$$\Sigma_e : \begin{cases} \dot{x_e}(t) &= A_e x_e(t) + \sum_{k=1}^m N_{ek} x_e(t) u_k(t) + B_e u(t), \\ y_e(t) &= C_e x_e(t) \end{cases}$$

where

$$A_e = \begin{bmatrix} A & 0 \\ 0 & \tilde{A} \end{bmatrix}, \quad N_{ek} = \begin{bmatrix} N_k & 0 \\ 0 & \tilde{N}_k \end{bmatrix}, \quad B_e = \begin{bmatrix} B \\ \tilde{B} \end{bmatrix}, \quad C_e = \begin{bmatrix} C & -\tilde{C} \end{bmatrix}. \tag{9}$$

In some practical situations, it is desirable to ensure that  $\hat{\Sigma}$  accurately approximates  $\Sigma$  within the desired frequency interval  $[0,\omega]$  rad/sec. The  $\mathcal{H}_{2,\omega}$ -norm is generally used to quantify the approximation error in this scenario (Xu and Jiang, 2017). The  $\mathcal{H}_{2,\omega}$ i.e.,  $\min_{\tilde{\Sigma}} ||\Sigma_e||^2_{\mathcal{H}_{2,\omega}}$ . Similarly, it is often desirable that the approximation accuracy order=r

is good within the desired time interval  $[0,\tau]$  sec. We will formulate the definition of time-limited  $\mathcal{H}_2$ -norm, i.e.,  $\mathcal{H}_{2,\tau}$ -norm, in the next section to quantify the quality of approximation in this scenario. The  $\mathcal{H}_{2,\tau}$ -MOR problem is to find an ROM of order rwhich ensures that  $||\Sigma_e||^2_{\mathcal{H}_{2,\tau}}$  is small, i.e.,  $\min_{\tilde{\Sigma}} ||\Sigma_e||^2_{\mathcal{H}_{2,\tau}}$ .

# 2.2. Frequency-limited $\mathcal{H}_2$ -optimal MOR

Let  $P_{\omega}$  and  $Q_{\omega}$  be the frequency-limited controllability and frequency-limited observability gramians of  $\Sigma$ , respectively. Then the squared  $\mathcal{H}_{2,\omega}$ -norm of  $\Sigma_e$  can be expressed

$$||\Sigma_e||_{\mathcal{H}_{2,\omega}}^2 = trace(CP_{\omega}C^T - 2C\hat{P}_{\omega}\tilde{C}^T + \tilde{C}\tilde{P}_{\omega}\tilde{C}^T)$$
$$= trace(B^TQ_{\omega}B + 2B^T\hat{Q}_{\omega}\tilde{B} + \tilde{B}^T\tilde{Q}_{\omega}\tilde{B})$$

where  $\hat{P}_{\omega}$  and  $\hat{Q}_{\omega}$  solve the following generalized Sylvester equations

$$A\hat{P}_{\omega} + \hat{P}_{\omega}\tilde{A}^{T} + \sum_{k=1}^{m} \left( F_{\omega}[A]N_{k}\hat{P}_{\omega}\tilde{N}_{k}^{T} + N_{k}\hat{P}_{\omega}\tilde{N}_{k}^{T}F_{\omega}[\tilde{A}]^{T} \right)$$

$$+ F_{\omega}[A]B\tilde{B}^{T} + B\tilde{B}^{T}F_{\omega}[\tilde{A}]^{T} = 0,$$

$$A^{T}\hat{Q}_{\omega} + \hat{Q}_{\omega}\tilde{A} + \sum_{k=1}^{m} \left( F_{\omega}[A]^{T}N_{k}^{T}\hat{Q}_{\omega}\tilde{N}_{k} + N_{k}^{T}\hat{Q}_{\omega}\tilde{N}_{k}F_{\omega}[\tilde{A}] \right)$$

$$- F_{\omega}[A]^{T}C^{T}\tilde{C} - C^{T}\tilde{C}F_{\omega}[\tilde{A}] = 0.$$

Let  $R_{\omega}$  and  $S_{\omega}$  solve the following generalized matrix equations

$$A^{T}R_{\omega} + R_{\omega}\tilde{A} + \sum_{k=1}^{m} N_{k}^{T}F_{\omega}[A]^{T}R_{\omega}\tilde{N}_{k} + \sum_{k=1}^{m} N_{k}^{T}R_{\omega}F_{\omega}[\tilde{A}]\tilde{N}_{k} - C^{T}\tilde{C} = 0,$$
  
$$\tilde{A}^{T}S_{\omega} + S_{\omega}\tilde{A} + \sum_{k=1}^{m} \tilde{N}_{k}^{T}S_{\omega}F_{\omega}[\tilde{A}]\tilde{N}_{k} + \sum_{k=1}^{m} \tilde{N}_{k}^{T}F_{\omega}[\tilde{A}]^{T}S_{\omega}\tilde{N}_{k} + \tilde{C}^{T}\tilde{C} = 0.$$

Also, if we define  $S_1$ ,  $S_2$ , and  $\hat{W}_i$  as

$$S_{1} = \sum_{k=1}^{m} \tilde{N}_{k} \tilde{P}_{\omega} \tilde{N}_{k}^{T} S_{\omega} + \tilde{B} \tilde{B}^{T} S_{\omega}, \qquad S_{2} = \sum_{k=1}^{m} \tilde{N}_{k} \hat{P}_{\omega}^{T} N_{k}^{T} R_{\omega} + \tilde{B} B^{T} R_{\omega},$$
$$\hat{W}_{i} = Real \left[ \frac{j}{\pi} L \left( -\tilde{A} - j\omega I, S_{i} \right) \right]$$

in which  $L(\cdot, \cdot)$  represents the Frechét derivative of the matrix logarithm (Higham, 2008), the first-order optimality conditions for the  $\mathcal{H}_{2,\omega}$ -optimal MOR are given by

$$R_{\omega}^T \hat{P}_{\omega} + S_{\omega} \tilde{P}_{\omega} = \hat{W}_1^T + \hat{W}_2^T, \tag{10}$$

$$\sum_{k=1}^{m} \left( \left( R_{\omega}^{T} F_{\omega}[A] + F_{\omega}[\tilde{A}]^{T} R_{\omega}^{T} \right) N_{k} \hat{P}_{\omega} + \left( F_{\omega}[\tilde{A}]^{T} S_{\omega} + S_{\omega} F_{\omega}[\tilde{A}] \right) \tilde{N}_{k} \tilde{P}_{\omega} \right) = 0, \quad (11)$$

$$\hat{Q}_{\omega}^T B + \tilde{Q}_{\omega} \tilde{B} = 0, \tag{12}$$

$$C\hat{P}_{\omega} - \tilde{C}\tilde{P}_{\omega} = 0. \tag{13}$$

In (Xu and Jiang, 2017), an iterative algorithm is presented that generates a ROM, which approximately satisfies the optimality conditions (10)-(13). We refer to this algorithm as the frequency-limited  $\mathcal{H}_2$ -MOR algorithm (FLHMORA). Starting with an initial guess of the ROM  $(\bar{A}, \bar{N}_k, \bar{B}, \bar{C})$ , the reduction subspaces are updated in each iteration as  $V = orth(V_{\omega})$ ,  $W = orth(W_{\omega})$ , and  $W = W(V^TW)^{-1}$  until the algorithm converges where

$$AV_{\omega} + V_{\omega}\bar{A}^{T} + \sum_{k=1}^{m} (F_{\omega}[A]N_{k}V_{\omega}\bar{N}_{k}^{T} + N_{k}V_{\omega}\bar{N}_{k}^{T}F_{\omega}[\bar{A}]^{T})$$

$$+ F_{\omega}[A]B\bar{B}^{T} + B\bar{B}^{T}F_{\omega}[\bar{A}]^{T} = 0,$$

$$A^{T}W_{\omega} + W_{\omega}\bar{A} + \sum_{k=1}^{m} (F_{\omega}[A]^{T}N_{k}^{T}W_{\omega}\bar{N}_{k} + N_{k}^{T}W_{\omega}\bar{N}_{k}F_{\omega}[\bar{A}])$$

$$- F_{\omega}[A]^{T}C^{T}\bar{C} - C^{T}\bar{C}F_{\omega}[\bar{A}] = 0.$$

## 2.3. TLBT

Let the time-limited Hankel singular values  $\sigma_i$  of  $\Sigma$  be defined as  $\sigma_i = \sqrt{\lambda_i(P_{\tau}Q_{\tau})}$  where  $\lambda_i(\cdot)$  represents the eigenvalues. Heuristically,  $\sigma_i$  is the quantitative measure of a state's contribution to the energy transfer within the desired time interval  $[0,\tau]$  sec. In the TLBT (Shaker and Tahavori, 2014), the states with the negligible time-limited Hankel singular values are truncated. The reduction subspaces V and W are computed as  $\tilde{P}_{\tau} = \tilde{Q}_{\tau} \approx W^T P_{\tau} W = V^T Q_{\tau} V = diag(\sigma_1, \cdots, \sigma_r)$  where  $\sigma_1 \geq \cdots \geq \sigma_r$  are the r largest time-limited Hankel singular values of  $\Sigma$ , and  $\tilde{P}_{\tau}$  and  $\tilde{Q}_{\tau}$  are the time-limited controllability and time-limited observability gramians of  $\tilde{\Sigma}$ .

#### 3. Main Work

In this section, we first formulate the definition of  $\mathcal{H}_{2,\tau}$ -norm for bilinear control systems. Then we derive first-order optimality conditions for the  $\mathcal{H}_{2,\tau}$ -optimal MOR problem, i.e., conditions for the local optimum of  $||\Sigma_e||^2_{\mathcal{H}_{2,\tau}}$ . To ensure these conditions, an extension of the  $\mathcal{H}_2$ -optimal MOR algorithm (HOMORA) (Breiten and Benner, 2012) has been proposed for the time-limited MOR case that tends to satisfy the derived optimality conditions. The difficulty in enforcing the optimality conditions associated with  $\tilde{A}$  and  $\tilde{N}_k$  in the  $\mathcal{H}_{2,\omega}$ - and  $\mathcal{H}_{2,\tau}$ -optimal MOR are also discussed. Two new algorithms have been proposed to enforce the optimality conditions associated with  $\tilde{B}$  and

 $\tilde{C}$  on the ROM for a fixed choice of  $\tilde{A}$  and  $\tilde{N}_k$ . We end this section with a discussion on the computational aspects of the proposed algorithms.

# 3.1. Time-limited $\mathcal{H}_2$ -optimal MOR

The  $\mathcal{H}_2$ -norm of  $\Sigma$  quantifies the power of the output response y(t) to the unit white noise input and is defined over the entire time horizon. If we are only interested in the power of the output response y(t) within a finite time interval  $[0,\tau]$  sec, we need to restrict the output response y(t) within that interval. This results in a new norm, which we refer to as  $\mathcal{H}_{2,\tau}$ -norm. We now mathematically formulate the definition of  $\mathcal{H}_{2,\tau}$ -norm.

**Definition 3.1.** The time-limited  $\mathcal{H}_2$ -norm, i.e.,  $\mathcal{H}_{2,\tau}$ -norm, of a bilinear system  $\Sigma$  with a Hurwitz A-matrix within the time interval  $[0,\tau]$  sec is defined as

$$||\Sigma||_{\mathcal{H}_{2,\tau}} = \sqrt{trace \Big(\sum_{i=1}^{\infty} \int_{0}^{\tau} \cdots \int_{0}^{\tau} \sum_{k_{1},\cdots,k_{i}=1}^{m} h_{i}^{(k_{1},k_{2},\cdots,k_{i})}(t_{1},t_{2},\cdots,t_{i}) \\ \times \left(h_{i}^{(k_{1},k_{2},\cdots,k_{i})}(t_{1},t_{2},\cdots,t_{i})\right)^{T} dt_{1} \cdots dt_{i}} \Big)}$$

$$= \sqrt{trace \Big(\sum_{i=1}^{\infty} \int_{0}^{\tau} \cdots \int_{0}^{\tau} \sum_{k_{1},\cdots,k_{i}=1}^{m} \left(h_{i}^{(k_{1},k_{2},\cdots,k_{i})}(t_{1},t_{2},\cdots,t_{i})\right)^{T} \\ \times h_{i}^{(k_{1},k_{2},\cdots,k_{i})}(t_{1},t_{2},\cdots,t_{i}) dt_{1} \cdots dt_{i}}\Big)}.$$

Note that when  $N_k = 0$  for  $k = 1, 2, \dots, m$ , this  $\mathcal{H}_{2,\tau}$ -norm reduces to the  $\mathcal{H}_{2,\tau}$ -norm for linear systems (Goyal and Redmann, 2019). For linear systems, the  $\mathcal{H}_{2,\tau}$ -norm is related to the time-limited controllability and time-limited observability gramians (Goyal and Redmann, 2019). In the following, we show a similar relation in the bilinear case.

**Theorem 3.2.** If  $P_{\tau}$  or  $Q_{\tau}$  exists, the  $\mathcal{H}_{2,\tau}$ -norm of  $\Sigma$  can be expressed in terms of  $P_{\tau}$  or  $Q_{\tau}$  by using

$$||\Sigma||_{\mathcal{H}_{2,\tau}} = \sqrt{trace(CP_{\tau}C^T)} = \sqrt{trace(B^TQ_{\tau}B)}.$$

**Proof.** Considering the duality of  $P_{\tau}$  and  $Q_{\tau}$ , we restrict ourselves in proving that  $||\Sigma||_{\mathcal{H}_{2,\tau}} = \sqrt{trace(CP_{\tau}C^T)}$ . Let  $H_i$  and  $P_{i,\tau}$  be defined as

$$H_{i} = \int_{0}^{\tau} \cdots \int_{0}^{\tau} \sum_{k_{1}, \dots, k_{i}=1}^{m} h_{i}^{(k_{1}, k_{2}, \dots, k_{i})}(t_{1}, t_{2}, \dots, t_{i}) \times \left(h_{i}^{(k_{1}, k_{2}, \dots, k_{i})}(t_{1}, t_{2}, \dots, t_{i})\right)^{T} dt_{1} \cdots dt_{i},$$

$$P_{i,\tau} = \int_{0}^{\tau} \cdots \int_{0}^{\tau} P_{i} P_{i}^{T} dt_{1} \cdots dt_{i}.$$

Then,  $||\Sigma||_{\mathcal{H}_{2,\tau}} = \sqrt{trace(\sum_{i=1}^{\infty} H_i)}$  and  $P_{\tau} = \sum_{i=1}^{\infty} P_{i,\tau}$ . Now for i = 1,

$$H_1 = \int_0^\tau \sum_{k_1=1}^m Ce^{At_1} b_{k_1} b_{k_1}^T e^{A^T t_1} C^T dt_1.$$

Since  $\sum_{k_i=1}^m b_{k_i} b_{k_i}^T = BB^T$ ,

$$H_1 = \int_0^{\tau} Ce^{At_1}BB^T e^{A^T t_1}C^T dt_1 = CP_{1,\tau}C^T.$$

Similarly, for i = 2, we have

$$H_{2} = \int_{0}^{\tau} \int_{0}^{\tau} \sum_{k_{1},k_{2}=1}^{m} Ce^{At_{2}} N_{k_{1}} e^{At_{1}} b_{k_{2}} b_{k_{2}}^{T} e^{A^{T}t_{1}} N_{k_{1}}^{T} e^{At_{2}} C^{T} dt_{1} dt_{2}$$

$$= \int_{0}^{\tau} \int_{0}^{\tau} \sum_{k_{1}=1}^{m} Ce^{At_{2}} N_{k_{1}} P_{1} P_{1}^{T} N_{k_{1}}^{T} e^{A^{T}t_{2}} C^{T} dt_{1} dt_{2}$$

$$= \int_{0}^{\tau} \int_{0}^{\tau} CP_{2} P_{2}^{T} C^{T} dt_{1} dt_{2} = CP_{2,\tau} C^{T}.$$

On similar lines,  $H_i$  can be defined for  $i = 3, 4, \cdots$  as the following

$$\begin{split} H_{i} &= \int_{0}^{\tau} \cdots \int_{0}^{\tau} \sum_{k_{1}, \cdots, k_{i} = 1}^{m} Ce^{At_{i}} \cdots e^{At_{1}} b_{k_{i}} b_{k_{i}}^{T} e^{A^{T}t_{1}} \cdots e^{A^{T}t_{i}} C^{T} dt_{1} \cdots dt_{i} \\ &= \int_{0}^{\tau} \cdots \int_{0}^{\tau} \sum_{k_{1}, \cdots, k_{i-1} = 1}^{m} Ce^{At_{i}} N_{k_{1}} N_{k_{i-2}} e^{At_{2}} N_{k_{i-1}} P_{1} P_{1}^{T} N_{k_{i-1}}^{T} e^{A^{T}t_{2}} \cdots \\ & \cdots N_{k_{1}}^{T} e^{A^{T}t_{i}} C^{T} dt_{1} \cdots dt_{i} \\ &= \int_{0}^{\tau} \cdots \int_{0}^{\tau} \sum_{k_{1}, \cdots, k_{i-2} = 1}^{m} Ce^{At_{i}} N_{k_{1}} \cdots N_{k_{i-3}} e^{At_{3}} N_{k_{i-2}} P_{2} P_{2}^{T} N_{k_{i-2}}^{T} e^{A^{T}t_{3}} \cdots \\ & \cdots N_{k_{1}}^{T} e^{A^{T}t_{i}} C^{T} dt_{1} \cdots dt_{i} \\ &= \int_{0}^{\tau} \cdots \int_{0}^{\tau} \sum_{k_{1} = 1}^{m} Ce^{At_{i}} N_{k_{1}} P_{i-1} P_{i-1}^{T} N_{k_{1}}^{T} e^{A^{T}t_{i}} C^{T} dt_{1} \cdots dt_{i} \\ &= \int_{0}^{\tau} \cdots \int_{0}^{\tau} CP_{i} P_{i}^{T} C^{T} dt_{1} \cdots dt_{i} = CP_{i,\tau} C^{T}. \end{split}$$

Thus  $||\Sigma||_{\mathcal{H}_{2,\tau}} = \sqrt{trace(\sum_{i=1}^{\infty} H_i)} = \sqrt{trace(\sum_{i=1}^{\infty} CP_{i,\tau}C^T)} = \sqrt{trace(CP_{\tau}C^T)}$ . This completes the proof.

Then the squared  $\mathcal{H}_{2,\tau}$ -norm of  $\Sigma_e$  is given by

$$||\Sigma_e||_{\mathcal{H}_{2,\tau}}^2 = trace(CP_{e,\tau}C^T) = trace(B^TQ_{e,\tau}B)$$

where  $P_{e,\tau}$  and  $Q_{e,\tau}$  solve the following generalized Lyapunov equations

$$\begin{split} A_{e}P_{e,\tau} + P_{e,\tau}A_{e}^{T} + \sum_{k=1}^{m} \left(N_{ek}P_{e,\tau}N_{ek}^{T} - e^{A_{e}\tau}N_{ek}P_{e,\tau}N_{ek}^{T}e^{A_{e}^{T}\tau}\right) \\ + B_{e}B_{e}^{T} - e^{A_{e}\tau}B_{e}B_{e}^{T}e^{A_{e}^{T}\tau} = 0, \\ A_{e}^{T}Q_{e,\tau} + Q_{e,\tau}A_{e} + \sum_{k=1}^{m} \left(N_{ek}^{T}Q_{e,\tau}N_{ek} - e^{A_{e}^{T}\tau}N_{ek}^{T}Q_{e,\tau}N_{ek}e^{A_{e}\tau}\right) \\ + C_{e}^{T}C_{e} - e^{A_{e}^{T}\tau}C_{e}^{T}C_{e}e^{A_{e}\tau} = 0. \end{split}$$

The matrices  $P_{e,\tau}$ ,  $Q_{e,\tau}$ , and  $e^{A_e\tau}$  can be partitioned according to (9) to get

$$P_{e,\tau} = \begin{bmatrix} P_{\tau} & \hat{P}_{\tau} \\ \hat{P}_{\tau}^{T} & \tilde{P}_{\tau} \end{bmatrix}, \quad Q_{e,\tau} = \begin{bmatrix} Q_{\tau} & \hat{Q}_{\tau} \\ \hat{Q}_{\tau}^{T} & \tilde{Q}_{\tau} \end{bmatrix}, \quad \text{and} \quad e^{A_{e}\tau} = \begin{bmatrix} e^{A\tau} & 0 \\ 0 & e^{\tilde{A}\tau} \end{bmatrix}$$

where  $\tilde{P}_{\tau}$ ,  $\hat{P}_{\tau}$ ,  $\tilde{Q}_{\tau}$ , and  $\hat{Q}_{\tau}$  solve the following generalized matrix equations

$$\tilde{A}\tilde{P}_{\tau} + \tilde{P}_{\tau}\tilde{A}^{T} + \sum_{k=1}^{m} \left( \tilde{N}_{k}\tilde{P}_{\tau}\tilde{N}_{k}^{T} - e^{\tilde{A}\tau}\tilde{N}_{k}\tilde{P}_{\tau}\tilde{N}_{k}^{T} e^{\tilde{A}^{T}\tau} \right)$$

$$+ \tilde{B}\tilde{B}^{T} - e^{\tilde{A}\tau}\tilde{B}\tilde{B}^{T} e^{\tilde{A}^{T}\tau} = 0, \qquad (14)$$

$$A\hat{P}_{\tau} + \hat{P}_{\tau}\tilde{A}^{T} + \sum_{k=1}^{m} \left( N_{k}\hat{P}_{\tau}\tilde{N}_{k}^{T} - e^{A\tau}N_{k}\hat{P}_{\tau}\tilde{N}_{k}^{T} e^{\tilde{A}^{T}\tau} \right)$$

$$+ B\tilde{B}^{T} - e^{A\tau}B\tilde{B}^{T} e^{\tilde{A}^{T}\tau} = 0, \qquad (15)$$

$$\tilde{A}^{T}\tilde{Q}_{\tau} + \tilde{Q}_{\tau}\tilde{A} + \sum_{k=1}^{m} \left( \tilde{N}_{k}^{T}\tilde{Q}_{\tau}\tilde{N}_{k} - e^{\tilde{A}^{T}\tau}\tilde{N}_{k}^{T}\tilde{Q}_{\tau}\tilde{N}_{k} e^{\tilde{A}\tau} \right)$$

$$+ \tilde{C}^{T}\tilde{C} - e^{\tilde{A}^{T}\tau}\tilde{C}^{T}\tilde{C}e^{\tilde{A}\tau} = 0,$$

$$A^{T}\hat{Q}_{\tau} + \hat{Q}_{\tau}\tilde{A} + \sum_{k=1}^{m} \left( N_{k}^{T}\hat{Q}_{\tau}\tilde{N}_{k} - e^{A^{T}\tau}N_{k}^{T}\hat{Q}_{\tau}\tilde{N}_{k} e^{\tilde{A}\tau} \right)$$

$$- C^{T}\tilde{C} + e^{A^{T}\tau}C^{T}\tilde{C}e^{\tilde{A}\tau} = 0.$$

Accordingly, the squared  $\mathcal{H}_{2,\tau}$ -norm of  $\Sigma_e$  can be expressed as

$$||\Sigma_e||^2_{\mathcal{H}_{2,\tau}} = trace(CP_{\tau}C^T - 2C\hat{P}_{\tau}\tilde{C}^T + \tilde{C}\tilde{P}_{\tau}\tilde{C}^T)$$
$$= trace(B^TQ_{\tau}B + 2B^T\hat{Q}_{\tau}\tilde{B} + \tilde{B}^T\tilde{Q}_{\tau}\tilde{B}).$$

**Lemma 3.3.** Let L and Z solve the following generalized matrix equations

$$AL + L\tilde{A}^{T} + \sum_{k=1}^{m} (N_{k}L\tilde{N}_{k}^{T} - e^{A\tau}N_{k}L\tilde{N}_{k}^{T}e^{\tilde{A}^{T}\tau}) + O_{1} = 0,$$
  
$$\tilde{A}^{T}Z + ZA + \sum_{k=1}^{m} (\tilde{N}_{k}^{T}ZN_{k} - \tilde{N}_{k}^{T}e^{\tilde{A}^{T}\tau}Ze^{A\tau}N_{k}) + O_{2} = 0.$$

Then  $trace(O_1Z) = trace(O_2L)$ .

**Proof.** We use three main properties of trace:

- (a) Transpose:  $trace(F_1F_2F_3) = trace(F_3^TF_2^TF_1^T)$ .
- (b) Cyclic permutation:  $trace(F_1F_2F_3) = trace(F_3F_1F_2) = trace(F_2F_3F_1)$ .
- (c) Addition:  $trace(F_1 + F_2 + F_3) = trace(F_1) + trace(F_2) + trace(F_3)$ . Now

$$trace(O_1Z) = -trace(ALZ + L\tilde{A}^TZ + \sum_{k=1}^m (N_k L\tilde{N}_k^TZ - e^{A\tau}N_k L\tilde{N}_k^T e^{\tilde{A}^T\tau}Z))$$

$$= -trace((ZA + \tilde{A}^TZ + \sum_{k=1}^m (\tilde{N}_k^TZN_k - \tilde{N}_k^T e^{\tilde{A}^T\tau}Ze^{A\tau}N_k))L)$$

$$= trace(O_2L).$$

A special case of this lemma is when A is replaced with  $\tilde{A}$  as no specific dimension of A is assumed.

**Theorem 3.4.** Let A and  $\tilde{A}$  be Hurwitz, and  $P_{\tau}$ ,  $\tilde{P}_{\tau}$ ,  $Q_{\tau}$ , and  $\tilde{Q}_{\tau}$  exist. Let  $R_{\tau}$  and  $S_{\tau}$  solve the following generalized matrix equations

$$A^{T}R_{\tau} + R_{\tau}\tilde{A} + \sum_{k=1}^{m} \left( N_{k}^{T}R_{\tau}\tilde{N}_{k} - N_{k}^{T}e^{A^{T}\tau}R_{\tau}e^{\tilde{A}\tau}\tilde{N}_{k} \right) - C^{T}\tilde{C} = 0, \tag{16}$$

$$\tilde{A}^T S_{\tau} + S_{\tau} \tilde{A} + \sum_{k=1}^m \left( \tilde{N}_k^T S_{\tau} \tilde{N}_k - \tilde{N}_k^T e^{\tilde{A}^T \tau} S_{\tau} e^{\tilde{A} \tau} \tilde{N}_k \right) + \tilde{C}^T \tilde{C} = 0.$$
 (17)

Then the partial derivatives of the cost function  $J(\tilde{A}, \tilde{N}_k, \tilde{B}, \tilde{C}) = ||\Sigma_e||^2_{\mathcal{H}_{2,\tau}}$  with respect to  $\tilde{A}, \tilde{N}_k, \tilde{B},$  and  $\tilde{C}$  are given by

$$\begin{split} &\frac{\partial J}{\partial \tilde{A}} = 2(R_{\tau}^T \hat{P}_{\tau} + S_{\tau} \tilde{P}_{\tau} - Y_{\tau}), \\ &\frac{\partial J}{\partial \tilde{N}_k} = 2 \sum_{k=1}^m (R_{\tau}^T N_k \hat{P}_{\tau} + S_{\tau} \tilde{N}_k \tilde{P}_{\tau} - Z_{\tau}), \\ &\frac{\partial J}{\partial \tilde{B}} = 2(\hat{Q}_{\tau}^T B + \tilde{Q}_{\tau} \tilde{B}), \\ &\frac{\partial J}{\partial \tilde{C}} = 2(-C\hat{P}_{\tau} + \tilde{C}\tilde{P}_{\tau}), \end{split}$$

where

$$\begin{split} Y_{\tau} &= \tau (R_{\tau}^T e^{A\tau} B \tilde{B}^T e^{\tilde{A}^T \tau} + S_{\tau} e^{\tilde{A}\tau} \tilde{B} \tilde{B}^T e^{\tilde{A}^T \tau}) + \tau \sum_{k=1}^{m} (R_{\tau}^T e^{A\tau} N_k \hat{P}_{\tau} \tilde{N}_k^T e^{\tilde{A}^T \tau} \\ &+ S_{\tau} e^{\tilde{A}\tau} \tilde{N}_k \tilde{P}_{\tau} \tilde{N}_k^T e^{\tilde{A}^T \tau}), \\ Z_{\tau} &= e^{\tilde{A}^T \tau} R_{\tau}^T e^{A\tau} N_k \hat{P}_{\tau} + e^{\tilde{A}^T \tau} S_{\tau} e^{\tilde{A}\tau} \tilde{N}_k \tilde{P}_{\tau}. \end{split}$$

**Proof.** Let us denote the first-order derivative of J,  $\tilde{P}_{\tau}$ , and  $\hat{P}_{\tau}$  with respect to  $\tilde{A}$ 

as  $\Delta_{\tilde{J}}^{\tilde{A}}$ ,  $\Delta_{\tilde{P}_{\tau}}^{\tilde{A}}$ , and  $\Delta_{\hat{P}_{\tau}}^{\tilde{A}}$ , respectively, and differential of  $\tilde{A}$  as  $\Delta_{\tilde{A}}$ . It can be noticed by taking differentiation of the equations (14) and (15) that  $\Delta_{\tilde{P}_{\tau}}^{\tilde{A}}$  and  $\Delta_{\hat{P}_{\tau}}^{\tilde{A}}$  are related to  $\Delta_{\tilde{A}}$  as

$$\tilde{A}\Delta_{\tilde{P}_{\tau}}^{\tilde{A}} + \Delta_{\tilde{P}_{\tau}}^{\tilde{A}}\tilde{A}^{T} + \sum_{k=1}^{m} (\tilde{N}_{k}\Delta_{\tilde{P}_{\tau}}^{\tilde{A}}\tilde{N}_{k}^{T} - e^{\tilde{A}\tau}\tilde{N}_{k}\Delta_{\tilde{P}_{\tau}}^{\tilde{A}}\tilde{N}_{k}^{T}e^{\tilde{A}^{T}\tau}) + M_{1} = 0,$$
 (18)

$$A\Delta_{\hat{P}_{\tau}}^{\tilde{A}} + \Delta_{\tilde{P}_{\tau}}^{\tilde{A}}\tilde{A}^{T} + \sum_{k=1}^{m} (N_{k}\Delta_{\hat{P}_{\tau}}^{\tilde{A}}\tilde{N}_{k}^{T} - e^{A\tau}N_{k}\Delta_{\hat{P}_{\tau}}^{\tilde{A}}\tilde{N}_{k}^{T}e^{\tilde{A}^{T}\tau}) + M_{2} = 0$$
 (19)

where

$$M_{1} = \Delta_{\tilde{A}}\tilde{P}_{\tau} + \tilde{P}_{\tau}\Delta_{\tilde{A}}^{T} - \tau \sum_{k=1}^{m} (\Delta_{\tilde{A}}e^{\tilde{A}\tau}\tilde{N}_{k}\tilde{P}_{\tau}\tilde{N}_{k}^{T}e^{\tilde{A}^{T}\tau} + e^{\tilde{A}\tau}\tilde{N}_{k}\tilde{P}_{\tau}\tilde{N}_{k}^{T}e^{\tilde{A}^{T}\tau}\Delta_{\tilde{A}}^{T})$$

$$-\tau(\Delta_{\tilde{A}}e^{\tilde{A}\tau}\tilde{B}\tilde{B}^{T}e^{\tilde{A}^{T}\tau} + e^{\tilde{A}\tau}\tilde{B}\tilde{B}^{T}e^{\tilde{A}^{T}\tau}\Delta_{\tilde{A}}^{T}),$$

$$M_{2} = \hat{P}_{\tau}\Delta_{\tilde{A}}^{T} - \tau \sum_{k=1}^{m} e^{A\tau}N_{k}\hat{P}_{\tau}\tilde{N}_{k}^{T}e^{\tilde{A}^{T}\tau}\Delta_{\tilde{A}}^{T} - \tau e^{A\tau}B\tilde{B}^{T}e^{\tilde{A}^{T}\tau}\Delta_{\tilde{A}}^{T}.$$

Now

$$\Delta_{J}^{\tilde{A}} = trace(-2C\Delta_{\hat{P}_{-}}^{\tilde{A}}\tilde{C}^{T} + \tilde{C}\Delta_{\hat{P}_{-}}^{\tilde{A}}\tilde{C}^{T}) = trace(-2\tilde{C}^{T}C\Delta_{\hat{P}_{-}}^{\tilde{A}} + \tilde{C}^{T}\tilde{C}\Delta_{\hat{P}_{-}}^{\tilde{A}}).$$

By applying Lemma 3.3 on (16) and (19), and on (17) and (18), we get

$$\begin{split} &\Delta_{\tilde{J}}^{\tilde{A}} = trace(2M_{2}R_{\tau}^{T}) + trace(M_{1}S_{\tau}) \\ &\Delta_{\tilde{J}}^{\tilde{A}} = 2trace\Big(\hat{P}_{\tau}\Delta_{\tilde{A}}^{T}R_{\tau}^{T} - \tau\sum_{k=1}^{m}e^{A\tau}N_{k}\hat{P}_{\tau}\tilde{N}_{k}^{T}e^{\tilde{A}^{T}\tau}\Delta_{\tilde{A}}^{T}R_{\tau}^{T} - \tau e^{A\tau}B\tilde{B}^{T}e^{\tilde{A}^{T}\tau}\Delta_{\tilde{A}}^{T}R_{\tau}^{T}\Big) \\ &+ trace\Big(\Delta_{\tilde{A}}\tilde{P}_{\tau}S_{\tau} + \tilde{P}_{\tau}\Delta_{\tilde{A}}^{T}S_{\tau} - \tau\sum_{k=1}^{m}(\Delta_{\tilde{A}}e^{\tilde{A}^{\tau}}\tilde{N}_{k}\tilde{P}_{\tau}\tilde{N}_{k}^{T}e^{\tilde{A}^{T}\tau}S_{\tau} \\ &+ e^{\tilde{A}^{\tau}}\tilde{N}_{k}\tilde{P}_{\tau}\tilde{N}_{k}^{T}e^{\tilde{A}^{T}\tau}\Delta_{\tilde{A}}^{T}S_{\tau}\Big) - \tau(\Delta_{\tilde{A}}e^{\tilde{A}^{\tau}}\tilde{B}\tilde{B}^{T}e^{\tilde{A}^{T}\tau}S_{\tau} + e^{\tilde{A}^{\tau}}\tilde{B}\tilde{B}^{T}e^{\tilde{A}^{T}\tau}\Delta_{\tilde{A}}^{T}S_{\tau}\Big)\Big) \\ &\Delta_{\tilde{J}}^{\tilde{A}} = 2trace\Big(\Delta_{\tilde{A}}^{T}R_{\tau}^{T}\hat{P}_{\tau} - \tau\sum_{k=1}^{m}\Delta_{\tilde{A}}^{T}R_{\tau}^{T}e^{A\tau}N_{k}\hat{P}_{\tau}\tilde{N}_{k}^{T}e^{\tilde{A}^{T}\tau} - \tau\Delta_{\tilde{A}}^{T}R_{\tau}^{T}e^{A\tau}B\tilde{B}^{T}e^{\tilde{A}^{T}\tau}\Big) \\ &+ trace\Big(\Delta_{\tilde{A}}^{T}S_{\tau}\tilde{P}_{\tau} + \Delta_{\tilde{A}}^{T}S_{\tau}\tilde{P}_{\tau} - \tau\sum_{k=1}^{m}(\Delta_{\tilde{A}}^{T}S_{\tau}e^{\tilde{A}^{\tau}}\tilde{N}_{k}\tilde{P}_{\tau}\tilde{N}_{k}^{T}e^{\tilde{A}^{T}\tau} \\ &+ \Delta_{\tilde{A}}^{T}S_{\tau}e^{\tilde{A}^{\tau}}\tilde{N}_{k}\tilde{P}_{\tau}\tilde{N}_{k}^{T}e^{\tilde{A}^{T}\tau}\Big) - \tau(\Delta_{\tilde{A}}^{T}S_{\tau}e^{\tilde{A}^{\tau}}\tilde{B}\tilde{B}^{T}e^{\tilde{A}^{T}\tau} + \Delta_{\tilde{A}}^{T}S_{\tau}e^{\tilde{A}^{\tau}}\tilde{B}\tilde{B}^{T}e^{\tilde{A}^{T}\tau}\Big)\Big) \\ \Delta_{\tilde{J}}^{\tilde{A}} = trace\Big(2\big(R_{\tau}^{T}\hat{P}_{\tau} + S_{\tau}\tilde{P}_{\tau} - Y_{\tau}\big)^{T}\Delta_{\tilde{A}}\Big)\Big). \end{split}$$

Since  $\Delta_J^{\tilde{A}} = trace \left( (\frac{\partial J}{\partial \tilde{A}})^T \Delta_{\tilde{A}} \right)$  (Xu and Jiang, 2017),  $\frac{\partial J}{\partial \tilde{A}} = 2(R_{\tau}^T \hat{P}_{\tau} + S_{\tau} \tilde{P}_{\tau} - Y_{\tau})$ . Now suppose that the first-order derivative of J,  $\tilde{P}_{\tau}$ , and  $\hat{P}_{\tau}$  with respect to  $\tilde{N}_k$  is represented by  $\Delta_J^{\tilde{N}_k}$ ,  $\Delta_{\tilde{P}_{\tau}}^{\tilde{N}_k}$ , and  $\Delta_{\hat{P}_{\tau}}^{\tilde{N}_k}$ , respectively, and differential of  $\tilde{N}_k$  by  $\Delta_{\tilde{N}_k}$ . Notice that by taking differentiation of (14) and (15),  $\Delta_{\tilde{P}_{\tau}}^{\tilde{N}_{k}}$  and  $\Delta_{\hat{P}_{\tau}}^{\tilde{N}_{k}}$  can be related to  $\Delta_{\tilde{N}_{k}}$  by using

$$\tilde{A}\Delta_{\tilde{P}_{\tau}}^{\tilde{N}_{k}} + \Delta_{\tilde{P}_{\tau}}^{\tilde{N}_{k}}\tilde{A}^{T} + \sum_{k=1}^{m} (\tilde{N}_{k}\Delta_{\tilde{P}_{\tau}}^{\tilde{N}_{k}}\tilde{N}_{k}^{T} - e^{\tilde{A}\tau}\tilde{N}_{k}\Delta_{\tilde{P}_{\tau}}^{\tilde{N}_{k}}\tilde{N}_{k}^{T}e^{\tilde{A}^{T}\tau}) + M_{3} = 0,$$
 (20)

$$A\Delta_{\hat{P}_{\tau}}^{\tilde{N}_{k}} + \Delta_{\hat{P}_{\tau}}^{\tilde{N}_{k}}\tilde{A}^{T} + \sum_{k=1}^{m} (N_{k}\Delta_{\hat{P}_{\tau}}^{\tilde{N}_{k}}\tilde{N}_{k}^{T} - e^{A\tau}N_{k}\Delta_{\hat{P}_{\tau}}^{\tilde{N}_{k}}\tilde{N}_{k}^{T}e^{\tilde{A}^{T}\tau}) + M_{4} = 0$$
 (21)

where

$$M_{3} = \sum_{k=1}^{m} (\tilde{N}_{k} \tilde{P}_{\tau} \Delta_{\tilde{N}_{k}}^{T} + \Delta_{\tilde{N}_{k}} \tilde{P}_{\tau} \tilde{N}_{k}^{T} - e^{\tilde{A}\tau} \tilde{N}_{k} \tilde{P}_{\tau} \Delta_{\tilde{N}_{k}}^{T} e^{\tilde{A}^{T}\tau} - e^{\tilde{A}\tau} \Delta_{\tilde{N}_{k}} \tilde{P}_{\tau} \tilde{N}_{k}^{T} e^{\tilde{A}^{T}\tau}),$$

$$M_{4} = \sum_{k=1}^{m} (N_{k} \hat{P}_{\tau} \Delta_{\tilde{N}_{k}}^{T} - e^{A\tau} N_{k} \hat{P}_{\tau} \Delta_{\tilde{N}_{k}}^{T} e^{\tilde{A}\tau}).$$

Now

$$\Delta_J^{\tilde{N}_k} = trace(-2C\Delta_{\hat{P}_{\tau}}^{\tilde{N}_k}\tilde{C}^T + \tilde{C}\Delta_{\tilde{P}_{\tau}}^{\tilde{N}_k}\tilde{C}^T) = trace(-2\tilde{C}^TC\Delta_{\hat{P}_{\tau}}^{\tilde{N}_k} + \tilde{C}^T\tilde{C}\Delta_{\tilde{P}_{\tau}}^{\tilde{N}_k}).$$

By applying Lemma 3.3 on (16) and (21), and on (17) and (20), we get

$$\begin{split} \Delta_{J}^{N_{k}} &= trace(2M_{4}R_{\tau}^{T}) + trace(M_{3}S_{\tau}) \\ \Delta_{J}^{\tilde{N}_{k}} &= 2trace\big(\sum_{k=1}^{m}(N_{k}\hat{P}_{\tau}\Delta_{\tilde{N}_{k}}^{T}R_{\tau}^{T} - e^{A\tau}N_{k}\hat{P}_{\tau}\Delta_{\tilde{N}_{k}}^{T}e^{\tilde{A}\tau}R_{\tau}^{T})\big) \\ &+ trace\big(\sum_{k=1}^{m}(\tilde{N}_{k}\tilde{P}_{\tau}\Delta_{\tilde{N}_{k}}^{T}S_{\tau} + \Delta_{\tilde{N}_{k}}\tilde{P}_{\tau}\tilde{N}_{k}^{T}S_{\tau} - e^{\tilde{A}\tau}\tilde{N}_{k}\tilde{P}_{\tau}\Delta_{\tilde{N}_{k}}^{T}e^{\tilde{A}^{T}\tau}S_{\tau} \\ &- e^{\tilde{A}\tau}\Delta_{\tilde{N}_{k}}\tilde{P}_{\tau}\tilde{N}_{k}^{T}e^{\tilde{A}^{T}\tau}S_{\tau})\big) \\ \Delta_{J}^{\tilde{N}_{k}} &= 2trace\big(\sum_{k=1}^{m}(\Delta_{\tilde{N}_{k}}^{T}R_{\tau}^{T}N_{k}\hat{P}_{\tau} - \Delta_{\tilde{N}_{k}}^{T}e^{\tilde{A}\tau}R_{\tau}^{T}e^{A\tau}N_{k}\hat{P}_{\tau})\big) \\ &+ trace\big(\sum_{k=1}^{m}(\Delta_{\tilde{N}_{k}}^{T}S_{\tau}\tilde{N}_{k}\tilde{P}_{\tau} + \Delta_{\tilde{N}_{k}}^{T}S_{\tau}\tilde{N}_{k}\tilde{P}_{\tau} \\ &- \Delta_{\tilde{N}_{k}}^{T}e^{\tilde{A}^{T}\tau}S_{\tau}e^{\tilde{A}\tau}\tilde{N}_{k}\tilde{P}_{\tau} - \Delta_{\tilde{N}_{k}}^{T}e^{\tilde{A}^{T}\tau}S_{\tau}e^{\tilde{A}\tau}\tilde{N}_{k}\tilde{P}_{\tau})\big) \\ \Delta_{J}^{\tilde{N}_{k}} &= trace\Big(\Big(2\sum_{k=1}^{m}R_{\tau}^{T}N_{k}\hat{P}_{\tau} + S_{\tau}\tilde{N}_{k}\tilde{P}_{\tau} - Z_{\tau}\Big)^{T}\Delta_{\tilde{N}_{k}}\Big) \end{split}$$

Since 
$$\Delta_J^{\tilde{N}_k} = trace((\frac{\partial J}{\partial \tilde{N}_k})^T \Delta_{\tilde{N}_k})$$
,  $\frac{\partial J}{\partial \tilde{N}_k} = 2(\sum_{k=1}^m R_{\tau}^T N_k \hat{P}_{\tau} + S_{\tau} \tilde{N}_k \tilde{P}_{\tau} - Z_{\tau})$ .  
Also, let us denote the first-order derivative of  $J$  with respect to  $\tilde{B}$  as  $\Delta_J^{\tilde{B}}$ , and let

 $\Delta_{\tilde{B}}$  be the differential of  $\tilde{B}$ . Then

$$\Delta_{J}^{\tilde{B}} = trace(2B^{T}\hat{Q}_{\tau}\Delta_{\tilde{B}} + \tilde{B}^{T}\tilde{Q}_{\tau}\Delta_{\tilde{B}} + \Delta_{\tilde{B}}^{T}\tilde{Q}_{\tau}\tilde{B})$$
  
$$\Delta_{J}^{\tilde{B}} = trace(2(\hat{Q}_{\tau}^{T}B + \tilde{Q}_{\tau}\tilde{B})^{T}\Delta_{\tilde{B}}).$$

Since 
$$\Delta_J^{\tilde{B}} = trace \left( \left( \frac{\partial J}{\partial \tilde{B}} \right)^T \Delta_{\tilde{B}} \right), \ \frac{\partial J}{\partial \tilde{B}} = 2 (\hat{Q}_{\tau}^T B + \tilde{Q}_{\tau} \tilde{B}).$$

Finally, if the first-order derivative of J with respect to  $\tilde{C}$  is defined as as  $\Delta_J^{\tilde{C}}$ , and  $\Delta_{\tilde{C}}$  is the differential of  $\tilde{C}$ ,

$$\begin{split} &\Delta_{J}^{\tilde{C}} = trace(-2C\hat{P}_{\tau}\Delta_{\tilde{C}}^{T} + \tilde{C}\tilde{P}_{\tau}\Delta_{\tilde{C}^{T}} + \Delta_{\tilde{C}}\tilde{P}_{\tau}\tilde{C}^{T})\\ &\Delta_{J}^{\tilde{C}} = trace\big(-2(C\hat{P}_{\tau} + \tilde{C}\tilde{P}_{\tau})^{T}\Delta_{\tilde{C}}\big). \end{split}$$

Since 
$$\Delta_{\tilde{J}}^{\tilde{C}} = trace((\frac{\partial J}{\partial \tilde{C}})^T \Delta_{\tilde{C}}), \ \frac{\partial J}{\partial \tilde{C}} = 2(-C\hat{P}_{\tau} + \tilde{C}\tilde{P}_{\tau}).$$
 This completes the proof.  $\Box$ 

Thus the first-order optimality conditions for the local optimum of  $||\Sigma_e||^2_{\mathcal{H}_{2,\tau}}$  can be defined as

$$R_{\tau}^T \hat{P}_{\tau} + S_{\tau} \tilde{P}_{\tau} = Y_{\tau}, \tag{22}$$

$$\sum_{k=1}^{m} (R_{\tau}^{T} N_{k} \hat{P}_{\tau} + S_{\tau} \tilde{N}_{k} \tilde{P}_{\tau}) = \sum_{k=1}^{m} Z_{\tau},$$
(23)

$$\hat{Q}_{\tau}^T B + \tilde{Q}_{\tau} \tilde{B} = 0, \tag{24}$$

$$C\hat{P}_{\tau} - \tilde{C}\tilde{P}_{\tau} = 0. \tag{25}$$

Next, we present an algorithm (similar to its frequency domain counterpart, i.e., the FLHMORA) that generates a ROM, which approximately satisfies the optimality conditions (22)-(25). We refer to Algorithm 1 as the time-limited  $\mathcal{H}_2$ -MOR algorithm (TLHMORA).

Remark 1. The selection of the initial guess of the ROM, i.e.,  $(\bar{A}, \bar{N}_k, \bar{B}, \bar{C})$ , is assumed to be arbitrary in Algorithm 1. In case of linear systems, an appropriate choice of the initial guess is to select  $\bar{A}, \bar{B}, \bar{C}$  such that it contains the dominant eigenvalues of A (i.e., eigenvalues with large residues) and their associated residues. This is because these poles have a big contribution to the  $\mathcal{H}_2$ -norm of the error transfer function (Gugercin et al., 2008). Since bilinear systems closely resemble linear systems from a system theory perspective, one possible approach can be to compute the reduction subspaces V and W that spans the dominant eigenspace of A by using the computationally efficient eigensolver proposed in (Rommes and Martins, 2006). V and W can then be used to generate the initial guess. Another possible approach (again inspired by the linear case (Vuillemin et al., 2013)) is to start the HOMORA (Breiten and Benner, 2012) arbitrarily and then use its final ROM as an initial guess in Algorithm 1.

**Remark 2.** When  $N_k = 0$ , the optimality conditions (22)-(25) reduce to the one in the linear case (Goyal and Redmann, 2019). Accordingly, the TLHMORA reduces to the algorithm presented in (Goyal and Redmann, 2019).

# Algorithm 1 TLHMORA

**Input:** Original system :  $(A, N_k, B, C)$ ; initial guess:  $(\bar{A}, \bar{N}_k, \bar{B}, \bar{C})$ ; desired time interval:  $[0, \tau]$  sec.

Output: ROM:  $(\tilde{A}, \tilde{N}_k, \tilde{B}, \tilde{C})$ .

1: while (not converged) do

2: Solve

$$AV_{\tau} + V_{\tau}\bar{A}^{T} + \sum_{k=1}^{m} (N_{k}V_{\tau}\bar{N}_{k}^{T} - e^{A\tau}N_{k}V_{\tau}\bar{N}_{k}^{T}e^{\bar{A}^{T}\tau}) + B\bar{B}^{T} - e^{A\tau}B\bar{B}^{T}e^{\bar{A}^{T}\tau} = 0.$$

3: Solve

$$A^{T}W_{\tau} + W_{\tau}\bar{A} + \sum_{k=1}^{m} (N_{k}^{T}W_{\tau}\bar{N}_{k} - e^{A^{T}\tau}N_{k}^{T}W_{\tau}\bar{N}_{k}e^{\bar{A}\tau}) - C^{T}\bar{C} + e^{A^{T}\tau}C^{T}\bar{C}e^{\bar{A}\tau} = 0.$$

```
4: V = orth(V_{\tau}), W = orth(W_{\tau}), W = W(V^TW)^{-1}.
```

5: 
$$\bar{A} = W^T A V$$
,  $\bar{N}_k = W^T N_k V$ ,  $\bar{B} = W^T B$ ,  $\bar{C} = CV$ .

6: end while

7: 
$$\tilde{A} = \bar{A}, \ \tilde{N}_k = \bar{N}_k, \ \tilde{B} = \bar{B}, \ \tilde{C} = \bar{C}.$$

**Remark 3.** When the desired time interval is set to  $[0, \infty]$ ,  $Y_{\tau} = 0$ ,  $Z_{\tau} = 0$ , and the TLHMORA reduces to the HOMORA.

# 3.2. Time- and Frequency-limited $\mathcal{H}_2$ -pseudo-optimal MOR

In this subsection, we discuss the reason why the FLHMORA and the TLHMORA may not satisfy their respective optimality conditions despite offering good accuracy. Also, we propose two algorithms that enforce the respective optimality conditions associated with  $\tilde{B}$  and  $\tilde{C}$  on the ROM.

## 3.2.1. Limitation in Projection-type Framework

The FLHMORA mimics the HOMORA in trying to ensure that  $V = \hat{P}_{\omega} \tilde{P}_{\omega}^{-1}$  and  $W = -\hat{Q}_{\omega} \tilde{Q}_{\omega}^{-1}$  upon convergence. Similarly, the TLHMORA mimics the HOMORA in trying to ensure that  $V = \hat{P}_{\tau} \tilde{P}_{\tau}^{-1}$  and  $W = -\hat{Q}_{\tau} \tilde{Q}_{\tau}^{-1}$  upon convergence. From the perspective of projection problem,  $\tilde{P}_{\omega}$ ,  $\tilde{Q}_{\omega}$ ,  $\tilde{P}_{\tau}$ , and  $\tilde{Q}_{\tau}$  can be seen as normalizations to ensure that  $W^T V = I$ . The condition  $W^T V = I$  implies that  $\hat{Q}_{\omega}^T \hat{P}_{\omega} + \tilde{Q}_{\omega} \tilde{P}_{\omega} = 0$  or  $\hat{Q}_{\tau}^T \hat{P}_{\tau} + \tilde{Q}_{\tau} \tilde{P}_{\tau} = 0$ . However, the dilemma, which the FLHMORA and the TLHMORA face, is that  $\hat{Q}_{\omega}^T \hat{P}_{\omega} + \tilde{Q}_{\omega} \tilde{P}_{\omega} = 0$  and  $\hat{Q}_{\tau}^T \hat{P}_{\tau} + \tilde{Q}_{\tau} \tilde{P}_{\tau} = 0$  do not correspond to the respective optimality conditions associated with  $\tilde{A}$ . Similarly,  $\sum_{k=1}^{m} \tilde{Q}_{\omega} \tilde{N}_{k} \tilde{P}_{\omega} + \hat{Q}_{\omega}^T N_{k} \hat{P}_{\omega} = 0$  and  $\sum_{k=1}^{m} \tilde{Q}_{\tau} \tilde{N}_{k} \tilde{P}_{\tau} + \hat{Q}_{\tau}^T N_{k} \hat{P}_{\tau} = 0$  also do not correspond to the respective optimality conditions associated with  $\tilde{N}_{k}$ . Thus the FLHMORA and the TLHMORA fail to ensure the optimality conditions associated with their respective problems upon convergence because these are projection-type algorithms. It can also be noted that  $V = \hat{P}_{\omega} \tilde{P}_{\omega}^{-1}$  or  $V = \hat{P}_{\tau} \tilde{P}_{\tau}^{-1}$  and  $W = -\hat{Q}_{\omega} \tilde{Q}_{\omega}^{-1}$  or  $W = -\hat{Q}_{\tau} \tilde{Q}_{\tau}^{-1}$  do correspond to the optimality conditions associated with  $\tilde{C}$  and  $\tilde{B}$ , respectively. This is the main reason why these algorithms are able to generate a high-fidelity ROM. In the sequel, we focus

on achieving the optimality conditions associated with  $\tilde{B}$  and  $\tilde{C}$ , and we keep  $\tilde{A}$  and  $\tilde{N}_k$  fixed. The matrices  $\tilde{A}$  and  $\tilde{N}_k$  can be obtained from the final ROM constructed by the FLHMORA or the TLHMORA. This approach can no longer be considered as a projection-type technique as  $\tilde{A}$  and  $\tilde{N}_k$  are fixed, and  $W^TV \neq I$ .

## 3.2.2. Frequency-limited pseudo-optimal $\mathcal{H}_2$ -MOR algorithm (FLPHMORA)

Let  $\bar{P}_{\omega}$  be the frequency-limited controllability gramian and  $\bar{Q}_{\omega}$  be the frequency-limited observability gramian of the initial guess  $(\bar{A}, \bar{N}_k, \bar{B}, \bar{C})$ . Then  $\bar{P}_{\omega}$  and  $\bar{Q}_{\omega}$  solve the following generalized Lyapunov equations

$$\bar{A}\bar{P}_{\omega} + \bar{P}_{\omega}\bar{A}^{T} + \sum_{k=1}^{m} \left( F_{\omega}[\bar{A}]\bar{N}_{k}\bar{P}_{\omega}\bar{N}_{k}^{T} + \bar{N}_{k}\bar{P}_{\omega}\bar{N}_{k}^{T}F_{\omega}[\bar{A}]^{T} \right) 
+ F_{\omega}[\bar{A}]\bar{B}\bar{B}^{T} + \bar{B}\bar{B}^{T}F_{\omega}[\bar{A}]^{T} = 0, \qquad (26)$$

$$\bar{A}^{T}\bar{Q}_{\omega} + \bar{Q}_{\omega}\bar{A} + \sum_{k=1}^{m} \left( F_{\omega}[\bar{A}]^{T}\bar{N}_{k}^{T}\bar{Q}_{\omega}\bar{N}_{k} + \bar{N}_{k}^{T}\bar{Q}_{\omega}\bar{N}_{k}F_{\omega}[\bar{A}] \right) 
+ F_{\omega}[\bar{A}]^{T}\bar{C}^{T}\bar{C} + \bar{C}^{T}\bar{C}F_{\omega}[\bar{A}] = 0. \qquad (27)$$

It can be readily verified by inspection that the optimality condition (12) can be enforced in a single-run if  $\tilde{\Sigma}$  is computed as the following

$$\tilde{A} = \bar{A}, \ \tilde{N}_k = \bar{N}_k, \ \tilde{B} = -\bar{Q}_{\omega}^{-1} W_{\omega}^T B, \ \tilde{C} = \bar{C}.$$
 (28)

It can also be noted that when  $\tilde{\Sigma}$  satisfies the optimality condition (12), the following holds

$$||\Sigma_e||_{\mathcal{H}_{2,\omega}}^2 = trace(B^T Q_{\omega} B - \tilde{B}^T \bar{Q}_{\omega} \tilde{B})$$

$$= trace(B^T Q_{\omega} B - B^T W_{\omega} \bar{Q}_{\omega}^{-1} W_{\omega}^T B)$$

$$= ||\Sigma||_{\mathcal{H}_{2,\omega}}^2 - ||\tilde{\Sigma}||_{\mathcal{H}_{2,\omega}}^2.$$

Thus  $W_{\omega}\bar{Q}_{\omega}^{-1}W_{\omega}^{T}$  is an approximation of  $Q_{\omega}$ . Similarly, the optimality condition (13) can be enforced in a single-run if  $\tilde{\Sigma}$  is computed as the following

$$\tilde{A} = \bar{A}, \ \tilde{N}_k = \bar{N}_k, \ \tilde{B} = \bar{B}, \ \tilde{C} = CV_{\omega}\bar{P}_{\omega}^{-1}.$$
 (29)

Again, it can readily be noted that when  $\tilde{\Sigma}$  satisfies the optimality condition (13), the following holds

$$||\Sigma_{e}||_{\mathcal{H}_{2,\omega}}^{2} = trace(CP_{\omega}C^{T} - \tilde{C}\bar{P}_{\omega}\tilde{C}^{T})$$

$$= trace(CP_{\omega}C^{T} - CV_{\omega}\bar{P}_{\omega}^{-1}V_{\omega}^{T}C^{T})$$

$$= ||\Sigma||_{\mathcal{H}_{2,\omega}}^{2} - ||\tilde{\Sigma}||_{\mathcal{H}_{2,\omega}}^{2}.$$

Thus  $V_{\omega}\bar{P}_{\omega}^{-1}V_{\omega}^{T}$  is an approximation of  $P_{\omega}$ .

We now present an algorithm that generates a ROM, which satisfies both the optimality conditions (12) and (13) upon convergence. The pseudo-code of our approach is given below in Algorithm 2. The steps (3)-(5) select  $\bar{B}$  to enforce the optimality

condition (12). The steps (6)-(8) select  $\bar{C}$  to enforce the optimality condition (13). Thus Algorithm 2 enforces (12) and (13) upon convergence while keeping  $\bar{A}$  and  $\bar{N}_k$  fixed.

## **Algorithm 2** FLPHMORA

**Input:** Original system :  $(\tilde{A}, N_k, B, C)$ ; desired frequency interval:  $[0, \omega]$  rad/sec. **Output:** ROM:  $(\tilde{A}, \tilde{N}_k, \tilde{B}, \tilde{C})$ .

- 1: Run FLHMORA, and set  $\bar{A}=\tilde{A}$  and  $\bar{N}_k=\tilde{N}_k$ .
- 2: while(not converged) do
- 3: Compute  $\bar{Q}_{\omega}$  from (27).
- 4: Solve

$$A^{T}W_{\omega} + W_{\omega}\bar{A} + \sum_{k=1}^{m} (F_{\omega}[A]^{T}N_{k}^{T}W_{\omega}\bar{N}_{k} + N_{k}^{T}W_{\omega}\bar{N}_{k}F_{\omega}[\bar{A}]) - F_{\omega}[A]^{T}C^{T}\bar{C} - C^{T}\bar{C}F_{\omega}[\bar{A}] = 0.$$

- 5:  $\bar{B} = -\bar{Q}_{\omega}^{-1}W_{\omega}^{T}B$ . % Satisfy the optimality condition (12).
- 6: Compute  $\bar{P}_{\omega}$  from (26).
- 7: Solve

$$AV_{\omega} + V_{\omega}\bar{A}^{T} + \sum_{k=1}^{m} (F_{\omega}[A]N_{k}V_{\omega}\bar{N}_{k}^{T} + N_{k}V_{\omega}\bar{N}_{k}^{T}F_{\omega}[\bar{A}]^{T}) + F_{\omega}[A]B\bar{B}^{T} + B\bar{B}^{T}F_{\omega}[\bar{A}]^{T} = 0.$$

- 8:  $\bar{C} = CV_{\omega}\bar{P}_{\omega}^{-1}$ . % Satisfy the optimality condition (13).
- 9: end while
- 10:  $\tilde{A} = \bar{A}$ ,  $\tilde{N}_k = \bar{N}_k$ ,  $\tilde{B} = \bar{B}$ ,  $\tilde{C} = \bar{C}$ .

**Remark 4.** The FLPHMORA also provides the approximations of  $P_{\omega}$  and  $Q_{\omega}$  upon convergence, i.e.,  $V_{\omega}\bar{P}_{\omega}^{-1}V_{\omega}^{T}$  and  $W_{\omega}\bar{Q}_{\omega}^{-1}W_{\omega}^{T}$ , respectively. These approximations can be used to save some computational cost in FLBT (Shaker and Tahavori, 2013).

3.2.3. Time-limited pseudo-optimal  $\mathcal{H}_2$ -MOR algorithm (TLPHMORA)

Let  $\bar{P}_{\tau}$  be the time-limited controllability gramian and  $\bar{Q}_{\tau}$  be the time-limited observability gramian of the initial guess  $(\bar{A}, \bar{N}_k, \bar{B}, \bar{C})$ . Then  $\bar{P}_{\tau}$  and  $\bar{Q}_{\tau}$  solve the following generalized Lyapunov equations

$$\bar{A}\bar{P}_{\tau} + \bar{P}_{\tau}\bar{A}^{T} + \sum_{k=1}^{m} \left( \bar{N}_{k}\bar{P}_{\tau}\bar{N}_{k}^{T} - e^{\bar{A}\tau}\bar{N}_{k}\bar{P}_{\tau}\bar{N}_{k}^{T}e^{\bar{A}^{T}\tau} \right) + \bar{B}\bar{B}^{T} - e^{\bar{A}\tau}\bar{B}\bar{B}^{T}e^{\bar{A}^{T}\tau} = 0,$$
(30)

$$\bar{A}^T \bar{Q}_{\tau} + \bar{Q}_{\tau} \bar{A} + \sum_{k=1}^{m} \left( \bar{N}_k^T \bar{Q}_{\tau} \bar{N}_k - e^{\bar{A}^T \tau} \bar{N}_k^T \bar{Q}_{\tau} \bar{N}_k e^{\bar{A}\tau} \right) + \bar{C}^T \bar{C} - e^{\bar{A}^T \tau} \bar{C}^T \bar{C} e^{\bar{A}\tau} = 0.$$
(31)

It can be verified by inspection that the optimality condition (24) can be enforced in a single-run if  $\tilde{\Sigma}$  is computed as

$$\tilde{A} = \bar{A}, \ \tilde{N}_k = \bar{N}_k, \ \tilde{B} = -\bar{Q}_{\tau}^{-1} W_{\tau}^T B, \ \tilde{C} = \bar{C}.$$
 (32)

Note that when  $\tilde{\Sigma}$  satisfies the optimality condition (24), the following holds

$$||\Sigma_e||_{\mathcal{H}_{2,\tau}}^2 = trace(B^T Q_\tau B - \tilde{B}^T \bar{Q}_\tau \tilde{B})$$

$$= trace(B^T Q_\tau B - B^T W_\tau \bar{Q}_\tau^{-1} W_\tau^T B)$$

$$= ||\Sigma||_{\mathcal{H}_{2,\tau}}^2 - ||\tilde{\Sigma}||_{\mathcal{H}_{2,\tau}}^2.$$

Thus  $W_{\tau}\bar{Q}_{\tau}^{-1}W_{\tau}^{T}$  is an approximation of  $Q_{\tau}$ . Similarly, the optimality condition (25) can be enforced in a single-run if  $\tilde{\Sigma}$  is computed as the following

$$\tilde{A} = \bar{A}, \quad \tilde{N}_k = \bar{N}_k, \quad \tilde{B} = \bar{B}, \quad \tilde{C} = CV_{\tau}\bar{P}_{\tau}^{-1}.$$
 (33)

Again, it can be noted that when  $\tilde{\Sigma}$  satisfies the optimality condition (25), the following holds

$$||\Sigma_{e}||_{\mathcal{H}_{2,\tau}}^{2} = trace(CP_{\tau}C^{T} - \tilde{C}\bar{P}_{\tau}\tilde{C}^{T})$$

$$= trace(CP_{\tau}C^{T} - CV_{\tau}\bar{P}_{\tau}^{-1}V_{\tau}^{T}C^{T})$$

$$= ||\Sigma||_{\mathcal{H}_{2,\tau}}^{2} - ||\tilde{\Sigma}||_{\mathcal{H}_{2,\tau}}^{2}.$$

Thus  $V_{\tau}\bar{P}_{\tau}^{-1}V_{\tau}^{T}$  is an approximation of  $P_{\tau}$ .

We now present an algorithm that generates a ROM, which satisfies both the optimality conditions (24) and (25) upon convergence. The pseudo-code of the proposed approach is given below in Algorithm 3. The steps (3)-(5) selects  $\bar{B}$  to enforce the optimality condition (24). The steps (6)-(8) selects  $\bar{C}$  to enforce the optimality condition (25). Thus Algorithm 3 enforces (24) and (25) upon convergence while keeping  $\bar{A}$  and  $\bar{N}_k$  fixed.

**Remark 5.** The TLPHMORA provides the approximations of  $P_{\tau}$  and  $Q_{\tau}$  upon convergence, i.e.,  $V_{\tau}\bar{P}_{\tau}^{-1}V_{\tau}^{T}$  and  $W_{\tau}\bar{Q}_{\tau}^{-1}W_{\tau}^{T}$ , respectively. These approximations can be used to save some computational cost in TLBT (Shaker and Tahavori, 2014).

**Remark 6.** Throughout the text, we have considered the desired time and frequency intervals as  $[0,\tau]$  sec and  $[0,\omega]$  rad/sec, respectively. However, the results presented can be generalized for any time and frequency intervals, i.e.,  $[\tau_1,\tau_2]$  sec and  $[\omega_1,\omega_2]$  rad/sec, respectively. For a generic frequency interval  $[\omega_1,\omega_2]$  rad/sec,  $F_{\omega}[A]$  becomes  $F_{\omega}[A] = Real\left(\frac{j}{2\pi}ln((j\omega_1I + A)^{-1}(j\omega_2I + A))\right)$  (Petersson and Löfberg, 2014). For a generic time interval  $[\tau_1,\tau_2]$  sec, there are more changes.  $\bar{P}_{\tau}$  and  $\bar{Q}_{\tau}$ , in this case, solve

## Algorithm 3 TLPOHMORA

**Input:** Original system :  $(A, N_k, B, C)$ ; desired time interval:  $[0, \tau]$  sec. **Output:** ROM:  $(\tilde{A}, \tilde{N}_k, \tilde{B}, \tilde{C})$ .

- 1: Run TLHMORA, and set  $\bar{A} = \tilde{A}$  and  $\bar{N}_k = \tilde{N}_k$ .
- 2: while(not converged) do
- 3: Compute  $\bar{Q}_{\tau}$  from (31).
- 4: Solve

$$A^{T}W_{\tau} + W_{\tau}\bar{A} + \sum_{k=1}^{m} (N_{k}^{T}W_{\tau}\bar{N}_{k} - e^{A^{T}\tau}N_{k}^{T}W_{\tau}\bar{N}_{k}e^{\bar{A}\tau}) - C^{T}\bar{C} + e^{A^{T}\tau}C^{T}\bar{C}e^{\bar{A}\tau} = 0.$$

- 5:  $\bar{B} = -\bar{Q}_{\tau}^{-1}W_{\tau}^{T}B$ . % Satisfy the optimality condition (24).
- 6: Compute  $\bar{P}_{\tau}$  from (30).
- 7: Solve

$$AV_{\tau} + V_{\tau}\bar{A}^{T} + \sum_{k=1}^{m} (N_{k}V_{\tau}\bar{N}_{k}^{T} - eA\tau N_{k}V_{\tau}\bar{N}_{k}^{T}e^{\bar{A}^{T}\tau}) + B\bar{B}^{T} - e^{A\tau}B\bar{B}^{T}e^{\bar{A}^{T}\tau} = 0.$$

- 8:  $\bar{C} = CV_{\tau}\bar{P}_{\tau}^{-1}$ . % Satisfy the optimality condition (25).
- 9: end while
- 10:  $\tilde{A} = \bar{A}$ ,  $\tilde{N}_k = \bar{N}_k$ ,  $\tilde{B} = \bar{B}$ ,  $\tilde{C} = \bar{C}$ .

the following generalized Lyapunov equations (Shaker and Tahavori, 2014)

$$\bar{A}\bar{P}_{\tau} + \bar{P}_{\tau}\bar{A}^{T} + \sum_{k=1}^{m} \left( e^{\bar{A}\tau_{1}}\bar{N}_{k}\bar{P}_{\tau}\bar{N}_{k}^{T}e^{\bar{A}^{T}\tau_{1}} - e^{\bar{A}\tau_{2}}\bar{N}_{k}\bar{P}_{\tau}\bar{N}_{k}^{T}e^{\bar{A}^{T}\tau_{2}} \right)$$

$$+ e^{\bar{A}\tau_{1}}\bar{B}\bar{B}^{T}e^{\bar{A}^{T}\tau_{1}} - e^{\bar{A}\tau_{2}}\bar{B}\bar{B}^{T}e^{\bar{A}^{T}\tau_{2}} = 0,$$

$$\bar{A}^{T}\bar{Q}_{\tau} + \bar{Q}_{\tau}\bar{A} + \sum_{k=1}^{m} \left( e^{\bar{A}^{T}\tau_{1}}\bar{N}_{k}^{T}\bar{Q}_{\tau}\bar{N}_{k}e^{\bar{A}\tau_{1}} - e^{\bar{A}^{T}\tau_{2}}\bar{N}_{k}^{T}\bar{Q}_{\tau}\bar{N}_{k}e^{\bar{A}\tau_{2}} \right)$$

$$+ e^{\bar{A}^{T}\tau_{1}}\bar{C}^{T}\bar{C}e^{\bar{A}\tau_{1}} - e^{\bar{A}^{T}\tau_{2}}\bar{C}^{T}\bar{C}e^{\bar{A}\tau_{2}} = 0.$$

Moreover,  $V_{\tau}$  and  $W_{\tau}$  now solve the following generalized Sylvester equations

$$AV_{\tau} + V_{\tau}\bar{A}^{T} + \sum_{k=1}^{m} (e^{A\tau_{1}}N_{k}V_{\tau}\bar{N}_{k}^{T}e^{\bar{A}^{T}\tau_{2}} - e^{A\tau_{2}}N_{k}V_{\tau}\bar{N}_{k}^{T}e^{\bar{A}^{T}\tau_{2}})$$

$$+ e^{A\tau_{1}}B\bar{B}^{T}e^{\bar{A}^{T}\tau_{1}} - e^{A\tau_{2}}B\bar{B}^{T}e^{\bar{A}^{T}\tau_{2}} = 0,$$

$$A^{T}W_{\tau} + W_{\tau}\bar{A} + \sum_{k=1}^{m} (e^{A^{T}\tau_{1}}N_{k}^{T}W_{\tau}\bar{N}_{k}e^{\bar{A}\tau_{1}} - e^{A^{T}\tau_{2}}N_{k}^{T}W_{\tau}\bar{N}_{k}e^{\bar{A}\tau_{2}})$$

$$- e^{A^{T}\tau_{1}}C^{T}\bar{C}e^{\bar{A}\tau_{1}} + e^{A^{T}\tau_{2}}C^{T}\bar{C}e^{\bar{A}\tau_{2}} = 0.$$

**Remark 7.** The selection of the order r of ROM cannot be made on the fly as no computable *apriori* error bound expression is available. Thus the value of r can be increased to obtain a more accurate ROM in case the error  $||\Sigma_e||_{\mathcal{H}_{2,\tau}}$  or  $||\Sigma_e||_{\mathcal{H}_{2,\omega}}$  is

greater than the desired tolerance.

Remark 8. The stability of the ROM can not be guaranteed theoretically by all the algorithms under consideration. But since the stability of the ROM depends on the matrices A and  $N_k$ , Algorithms 2 and 3 can ensure that the final ROM is stable in an ad-hoc sense. This can be done by rejecting any choice of  $\bar{A}$  and  $\bar{N}_k$  in step 1 if  $\bar{A}$ has eigenvalues in the right half of the s-plane or  $\bar{N}_k$  is unbounded. See (Breiten and Benner, 2012) for a precise definition of a stable bilinear system.

## 3.3. Computational Aspects

The TLBT, the TLHMORA, and the TLPOHMORA require the computation of  $e^{A\tau}B$ ,  $e^{A^T\tau}C^T$ , and  $e^{A\tau}N_k$ , which is expensive in large-scale setting. These products of matrix exponentials need to be approximated in case  $\Sigma$  is large-scale. Similarly, the FLBT, the FLHMORA, and the FLPOHMORA require the computation of  $F_{\omega}[A]B$ ,  $F_{\omega}[A]^TC^T$ , and  $F_{\omega}[A]N_k$ , which is expensive in large-scale setting. As shown in (Kürschner, 2018) and (Benner et al., 2016),  $e^{A\tau}B$ ,  $e^{A^T\tau}C^T$ ,  $F_{\omega}[A]B$ , and  $F_{\omega}[A]^TC^T$  can be approximated by using projection (when  $\Sigma$  is a linear system) as

$$e^{A\tau}B \approx Ve^{\tilde{A}\tau}\tilde{B}, \qquad e^{A^T\tau}C^T \approx We^{\tilde{A}^T\tau}\tilde{C}^T,$$
 (34)

$$e^{A\tau}B \approx Ve^{\tilde{A}\tau}\tilde{B},$$
  $e^{A^T\tau}C^T \approx We^{\tilde{A}^T\tau}\tilde{C}^T,$  (34)  
 $F_{\omega}[A]B \approx VF_{\omega}[\tilde{A}]\tilde{B},$   $F_{\omega}[A]^TC^T \approx WF_{\omega}[\tilde{A}]^T\tilde{C}^T.$  (35)

Similarly,  $e^{A\tau}N_k$  and  $F_{\omega}[A]N_k$  can be approximated in bilinear setting by using

$$e^{A\tau}N_k \approx V e^{\tilde{A}\tau} \tilde{N}_k W^T$$
, and  $F_{\omega}[A]N_k \approx V F_{\omega}[\tilde{A}]\tilde{N}_k W^T$ . (36)

The reduction subspaces V and W for this purpose can be generated by using HOMORA as it accurately captures the dynamics of  $\Sigma$ . The iterative algorithm can be stopped when the relative change in  $e^{\tilde{A}\tau}\tilde{B}$ ,  $e^{\tilde{A}^T\tau}\tilde{C}^T$ ,  $e^{\tilde{A}\tau}\tilde{N}_k$ ,  $F_{\omega}[\tilde{A}]\tilde{B}$ ,  $F_{\omega}[\tilde{A}]^T\tilde{C}^T$ , and  $F_{\omega}[\tilde{A}]\tilde{N}_k$  stagnate as we are not interested in constructing an  $\mathcal{H}_2$ -optimal ROM. This approach is summarized in Algorithm 4.

#### **Algorithm 4** Approximation of exponential and logarithmic products

Input: Original system :  $(A, N_k, B, C)$  and initial guess of  $(\tilde{A}, \tilde{N}_k, \tilde{B}, \tilde{C})$ Output: Approximation of  $e^{A\tau}B$ ,  $e^{A^T\tau}C^T$ ,  $e^{A\tau}N_k$ ,  $F_{\omega}[A]B$ ,  $F_{\omega}[A]^TC^T$ , and  $F_{\omega}[A]N_k$ .

- 1: while(not converged) do
- 2: Compute  $AV + V\tilde{A}^T + \sum_{k=1}^{m} N_k V \tilde{N}_k^T + B\tilde{B}^T = 0$ . 3: Compute  $A^TW + W\tilde{A} + \sum_{k=1}^{m} N_k^T W \tilde{N}_k C^T \tilde{C} = 0$ . 4:  $V = orth(V), \ \tilde{W} = orth(W), \ \tilde{W} = W(V^T W)^{-1}$ .

- 5:  $\tilde{A} = W^T A V$ ,  $\tilde{N}_k = W^T N_k V$ ,  $\tilde{B} = W^T B$ ,  $\tilde{C} = C V$ . 6:  $e^{A\tau} B \approx V e^{\tilde{A}\tau} \tilde{B}$ ,  $e^{A^T\tau} C^T \approx W e^{\tilde{A}^T\tau} \tilde{C}^T$ ,  $e^{A\tau} N_k \approx V e^{\tilde{A}\tau} \tilde{N}_k W^T$ . 7:  $F_{\omega}[A] B \approx V F_{\omega}[\tilde{A}] \tilde{B}$ ,  $F_{\omega}[A]^T C^T \approx W F_{\omega}[\tilde{A}]^T \tilde{C}^T$ ,  $F_{\omega}[A] N_k \approx V F_{\omega}[\tilde{A}] \tilde{N}_k W^T$ .
- 8: end while

**Remark 9.** The solution generalized Sylvester equations for computing  $V_{\tau}$  and  $W_{\tau}$  is a computational challenge for large-scale A. Note that by using vectorization operator

 $vec(\cdot)$  and Kronecker product,  $V_{\tau}$  and  $W_{\tau}$  can be computed by solving the following linear system of equations

$$\left(I \otimes A + \bar{A} \otimes I + \sum_{k=1}^{m} e^{\bar{A}\tau_{1}} \bar{N}_{k} \otimes e^{A\tau_{1}} N_{k} - \sum_{k=1}^{m} e^{\bar{A}\tau_{2}} \bar{N}_{k} \otimes e^{A\tau_{2}} N_{k}\right) vec(V_{\tau}) 
= -vec(e^{A\tau_{1}} B \bar{B}^{T} e^{\bar{A}^{T}\tau_{1}} - e^{A\tau_{2}} B \bar{B}^{T} e^{\bar{A}^{T}\tau_{2}}), 
\left(I \otimes A^{T} + \bar{A}^{T} \otimes I + \sum_{k=1}^{m} e^{\bar{A}^{T}\tau_{1}} \bar{N}_{k}^{T} \otimes e^{A^{T}\tau_{1}} N_{k}^{T} - \sum_{k=1}^{m} e^{\bar{A}^{T}\tau_{2}} \bar{N}_{k}^{T} \otimes e^{A^{T}\tau_{2}} N_{k}^{T}\right) vec(W_{\tau}) 
= vec(e^{A^{T}\tau_{1}} C^{T} \bar{C} e^{\bar{A}\tau_{1}} - e^{A^{T}\tau_{2}} C^{T} \bar{C} e^{\bar{A}\tau_{2}}).$$

The approximate solutions of the above linear systems of equations can be obtained within admissible time with the iterative Krylov subspace based solvers proposed in (Bouhamidi and Jbilou, 2008), and by using the algorithms in (Benner et al., 2011) for preconditioning.

**Remark 10.**  $V_{\tau}$  and  $W_{\tau}$  can also be computed iteratively (Breiten and Benner, 2012; Shaker and Tahavori, 2014) by using

$$\begin{split} AV_{1,\tau} + V_{1,\tau}\bar{A}^T + e^{A\tau_1}B\bar{B}^Te^{\bar{A}^T\tau_1} - e^{A\tau_2}B\bar{B}^Te^{\bar{A}^T\tau_2} &= 0, \\ AV_{i,\tau} + V_{i,\tau}\bar{A}^T + \sum_{k=1}^m (e^{A\tau_1}N_kV_{i,\tau}\bar{N}_k^Te^{\bar{A}^T\tau_1} - e^{A\tau_2}N_kV_{i,\tau}\bar{N}_k^Te^{\bar{A}^T\tau_2}) \\ &\quad + e^{A\tau_1}B\bar{B}^Te^{\bar{A}^T\tau_1} - e^{A\tau_2}B\bar{B}^Te^{\bar{A}^T\tau_2}) \\ A^TW_{1,\tau} + W_{1,\tau}\bar{A} - e^{A^T\tau_1}C^T\bar{C}e^{\bar{A}\tau_1} + e^{A^T\tau_2}C^T\bar{C}e^{\bar{A}\tau_2} &= 0, \\ A^TW_{i,\tau} + W_{i,\tau}\bar{A} - \sum_{k=1}^m (e^{A^T\tau_1}N_k^TW_{i,\tau}\bar{N}_ke^{\bar{A}\tau_1} - e^{A^T\tau_2}N_k^TW_{i,\tau}\bar{N}_ke^{\bar{A}\tau_2}) \\ &\quad - e^{A^T\tau_1}C^T\bar{C}e^{\bar{A}\tau_1} + e^{A^T\tau_2}C^T\bar{C}e^{\bar{A}\tau_2} &= 0. \end{split}$$

where  $V_{\tau} = \lim_{i \to \infty} V_{i,\tau}$  and  $W_{\tau} = \lim_{i \to \infty} W_{i,\tau}$ . The computational cost in this approach can be controlled by truncating the iterations at a small value of i as done in (Benner et al., 2017).

**Remark 11.** It should be stressed here that the computation of  $P_{\tau}$  and  $Q_{\tau}$  in the TLBT (Shaker and Tahavori, 2014) is more expensive than  $V_{\tau}$  and  $W_{\tau}$  because the equations (3) and (4) do not involve small-scale matrix  $\bar{A}$ . Thus the computational superiority of the TLHMORA and the TLPHMORA over TLBT is obvious, provided they converge quickly.

#### 4. Numerical Examples

In this section, we test our algorithms on three numerical examples. These are standard examples considered in the literature to test MOR algorithms for bilinear control systems (Ahmad et al., 2017; Benner and Damm, 2011; Breiten and Benner, 2012; Shaker and Tahavori, 2013; Xu and Jiang, 2017). We use the ROMs generated by the BT, the FLBT, and the TLBT to initialize the HOMORA, the FLHMORA, and

the TLHMORA, respectively. We obtain the solutions of generalized Sylvester and Lyapunov equations using the iterative method described in the last section (and also in (Breiten and Benner, 2012; Shaker and Tahavori, 2013, 2014)). We truncate the solution after 3 iterations because we do not see any significant change or improvement in the results by going over 3 iterations. We solve the Lyapunov equations exactly by using MATLAB's lyap command for all the algorithms. Similarly, we compute the matrix exponentials and matrix logarithms exactly for all the examples by using MATLAB's expm and logm commands, respectively. The tolerance for convergence in the HOMORA, the FLHMORA, the TLHMORA, the FLPHMORA, and the TLPHMORA is set to  $1 \times 10^{-5}$ . All the experiments are performed using MATLAB 2016 on a laptop with 2GHz i7 Intel processor and 16GB random access memory (RAM).

Illustrative Example: Consider a  $7^{th}$  order illustrative example from (Shaker and Tahavori, 2013), which has the following state-space matrices

$$A = \begin{bmatrix} -0.81 & 0.47 & -0.43 & 1.6 & 0.26 & -0.4 & 0.92 \\ -0.61 & -1.9 & 0.8 & -1.6 & 2 & 0.98 & -0.9 \\ 0.5 & -1.2 & -2.1 & -1.6 & -1.1 & 0.14 & -0.87 \\ -1.3 & 2.1 & 0.47 & -1.2 & 3.7 & -1.2 & -1.3 \\ -0.24 & -0.081 & 1.6 & -3.6 & -1.3 & 1.7 & -2.6 \\ 1.3 & -0.96 & -1.3 & -0.57 & -2.4 & -2.4 & -0.36 \\ -0.16 & 1.5 & -0.99 & 1.5 & 0.61 & -2.2 & -3.3 \end{bmatrix}$$

$$N = \begin{bmatrix} -1 & 0 & 0 & 0 & 0 & 0 & 0 \\ 0 & -1 & 0 & 0 & 0 & 0 & 0 \\ 0 & 0 & -1 & 0 & 0 & 0 & 0 \\ 0 & 0 & 0 & -1 & 0 & 0 & 0 \\ 0 & 0 & 0 & 0 & -1 & 0 & 0 \\ 0 & 0 & 0 & 0 & 0 & -1 & 0 \\ 0 & 0 & 0 & 0 & 0 & 0 & -1 \end{bmatrix}, \quad B = \begin{bmatrix} 0 \\ 0 \\ -0.196 \\ 1.42 \\ 0.292 \\ 0.198 \\ 1.59 \end{bmatrix},$$

$$C = \begin{bmatrix} -0.804 & 0 & 0.835 & -0.244 & 0.216 & -1.17 & -1.15 \end{bmatrix}.$$

Let the input signal be a sinusoid with the frequency and amplitude of 5 rad/sec and 0.01, respectively, i.e., u(t) = 0.01sin(5t). We obtain  $1^{st}$  order ROMs using the BT, the FLBT, the HOMORA, the FLHMORA, and the FLPHMORA. We set the desired frequency interval as [4,6] rad/sec in the FLBT, the FLHMORA, and the FLPHMORA to ensure good accuracy at and in close neighbourhood of 5 rad/sec. The absolute error in the output response is compared in Figure 1 on a logarithmic scale, and it can be seen that the FLPHMORA provides the best approximation. The ROM generated by the FLPHMORA satisfies the optimality conditions (12) and (13) exactly. For the ROM generated by the FLHMORA,  $C\hat{P}_{\omega} - \tilde{C}\tilde{P}_{\omega} = 0.1364$  and  $\hat{Q}_{\omega}^TB + \hat{Q}_{\omega}\tilde{B} = 0.0457$ . Table 1 compares the approximation error  $||\Sigma - \tilde{\Sigma}||_{\mathcal{H}_{2,\omega}}$ , and it can be seen that the FLPHMORA has minimum error as compared to other methods. The frequency-domain responses of the linearized error transfer functions are also plotted in Figure 2, and here also, the FLPHMORA ensures the least error.

Next, we obtain  $3^{rd}$  order ROMs using the BT, the TLBT, the HOMORA, the TLHMORA, and the TLPHMORA. We set the desired time interval as [0, 0.5] sec in the TLBT, the TLHMORA, and the TLPHMORA to ensure good accuracy within [0, 0.5] sec. The absolute error in the output response is compared in Figure 3 on a logarithmic scale, and it can be seen that the time-limited MOR algorithms pro-

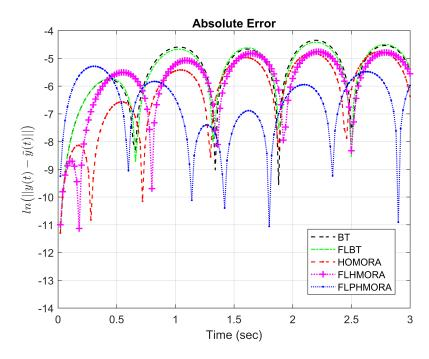


Figure 1.:  $ln(||y(t) - \tilde{y}(t)||)$  for the input u(t) = 0.01sin(5t)

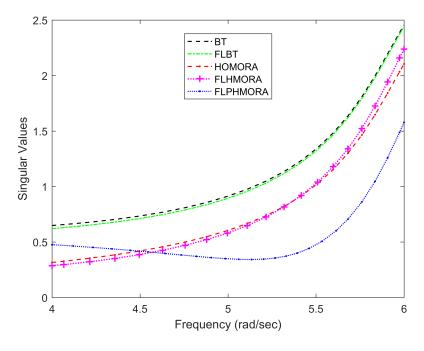


Figure 2.: Singular values of the linearized  $\Sigma_e$  within [4,6] rad/sec

vide the best approximation within the desired time interval. The ROM generated by the TLPHMORA satisfies the optimality conditions (24) and (25) exactly. For the ROM generated by the TLHMORA,  $C\hat{P}_{\tau} - \tilde{C}\tilde{P}_{\tau} = \begin{bmatrix} 0.0008 & 0.0022 & -0.0005 \end{bmatrix}$  and  $\hat{Q}_{\tau}^TB + \tilde{Q}_{\tau}\tilde{B} = \begin{bmatrix} -0.0006 & -0.0014 & 0.0002 \end{bmatrix}^T$ . Table 2 compares the approximation

Table 1.: Error Comparison:  $||\Sigma - \tilde{\Sigma}||_{\mathcal{H}_{2,\omega}}$ 

BT	FLBT	HOMORA	FLHMORA	FLPHMORA		
	Illustrative Example					
1.1995	1.1893	1.0302	1.0318	0.8640		
Power System Example						
0.0196	0.0026	0.0186	0.0026	0.0021		
Heat Transfer Example						
0.0015	$1.5351 \times 10^{-5}$	0.0029	$1.5344 \times 10^{-5}$	$51.5344 \times 10^{-5}$		

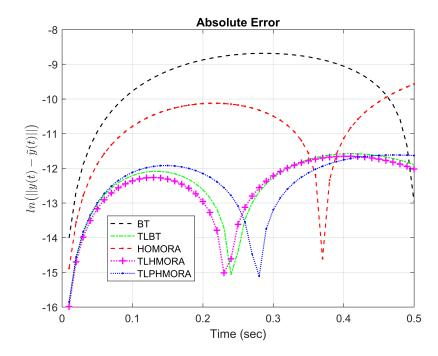


Figure 3.:  $ln(||y(t) - \tilde{y}(t)||)$  for the input u(t) = 0.01sin(5t) within [0, 0.5] sec

error  $||\Sigma - \tilde{\Sigma}||_{\mathcal{H}_{2,\tau}}$ , and it can be noted that the TLHMORA and the TLPHMORA offer the least error.

Power System Example: Consider a  $17^{th}$  order power system model from (Al-Baiyat and Bettayeb, 1993) that has 4 inputs and 3 outputs. This model has been used as a benchmark in the literature; see for instance (Ahmad et al., 2017; Breiten and Benner, 2012). Let the input signal be a sinusoid with a frequency and amplitude of 3 rad/sec and 0.01, respectively, i.e., u(t) = 0.01sin(3t). We obtain  $9^{th}$  order ROMs using the BT, the FLBT, the HOMORA, the FLHMORA, and the FLPHMORA. We set the desired frequency interval as [2,4] rad/sec in the FLBT, the FLHMORA, and the FLPHMORA to ensure good accuracy at and in close neighbourhood of 3 rad/sec. The absolute error in the output response (corresponding to the first output) is compared in Figure 4 on a logarithmic scale, and it can be seen that the frequency-limited MOR algorithms provide the best approximation. The frequency-domain responses of the linearized error transfer functions are plotted in Figure 5. It is evident from Figure 5 that the FLPHMORA ensures the least error. Table 1 compares the approximation error  $||\Sigma - \tilde{\Sigma}||_{\mathcal{H}_{2,\omega}}$ , and it can be seen that the FLPHMORA yields the least error.

Table 2.: Error Comparison:  $||\Sigma - \tilde{\Sigma}||_{\mathcal{H}_{2,\tau}}$ 

$\mathbf{BT}$	TLBT	HOMORA	TLHMORA	TLPHMORA	
Illustrative Example					
0.0850	0.0135	0.0385	0.0125	0.0121	
Power System Example					
0.0349	0.0068	0.0331	0.0065	0.0059	

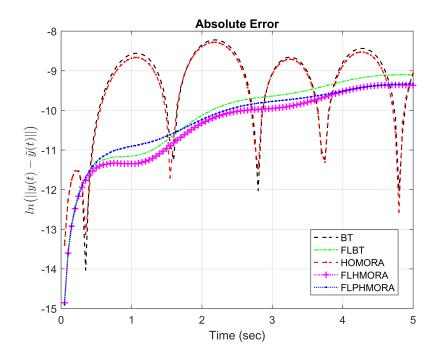


Figure 4.:  $ln(||y(t) - \tilde{y}(t)||)$  for the input u(t) = 0.01sin(3t)

Next, we obtain  $9^{th}$  order ROMs using the TLBT, the TLHMORA, and the TLPHMORA. We set the desired time interval as [0,2] sec in the TLBT, the TLHMORA, and the TLPHMORA to ensure good accuracy within [0,2] sec. The absolute error in the output response (corresponding to the first output) is compared in Figure 6 on a logarithmic scale, and it can be seen that the time-limited MOR algorithms provide the best approximation within the desired time interval. Table 2 compares the approximation error  $||\Sigma - \tilde{\Sigma}||_{\mathcal{H}_{2,\tau}}$ , and it can be noted that the TLHMORA and the TLPHMORA offer the least error.

Heat Transfer Example: Consider the boundary controlled heat transfer model, which is considered as a benchmark problem in the literature (Ahmad et al., 2017; Benner and Damm, 2011; Breiten and Benner, 2012; Xu and Jiang, 2017). The spatial discretization of the model used in (Ahmad et al., 2017) using 2500 grid points yields a  $2500^{th}$  order single-input single-output bilinear system. Let the input signal be a sinusoid with a frequency and amplitude of 1 rad/sec and 0.01, respectively, i.e., u(t) = 0.01sin(1t). We obtain  $1^{st}$  order ROMs using the BT, the FLBT, the HOMORA, the FLHMORA, and the FLPHMORA. We set the desired frequency interval as [0,2] rad/sec in the FLBT, the FLHMORA, and the FLPHMORA to ensure good accuracy at and in close neighbourhood of 1 rad/sec. The absolute error in the

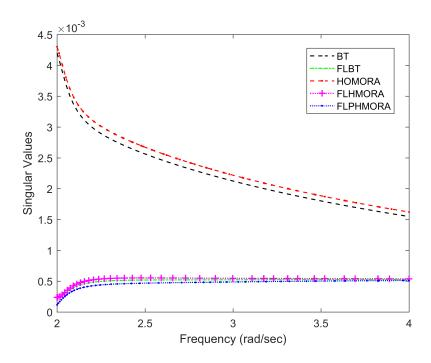


Figure 5.: Singular values of the linearized  $\Sigma_e$  within [2,4] rad/sec

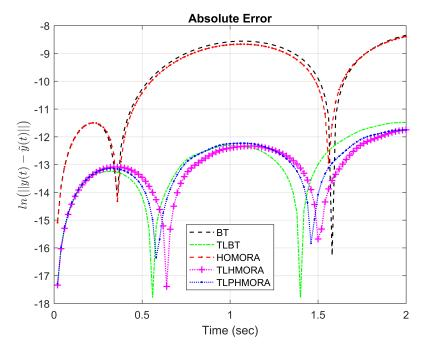


Figure 6.:  $ln(||y(t) - \tilde{y}(t)||)$  for the input u(t) = 0.01sin(3t) within [0, 2] sec

output response is compared in Figure 7, and it can be seen that the frequency-limited MOR algorithms provide the best approximation. The frequency-domain responses of the linearized error transfer functions are plotted in Figure 8. It is evident from Figure 8 that the FLPHMORA ensures good accuracy. Table 1 compares the approximation

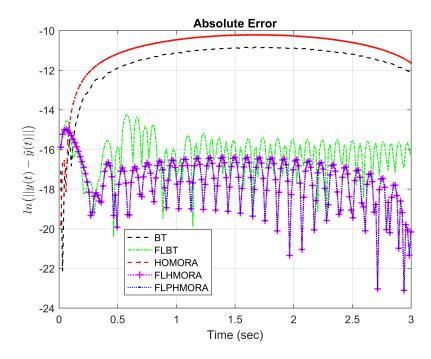


Figure 7.:  $ln(||y(t) - \tilde{y}(t)||)$  for the input u(t) = 0.01sin(1t)

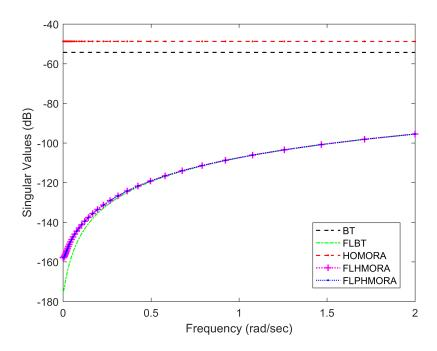


Figure 8.: Singular values of the linearized  $\Sigma_e$  within [0,2] rad/sec

error  $||\Sigma - \tilde{\Sigma}||_{\mathcal{H}_{2,\omega}}$ , and it can be seen that the FLPHMORA yields the least error. Table 3 compares the simulation time, and it can be seen that the FLPHMORA takes the least time for execution.

Next, we set the grid points to 529, which results in  $529^{th}$  order single-input single-

Table 3.: Simulation Time (sec)

$\mathbf{BT}$	FLBT	HOMORA	FLHMORA	FLPHMORA
543.95	706.04	292.59	278.37	91.84

Table 4.: Heat Transfer Example: Error Comparison:  $\frac{||\Sigma - \tilde{\Sigma}||_{\mathcal{H}_{2,\tau}}}{||\Sigma||_{\mathcal{H}_{2,\tau}}}$ 

I	3T	TLBT	HOMORA	TLHMORA	TLPHMORA
0.9	9965	$1.6369 \times 10^{-7}$	0.9999	$1.6369 \times 10^{-7}$	$1.6369 \times 10^{-7}$

output bilinear system. We obtain  $1^{st}$  order ROMs using the TLBT, the TLHMORA, and the TLPHMORA. We set the desired time interval as [0.5, 1.5] sec in the TLBT, the TLHMORA, and the TLPHMORA to ensure good accuracy within [0.5, 1.5] sec. The absolute error in the output response is compared in Figure 9 on a logarithmic scale, and it can be seen that the time-limited MOR algorithms provide the best approximation within the desired time interval. The value of  $||\Sigma||_{\mathcal{H}_{2,\tau}}$  in this example

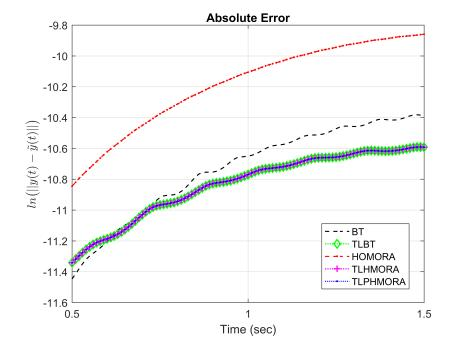


Figure 9.:  $ln(||y(t) - \tilde{y}(t)||)$  for the input u(t) = 0.01sin(1t) with [0.5, 1.5] sec

is quite small. Therefore, we compare the relative errors in this example for clarity. Table 4 compares the relative error  $\frac{||\Sigma - \tilde{\Sigma}||_{\mathcal{H}_{2,\tau}}}{||\Sigma||_{\mathcal{H}_{2,\tau}}}$ , and it can be noted that the TLHMORA and the TLPHMORA offer the least error. Table 5 compares the simulation time, and it can be seen that the TLPHMORA takes the least time for execution.

Table 5.: Simulation Time (sec)

$\mathbf{BT}$	TLBT	HOMORA	TLHMORA	TLPHMORA
3.42	3.96	2.31	0.45	0.42

#### 5. Conclusion

We formulate the time-limited  $\mathcal{H}_2$ -optimal MOR problem and derive first-order optimality conditions for the local optimum of the problem. We proposed a heuristic algorithm which attempts to generate a local optimum for the problem. We also proposed two new algorithms that generate a ROM, which satisfies a subset of the optimality conditions of the local optimum for the time-limited and frequency-limited  $\mathcal{H}_2$ -optimal MOR problems. Our algorithms are computational efficient and accurate as compared to the existing algorithms. The numerical simulation confirms the theoretical results proposed in the paper.

#### **Funding**

This work is supported by the National Natural Science Foundation of China under Grant (No. 61873336, 61873335), and supported in part by 111 Project (No. D18003). M. I. Ahmad is supported by the Higher Education Commission of Pakistan under the National Research Program for Universities Project ID 10176.

#### Disclosure Statement

The authors declare no conflict of interest.

#### References

- Ahmad, M. I., Baur, U., and Benner, P. (2017). Implicit volterra series interpolation for model reduction of bilinear systems. *Journal of Computational and Applied Mathematics*, 316:15–28.
- Al-Baiyat, S. A. and Bettayeb, M. (1993). A new model reduction scheme for k-power bilinear systems. In *Proceedings of 32nd IEEE Conference on Decision and Control*, pages 22–27. IEEE.
- Benner, P. and Damm, T. (2011). Lyapunov equations, energy functionals, and model order reduction of bilinear and stochastic systems. *SIAM journal on control and optimization*, 49(2):686–711.
- Benner, P., Goyal, P., and Redmann, M. (2017). Truncated gramians for bilinear systems and their advantages in model order reduction. In *Model Reduction of Parametrized Systems*, pages 285–300. Springer.
- Benner, P., Köhler, M., and Saak, J. (2011). Sparse-dense sylvester equations in  $\mathcal{H}_2$ -model order reduction. mpi magdeburg preprints mpimd/11-11, 2011.
- Benner, P., Kürschner, P., and Saak, J. (2016). Frequency-limited balanced truncation with low-rank approximations. SIAM Journal on Scientific Computing, 38(1):A471–A499.
- Bouhamidi, A. and Jbilou, K. (2008). A note on the numerical approximate solutions for generalized sylvester matrix equations with applications. *Applied Mathematics and Computation*, 206(2):687–694.

- Breiten, T. and Benner, P. (2012). Interpolation-based  $\mathcal{H}_2$ -model reduction of bilinear control system. SIAM J. Matrix Anal. Appl, 33(3):859–885.
- Cruz Varona, M., Olcay, E., and Lohmann, B. (2016). Interpolation-based  $\mathcal{H}_2$ -pseudo-optimal model reduction of bilinear systems. In *GMA Fachauschuss 1.30" Modellbildung, Identifikation und Simulation in der Automatisierungstechnik"*, Anif, Austria.
- Flagg, G. and Gugercin, S. (2015). Multipoint volterra series interpolation and  $\mathcal{H}_2$  optimal model reduction of bilinear systems. SIAM Journal on Matrix Analysis and Applications, 36(2):549-579.
- Gawronski, W. and Juang, J.-N. (1990). Model reduction in limited time and frequency intervals. *International Journal of Systems Science*, 21(2):349–376.
- Goyal, P. and Redmann, M. (2019). Time-limited  $\mathcal{H}_2$ -optimal model order reduction. Applied Mathematics and Computation, 355:184–197.
- Gugercin, S. (2008). An iterative SVD-Krylov based method for model reduction of large-scale dynamical systems. *Linear Algebra and its Applications*, 428(8-9):1964–1986.
- Gugercin, S., Antoulas, A. C., and Beattie, C. (2008).  $\mathcal{H}_2$  model reduction for large-scale linear dynamical systems. SIAM journal on matrix analysis and applications, 30(2):609–638.
- Hartmann, C., Schafer-Bung, B., and Thons-Zueva, A. (2013). Balanced averaging of bilinear systems with applications to stochastic control. SIAM Journal on Control and Optimization, 51(3):2356–2378.
- Higham, N. J. (2008). Functions of matrices: theory and computation. SIAM.
- Hsu, C. S., Desai, U. B., and Crawley, C. A. (1983). Realization algorithms and approximation methods of bilinear systems. In *The 22nd IEEE Conference on Decision and Control*, pages 783–788. IEEE.
- Isidori, A. and Ruberti, A. (1973). Realization theory of bilinear systems. In *Geometric methods in system theory*, pages 83–130. Springer.
- Jazlan, A., Sreeram, V., and Togneri, R. (2015). Cross gramian based time interval model reduction. In 2015 5th Australian Control Conference (AUCC), pages 274–276. IEEE.
- Kürschner, P. (2018). Balanced truncation model order reduction in limited time intervals for large systems. Advances in Computational Mathematics, 44(6):1821–1844.
- Mohler, R. (1973). Bilinear control processes, with appliances to engineering, ecology, and medicine.
- Moore, B. (1981). Principal component analysis in linear systems: Controllability, observability, and model reduction. *IEEE transactions on automatic control*, 26(1):17–32.
- Panzer, H. K. (2014). Model order reduction by Krylov subspace methods with global error bounds and automatic choice of parameters. PhD thesis, Technische Universität München.
- Petersson, D. and Löfberg, J. (2014). Model reduction using a frequency-limited  $\mathcal{H}_2$ -cost. Systems & Control Letters, 67:32–39.
- Rommes, J. and Martins, N. (2006). Efficient computation of multivariable transfer function dominant poles using subspace acceleration. *IEEE transactions on power systems*, 21(4):1471–1483.
- Rugh, W. J. (1981). Nonlinear system theory. Johns Hopkins University Press Baltimore, MD. Schilders, W. H., Van der Vorst, H. A., and Rommes, J. (2008). Model order reduction: theory, research aspects and applications, volume 13. Springer.
- Shaker, H. R. and Tahavori, M. (2013). Frequency-interval model reduction of bilinear systems. *IEEE Transactions on Automatic Control*, 59(7):1948–1953.
- Shaker, H. R. and Tahavori, M. (2014). Time-interval model reduction of bilinear systems. *International Journal of Control*, 87(8):1487–1495.
- Sinani, K. and Gugercin, S. (2019).  $\mathcal{H}_2(tf)$  optimality conditions for a finite-time horizon. Automatica, 110:108604.
- Van Dooren, P., Gallivan, K. A., and Absil, P.-A. (2008).  $\mathcal{H}_2$ -optimal model reduction of MIMO systems. *Applied Mathematics Letters*, 21(12):1267–1273.
- Vuillemin, P. (2014). Frequency-limited model approximation of large-scale dynamical models. PhD thesis, University of Toulouse.
- Vuillemin, P., Poussot-Vassal, C., and Alazard, D. (2013).  $\mathcal{H}_2$  optimal and frequency limited

- approximation methods for large-scale lti dynamical systems. IFAC Proceedings Volumes, 46(2):719-724.
- Wilson, D. (1970). Optimum solution of model-reduction problem. In Proceedings of the Institution of Electrical Engineers, volume 117, pages 1161–1165. IET.
- Wolf, T. (2014).  $\mathcal{H}_2$  pseudo-optimal model order reduction. PhD thesis, Technische Universität München.
- Wolf, T., Panzer, H. K., and Lohmann, B. (2013).  $\mathcal{H}_2$  pseudo-optimality in model order reduction by krylov subspace methods. In 2013 European Control Conference (ECC), pages 3427–3432. IEEE.
- Xu, K.-L. and Jiang, Y.-L. (2017). An approach to  $\mathcal{H}_{2,\omega}$  model reduction on finite interval for bilinear systems. *Journal of the Franklin Institute*, 354(16):7429–7443.
- Xu, Y. and Zeng, T. (2011). Optimal  $\mathcal{H}_2$  model reduction for large scale mimo systems via tangential interpolation. *International Journal of Numerical Analysis & Modeling*, 8(1).
- Zhang, L. and Lam, J. (2002). On  $\mathcal{H}_2$  model reduction of bilinear systems. Automatica, 38(2):205-216.
- Zhang, L., Lam, J., Huang, B., and Yang, G.-H. (2003). On gramians and balanced truncation of discrete-time bilinear systems. *International Journal of Control*, 76(4):414–427.
- Zulfiqar, U., Sreeram, V., and Du, X. (2020a). Frequency-limited pseudo-optimal rational krylov algorithm for power system reduction. *International Journal of Electrical Power & Energy Systems*, 118:105798.
- Zulfiqar, U., Sreeram, V., and Du, X. (2020b). Time-limited pseudo-optimal  $\mathcal{H}_2$ -model order reduction. *IET Control Theory & Applications*, 14(14):1995–2007.