Control of Networked Systems by Clustering: The Degree of Freedom Concept *

Andrea Martinelli * John Lygeros *

* Automatic Control Laboratory (IfA), ETH Zurich Physikstrasse 3, 8092 Zurich, Switzerland {andremar,lygeros}@control.ee.ethz.ch

Abstract: We address the problem of local flux redistribution in networked systems. The aim is to detect a suitable cluster which is able to locally adsorb a disturbance by means of an appropriate redistribution of control load among its nodes, such that no external node is affected. Traditional clustering measures are not suitable for our purpose, since they do not explicitly take into account the structural conditions for disturbance containment. We propose a new measure based on the concept of *degree of freedom* for a cluster, and we introduce a heuristic procedure to quickly select a set of nodes according to this measure. Finally, we show an application of the method in the context of DC microgrids voltage control.

Keywords: Networked systems, Graph clustering, Distributed optimization of large scale systems, Disturbance propagation, DC microgrids, Intelligent control of power systems.

1. INTRODUCTION

In many networked systems, the uncontrolled propagation of local disturbances may lead to catastrophic effects on the dynamics of the whole network (Sandell et al. (1978); Hespanha et al. (2007)). Propagation of disturbances can deteriorate performance or even invalidate the stability achieved by the local loops. For these reasons, it is often necessary to design a higher-layer architecture that guarantees stability and performance satisfaction on a global scale. Our idea is to develop such an architecture that would commission the disturbance absorption only to a suitable subset of nodes to locally limit the propagation. Since this requirement relates to the connections among nodes encoded in the graph of the network, one would expect graph clustering methods to form the basis for determining which collection of nodes to assign the task of locally containing the disturbances to. Standard graph clustering techniques are based, amongst others, on intra/inter cluster link density (e.g. modularity), escape probability of a random walker (e.g. persistence probability), or eigenvector analysis of the Laplacian matrix (spectral analysis), as reported in Schaeffer (2007) and Fortunato (2010). Other approaches to disturbance suppression in dynamical networks involve the concepts of time-scale separation (Chow and Kokotovic (1985)), controllability Gramian (Ishizaki et al. (2015)) and optimal resource allocation (Preciado et al. (2014)), to cite a few. None of these graph properties and methods, however, capture the conditions that we want to impose for disturbance containment.

In analogy with other disciplines such as classical mechanics and statistics we introduce a new quantity, the $degree\ of\ freedom\ (dof)$, that measures the structural availability of the cluster to locally contain a disturbance. This measure

is also linked with the ability to redistribute internally the control load without affecting external nodes. The evaluation of the *dof* only requires to compute the rank of a certain submatrix of the Laplacian. The idea is to both develop global clustering algorithms, that search for the optimal graph partition according to our measure, and local greedy algorithms, that detect the best local cluster to contain the propagation.

Voltage/current control in microgrids will be the application domain to test the functionality of our methods. To the best of the authors' knowledge, most of the literature in this area focuses on nominal stability and scalability properties of the control architectures (Dragičević et al. (2016); Meng et al. (2017); Tucci et al. (2018a)), often without explicitly considering network disturbances and control saturations. Existing secondary solutions aim at reaching current sharing through consensus-based techniques (Cucuzzella et al. (2018); Tucci et al. (2018b)), but (i) every node in the network is involved in the references adjustment and (ii) saturations and disturbances are not taken into account. The introduction of higher-level schemes to locally contain disturbances in such models can be regarded as a safe practice to guarantee voltage/current stability during microgrids operation.

The contributions of this paper can be summarized as follows. First of all, we define a new measure to evaluate the quality of a cluster, which is based on the original concept of degree of freedom. To strengthen the definition of dof, we prove that, under clustering assumptions, any leading principal matrix of a Laplacian is nonsingular. Then, we introduce a greedy algorithm to detect a cluster according to our measure. Finally, we show the benefit of this framework in the area of microgrids voltage control.

^{*} This project has received funding from the European Research Council (ERC) under the European Unions Horizon 2020 research and innovation programme grant agreement OCAL, No. 787845.

2. BASICS

In this Section we introduce concepts from graph theory and matrix theory that will be used for subsequent proofs, and will help to understand the notation throughout the remainder of the paper. The interested reader may refer to the textbooks by Godsil and Royle (2001) and Horn and Johnson (2013) and the references therein for an indepth discussion of the following concepts on graph and matrix theory. In general, for the sake of consistency, we denote graphs, sets, matrices and vector spaces with bold (\mathbf{G}) , calligraphic (\mathcal{P}) , Roman (L) and blackboard bold (\mathbb{R}) letters, respectively.

2.1 Graph Theory

A simple undirected graph is a pair $\mathbf{G} = (\mathcal{V}, \mathcal{E})$, where $\mathcal{V} = \{1, \dots, n\}$ is the node set and $\mathcal{E} \subseteq \mathcal{V} \times \mathcal{V}$ is the edge set. For each node $i \in \mathcal{V}$, \mathcal{N}_i denotes the set of its neighbors. The degree of a node i is the number of its neighbors, and it is denoted $deg(i) = |\mathcal{N}_i|$. Graph topology can be expressed by means of the adjacency matrix $A = [a_{ij}] \in \mathbb{R}^{n \times n}$, where $a_{ij} = 1$ if $(i, j) \in \mathcal{E}$, and $a_{ij} = 0$ otherwise. A convenient alternative representation is given by the Laplacian matrix $L = D - A \in \mathbb{R}^{n \times n}$, where $D = [d_{ij}]$ is the diagonal matrix with $d_{ij} = \deg(i)$ if j = i, and $d_{ij} = 0$ otherwise. An undirected graph is connected if there is a path between every pair of nodes. An induced subgraph is formed from a subset of the nodes of the graph, and all the edges connecting pairs of nodes in that subset.

2.2 Matrix Theory

Let $\mathcal M$ be the set of all real matrices, and $\mathcal M_n$ the set of all real n-by-n matrices.

Definition 1. (Leading principal matrix). The leading principal matrix of order $p \leq n$ of a matrix $A \in \mathcal{M}_n$ is the square upper-left submatrix of A obtained by removing the last n-p rows and columns from A.

Definition 2. (Permutation matrix). A matrix $P \in \mathcal{M}_n$ is a permutation matrix if exactly one entry in each row and column is equal to 1 and all other entries are 0.

Definition 3. (Irreducibility). A matrix $A \in \mathcal{M}_n$ is reducible if there exists a permutation matrix P such that P'AP is a block upper-triangular matrix. If it is not the case, matrix A is *irreducible*.

It can be shown that if A is the adjacency (or Laplacian) matrix of a graph \mathbf{G} , then A is irreducible if and only if **G** is connected (Theorem 6.2.24 in Horn and Johnson (2013)).

Definition 4. (Diagonal dominance). A matrix $A = [a_{ij}]$

$$\mathcal{A}_{n}$$
 is diagonally dominant if
$$|a_{ii}| \geq \sum_{j \neq i} |a_{ij}| \quad \text{for all} \quad i = 1, \dots, n.$$

Taussky (1949) strengthened the Levy-Desplanques theorem on nonsingularity of strictly diagonally dominant matrices to the irreducible case:

Theorem 1. (Taussky). Let $A = [a_{ij}] \in \mathcal{M}_n$ be an (i) irreducible and (ii) diagonally dominant matrix. If (iii) $\exists i \in \{1,\ldots,n\}$ such that $|a_{ii}| > \sum_{j \neq i} |a_{ij}|$, then A is nonsingular. If, in addition, every diagonal entry of A is positive, then every eigenvalue of A has positive real part.

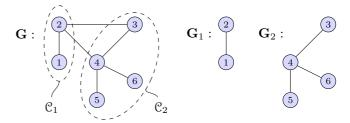


Fig. 1. A partition $\mathcal{P} = \{\mathcal{C}_1, \mathcal{C}_2\}$ is displayed on the undirected graph G. According to Assumption 2, the induced subgraphs G_1 and G_2 are connected.

3. GRAPH CLUSTERING BASED ON A DEGREE OF FREEDOM MEASURE

In this Section, we propose a measure to evaluate the quality of a cluster, or a partition, which is based on the concept of degree of freedom (dof). The aim is to partition an undirected graph $G = (\mathcal{V}, \mathcal{E})$ with n nodes into m non-overlapping clusters. Let the partition be denoted by $\mathcal{P} = \{\mathcal{C}_1, \mathcal{C}_2, \dots, \mathcal{C}_m\}$. Each cluster \mathcal{C}_i contains a certain subset of nodes such that

$$\bigcup_{i=0}^m \mathbb{C}_i = \mathcal{V}, \quad \text{and} \quad \mathbb{C}_j \cap \mathbb{C}_k = \emptyset \quad \forall j \neq k.$$

We introduce two assumptions on the graph G and the partition \mathcal{P} .

Assumption 1. The graph G is connected.

Assumption 2. The induced subgraph identified by the nodes in each cluster $\mathcal{C}_i \in \mathcal{P}$, denoted by \mathbf{G}_i , is connected. Moreover, to avoid trivial clusters, we assume that $m \geq 2$ and $C_i \neq \emptyset \ \forall i = 1, \ldots, m$.

If we represent the topology of **G** with the corresponding Laplacian matrix L, the choice of a partition $\mathcal P$ induces a block partition of L:

$$L = \begin{pmatrix} C_1 & Y_{12} & \cdots & Y_{1m} \\ \hline Y'_{12} & C_2 & & & \\ \vdots & & \ddots & & \\ \hline Y'_{1m} & & & C_m \end{pmatrix} . \tag{1}$$

We will call the matrix C_i the diagonal block associated with the cluster C_i , and matrix $Y_i = \{Y_{i1} | \cdots | Y_{im}\}$ the bridge matrix of C_i . As will soon become apparent, matrix C_i carries information on how nodes in \mathcal{C}_i are internally connected, and matrix Y_i shows how C_i is linked to the rest of the graph.

Theorem 2. Let **G** be a graph and \mathcal{P} a partition satisfying Assumptions 1 and 2, respectively, and let $L \in \mathcal{M}_n$ be the Laplacian matrix of G. Then, any diagonal block of L associated with a cluster in \mathcal{P} is nonsingular and, in particular, has all eigenvalues with positive real part.

Proof. Let C_i be a diagonal block of L corresponding to the cluster \mathcal{C}_i in \mathcal{P} . The diagonal entries of C_i are the degree of the nodes in the original graph G, whereas offdiagonal entries correspond to the edges whose endpoints belong to nodes in C_i . The edges connecting nodes in C_i to nodes in the rest of the graph are captured by the bridge matrix $Y_i = \{Y_{i1} | \cdots | Y_{im}\}$, according to the block partition in (1). As stated by Assumption 2, we can define

a new graph, G_i , as the connected induced subgraph of G identified by the nodes in C_i . Then, we can decompose matrix C_i as follows:

$$C_i = L_i + D_i, (2)$$

where L_i is the Laplacian matrix that describes \mathbf{G}_i , and D_i is the positive diagonal matrix whose entries are the degree deficiency of nodes in \mathbf{G}_i with respect to the same nodes in \mathbf{G} . We know that L_i , since it is the description of the connected graph \mathbf{G}_i , is *irreducible*. This means that there exists no permutation matrix $P \in \mathcal{M}_p$ such that $P'L_iP$ is a block upper-triangular matrix. As pointed out in chapter 0.9.5 of Horn and Johnson (2013), if D_i is diagonal and P is a permutation matrix, then $P'D_iP$ is diagonal as well. Therefore, there exists no permutation matrix $\tilde{P} \in \mathcal{M}_p$ such that

$$\tilde{P}'C_i\tilde{P} = \tilde{P}'L_i\tilde{P} + \tilde{P}'D_i\tilde{P}$$

is in block upper-triangular form. We conclude that matrix C_i is irreducible. Moreover, C_i is diagonally dominant and there is at least one row where the magnitude of the diagonal element is strictly greater then the sum of the magnitudes of all other elements in that row. This is because the cluster identified by \mathcal{C}_i is connected to at least one external node by Assumption 1.

As the conditions (i)-(ii)-(iii) of Theorem 1 (Taussky's Theorem) are satisfied, we can conclude that matrix C_i is nonsingular. Furthermore, since all diagonal elements of C_i are positive, then all eigenvalues of C_i have positive real part.

Corollary 1. A leading principal matrix of L has all eigenvalues with positive real part if the induced subgraph identified by the nodes in the associated cluster is connected.

Proof. Consider the leading principal matrix of L of order p < n to be the first diagonal block C_1 , according to the partition (1). Then, the results of Theorem 2 hold. \blacksquare Definition 5. (Rank difference function). Let us consider the function $\delta: \mathcal{M} \times \mathcal{M} \to \mathbb{N}$ that, given two matrices $M_1, M_2 \in \mathcal{M}$, returns the corresponding rank difference

$$\delta(M_1, M_2) = \operatorname{rank}(M_1) - \operatorname{rank}(M_2). \tag{3}$$

We call δ the rank difference function.

Definition 6. (Degree of freedom of a cluster). Consider a graph \mathbf{G} and a cluster \mathcal{C}_i satisfying Assumptions 1 and 2, respectively. We say that the cluster \mathcal{C}_i has $d \in \mathbb{N}$ degrees of freedom if $\delta(C_i, Y_i) = d$. That is, when the rank difference between the diagonal block C_i and the corresponding bridge matrix Y_i is equal to d. Moreover, we refer to the quantity $|\mathcal{C}_i| - \delta(C_i, Y_i)$ as the dof deficiency of the cluster C_i .

Proposition 1. The function δ , when applied to C_i and Y_i , is restricted to the following interval

$$0 \le \delta(C_i, Y_i) < |\mathcal{C}_i| \quad \forall i = 1, \dots m, \tag{4}$$

that is, the dof of C_i are confined between zero and the cardinality of the cluster itself.

Proof. Firstly, thanks to Theorem 2, we know that matrix C_i is nonsingular, and therefore full rank. On the other hand, since C_i and Y_i share the same number of rows, rank (Y_i) cannot exceed the cardinality of \mathcal{C}_i . Formally,

$$\operatorname{rank}(C_i) = |\mathcal{C}_i| \quad \wedge \quad \operatorname{rank}(Y_i) \le |\mathcal{C}_i|$$

$$\implies \quad 0 \le \delta(C_i, Y_i) < |\mathcal{C}_i|. \tag{5}$$

The strict inequality on the right hand side follows from the fact that, by Assumption 1, **G** is connected. Hence, $\operatorname{rank}(Y_i) > 0$, that concludes the proof.

Remark 1. We can provide an interpretation of dof deficiency for a cluster, by stating that it represents the number of independent connections that exist between \mathcal{C}_i and the rest of the graph. Since it is a rank-based measure, it does not simply count the total number of connections but, instead, only the links that connect \mathcal{C}_i to the rest of the cluster in a "different" way.

Example 1. Consider the graph G, comprising 6 nodes depicted in Fig. 1. The graph is partitioned into two clusters,

$$\mathcal{P} = \{\mathcal{C}_1, \mathcal{C}_2\} = \{\{1, 2\}, \{3, 4, 5, 6\}\}.$$

Now we can represent the topology of ${\bf G}$ by means of the Laplacian matrix, emphasizing the block division induced by ${\mathcal P}$:

$$L = \left(\frac{C_1}{Y_{12}^{'}} \middle| \frac{Y_{12}}{C_2} \right) = \left(\begin{array}{ccccc} 1 & -1 & 0 & 0 & 0 & 0 \\ -1 & 3 & -1 & -1 & 0 & 0 \\ \hline 0 & -1 & 2 & -1 & 0 & 0 \\ 0 & -1 & -1 & 4 & -1 & -1 \\ 0 & 0 & 0 & -1 & 1 & 0 \\ 0 & 0 & 0 & -1 & 0 & 1 \end{array} \right).$$

The leading diagonal block C_1 can be further decomposed, according to (2), into

$$C_1 = L_1 + D_1 = \begin{pmatrix} 1 & -1 \\ -1 & 1 \end{pmatrix} + \begin{pmatrix} 0 & 0 \\ 0 & 2 \end{pmatrix},$$

and similarly for C_2 . Matrix L_1 is the Laplacian that describes the induced subgraph \mathbf{G}_1 identified by the nodes in cluster \mathcal{C}_1 , while D_1 is the diagonal matrix that contains the degree deficiency for each node in \mathbf{G}_1 with respect to \mathbf{G} . The two induced subgraphs are represented in Fig. 1. Let us compute the dof for the two clusters:

$$\delta(C_1, Y_{12}) = \operatorname{rank}(C_1) - \operatorname{rank}(Y_{12}) = 2 - 1 = 1,$$

 $\delta(C_2, Y'_{12}) = \operatorname{rank}(C_2) - \operatorname{rank}(Y'_{12}) = 4 - 1 = 3.$

Notice that the degree deficiency of node 2 corresponds to the edges (2,3) and (2,4) of **G**. We want to stress that the dof computation for a cluster only requires the evaluation of one rank, the one associated to the bridge matrix Y. That is because, thanks to Theorem 2, we know that the rank of the diagonal block corresponds to the cardinality of the cluster. We can now get some intuition behind the meaning of dof. Cluster \mathcal{C}_1 has 1 dof. This is because we can modify the value of node 1 and redefine the flux exchange with 2, without altering how the cluster is perceived from the outside. Node 2, on the other hand, cannot be modified because it will have an impact on external nodes. This intuition will be more clear after the introduction of the coupling model (7) in the next Section. Cluster \mathcal{C}_2 has a dof deficiency of 1, even though both nodes 3 and 4 are involved in external connections. This is because they share a dependent connection, so it is possible to modify their values to redistribute flux within C_2 as long as the net power injected into node 2 is zero. As it is pointed out by Remark 1, the dof deficiency for a cluster counts the number of independent external connections.

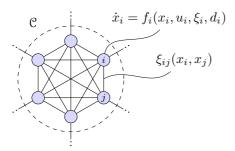


Fig. 2. The cluster C has zero *dof*, even though it shows high internal and low external connection density.

4. CLUSTERING METHOD

In this Section, we firstly argue why standard clustering methods are not suitable to our purposes. Then, we introduce a network dynamical model and discuss about typical hierarchical control architectures. Finally, a greedy clustering algorithm based on the *dof* concept is presented.

4.1 Why are existing clustering methods not suitable?

According to Schaeffer (2007), measures for identifying clusters can be divided in (i) vertex similarity measures, which assign values or properties to the nodes and then group them into consistent clusters, and (ii) fitness measures, which define a function over the set of possible clusters and then choose those that optimize the function. Popular methods are based on intra/inter cluster connection density (modularity), escape probability of a random walker (persistence probability), or Laplacian eigenvectors (spectral analysis). To the best of our knowledge, none of these methods take into account the structural condition we require for the flux redistribution problem.

Consider, for example, cluster $\mathcal C$ depicted in Fig. 2. Since the induced subgraph of $\mathcal C$ is a complete graph, it shows high internal and low external connection density. Moreover, a random walker has an escape probability of 1/6 and a probability of remaining within the cluster of 5/6. On the contrary, if we apply the dof function δ to the cluster we can see that it has zero dof, as any node modification will result in a variation of inter-cluster flux.

4.2 Flux redistribution problem

In many applications, networked control problems are solved through hierarchical controllers that comprise multiple control layers, often operating at different timescales and with different control objectives (Guerrero et al. (2011); La Bella et al. (2017)). For the sake of simplicity, we consider the case of a two-layer hierarchy. The bottom layer, called the primary layer, has the objective of tracking the reference values defined by the upper layer, called the secondary layer. The secondary layer is in charge of selecting the reference values to optimize some global performance measures. As summarised in Fig. 2, each node $i \in \mathcal{V}$ of the graph $\mathbf{G} = (\mathcal{V}, \mathcal{E})$ hosts a dynamical system of the form

$$\dot{x}_i = f_i \left(x_i, u_i, \xi_i, d_i \right), \tag{6}$$

where $x_i \in \mathbb{R}^{N_i}$, $u_i \in \mathbb{R}$, $\xi_i \in \mathbb{R}$ and $d_i \in \mathbb{R}$ represent the vector of state variables, the input, the coupling

and the disturbance of the dynamical system (6). The interaction among nodes is described by a static function $\xi_{jk} = \xi_{jk}(x_j, x_k)$ on each link $(i, j) \in \mathcal{E}$, and the net flux injected into node i is

$$\xi_i = \sum_{j \in \mathcal{N}_i} \xi_{ij}. \tag{7}$$

Notice that we assume u_i , ξ_i and d_i to be scalar quantities and, to simplify the notation, we omit the time dependence of all variables in equations (6)-(7). The functions f_i and ξ_{jk} define the dynamics of (6) and the coupling between two neighbouring nodes, respectively.

We assume that each dynamical system (6) is equipped with a local primary control law $u_i = g_i(x_i, x_i^r, \xi_i, d_i)$ that, in nominal conditions, stabilizes the system around its reference x_i^r defined by the secondary layer. Examples of such state-feedback stabilizing laws can be found, for instance, in Tucci et al. (2018a) and Cucuzzella et al. (2017). When the references x_i^r and disturbances d_i are constant, the equilibrium condition can be expressed as

$$f_i(x_i, u_i, \xi_i, d_i) = \tilde{f}_i(x_i^r, x_{i \in \mathcal{N}_i}^r, d_i) = 0,$$
 (8)

where \tilde{f}_i is used to stress that the set of references and disturbances are the only variables that define the equilibrium of the network. Note that the flux exchange between neighbors is exclusively determined by the choice of the references, i.e. $\xi_{ij} = \xi_{ij}(x_i^r, x_j^r)$. Any variation of the disturbances is locally compensated by the input u_i through the map g_i , and a perfect track $x_i = x_i^r$ is achieved thanks to the stabilizing property of the primary loops.

Secondary control schemes are employed to manage the references x_i^r in order to balance the control effort throughout the network, by means of consensus algorithms or reference value adjustments (Tucci et al. (2018b); Guerrero et al. (2011)). In our view, the major drawbacks of this approaches are: (i) the input saturations are usually not considered, (ii) other performance measures, such as power losses, are not considered, and (iii) every single node in the network is involved in the reference adjustment. In Martinelli et al. (2019), a reference adjustment scheme is introduced where, at fixed time instants, the following centralized optimization problem is solved

$$\min_{x^r} V(x^r)$$
s.t. $\tilde{f}_i(x_i^r, x_{j \in \mathbb{N}_i}^r, d_i) = 0 \quad \forall i$

$$\xi_i = \sum_{j \in \mathbb{N}_i} \xi_{ij} \quad \forall i$$

$$u_i \in [u_i^{\min}, u_i^{\max}] \quad \forall i.$$

$$(9)$$

This method permits one to explicitly include input saturations and to define other performance measures (e.g. Joule heating, control balance,...) to be optimized with a global cost function V. Martinelli et al. (2019) consider a disturbance variation in a node i, referred to as the overloading node, identify a cluster which surrounds the overloading node by a simple algorithm, and solve a local version of the optimization problem (9) among the nodes in the cluster. The node exploration strategy used in that reference is based on the concept of k-steps reachability set, where at each exploration step the cluster is enlarged with the nodes that are reachable in k steps from the

overloading node. The idea is simple to implement, but the major drawback is that a significant amount of nodes is usually involved in the cluster. The reason lies in the fact that the topology of the network is not exploited in the exploration process. In a sense, the objective of solving the flux redistribution as locally as possible is penalized in favour of simplicity of execution. In the following, we introduce a clustering algorithm based on the *dof* concept.

4.3 Greedy clustering algorithm

Algorithm 1 presents an exploration strategy which exploits graph topology, by searching those nodes that increase the dof in the cluster. The cluster is initialized with the index of the overloading node $\mathcal{C} = \{i\}$, and the neighbors of the cluster are $\mathcal{N}_{\mathcal{C}} = \mathcal{N}_i$. The initial dof of the cluster is $\delta_{\mathcal{C}} = 0$, because any isolated node has zero dof. At each time step, only one node is added to C. Among the nodes in H, namely the set of all neighbors of C that would increase the number of dof, it is selected the one that maximises a certain availability measure Ψ_j associated to it (see equation (10)). This measure can be designed so that it defines the capacity of j to modify its reference value and control input without incurring saturations. An example of Ψ is given in the next section. If there is no neighbor that would increase dof, the algorithm selects the neighbor with the highest number of connections, to increase the probability that $\mathcal{H} \neq \emptyset$ at the next iteration. When a new node is added to C, its set of neighbors is updated according to (12), and a local version of the optimization problem (9) is solved. The procedure is iterated until a feasible solution $x_{\mathbb{C}}^r$ is found.

Algorithm 1 Dof-based clustering heuristic

```
given overloading node i with set of neighbors \mathcal{N}_i initialize \mathcal{C} = \{i\}, \mathcal{N}_{\mathcal{C}} = \mathcal{N}_i, \delta_{\mathcal{C}} = 0 repeat \mathcal{H} = \{j \in \mathcal{N}_{\mathcal{C}} : \delta_{\mathcal{C},j} > \delta_{\mathcal{C}}\} if \mathcal{H} \neq \emptyset then \mathcal{C} \leftarrow \mathcal{C} \cup \{j = \arg\max_{j \in \mathcal{H}}(\Psi_j)\} (10) else \mathcal{C} \leftarrow \mathcal{C} \cup \{j = \arg\max_{j \in \mathcal{N}_{\mathcal{C}}}(\deg(j))\} end if \mathcal{N}_{\mathcal{C}} \leftarrow (\mathcal{N}_{\mathcal{C}} \cup \mathcal{N}_j) \setminus (j \cup (\mathcal{C} \cap \mathcal{N}_j)) solve optimization problem (9) for nodes in \mathcal{C} until a feasible solution to (9) is found return x_{\mathcal{C}}^r
```

5. APPLICATION TO DC MICROGRIDS

Here we show an application of Algorithm 1 to the problem of voltage regulation in DC microgrids. The experiment is conducted with the MATLAB Power Systems Toolbox. We rely on a converter-based mG model (Cucuzzella et al. (2017); Tucci et al. (2018a); Martinelli et al. (2019)), represented by a set of n nodes that can exchange currents through a graph \mathbf{G} (see Fig. 4). Each node hosts a dynamical system of the form

$$\dot{x}_i = f_i \left(x_i, u_i, \xi_i, d_i \right)$$

$$= \begin{bmatrix} 0 & 1/C_i \\ -1/L_i & -R_i/L_i \end{bmatrix} x_i + \begin{bmatrix} 0 \\ V_{in,i} \end{bmatrix} u_i + \begin{bmatrix} 1 \\ 0 \end{bmatrix} \xi_i - \begin{bmatrix} 1 \\ 0 \end{bmatrix} d_i,$$

where $x_i = [V_i \quad I_i]'$ is the vector state comprising the converter output voltage and internal current, u_i is the input (duty cycle), d_i is the load disturbance. The coupling current ξ_i is defined as in (7) with $\xi_{ij} = G_{ij}(V_j - V_i)$, where G_{ij} is the conductance of the corresponding transmission line. The other parameters C_i , L_i , R_i , $V_{in,i}$ are the capacitance, inductance, resistance and input voltage of the converter, respectively. Each node is equipped with a state-feedback map $u_i = g_i(x_i, x_i^r, \xi_i, d_i)$ that, in nominal conditions, guarantees perfect tracking at steady state, $x_i = x_i^r$. The map g_i can be synthesized according to different methods that can be found, for instance, in the previously mentioned literature. For the following simulation, we use the microgrid electrical parameters in Table I of Martinelli et al. (2019) and we implement the linear control map described therein.

We consider the network to be in its steady-state condition, until a disturbance variation Δd_1 affects node 1 at time 0.6s. Algorithm 1 explores the node space by selecting the nodes that increase cluster dof and maximize an availability measure assigned to each node, defined as

$$\Psi_i = |d_i|(1 - |u_i - 0.5|),$$

that quantifies the control balance (deviation from 50% duty cycle) weighted over the disturbance magnitude. After 2 iterations, the dof-based algorithm and the k-steps reachability set algorithm select clusters \mathcal{C}_1 and \mathcal{C}_2 respectively (Fig. 4) and solve the local optimization problem (9). We note that the dof-based exploration method is able to contain the disturbance in a much smaller community. Fig. 3 displays the output voltage, input, load and exchanged flux among the three nodes in cluster \mathcal{C}_1 . After the disturbance variation Δd_1 , nodes 2 and 3 increase their output voltage to generate a local flux redistribution that benefits node 1. The output voltage of node 1, on the other hand, quickly returns to a predisturbance value, such that nodes external to \mathcal{C}_1 do not perceive any flux variation.

6. CONCLUSIONS

In this paper, we tackled the problem of local disturbance containment in networked dynamical systems. We introduced a novel clustering measure, the *dof*, that expresses the structural availability of a cluster to contain a disturbance. To reduce the computational effort to evaluate a cluster according to our measure, we proved that the diagonal blocks of a Laplacian matrix corresponding to connected clusters are nonsingular. Finally, we defined a greedy clustering algorithm and showed its applicability in the context of microgrids voltage control.

Many interesting aspects of this clustering approach still need to be explored. As a first step, the *dof* measure could be employed to generate global partitions of the network. The exact formulation of this problem is computationally prohibitive in principle, since the number of possible partitions of a set scales according to the Bell numbers. Secondly, our *dof* measure could be strengthened by adding an additional structural condition on flux circulation: each node in the cluster must be reachable by the flux redistribution enforced by the modification of the references. Another promising extension can be achieved

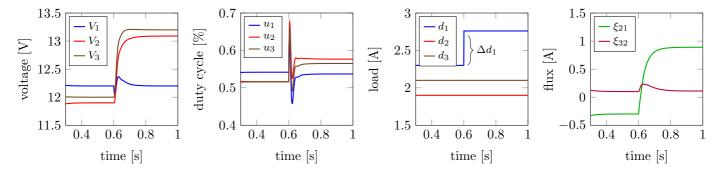


Fig. 3. Voltage, input, load and flux trends of cluster \mathcal{C}_1 during Algorithm 1 simulation on the microgrid model G.

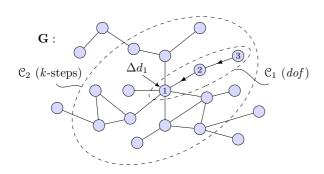


Fig. 4. The dof-based algorithm and the k-steps reachability set algorithm are applied to mG model \mathbf{G} , selecting clusters \mathcal{C}_1 and \mathcal{C}_2 to contain disturbance Δd_1 .

by solving the optimization problem (9) within the framework of game theory, letting the nodes negotiate their own references as a value assignment problem. Finally, thanks to the general formulation of the problem, it seems valuable to apply the *dof* concept to different domains, such as hydro power plants or traffic networks.

ACKNOWLEDGEMENTS

A great thanks to A. La Bella and R. Scattolini for the stimulating discussions on microgrids clustering.

REFERENCES

Chow, J. and Kokotovic, P. (1985). Time scale modeling of sparse dynamic networks. *IEEE Transactions on Automatic Control*, 30(8), 714–722.

Cucuzzella, M., Rosti, S., Cavallo, A., and Ferrara, A. (2017). Decentralized sliding mode voltage control in DC microgrids. In 2017 American Control Conference (ACC), 3445–3550.

Cucuzzella, M., Trip, S., De Persis, C., Cheng, X., Ferrara, A., and van der Schaft, A. (2018). A robust consensus algorithm for current sharing and voltage regulation in DC microgrids. *IEEE Transactions on Control Systems* Technology, 27(4), 1583–1595.

Dragičević, T., Lu, X., Vasquez, J.C., and Guerrero, J.M. (2016). DC microgrids part I: A review of control strategies and stabilization techniques. *IEEE Transactions on Power Electronics*, 31(5), 4876–4891.

Fortunato, S. (2010). Community detection in graphs. *Physics Reports*, 486(3), 75–174.

Godsil, C. and Royle, G.F. (2001). Algebraic Graph Theory. Springer-Verlag New York.

Guerrero, J.M., Vasquez, J.C., Matas, J., Vicuna, D., Garcia, L., and Castilla, M. (2011). Hierarchical control of droop-controlled AC and DC microgrids - a general approach toward standardization. *IEEE Transactions on Industrial Electronics*, 58(1), 158–172.

Hespanha, J.P., Naghshtabrizi, P., and Xu, Y. (2007). A survey of recent results in networked control systems. *Proceedings of the IEEE*, 95(1), 138–162.

Horn, R.A. and Johnson, C.R. (2013). *Matrix Analysis*. Cambridge University Press.

Ishizaki, T., Kashima, K., Girard, A., Imura, J., Chen, L., and Aihara, K. (2015). Clustered model reduction of positive directed networks. *Automatica*, 59, 238–247.

La Bella, A., Cominesi, S.R., Sandroni, C., and Scattolini, R. (2017). Hierarchical predictive control of microgrids in islanded operation. *IEEE Transactions on Automation Science and Engineering*, 14(2), 536–546.

Martinelli, A., La Bella, A., and Scattolini, R. (2019). Secondary control strategies for DC islanded microgrids operation. In 2019 18th European Control Conference (ECC), 897–902.

Meng, L., Shafiee, Q., Karimi, H., Fulwani, D., Lu, X., and Guerrero, J.M. (2017). Review on control of DC microgrids and multiple microgrid clusters. *IEEE Journal of Emerging and Selected Topics in Power Electronics*, 5(3), 928–948.

Preciado, V.M., Zargham, M., Enyioha, C., Jadbabaie, A., and Pappas, G.J. (2014). Optimal resource allocation for network protection against spreading processes. *IEEE Transactions on Control of Network Systems*, 1(1), 99–108.

Sandell, N., Varaiya, P., Athans, M., and Safonov, M. (1978). Survey of decentralized control methods for large scale systems. *IEEE Transactions on Automatic Control*, 23(2), 108–128.

Schaeffer, S.E. (2007). Survey: Graph clustering. Computer Science Review, 1(1), 27–64.

Taussky, O. (1949). A recurring theorem on determinants. The American Mathematical Monthly, 56(10), 672–676.

Tucci, M., Riverso, S., and Ferrari-Trecate, G. (2018a). Line-independent plug-and-play controllers for voltage stabilization in DC microgrids. *IEEE Transactions on Control Systems Technology*, 26(3), 1115–1123.

Tucci, M., Meng, L., Guerrero, J.M., and Ferrari-Trecate, G. (2018b). Stable current sharing and voltage balancing in DC microgrids: A consensus-based secondary control layer. Automatica, 95, 1–13.