# Prime alternating knots of minimal warping degree two

Ayaka Shimizu \*

May 1, 2020

#### Abstract

The warping degree of an oriented knot diagram is the minimal number of crossing changes which are required to obtain a monotone diagram from the diagram. The minimal warping degree of a knot is the minimal value of the warping degree for all oriented minimal diagrams of the knot. In this paper, all prime alternating knots with minimal warping degree two are determined.

## 1 Introduction

A knot is an embedding of a circle in  $S^3$ . A knot projection is a projection of a knot on  $S^2$  such that each intersection is a double point where arcs cross transversely. We call such double point a crossing. A knot diagram is a knot projection with over/under information at each crossing. We denote by |D|the knot projection which is obtained from a knot diagram D by forgetting the over/under information. An edge of D or |D| is an arc from a crossing to the next crossing.

For an oriented knot diagram D, take a base point b on an edge. We call it a based diagram and denote it by  $D_b$ . A crossing p of D is a warping crossing point of  $D_b$  if we encounter p as an under-crossing first by traveling D from b with the given orientation. The warping degree,  $d(D_b)$ , of an oriented based diagram  $D_b$  is the number of warping crossing points of  $D_b$ . The warping degree, d(D), of an oriented diagram D is the minimal value of  $d(D_b)$  for all base points b. ([3, 9]. See also [4, 7] for similar notions.) A knot diagram D with d(D) = 0 is said to be monotone. Every monotone diagram represents the trivial knot.

The warping degree relates to some basic knot invariants. The unknotting number, u(K), of a knot K is the minimal number of crossing changes which are required to make K unknotted. We have  $u(K) \leq d(D)$  for any oriented diagram D of K. The ascending number, a(K), of a knot K is defined in [7], and is equivalent to the minimal value of d(D) for all oriented knot diagrams D

<sup>\*</sup>Department of Mathematics, National Institute of Technology, Gunma College, 580 Toriba-machi, Maebashi-shi, Gunma, 371-8530, Japan. Email: shimizu@gunma-ct.ac.jp

of K.<sup>1</sup> We also have  $a(K) \leq d(D)$  for any oriented diagram D of K by definition. The strong point of the warping degree is that we can obtain the value easily by traveling a knot diagram.<sup>2</sup> In [9], the relation between the warping degree and the crossing number is given as follows. Let D be an oriented diagram of a knot K, and let -D denote D with orientation reversed. Let e(K) be the minimal value of d(D) + d(-D) for all minimal diagrams D of K. The inequality  $e(K) \leq c(K) - 1$  holds, and the equality holds if and only if K is a prime alternating knot, where c(K) is the crossing number of K. The knot invariant e(K) is named the warping sum and studied in [1]. There are various breakdowns of the warping sum of e(K) = d(D) + d(-D) for minimal diagrams D of a prime alternating knot K although the value is constant to c(K) - 1. Then our next interest is how small the warping degree can be for minimal diagrams of a prime alternating knot.

The minimal warping degree, md(K), of a knot K is the minimal value of d(D) for all oriented minimal diagrams D of K. By definition,  $a(K) \leq md(K)$  holds for each knot K. In [1], all the knots of minimal warping degree one are determined to be  $3_1$  and  $4_1$ .<sup>3</sup> In this paper, all the prime alternating knots of minimal warping degree two are determined as follows:

**Theorem 1.1.** All the prime alternating knots of minimal warping degree two are the following 9 knots:  $5_1, 5_2, 6_1, 6_2, 6_3, 7_6, 7_7, 8_{12}, 8_{18}$ .

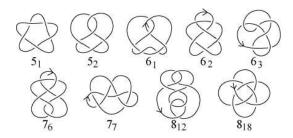


Figure 1: Minimal diagrams of all the prime alternating knots with minimal warping degree two. The diagrams of  $5_1$  and  $5_2$  have warping degree two with both orientations.

(See Figure 1.) We remark that there are still minimal warping degree two knots for non-prime or non-alternating knots. For example, the Granny knot

 $<sup>^1</sup>$  The relations of the ascending number and the unknotting number, crossing number and bridge number are shown in [7].

 $<sup>^2</sup>$  Applying the *warping-degree labeling*, we can obtain the value of the warping degree more easily. See [10].

<sup>&</sup>lt;sup>3</sup>In [7], it is shown that the ascending number of a knot K is one if and only if K is a twist knot.

has minimal warping degree two (see Proposition 3.2). We can also see that  $md(8_{20}) = md(8_{21}) = 2$  from Rolfsen's knot table.

The rest of the paper is organized as follows. In Section 2, we define a half-curve and its length, which gives an estimation of the warping degree. In Section 3, we enumerate all the alternating knot diagrams of warping degree two and prove Theorem 1.1. In Section 4, we give a lower and upper bounds of the warping degree of some knot projections considering the "r-factor".

## 2 Half-curve and the warping degree

In this section, we define a half-curve and its length for knot projections and knot diagrams to give an estimation for the warping degree. For a knot projection P, give four points  $\alpha, \beta, \gamma$  and  $\delta$  around a crossing c as shown in Figure 2. We

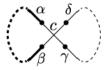


Figure 2: Four points around a crossing c. Broken curves imply the connection. The half-curve  $C^{\alpha}_{\beta}$  is thicken.

call the curve from  $\alpha$  to  $\beta$  which does not include c a half-curve based on c, and denote it by  $C^{\alpha}_{\beta}$ . If a half-curve  $C^{\alpha}_{\beta}$  does not have a self-crossing, we define the length,  $l(C^{\alpha}_{\beta})$ , of  $C^{\alpha}_{\beta}$  to be the number of crossings on  $C^{\alpha}_{\beta}$ , that is, the number of crossings between  $C^{\alpha}_{\beta}$  and  $C^{\gamma}_{\delta}$ . If  $C^{\alpha}_{\beta}$  has a self-crossing, the length is not defined. See Figure 3 for an example. We note that the value of the length is a non-negative even integer.

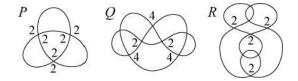


Figure 3: Lengths of half-curves. The value of  $l(C^{\alpha}_{\beta})$  is given near the endpoints of each half-curve  $C^{\alpha}_{\beta}$ . The length is not defined at each empty corner.

For knot diagrams, we define a half-curve and its length as well as knot projections. We have the following lemma:

**Lemma 2.1.** If an oriented alternating knot diagram D has a half-curve  $C^{\alpha}_{\beta}$  whose length is n, then  $d(D) \geq n/2$ .

*Proof.* Let c be a crossing of D which  $C^{\alpha}_{\beta}$  is based on. As mentioned in [9], for any oriented alternating knot diagram D, the warping degree d(D) is obtained by taking a base point anywhere just before an over-crossing, or just after an under-crossing. Take such a base point b around c as shown in Figure 4. Then,

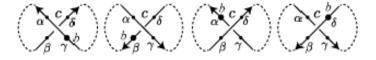


Figure 4: Take a base point b just before an over-crossing or just after an undercrossing of c.

a crossing p on  $C^{\alpha}_{\beta}$  is a warping crossing point of  $D_b$  if p is a crossing where  $C^{\alpha}_{\beta}$  is under and  $C^{\gamma}_{\delta}$  is over. Since D is alternating, the half-curve  $C^{\alpha}_{\beta}$  has the same number of over-crossings and under-crossings, and the number equals half the value of  $l(C^{\alpha}_{\beta})$ . Recall that  $C^{\alpha}_{\beta}$  has no self-crossings. Hence we have the inequality  $d(D) \geq l(C^{\alpha}_{\beta})/2$ .

For a knot projection P, we define the *length of* P to be the maximal value of the length for all half-curves of P and denote it by l(P). For example, the knot projections P, Q and R in Figure 3 have length two, four and two, respectively. A knot projection or knot diagram is *nontrivial* if it has at least one crossing. The following proposition implies that the length is well-defined for nontrivial knot projections.

**Proposition 2.2.** Every nontrivial knot projection has a half-curve which has no self-crossings.

*Proof.* For a crossing c of P, if a half-curve C based on c has a self-crossing c', retake the half-curve C' based on c' which is included by C. If C' has a self-crossing c'', similarly retake the half-curve C'' based on c''. Repeat this procedure and we obtain a half-curve without a self-crossing.

The length l(D) of a knot diagram D is well-defined as well as knot projections. From Lemma 2.1, a lower bound for the warping degree of an oriented alternating knot diagram is given in the following corollary.

**Corollary 2.3.** For an oriented alternating nontrivial knot diagram D, the inequality  $d(D) \ge l(D)/2$  holds.

We have the following corollary.

**Corollary 2.4.** Any nontrivial alternating knot diagram D with  $d(D) \leq 2$  has length four, two or zero.

*Proof.* The value of l(D) should be four or less from  $l(D)/2 \le d(D) \le 2$  by Corollary 2.3, and be non-negative even integer by definition.

A *tangle* is a portion of a knot projection or knot diagram which can be bounded by a circle where arcs intersect transversely. We call each arc in a tangle which has the endpoints on the circle a *segment*. An *n*-tangle is a tangle of n segments. We have the following.

**Lemma 2.5.** Let T be an n-tangle  $(n \ge 2)$  which is a portion of an alternating knot diagram. If two segments intersect mutually two or more times, then T includes at least one warping crossing point by taking a base point anywhere outside T.

*Proof.* Let S, R be two segments in T which have two or more mutual crossings. Remark that S and R may also have self-crossings or crossings with other segments. Since the diagram is alternating, S and R have over-crossings and under-crossing alternatively. For each self-crossing, the segment has one over-crossing and one under-crossing. Hence, S and R have at least one non-self under-crossing because they have two or more non-self crossings. If we take a base point outside T, one of S and R, which we encounter first from the base point, has a warping crossing point.

We have the following:

**Corollary 2.6.** Let T be an n-tangle which is a portion of an alternating knot diagram. If T has a k-gon created by k segments  $(k \ge 2)$ , then T includes a warping crossing point by taking a base point anywhere outside of T.

*Proof.* Since the k segments have a non-self under-crossings, one of them we encounter first has a warping crossing point when we take a base point outside T.

In this paper, we say that half-curves, tangles, polygons or regions are *disjoint* when they share no crossings. We have the following.

**Corollary 2.7.** If an alternating knot diagram D has disjoint  $k_1$ -gon,  $k_2$ -gon, ... and  $k_n$ -gon  $(k_1, k_2, ..., k_n \ge 2)$  and a crossing c, then  $d(D) \ge n$ .

*Proof.* Assume that each  $k_i$ -gon is in a  $k_i$ -tangle  $T_i$  which is obtained by taking a regular neighborhood of the  $k_i$ -gon. Take a base point b just before an overcrossing of the crossing c. From Corollary 2.6, each  $T_i$  has a warping crossing point, and therefore  $D_b$  has at least n warping crossing points.

We show the following corollary for knot projections which will be used in the next section.

**Corollary 2.8.** Let T be an n-tangle which is a portion of a knot projection P. If a segment S of T has a self-crossing, then S includes at least one half-curve of P which has no self-crossings.

*Proof.* Let Q be a knot projection obtained from S by connecting the endpoints outside of T. By Proposition 2.2, Q has a half-curve which has no self-crossings. Then, S has the corresponding half-curve in P, and it has no self-crossings even if it has extra non-self-crossings.

# 3 Construction of knot projections of warping degree two

The aim of this section is to list up all the reduced alternating knot diagrams D with d(D) = 2 and prove Theorem 1.1. The warping degree d(P) of a knot projection P is the minimal value of warping degree for both alternating knot diagrams D with |D| = P and for both orientations. For example, the knot projection P in Figure 5 has d(P) = 1. In [9], the equality  $d(-D) = d(D^*)$  is shown, where -D is the knot diagram D with orientation reversed and  $D^*$  is D with all the crossings changed. Hence it is sufficient to check the warping degrees d(D) and  $d(D^*)$  for a fixed orientation to obtain the value of d(P) for P = |D|. We have the following corollary from Corollary 2.7.

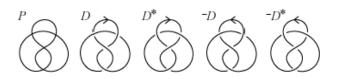


Figure 5: From  $d(D) = d(-D^*) = 1$  and  $d(-D) = d(D^*) = 2$ , the warping degree of the knot projection P is 1.

**Corollary 3.1.** If a knot projection P has disjoint  $k_1$ -gon,  $k_2$ -gon, ... and  $k_n$ -gon  $(k_1, k_2, ..., k_n \ge 2)$  and a crossing, then  $d(P) \ge n$ .

A knot projection P is said to be *reducible* if P has a region which meets itself diagonally around a crossing. A knot projection P is said to be *reduced* if P is not reducible. In this section, we consider reduced projections only, and then we do not need to consider half-curves with length zero. Let P be a reduced alternating knot projection with d(P) = 2. Then, we have the necessary condition that the length of P is four or two by Corollary 2.4, and we have the following three cases by Lemma 2.1 and Corollary 3.1. Note that a half-curve of length two creates a 2-gon.

**Case 1.** l(P) = 4 and P has exactly one half-curve of length four and does not have other disjoint half-curves.

**Case 2.** l(P) = 2 and P has exactly two disjoint half-curves with length two, **Case 3.** l(P) = 2 and P does not have two or more disjoint half-curves with length two.

**Case 1**: In this case, P has one of the three tangles 1A, 1B and 1C in Figure 6 as a half-curve of length four in the following reason. The segment between 1 and

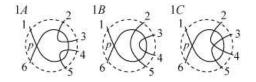


Figure 6: Tangles 1A, 1B and 1C including a half-curve of length four.

6 in each tangle includes a half-curve of length four. The other two segments may have at most one mutual crossing and have no self-crossings inside the half-curve by Lemma 2.5 and Corollary 2.8 by considering a 2-tangle inside the half-curve. Thus we have exactly three cases, 1A, 1B and 1C. To list up knot projections of warping degree two, we connect the endpoints by three segments outside of each tangle satisfying the following necessary conditions for d(P) = 2:

- (i) The result is a knot projection (not a link projection).
- (ii) Any pair of segments have at most one mutual crossing (by Lemma 2.5).
- (iii) Any segment does not have a self-crossing (by Corollary 2.8).

For each case of 1A, 1B and 1C, there are eight ways of connection satisfying the condition (i); The endpoint of 1 has four choices of endpoints to connect, except 6. Then the endpoint 6 has two choices to connect, the endpoints of the segment which is not connected to 1. Thus we have eight connections.

For Case 1A, the eight combinations satisfying the condition (i) are the following a to h:

a(1-2, 3-4, 5-6), b(1-2, 3-5, 4-6), c(1-3, 2-4, 5-6), d(1-3, 2-5, 4-6), e(1-4, 2-5, 3-6), f(1-4, 2-6, 3-5), g(1-5, 2-4, 3-6), h(1-5, 2-6, 3-4)Here, two combinations such that one is obtained from the other by subtracting all the numbers from 7 are the horizontal-reflection each other. For example, by subtracting from 7 for all the numbers of b(1-2, 3-5, 4-6), we obtain (6-5, 4-2, 3-1), and this combination is equivalent to c. The combinations f and g are also a horizontal-reflection pair. Then we can delete c and g from the list. In Figure 7, the knot projections which is a result of the combinations a, b, d, e, f and h satisfying the conditions (ii) and (iii), 1Aa, 1Ab, 1Ad, 1Ae1, 1Ae2, 1Af, 1Ah, are shown. The knot projections 1Ae1 and 1Ae2 have a 3-gon out of the tangle, and have warping degree three or more when we take a base point at the crossing where the length-four half-curve is based on by Corollary 2.6. The knot projection 1Af has warping degree three, and the other knot projections have two.

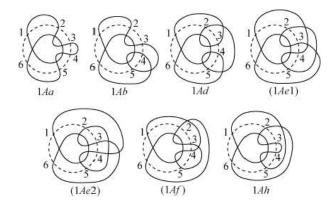


Figure 7: All the knot projections 1Aa, 1Ab, 1Ad, 1Ae1, 1Ae2, 1Af and 1Ah satisfying the conditions (ii) and (iii) obtained by the connections a, b, d, e, f and h in Case 1A.

For Case 1*B*, the eight combinations satisfying the condition (i) are the following a to h:

a(1-2, 3-5, 4-6), b(1-2, 3-6, 4-5), c(1-3, 2-4, 5-6), d(1-3, 2-6, 4-5), e(1-4, 2-3, 5-6), f(1-4, 2-6, 3-5), g(1-5, 2-3, 4-6), h(1-5, 2-4, 3-6)Here, a and c, b and e, d and g, and f and h are the horizontal-reflection pairs. In Figure 8, the knot projections are shown, and we can see that the knot projection 1Bf has warping degree three and the others have two.

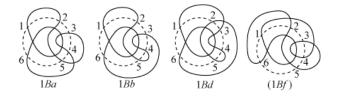


Figure 8: All the knot projections 1Ba, 1Bb, 1Bd and 1Bf satisfying the conditions (ii) and (iii) obtained by the connections a, b, d and f in Case 1B.

For Case 1*C*, the eight combinations satisfying the condition (i) are the following a to h:

a(1-2, 3-4, 5-6), b(1-2, 3-6, 4-5), c(1-3, 2-5, 4-6), d(1-3, 2-6, 4-5), e(1-4, 2-3, 5-6), f(1-4, 2-5, 3-6), g(1-5, 2-3, 4-6), h(1-5, 2-6, 3-4)Here, b and e, and d and g are the horizontal-reflection pairs. In Figure 9, the knot projections are shown, and we can see that 1Cf1 and 1Cf2 have a 3-gon out of the tangle, and the other knot projections have warping degree two.

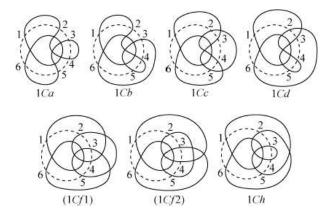


Figure 9: All the knot projections 1Ca, 1Cb, 1Cc, 1Cd, 1Cf1, 1Cf2 and 1Ch satisfying the conditions (ii) and (iii) obtained by the connections a, b, c, d and h in Case 1C.

Case 2: In this case, P has the two disjoint tangles in Figure 10. The outer of

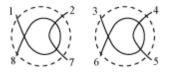


Figure 10: Two tangles of half-curves of length two.

the two discs bounded by broken circles forms an annulus, and to list up knot projections, we connect the endpoints 1 to 8 by four segments on the annulus satisfying:

- (i) The result is a reduced knot projection.
- (ii) Any segment does not have a self-crossing.
- (iii) Any segment has at most two crossings on it.
- (iv) Any pair of segments have at most one mutual crossing.

We have the condition (ii) because if a segment S has a self-crossing, then the annulus includes a half-curve with a length similarly to Corollary 2.8 and contradicts the situation of Case 2. We also have the condition (iii) in the following reason. Consider an oriented alternating knot diagram D with |D| = P. If a segment S on the annulus has three or more non-self crossings, take a base point in one of the 2-tangles, say  $T_1$ , just before an over-crossing or just after an under-crossing so that the first segment from the base point is S. There are essentially four types shown in Figure 11. In the three cases from the left, the two 2-tangles have warping crossing points because they have a 2-gon (Corollary 2.6), and S has one or more warping crossing points. In the other case, the 2-tangle  $T_2$  which is not  $T_1$  has a warping crossing point, and S has two or more warping crossing points. Hence, if S has three or more crossings, then the warping degree is three or more. We have the condition (iv) from Lemma



Figure 11: If a segment S has three or more non-self crossings, the warping degree is greater than two.

#### 2.5 and Corollary 3.1.

We have 48 combinations satisfying the condition (i) because the endpoint of 1 has six choices to connect, except the end point of 8. Then the endpoint of 8 has four choices to connect, the endpoints of the rest two segments. And then the rest four endpoints have two combinations. From a combination, we obtain the horizontal-reflected combination by subtracting all the numbers from 9. We have the following 24 combinations A to X up to horizontal-reflections.

A: (1-2, 3-4, 5-7, 6-8), (1-3, 2-4, 5-6, 7-8)B: (1-2, 3-4, 5-8, 6-7), (1-4, 2-3, 5-6, 7-8)C: (1-2, 3-5, 4-7, 6-8), (1-3, 2-5, 4-6, 7-8)D: (1-2, 3-5, 4-8, 6-7), (1-5, 2-3, 4-6, 7-8)E: (1-2, 3-7, 4-6, 5-8), (1-4, 2-6, 3-5, 7-8)F: (1-2, 3-7, 4-8, 5-6), (1-5, 2-6, 3-4, 7-8)G: (1-2, 3-8, 4-6, 5-7), (1-6, 2-4, 3-5, 7-8)H: (1-2, 3-8, 4-7, 5-6), (1-6, 2-5, 3-4, 7-8)I: (1-3, 2-4, 5-8, 6-7), (1-4, 2-3, 5-7, 6-8)J: (1-3, 2-5, 4-8, 6-7), (1-5, 2-3, 4-7, 6-8)K: (1-3, 2-6, 4-7, 5-8), (1-4, 2-5, 3-7, 6-8)L: (1-3, 2-6, 4-8, 5-7), (1-5, 2-4, 3-7, 6-8)M: (1-3, 2-8, 4-6, 5-7), (1-7, 2-4, 3-5, 6-8)N: (1-3, 2-8, 4-7, 5-6), (1-7, 2-5, 3-4, 6-8)O: (1-4, 2-5, 3-8, 6-7), (1-6, 2-3, 4-7, 5-8)P: (1-4, 2-6, 3-8, 5-7), (1-6, 2-4, 3-7, 5-8)Q: (1-4, 2-8, 3-5, 6-7), (1-7, 2-3, 4-6, 5-8)R: (1-4, 2-8, 3-7, 5-6), (1-7, 2-6, 3-4, 5-8)S: (1-5, 2-4, 3-8, 6-7), (1-6, 2-3, 4-8, 5-7)T: (1-5, 2-6, 3-8, 4-7), (1-6, 2-5, 3-7, 4-8)U: (1-5, 2-8, 3-4, 6-7), (1-7, 2-3, 4-8, 5-6)V: (1-5, 2-8, 3-7, 4-6), (1-7, 2-6, 3-5, 4-8)W: (1-6, 2-8, 3-4, 5-7), (1-7, 2-4, 3-8, 5-6)X: (1-6, 2-8, 3-5, 4-7), (1-7, 2-5, 3-8, 4-6)

Next we connect the endpoints by four segments on the annulus for each combination considering the conditions (ii) to (iv). We note that a segment whose endpoints are on the same side has two choices to place on an annulus, and two segments whose endpoints are on the both sides have relatively three choices to place on annulus as shown in Figure 12. Recall that two segments can not intersect two or more times by condition (iv).

For Case 2A(1-2, 3-4, 5-7, 6-8), fix the segment 6-8 without loss of generality. Then the segment 5-7 has three choices as shown in Figure 13, parallel, right-handed and left-handed to 6-8. For the case that 5-7 is parallel to 6-8, the segment 1-2 has two choices with the condition (iv) that 1-2 and any

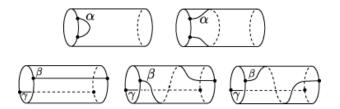


Figure 12: A segment  $\alpha$  whose endpoints are on the same side has two choices to place on the annulus. Two segments  $\beta$  and  $\gamma$  whose endpoints are on the both sides have relatively three choices. We say that  $\beta$  is parallel to  $\gamma$  for the lower left case, right-handed to  $\gamma$  for the lower middle, and left-handed to  $\gamma$  for the lower right.

segment can not intersect twice. In the same way, 3-4 has two choices. Thus we obtain four knot projections 2Aa, 2Ab, 2Ac and 2Ad shown in the upper in Figure 14. The knot projections 2Ab, 2Ac, 2Ad have three disjoint 2-gons and

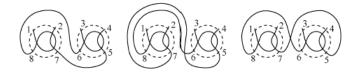


Figure 13: The segment 5-7 with parallel, right-handed and left-handed to the segment 6-8.

a crossing, and therefore have warping degree three or more by Corollary 3.1. The knot projection 2Aa has warping degree two.

Next, for the case that 5-7 is right-handed to 6-8, we need to place 1-2 and 3-4 so that the result is a reduced knot projection. We obtain two knot projections satisfying the conditions (ii) to (iv), 2Ae and 2Af, shown in Figure 14. They have a 3-gon on the annulus, and have warping degree three or more. For the case that 5-7 is left-handed to 6-8, there are no way to make it reduced with the conditions (ii) to (iv).

In the same way to Case 2A, we obtain knot projections 2Ba, 2Fa and 2Ha, shown in figure 15, satisfying the conditions (ii) - (iv) for Cases 2B, 2F and 2H, respectively. We can see that the warping degrees of 2Ba, 2Fa and 2Ha are all two.

For Case 2C(1-2, 3-5, 4-7, 6-8), there are three choices to place 4-7 and 6-8, similarly to the situation of Figure 13. For the two cases that 4-7 is right-handed or left-handed to 6-8, i.e., 4-7 and 6-8 have a crossing, it can not avoid that the result is reducible or has a 3-gon on the annulus with

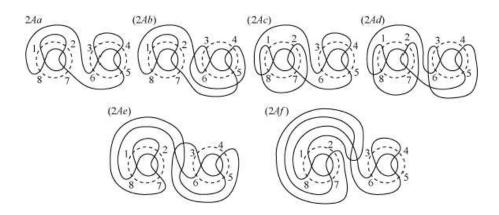


Figure 14: All the knot projections satisfying the conditions (ii) to (iv) for case 2A. Only the knot projection 2Aa has warping degree two.

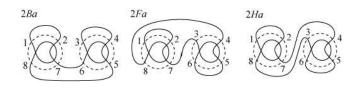


Figure 15: All the knot projections with warping degree two for Cases 2B, 2F and 2H.

the conditions (ii) to (iv), similarly to Case 2A. Hence 4-7 and 6-8 should be parallel. The segments 1-2 and 3-5 have two choices, and one of them creates a 2-gon which is disjoint to the 2-gons in the tangles. Hence 1-2 and 3-5 should be on the side which does not create a 2-gon. Thus we obtain a knot projection 2Ca, shown in Figure 16, which has warping degree two.

In the same way to Case 2C, we obtain one knot projection, shown in Figure 16, satisfying the conditions and without three disjoint 2-gons for Cases 2D, 2E, 2G, 2N, 2R, 2U and 2W. All the knot projections have warping degree two.

For Case 2I(1-3, 2-4, 5-8, 6-7), we can see that every sugment has endpoints on both sides. In particular, the four segments can be placed on the annulus with exactly one crossing. We call segments  $\alpha, \beta, \gamma, \delta$ , where  $\alpha$ and  $\beta$  have a crossing at the minimal placement as shown in Figure 17. Now we enumerate all the possible placements of the segments with the conditions (ii) to (iv). Fix  $\delta$  without loss of generality. Then  $\gamma$  has three choices, parallel, right-handed or left-handed to  $\delta$ . For the case that  $\gamma$  is parallel to  $\delta$ , then  $\beta$  has three choices as well (see Figure 18). For the case that  $\beta$  is parallel to  $\delta$ , then  $\alpha$  has three choices, too. We can place  $\alpha$  with the conditions for the case that

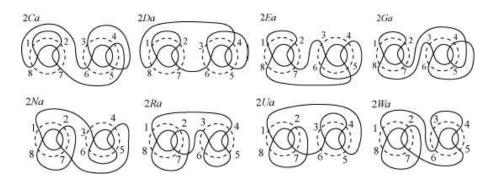


Figure 16: All the knot projections with warping degree two for Cases 2C, 2D, 2E, 2G, 2N, 2R, 2U and 2W.

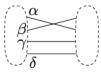


Figure 17: The segments  $\alpha, \beta, \gamma$  and  $\delta$  for Cases 2I, 2J, 2K, 2P, 2S and 2T.

 $\alpha$  is parallel or left-handed to  $\delta$ , whereas we can not for the right-handed case because  $\alpha$  and  $\beta$  cross twice. For the case that  $\beta$  is right-handed to  $\delta$ , we can place  $\alpha$  only with parallel to  $\delta$ , otherwise  $\alpha$  has three crossings. For the case that  $\beta$  is left-handed to  $\delta$ ,  $\alpha$  and  $\beta$  have two mutual crossings or some segments have three or more crossings for the three choices of  $\alpha$ .

For the case that  $\gamma$  is right-handed to  $\delta$ , the segments  $\alpha$  and  $\beta$  must intersect  $\gamma$  or  $\delta$  since the left-side endpoints of  $\alpha$  and  $\beta$  are bounded by  $\gamma$ ,  $\delta$  and the boundary of the right-side tangle. Since  $\gamma$  and  $\delta$  already have a crossing, they can have at most one crossing with  $\alpha$  or  $\beta$ . Hence we have two cases as shown in Figure 19. We can place  $\alpha$  and  $\beta$  satisfying the conditions for the left-hand case, and we can not for the right-hand case without crossing twice.

Finally, for the case that  $\gamma$  is left-handed to  $\delta$ , we obtain one knot projection in the same way to the case that  $\gamma$  is right-handed to  $\delta$ . Thus, we have the five placements of  $\alpha, \beta, \gamma$  and  $\delta$ , shown in Figure 20, and therefore we have five knot projections 2Ia, 2Ib, 2Ic, 2Id and 2Ie, shown in Figure 21 for case 2I. The knot projection 2Ia has a half-curve of length four, and 2Ib and 2Id have three disjoint 2-gons. The knot projection 2Ie has warping degree four, and 2Ic has two.

For Case 2J(1-3, 2-5, 4-8, 6-7), we obtain the five knot projections, shown in Figure 22 from the five connections shown in Figure 20. The knot projection 2Ja has a half-curve of length four. The knot projections 2Jc and

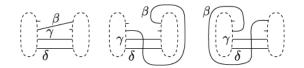


Figure 18: For the case that  $\gamma$  is parallel to  $\delta$ ,  $\beta$  has three choices, parallel, right-handed and left-handed to  $\delta$ .

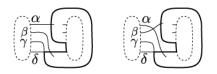


Figure 19: When  $\gamma$  is right-handed to  $\delta$ ,  $\alpha$  and  $\beta$  must intersect with  $\gamma$  or  $\delta$ . Since each segment can have at most two crossings, we have the two situations,  $\alpha$  intersects  $\gamma$  and  $\beta$  intersects  $\delta$ , and  $\alpha$  intersects  $\delta$  and  $\beta$  intersects  $\gamma$ .

2Jd have three disjoint 2-gons. The knot projection 2Jb and 2Je have warping degree three.

For Case 2K(1-3, 2-6, 4-7, 5-8), we obtain the five knot projections, shown in Figure 23 from the connections shown in Figure 20. The knot projection 2Ka has a half-curve of length four. The knot projections 2Kc and 2Ke have three disjoint 2-gons. The knot projections 2Kb and 2Kd have warping degree three.

For Case 2P(1-4, 2-6, 3-8, 5-7), we obtain the five knot projections, shown in Figure 24 from the connections shown in Figure 20. The knot projections 2Pa, 2Pb and 2Pd have three disjoint 2-gons. The knot projection 2Pc has warping degree three, and 2Pe has four.

For Case 2S(1-5, 2-4, 3-8, 6-7), we obtain the five knot projections, shown in Figure 25 from the connections shown in Figure 20. The knot projections 2Sa, 2Sc and 2Se have three disjoint 2-gons. The knot projection 2Sb has warping degree three, and 2Sd has four.

For Case 2T(1-5, 2-6, 3-8, 4-7), we obtain the five knot projections, shown in Figure 26 from the connections shown in Figure 20. The knot projection 2Ta has a half-curve of length four, and the other knot projections have three disjoint 2-gons.

For Case 2L(1-3, 2-6, 4-8, 5-7), we obtain the seven knot projections, shown in Figure 27, in the same way to Case 2*I*. More throughly, let  $\delta$ ,  $\gamma$ ,  $\beta$ ,  $\alpha$  be the segments 4-8, 5-7, 2-6, 1-3, respectively. Fix  $\delta$  without loss of generality. We

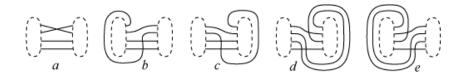


Figure 20: The five placements a to e of the segments  $\alpha, \beta, \gamma$  and  $\delta$  satisfying the conditions (ii) to (iv).

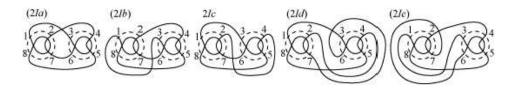


Figure 21: The knot projections obtained by the placements a to e for Case 2I. The knot projection 2Ia belongs to Case 1. Only the knot projection 2Ic has warping degree two.

denote by  $\delta(\gamma) = p, r, l$  when a segment  $\gamma$  is parallel, right-handed, left-handed to  $\delta$ , respectively. We represent the status of  $\gamma, \beta$  and  $\alpha$  to  $\delta$  by  $(\delta(\gamma), \delta(\beta), \delta(\alpha))$ . When  $(\delta(\gamma), \delta(\beta), \delta(\alpha)) = (p, p, p), (p, r, r), (p, l, l), (r, r, p), (r, p, r), (l, l, p)$  or (l, p, l),we can place the segments satisfying the conditions (ii) to (iv), as shown in Figure 27. For the other 20 statuses, it is inevitable that some segments have three or more crossings.

The knot projection 2La has a half-curve of length four. The knot projections 2Lc, 2Ld and 2Lg have three disjoint 2-gons, and 2Lb and 2Lf have a 4-gon on the annulus. The knot projection 2Le has warping degree three.

For Case 2M(1-3, 2-8, 4-6, 5-7), fix 5-7 without loss of generality. Then 1-3 has three choices. For the two cases that 1-3 and 5-7 have a crossing, it is inevitable that the result is reducible with the conditions. Hence 1-3 should be parallel to 5-7. Since 2-8 and 4-6 have two choices, we have four knot projections, 2Ma, 2Mb, 2Mc and 2Md, shown in Figure 28. The knot projections 2Md has warping degree two. The others have three disjoint 2-gons.

In the same way to Case 2M, we obtain four knot projections, shown in Figure 29 for Cases 2Q, 2V and 2X. The knot projections 2Qc, 2Vd, 2Xc have warping degree two, and the others have three disjoint 2-gons.

For Case 2O(1-4, 2-5, 3-8, 6-7), fix 6-7 without loss of generality. Then 3-8 has three choices. For the case that 3-8 is parallel to 6-7, 2-5 has three choices. If 2-5 is left-handed to 6-7, then 2-5 has three or more crossings. Hence 2-5 should be parallel or right-handed to 6-7. Thus we obtain the knot

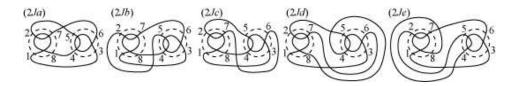


Figure 22: All the knot projections obtained by the placements a to e for Case 2J. The knot projection 2Ja belongs to Case 1. No knot projections have warping degree two except 2Ja.

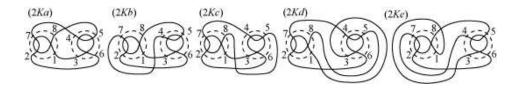


Figure 23: All the knot projections obtained by the placements a to e for Case 2K. The knot projection 2Ka belongs to Case 1. No knot projections have warping degree two except 2Ka.

projections 2Oa, 2Ob, 2Oc, 2Od and 2Oe shown in Figure 30 for the case that 3-8 is parallel to 6-7. The knot projections 2Oa, 2Ob, 2Od and 2Oe have a 3-gon on the annulus. The knot projection 2Oc has warping degree three.

For the case that 3-8 is right-handed to 6-7, if 2-5 is parallel to 6-7, then 3-8 has three or more crossings. If 2-5 is right-handed to 6-7, then 3-8 has three or more crossings with any placement of 1-4. If 2-5 if left-handed to 6-7, then 2-5 has three or more crossings.

For the case that 3-8 is left-handed to 6-7, if 2-5 is left-handed to 6-7, then 2-5 have three or more crossings with any placement of 1-4. Hence 2-5 should be parallel or right-handed to 6-7. Thus we obtain the knot projections 2Of, 2Og, 2Oh, 2Oi, 2Oj. The knot projection 2Of has three disjoint 2-gons, and the others have a 3-gon in the annulus.

**Case 3**: In this case, P has a tangle T shown in Figure 31 which includes a half-curve of length two. The outer of the tangle T forms a 2-tangle, say  $\overline{T}$ , satisfying the following conditions:

- (i) The result of connecting is a reduced knot projection.
- (ii) Any segment in  $\overline{T}$  does not have a self-crossing.
- (iii) Each segment in  $\overline{T}$  has at most three crossings.

We have the condition (ii) to exclude Cases 1 and 2. Note that if a segment of  $\overline{T}$  has a self-crossing,  $\overline{T}$  includes a half-curve whose length is defined by Corollary

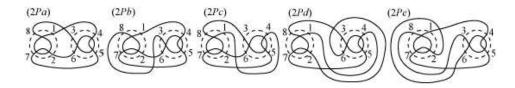


Figure 24: All the knot projections obtained by the placements a to e for Case 2P. No knot projections have warping degree two.

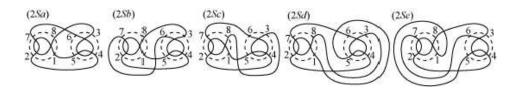


Figure 25: All the knot projections obtained by the placements a to e for Case 2S. No knot projections have warping degree two.

2.8. We have condition (iii) in the same way to the condition (iii) in Case 2.

From the condition (i), we have the two connections (1 - 2, 3 - 4) and (1 - 3, 2 - 4). We have the four knot projections in Figure 32 which satisfy the conditions. The knot projections 3A and 3B have warping degree one. The knot projections 3C, 3D and 3E have a half-curve of length four.

In conclusion, we have the following.

**Proposition 3.2.** All the reduced knot projections of warping degree two are the 16 knot projections shown in Figure 33.

It is well-known that each reduced alternating diagram is a minimal diagram of an alternating knot, and furthermore each minimal diagram of a prime alternating knot is an alternating diagram as Tait's first conjecture, solved by Kauffman ([2]), Murasugi ([5]) and Thistlethwaite ([11]). We prove Theorem 1.1.

Proof of Theorem 1.1. All the reduced knot projections of warping degree two are listed in Figure 33. From the knot projection 1Aa, we obtain a minimal diagram of  $5_1$  as an alternating diagram D with |D| = 1Aa. From the knot projection 1Bb, we obtain a minimal diagram of  $5_2$ . From the knot projection 1Ah, we obtain a minimal diagram of  $6_1$ . From the knot projections 1Ab, 1Bdand 1Ca, we obtain a minimal diagram of  $6_2$ . From the knot projections 1Baand 1Cb, we obtain a minimal diagram of  $6_3$ . From the knot projection 1Ch, we obtain a minimal diagram of  $7_6$ . From the knot projections 1Ad and 1Cd,

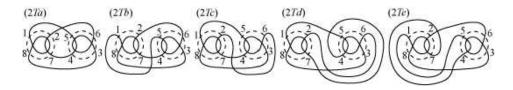


Figure 26: All the knot projections obtained by the placements a to e for Case 2T. The knot projection 2Ta belongs to Case 1. No knot projections have warping degree two except 2Ta.

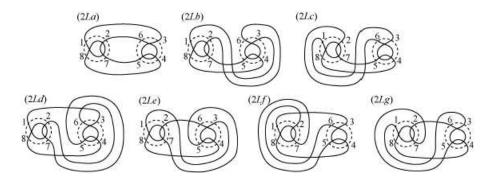


Figure 27: All the knot projections with possible placements for Case 2L. The knot projection 2La belongs to Case 1. No knot projections have warping degree two except 2La.

we obtain a minimal diagram of  $7_7$ . From the knot projection 2Ic, we obtain a minimal diagram of  $8_{12}$ . From the knot projection 1Cc, we obtain a minimal diagram of  $8_{18}$ . From the other knot projections, we obtain minimal diagrams of composite knots. Hence, all the prime alternating knots of minimal warping degree two are the above nine knots.

Now, we have obtained all the prime alternating knots of minimal warping degree one and two, and we have the following.

Corollary 3.3. We have the following:

 $\begin{array}{l} (1) \ md(3_1) = md(4_1) = 1 \\ (2) \ md(5_1) = md(5_2) = 2 \\ (3) \ md(6_1) = md(6_2) = md(6_3) = 2 \\ (4) \ md(7_i) = 3 \ for \ 1 \le i \le 5 \\ (5) \ md(7_6) = md(7_7) = 2 \\ (6) \ md(8_j) = 3 \ for \ 1 \le j \le 11 \ or \ 13 \le j \le 17 \\ (7) \ md(8_{12}) = md(8_{18}) = 2 \\ (8) \ md(K) \ge 3 \ for \ any \ prime \ alternating \ knot \ K \ with \ c(K) \ge 9 \end{array}$ 

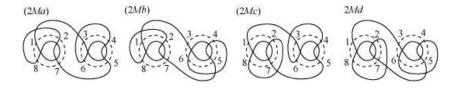


Figure 28: All the knot projections satisfying the conditions for Case 2J. Only the knot projection 2Md has warping degree two.

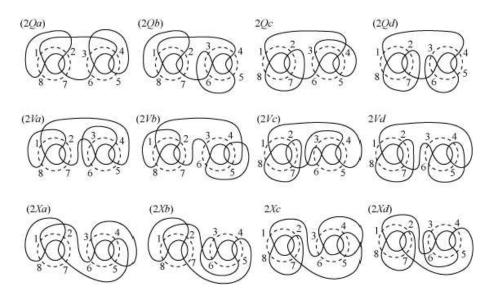


Figure 29: All the knot projections satisfying the conditions for Cases 2Q, 2V and 2X. Only the knot projections 2Qc, 2Vd and 2Xc have warping degree two.

*Proof.* (1) is shown in [1]. (2), (3), (5), (7) and (8) follow from Theorem 1.1. (4) and (6): Let *D* be an oriented minimal diagram of a prime alternating knot *K*. Since *D* is alternating, d(D) + d(-D) = c(D) - 1 holds (Theorem 1.3 in [9]), i.e., d(D) + d(-D) = c(K) - 1 holds. If c(K) = 7 and md(K) > 2, we have d(D) = d(-D) = 3 from d(D) + d(-D) = 6 and  $d(D), d(-D) \ge 3$ . If c(K) = 8 and md(K) > 2, we have d(D) = 3 and d(-D) = 4 or d(D) = 4 and d(-D) = 3 from d(D) + d(-D) = 7 and  $d(D), d(-D) \ge 3$ . □

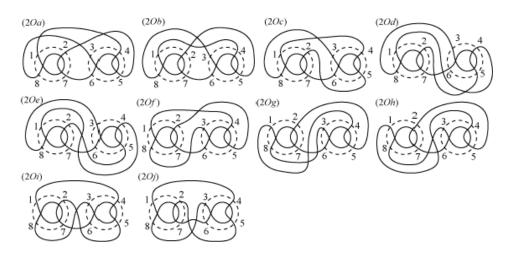


Figure 30: All the knot projections satisfying the conditions for case 2*O*. No knot projections have warping degree two.



Figure 31: For Case 3, a knot projection P has a tangle of a half-curve of length two, and there are no disjoint tangles of a half-curve.

# 4 Estimation of the warping degree of a knot projection by r-factors

In this section, we define and discuss the "r-factor" to improve Corollary 3.1 and give an estimation for the warping degree of a knot projection. Let P be a knot projection, and let c be a crossing of P. We denote the pair of P and c by  $P^c$ . A set S of regions of P is an r-factor of  $P^c$  when S satisfies the following three conditions: (i) each crossing of P except c is on the boundary of one of the regions in S, (ii) the crossing c is not on the boundary of any region in S, (iii) all the regions in S are disjoint. Some examples are shown in Figure 34. We note that some knot projections have no r-factor with any crossing. For example, see the knot projection P in Figure 35. Take any crossing c without loss of generality by the symmetry of the knot projection P. We need the region  $R_1$  or  $R_2$  to cover the crossing  $c_1$ . If we choose  $R_1$ , we can not choose  $R_2, R_4$ and  $R_5$ . If we choose  $R_2$ , we can not choose  $R_1, R_2, R_4, R_5$  and  $R_6$ . Thus we can not cover all crossings. Hence P has no r-factors. In this section, we show the following.

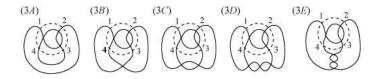


Figure 32: All the knot projections obtained from the tangle in Figure 31 by connecting the segments satisfying the conditions for Case 3. The knot projections 3A and 3B have warping degree one. The other knot projections belong to Case 1.

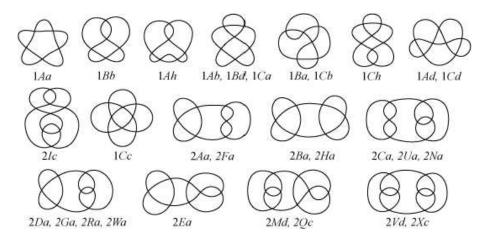


Figure 33: All the reduced knot projections with warping degree two.

**Theorem 4.1.** Let P be a knot projection without 1-gons, and let c be a crossing of P. If a set of n regions of P consisting of  $k_1$ -gon,  $k_2$ -gon, ...,  $k_n$ -gon is an r-factor of  $P^c$ , the following inequality holds:

$$n \le d(P) \le k_1 + k_2 + \dots + k_n - n.$$

For example, we have  $1 \le d(P) \le 3$  from the r-factor of  $P^{c_1}$  in Figure 34. We have  $2 \le d(R) \le 5$  from the r-factor of  $R^{c'}$  in Figure 34.<sup>4</sup> In particular, for the case that  $k_1 = k_2 = \cdots = k_n = 2$ , we have the following.

**Corollary 4.2.** Let P be a knot projection without 1-gons. If P has an r-factor of  $P^c$  which consists of n 2-gons for a crossing c, then d(P) = n.

 $<sup>^{4}</sup>$ An alternating diagram obtained from R has warping degree 2 and 5 for each orientation.

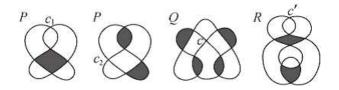


Figure 34: The r-factors of  $P^{c_1}, P^{c_2}, Q^c$  and  $R^{c'}$ .

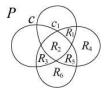


Figure 35: The knot projection P has no r-factors with any crossing.

For example,  $P^{c_2}$  and  $Q^c$  in Figure 34 has an r-factor consisting of 2-gons, and we obtain d(P) = 2 and d(Q) = 4. To prove Theorem 4.1, we show the following lemma.

**Lemma 4.3.** Let D be an oriented alternating knot diagram which has a k-gon and a crossing c which is not on the k-gon. If we take a base point b just before an over-crossing of c, then the k-gon has at most k - 1 warping crossing points of  $D_b$  on the boundary.

*Proof.* Let T be a k-tangle which bounds a regular neighborhood of the k-gon. Since T has k crossings, it is obvious that T has at most k warping crossing points of  $D_b$ . Let S be the segment of T such that we encounter S first from b. Two crossings belong to S, one over-crossing and one under-crossing. The over-crossing is not a warping crossing point of  $D_b$ . Hence T has at most k-1warping crossing points of  $D_b$ .

We show Theorem 4.1.

Proof of Theorem 4.1. Let D be an oriented alternating knot diagram with |D| = P and d(D) = d(P). From Corollary 3.1 and Lemma 4.3, we have  $n \le d(D) \le (k_1 - 1) + (k_2 - 2) + \dots + (k_n - 1)$ .

From Corollary 4.2, we have the following corollary.

**Corollary 4.4.** (1) Let P be a knot projection represented by the Conway notation with a positive odd integer k. Then d(P) = (k-1)/2.

(2) Let P be a knot projection represented by the Conway notation with two integers lm, where l is a positive even integer and m is a positive odd integer. Then d(P) = l/2 + (m-1)/2.

*Proof.* For both cases (1) and (2), P has an r-factor consisting of 2-gons with a crossing.

From Corollary 4.4, we obtain md(K) = (k-1)/2 for a (2, k)-torus knot K and md(L) = (m+1)/2 for a twist knot L with c(L) = m+2. Remark that each (2, k)-torus knot and twist knot has a unique minimal diagram (see, for example, [8]).

## Acknowledgment

The author is deeply grateful to Slavik Jablan for valuable discussions on the minimal warping degree.

#### References

- S. Jablan and A. Shimizu, On the warping sum of knots, J. Knot Theory Ramifications 27 (2018), 1843002 [8 pages].
- [2] L. Kauffman, State models and the Jones polynomial, Topology 26 (1987), 395–407.
- [3] A. Kawauchi, Lectures on knot theory (in Japanese), Kyoritsu shuppan Co. Ltd, 2007.
- [4] W. B. R. Lickorish and K. C. Millett, A polynomial invariant of oriented links, Topology 26 (1987), 107–141.
- [5] K. Murasugi, Jones polynomials and classical conjectures in knot theory, Topology 26 (1987), 187–194.
- [6] K. Murasugi, Knot theory and its applications (Birkhäuser, 1996).
- [7] M. Ozawa, Ascending number of knots and links, J. Knot Theory Ramifications 9 (2010), 15–25.
- [8] A. Shimizu, Region crossing change is an unknotting operation, J. Math. Soc. Japan 66 (2014), 693–708.
- [9] A. Shimizu, The warping degree of a knot diagram, J. Knot Theory Ramifications 19 (2010), 849–857.

- [10] A. Shimizu, The warping polynomial of a knot diagram, J. Knot Theory Ramifications 21 (2012), 1250124.
- [11] M. Thistlethwaite, A spanning tree expansion of the Jones polynomial, Topology 26 (1987), 297–309.