# Large Kernel Polar Codes with efficient Window Decoding

Fariba Abbasi, Student Member, IEEE and Emanuele Viterbo, Fellow, IEEE

Abstract—Window decoding is useful for decoding polar codes defined by kernels that do not have Arıkan's original form. We modify arbitrary polarization kernels of size  $2^t \times 2^t$  to reduce the time complexity of window decoding. This modification is based on the permutation of the columns of the kernel. This method is applied to some of the kernels constructed in the literature of size 16 and 32, with different error exponents and scaling exponents such as eNBCH kernel. It is shown that this method reduces the complexity of the window decoding significantly without affecting the performance.

# I. INTRODUCTION

Polar codes, introduced by Arıkan [1], are the first family of capacity-achieving codes with low complexity successive cancellation (SC) decoder. However, the performance of the polar codes at finite block lengths is not comparable with the state of art codes, due to (i) sub-optimality of the SC decoder and (ii) imperfectly polarized bit-channels resulted from 2 × 2 Arıkan's polarization kernel. To solve the second problem, [3] first proposed to replace Arikan's kernel with a larger matrix with a better polarization rate. Later, different binary and nonbinary linear and non-linear kernels with different polarization properties have been constructed in [4]-[6]. However, applying the classical SC decoder to these kernels is not practical, due to high decoding complexity. In [7], Trifonov used a window decoder for polar codes constructed with non-binary Reed-Solomon (RS) kernels [4]. In [9] the window decoder, offering further complexity reduction, was applied on some large binary kernels. The Window decoder exploits the relationship between arbitrary kernels and the Arıkan's kernel. However, the complexity of the window decoder for any arbitrarily large kernel (e.g. eNBCH kernels, [8], [16]) is too high for practical implementation.

A heuristic construction was proposed in [12] for binary kernels of dimension 16, which minimizes the complexity of the window decoder and achieves the required rate of polarization. The authors achieved these goals by applying some elementary row operations on Arikan's kernel. However, a systematic design of large kernels with the required polarization properties, which admit low-complexity decoder, is still an open problem.

In this paper, we modify some arbitrary  $2^t \times 2^t$  large kernels with good prolarization rates, to reduce the complexity of the window decoder. This modification is based on the search through  $(2^t)!$  column permutations of the kernel which do

The authors are with the Department of Electrical and Computer Systems Engineering (ECSE), Monash University, Melbourne, VIC3800, Australia. Email: {fariba.abbasi, emanuele.viterbo}@monash.edu. These authors' work was supported by the Australian Research Council under Discovery Project ARC DP160100528.

not affect its polarization properties [5]. Since exploring all possible permutations is not practical, we propose a sub-optimal algorithm to reduce the search space significantly and find good column permutations independently of the structure of the original kernel. Then, we apply our algorithm to the kernels of size 16 and 32 constructed in the literature with higher error exponents.

Our proposed algorithm is independent of the structure of the original kernel and can be used to tackle the first and second open problems. The important contribution of our algorithm is that it can systematically be applied to any arbitrary kernel with a good polarization rate, and it significantly reduces the complexity of the window decoder.

Recently, in an independant work, authors in [16] also suggested a suboptimal search algorithm of column permutations to reduce the complexity of the Viterbi algorithm for eNBCH kernels. This algorithm specifically takes advantage of eNBCH structure for reducing the search space. However, the complexity of eNBCH kernels with Viterbi algorithm is still high for practical applications.

# II. BACKGROUND

In this section, after providing a brief background about the *channel polarization* of the polar codes constructed with large kernels and about *successive cancellation* (SC) decoder, we review the conventional reduced-complexity *window decoder* for decoding these kernels.

# A. Polar Codes

Consider a binary input discrete memoryless channel (B-DMC)  $W: X \to \mathcal{Y}$  with input alphabet  $X = \{0, 1\}$ , output alphabet  $\mathcal{Y}$ , and transition probabilities W(y|x), where  $x \in X$ ,  $y \in \mathcal{Y}$  and W(y|x) is the conditional probability, the channel output y given the transmitted input x. An  $(N = l^n, k)$  polar code based on the  $l \times l$  polarization kernel K is a linear block code generated by k rows of  $G_n = K^{\otimes n}$ , and  $\otimes n$  is n-times Kronecker product of matrix with itself. In order to polarize, none of the column permutations of the kernel K should result in an upper triangular matrix. Note that Arikan's polarization kernel,  $F_2 = \begin{pmatrix} 1 & 0 \\ 1 & 1 \end{pmatrix}$ , is a special case of the polarization kernel K.

By encoding the binary input vector  $u_0^{n-1}$  as  $c_0^{n-1} = u_0^{n-1}G_n$ , it was shown in [3] that the transformation  $G_n$  splits the B-

DMC channel W(y|x) into  $N = l^n$  subchannels

$$\begin{split} W_{n,K}^{(i)}(u_0^i|y_0^{N-1}) &= \frac{W_{n,K}^{(i)}(y_0^{N-1},u_0^{i-1}|u_i)}{2W(y_0^{N-1})} \\ &= \sum_{u_{i+1}^{N-1} \in \mathbb{F}_2^{N-i-1}} \prod_{i=0}^{N-1} W((u_0^{N-1}G_n)_i|y_i) \end{split} \tag{1}$$

with capacities converging to 0 or 1 as  $N \to \infty$ , where  $\mathbb{F}_2$  is the binary field. Let's denote by  $\mathcal{F}$  the set of the indices of subchannels with the lowest reliabilities. Then, setting  $|\mathcal{F}| = N - k$  entries of the input vector  $u_0^{N-1}$  to zero (frozen bits) and using the remaining entries to the information bits payload, will provide almost error-free communication.

At the decoder side, the successive cancellation (SC) decoder first computes the i-th log likelihood ratio (LLR) in each step i, according to the following formula:

$$S_n^{(i)}(u_0^{i-1}, y_0^{N-1}) \stackrel{\Delta}{=} \ln \frac{W_{n,K}^{(i)}(u_0^{i-1}, u_i = 0 | y_0^{N-1})}{W_{n,K}^{(i)}(u_0^{i-1}, u_i = 1 | y_0^{N-1})}, \tag{2}$$

and then it sets the estimated bit  $\hat{u}_i$  to the most likely value according to the following rule:

$$\hat{u}_{i}(\hat{u}_{0}^{i-1}, y_{0}^{N-1}) = \begin{cases} u_{i} & \text{if } i \in \mathcal{F} \\ 0, & \text{if } i \in \mathcal{F}^{C} & S_{n}^{(i)}(u_{0}^{i-1}, y_{0}^{N-1}) \ge 0 \\ 1, & \text{if } i \in \mathcal{F}^{C} & S_{n}^{(i)}(u_{0}^{i-1}, y_{0}^{N-1}) < 0. \end{cases}$$

The complexity of this decoder for a polarization kernel K of dimension  $l \times l$  is  $O(2^l N \log_l N)$ . Methods for marginally reducing this complexity were proposed in [10] and [11]; however, even for small l this is still not practical.

## B. Window Decoding

This method, introduced in [7], reduces the complexity of SC decoding without any performance loss. It achieves this goal by exploiting the relationship between the given kernel K and Arıkan's kernel  $(K_A = F_2^{\otimes t})$ .

If we write the  $l \times l$   $(n = \tilde{1})$  polarization kernel K with  $l = 2^t$  as a product of the Arikan's kernel with another matrix T,  $K = TK_A$ , then encoding is given by  $c_0^{l-1} = v_0^{l-1}K_A$  and we have  $c_0^{l-1} = u_0^{l-1}K$ , where  $u_0^{l-1} = v_0^{l-1}T^{-1}$  (see Fig. 1). Now, it

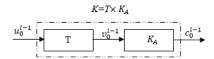


Fig. 1: Encoder block diagram

is possible to reconstruct  $u_0^i$  from  $v_0^{\tau_i}$  where  $\tau_i$  is the position of the last non-zero bit in the i-th row of  $T^{-1}$ . The relation between the vectors  $v_0^{l-1}, u_0^{l-1}$  can be written as

$$\theta'(u_{l-1},\ldots,u_1,u_0,v_0,v_1,\ldots,v_{l-1})^{tr}=0.$$

where  $\theta' = (S|I)$  and S is the  $l \times l$  matrix obtained by transposing matrix T and reversing the order of the columns. Applying row operations can transform matrix  $\theta'$  into a

minimum-span form  $\theta$ , such that the *i*-th row starts in the *i*-th column, and ends in column  $z_i$ , where all  $z_i$ s are distinct. If we denote  $j_i = z_{l-1-i} - l$  and  $h_i = \max_{0 \le i' \le i} j_{i'}$ , one can express  $u_i$  as

$$u_{i} = \sum_{s=0}^{i-1} u_{s} \theta_{l-1-i,l-1-s} + \sum_{t=0}^{j_{i}} v_{t} \theta_{l-1-i,l+t}.$$
 (4)

As a result, the *i*-th bit channel of kernel K in terms of the  $h_i$ -th bit channel of kernel  $K_A$  is

$$W_{1,K}^{(i)}(u_0^i|y_0^{l-1}) = \sum_{v_{D_i} \in \{0,1\}^{|D_i|}} W_{1,K_A}^{(h_i)}(v_0^{h_i}|y_0^{l-1})$$

$$= \sum_{v_{D_i} \in \{0,1\}^{|D_i|}} \sum_{v_{h+1}^{l-1}} W_{1,K_A}^{(l-1)}(v_0^{l-1}|y_0^{l-1}),$$
(5)

where  $D_i = \{0, 1, ..., h_i\} \setminus \{j_0, j_1, ..., j_i\}$  is the decoding window and  $|D_i| = h_i - i$ . Note that the set of the vectors  $v_0^{h_i}$  in (5) satisfies (4).

In particular, (4) and (5) imply that given the previous decoded bits  $\hat{u}_0^{i-1}$ , one can decode  $u_i$  by using the SC decoder and calculating the transition probabilities  $W_{1,K_A}^{(h_i)}(v_0^{h_i}|y_0^{l-1})$  for all  $2^{|D_l|}$  values of  $v_{D_l}$ , corresponding to the input bits in  $v_0^{h_i}$  that are not decoded yet. Then, for the evaluation of (2), one needs  $2^{|D_l|+1}$  operations for both  $W_{1,K}^{(i)}(u_0^{i-1},u_i|y_0^{N-1})$  for i-th bit channel of the kernel K. Thus, the  $|D_i|$ 's determine the window decoding complexity, [7].

Following [13], (5) is approximated as

$$\begin{split} \widetilde{W}_{1,K}^{(i)}(u_0^i|y_0^{l-1}) &= \max_{v_{D_i} \in \{0,1\}^{|D_i|}} \widetilde{W}_{1,K_A}^{(h_i)}(v_0^{h_i}|y_0^{l-1}) \\ &= \max_{v_{D_i} \in \{0,1\}^{|D_i|}} \max_{v_{h_i+1}^{l-1}} W_{1,K_A}^{(l-1)}(v_0^{l-1}|y_0^{l-1}). \end{split} \tag{6}$$

As a result, the output LLRs  $S_1^{(i)}$ , i = 0, ... l - 1 in (2), can be approximated by:

$$\begin{split} \widetilde{S}_{1}^{(i)} &= \ln \frac{\widetilde{W}_{1,K}^{(i)}(u_{0}^{i-1},u_{i}=0|y_{0}^{l-1})}{\widetilde{W}_{1,K}^{(i)}(u_{0}^{i-1},u_{i}=1|y_{0}^{l-1})} \\ &= \max_{v_{D_{i}} \in \mathcal{Z}_{i,0}} \ln \widetilde{W}_{1,K_{A}}^{(h_{i})}(v_{0}^{h_{i}}|y_{0}^{l-1}) - \max_{v_{D_{i}} \in \mathcal{Z}_{i,1}} \ln \widetilde{W}_{1,K_{A}}^{(h_{i})}(v_{0}^{h_{i}}|y_{0}^{l-1}) \\ &= \max_{v_{D_{i}} \in \mathcal{Z}_{i,0}} R(v_{0}^{h_{i}}|y_{0}^{l-1}) - \max_{v_{D_{i}} \in \mathcal{Z}_{i,1}} R(v_{0}^{h_{i}}|y_{0}^{l-1}), \end{split}$$

where  $\mathcal{Z}_{i,b} = \{v_{D_i}|v_{D_i} \in \{0,1\}^{|D_i|}, \text{ where } u_i = b\}$  and  $R(v_0^{h_i}|y_0^{l-1})$  is the log-likelihood of a path  $v_0^{h_i}$  and it can be obtained according to [14] as

$$\begin{split} R(v_0^{h_i}|y_0^{l-1}) &= \ln \widetilde{W}_{1,K_A}^{(h_i)}(v_0^{h_i}|y_0^{l-1}) \\ &= R(v_0^{h_i-1}|y_0^{l-1}) + \tau(S_t^{(h_i)}(v_0^{h_i-1},y_0^{l-1}),v_{h_i}), \end{split} \tag{8}$$

where

$$\tau(S, \nu) = \begin{cases} 0, & \operatorname{sgn}(S) = (-1)^{\nu} \\ -|S|, & \text{otherwise.} \end{cases}$$
 (9)

is the penalty function  $^{1}$  and  $S_{t}^{(h_{i})}(v_{0}^{h_{i}-1},y_{0}^{l-1})$  is the modified log-likelihood ratio defined as

$$S_{t}^{(h_{i})}(v_{0}^{h_{i}-1}, y_{0}^{l-1}) = \ln \frac{\widetilde{W}_{t, K_{A}}^{(h_{i})}(v_{0}^{h_{i}-1}, v_{h_{i}} = 0|y_{0}^{l-1})}{\widetilde{W}_{t, K_{A}}^{(h_{i})}(v_{0}^{h_{i}-1}, v_{h_{i}} = 1|y_{0}^{l-1})},$$
(10)

The recursive expressions for the modified log-likelihood ratio of the *i*-th bit channel for  $\lambda = 1, 2, ..., t$  can be obtained as

$$S_{1}^{(2i)}(v_{0}^{2i-1}, y_{0}^{l-1}) = Q(a, b),$$
 (11)

$$S_{\lambda}^{(2i)}(v_0^{2i-1}, y_0^{l-1}) = Q(a, b),$$

$$S_{\lambda}^{(2i+1)}(v_0^{2i-1}, y_0^{l-1}) = P(a, b, v_{2i}),$$
(12)

where  $a = S_{\lambda-1}^{(i)}(v_{0,e}^{2i-1} \oplus v_{0,o}^{2i-1}, y_{0,e}^{l-1})$  ,  $b = S_{\lambda-1}^{(i)}(v_{0,o}^{2i-1}, y_{0,e}^{l-1})$ ,  $Q(a,b) = \operatorname{sgn}(a)\operatorname{sgn}(b)\min(|a|,|b|)$ ,  $P(a,b,c) = (-1)^c a + b$ and  $m = 2^{\lambda}$ . Note that these expressions are the same as the min-sum approximation of the list SC algorithm [2].

In this paper, we use the approximated LLR formula in (7) to implement the SC decoder. The approximate complexity (AC) of the LLR domain implementation of the window decoder for the kernel K of size l is

$$\psi(K) = \sum_{i=0}^{l-1} \phi(i) \quad \text{where}$$

$$\phi(i) = \begin{cases} 2^{|D_i|+1} - 1 + \Lambda(i) & \text{if } h_i > h_{i-1} \& |D_i| > 0 \\ C_i & \text{if } h_i > h_{i-1} \& |D_i| = 0 \\ 1 & \text{if } h_i = h_{i-1}, \end{cases}$$
(13)

with  $\Lambda(i) = \sum_{h=h_{i-1}+1}^{h_i} 2^{(h+B(h)-i)}$ ,  $B(h) = \log_2(C+1)$  where C is the computational cost of a bit channel of  $K_A$ , [12]. For the *i*-th bit channel, let s be the largest integer such that  $2^{s}$ divides *i*, then  $C = C_i = 2^{s+1} - 1$  and  $C_0 = 2^t - 1$ .

### III. PROPOSED ALGORITHM

In this section, we propose an algorithm to modify large kernels to reduce the complexity of the window decoding. First, we explain the motivation and the intuition behind our method. Then, we present the algorithm which achieves this goal.

As it is stated in Section II, the size of the window,  $|D_i| = h_i - i$ , determines the complexity of the window decoder, when  $h_i > h_{i-1}$ . Tables II and III show  $|D_i|$ s for each of the kernels  $K_{\text{eNBCH}}$ ,  $K_{\text{L}}$  and  $K_{\text{F}}$  constructed in [8], [6] and [5], respectively. These tables show that the size of window for some of the bit channels is very large. One solution to this problem is to modify the kernel K to reduce the size of the window, without altering the polarization properties of the kernel. Column permutation of the kernel K does not affect its polarization properties, [5]. However, finding the best permutation by exploring all l! cases is not practical and a method for reducing the size of the search space is needed. On the other hand, there are many permuted kernels that have the same  $h_i$ , resulting in the same complexity. However, reducing the search space to the permutations that result in the unique  $h_i$ 's is not trivial. One suboptimal method is to limit our search to the permuted kernels that result in matrix T with as many rows with only one non-zero element. This implies that in the new column permuted kernel K', we want to have as many rows from  $K_A$  as possible. A threshold,  $M_t$ , to satisfy this rule will reduce the search space significantly.  $M_t$ is the maximum possible rows that the kernel K can have from  $K_A$ . After finding the permutations which satisfy this rule, we choose the ones which have the minimum complexities based on (13). Although this solution is sub-optimal, it still reduces the search space to a manageable size and finds a permutation that significantly reduces the complexity of window decoding. We refer to the permutations given by the proposed algorithm as good column permutations.

```
Algorithm 1: Finding good column permutation
```

```
input: Kernel K of size l and threshold M_t
   output: Good column permutation \pi and permuted kernel K'
   Define Lists: C, R, M, TmpC, TmpR, TmpM
   [C, R, M] \leftarrow [\{\{\}\}, \{\{1, 2, ..., l\}\}, \{l\}];
                                                                 // Init.
   [TmpC, TmpR, TmpM] \leftarrow [\{\}, \{\}, \{\}]
                                                                  // Init.
   while (C = \{\{\}\}) do
        for i \leftarrow 1 to l do
                                   // find best cand. i-th col.
              foreach [\kappa, \rho, \mu] \in [C, R, M] do
                               // best cand. of (i-1)-th col.
                  CandCol \leftarrow \{1, 2, ..., l\} \setminus [\kappa];
 7
                                                           // Cand. for
                    i-th col.
                  for m \leftarrow 0 to length(CandCol) – 1 do
                            // check all cand. for i-th col.
                        [Cel,Rel,Metric] \leftarrow
                         CalculateMetric (i, CandCol, \kappa, m, \rho, \mu)
10
                        if Metric \geq M_t then
                            PUSH ([Cel, Rel, Metric], [TmpC, TmpR,
11
                            TmpM1):
12
                       end
13
             end
14
15
              if ([TmpC, TmpR, TmpM] = [\{\}, \{\}, \{\}]) then
                  [C, R, M] \leftarrow [\{\{\}\}, \{\{1, 2, \dots, l\}\}, \{l\}];
16
                  goto line 23;
17
18
                   [C, R, M] \leftarrow [TmpC, TmpR, TmpM];
19
20
                   [TmpC, TmpR, TmpM] \leftarrow [\{\}, \{\}, \{\}];
21
              end
        end
22
        M_t \leftarrow M_t - 1;
23
24 end
25 \pi = \arg\min_{\kappa \in \mathbb{C}} \Psi(\kappa(K))
   return K' = \pi(K), \pi
26
   subroutine CalculateMetric (i, CandCol, \kappa, m, \rho, \mu):
27
        Cel \leftarrow (\kappa, CandCol[m]) // append CandCol[m] to \kappa
        SK \leftarrow \{K[\rho][Cel]\}
                                           // List of rows of the
29
          subkernel K[\rho][Cel] (with repetitions)
        SK_A \leftarrow \{K_A[:][1:i]\}
                                            // Set of rows of the
30
          subkernel K_A[:][1:i] (no repetitions)
31
        Metric \leftarrow Calculate Metric with (14) for SK_A and SK
        cnt \leftarrow 0;
                                                              // counter
32
        for j \leftarrow 0 to \mu - 1 do
33
             if SK[j] \in SK_A then
34
35
                  cnt \leftarrow cnt + 1
                  Rel[cnt] \leftarrow \rho[j]
              end
37
38
        end
        return Cel, Rel, Metric;
39
```

Algorithm 1 shows the process of finding good column permutations for an arbitrary kernel K. The inputs to this algorithm are the kernel K of size l and a predefined threshold  $M_t$ . The outputs are good permutations  $\pi$  and the resulting permuted kernel  $K' = \pi(K)$ . In each step, the best candidates for the first (i-1) columns of the partially permuted kernel

<sup>&</sup>lt;sup>1</sup>Note that  $R(\cdot|y_0^{l-1})$  is initialized to 0 for an empty sequence  $v_0^{h_i}$ .

are used to examine all possible candidates for the *i*-th column to determine the best ones based on the following metric,

$$Metric = \sum_{j \in SK} \mathbb{1}_{SK_A}(j), \tag{14}$$

where SK and  $SK_A$  are the sets of some rows of the first i columns of the partially permuted kernel and of  $K_A$ , respectively, and  $\mathbb{I}$  is the indicator function. In other words, for each possible candidate for the i-th column, the variable 'Metric' counts the number of the rows of the partially permuted kernel that can be found in the first i columns of  $K_A$ .

Let's define C as the list of the best candidates for the first (i-1) columns, R as the list of the indices of the rows of the first (i-1) columns of the partially permuted kernel, which belong to the set of the rows of the first (i-1) columns of the kernel  $K_A$ . Let M be the list of the Metrics of the best candidates for the (i-1) columns. Note that for i=1, we assume that  $C = \{\{\}\}$ ,  $R = \{\{1, 2, ..., l\}\}$  and  $M = \{l\}$ .

The proposed algorithm finds the best candidates for the *i*-th column of the partially permuted kernel with the following steps:

- 1) For each  $[\kappa, \rho, \mu] \in [C, R, M]$ , it determines the non yet selected columns as the candidates CandCol for the *i*-th column (line 8). Then, for each of these candidates, it follows the four steps:
  - Appends a candidate from CandCol to κ to obtain Cel, the list of the first i possible columns.
  - Picks each row of the sub-kernel  $K[\rho]$  [Cel] and puts it in the list SK accounting for any repetitions and picks each row of the sub-kernel  $K_A[:]$  [1 : i] and puts it in the  $set\ SK_A$  (without repetitions).
  - Counts the elements of SK belonging to the set  $SK_A$  and stores this number in Metric. Stores the corresponding indices of the rows belonging to set  $SK_A$  in Rel.
  - Compares Metric with the threshold  $M_t$ . If Metric  $\geq M_t$ , it appends Cel to the temporary list TmpC, Rel to TmpR and Metric to TmpM, respectively.
- 2) If there is at least one candidate from CandCol with Metric  $\geq M_t$ , it copies all the collected parameters of these candidates to [C, R, M] to use them for the next column selection; otherwise, it reduces the threshold  $M_t$  and repeats the process from the beginning, with i = 1.

Finally, the algorithm continues this process until it finds the best candidates for all l columns. Then, it outputs the good column permutations, among the candidates in C, which minimize the approximate complexity in (13).

The algorithm significantly reduces the l! search space to the candidates in list C by using the threshold  $M_t$  and the Metric (14). Then, it finds the best ones among them.

To find the initial value of the threshold  $M_t$ , we define two multisets, HWK and HWA, containing the Hamming weights of the rows of K and  $K_A$ , respectively. Then,  $M_t$  which is the maximum possible threshold will be  $M_t = |HWK \cap HWA|$ .

Here, we provide an example to illustrate how Algorithm 1 works.

Example. Consider 
$$K = \begin{pmatrix} 1 & 0 & 0 & 0 \\ 1 & 1 & 0 & 0 \\ 0 & 0 & 1 & 0 \\ 1 & 0 & 0 & 1 \end{pmatrix}$$
. Since HWK =

 $\{1, 2, 1, 2\}$ , and HWA =  $\{1, 2, 2, 4\}$ , then  $M_t = 3$ . The initial values for the column candidates, row indices and Metrics are  $C = \{\{\}\}$ ,  $R = \{\{1, 2, 3, 4\}\}$  and  $M = \{4\}$ , respectively. Fig. 2 shows the steps of the algorithm. The values inside the circles are candidates for the *i*-th column (CandCol) and the values on the left and on the right hand-side of the branches are 'Rel' and 'Metric', respectively.

For each i, the algorithm checks all the candidates to find the ones which satisfy the condition Metric  $\geq M_t$ . For this example, two candidates  $\{1,2,4,3\}$  and  $\{1,4,2,3\}$  (blue paths) satisfy this condition. The algorithm reduces the search space from 4! to 2 candidates. Then, it chooses the one which minimizes complexity (13), as the good column permutation.

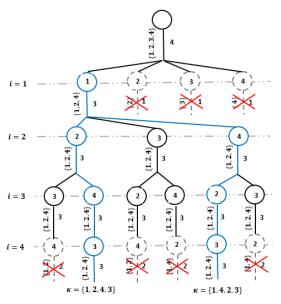


Fig. 2: Example of finding good column permutation for kernel of size 4.

We apply our algorithm to two kernels  $K_{\rm F}$  and  $K_{\rm L}$  of sizes 16 constructed in [5] and [6], respectively, and to the kernels  $K_{\rm eNBCH}$  of sizes 16 and 32, [8]. The error exponents (EE), scaling exponents (SE) and good permutations resulting from our algorithm for these kernels are given in TABLE I. Due to space limitations, for  $K_{\rm eNBCH}$  of size 32, we wrote only one of the good permutations.

Although the proposed algorithm is sub-optimal, we conjecture that the obtained permutations for  $K_{\rm eNBCH}$  may be optimal.

#### IV. ANALYSIS AND SIMULATION RESULTS

In this section, we first analyze the computational complexity of the kernels and compare the complexity of them before and after applying the permutations. Then, we compare their performances and also their real-time complexities with each other and also with the Arıkan's kernel under SC and SCL decoders. Note that for the computational complexity, we use arithmetical complexity as the number of summation and comparison operations to calculate the LLR in (7).

TABLE I: Good permutations found by Algorithm I for different kernels.

Size	Kernel	EE	SE	Permutation
	$K_{\mathrm{eNBCH}}$	0.51828	3.3957	1, 3, 4, 7, 6, 2, 12, 10, 5, 11, 8, 13, 9, 16, 14, 15
16	$K_{ m L}$	0.51828	3.3627	1, 4, 3, 7, 2, 5, 6, 12, 14, 15, 9, 8, 11, 13, 10, 16 1, 4, 3, 7, 2, 5, 6, 16, 14, 15, 9, 8, 11, 13, 10, 12 1, 4, 3, 8, 2, 5, 6, 12, 14, 15, 9, 7, 11, 13, 10, 12 1, 4, 3, 8, 2, 5, 6, 16, 14, 15, 9, 7, 11, 13, 10, 12 1, 4, 3, 12, 2, 5, 6, 7, 14, 15, 9, 16, 11, 13, 10, 8 1, 4, 3, 12, 2, 5, 6, 8, 14, 15, 9, 16, 11, 13, 10, 7 1, 4, 3, 16, 2, 5, 6, 7, 14, 15, 9, 12, 11, 13, 10, 8 1, 4, 3, 16, 2, 5, 6, 8, 14, 15, 9, 12, 11, 13, 10, 7
	$K_{\mathrm{F}}$	0.51828	3.356	16, 12, 14, 10, 8, 4, 6, 2, 15, 11, 13, 9, 7, 3, 5, 1
32	$K_{\mathrm{eNBCH}}$	0.537	3.1221	1, 2, 3, 20, 4, 7, 21, 13, 5, 31, 8, 29, 22, 10, 14, 25, 6, 12, 32, 19, 9, 24, 30, 28,
				23, 27, 11, 18, 15, 16, 26, 17

Tables II and III show  $h_i$  and  $|D_i|$  for each  $i \in \{0, 1, ..., l-1\}$  of the different kernels of sizes 16 and 32 before and after applying the column permutations. The corresponding approximate computational complexities (AC) using the expression (13) as well as the computational complexities (CC) using CSE algorithm proposed in [9] are also given in these tables.

It can be observed that the good column permutations obtained from our algorithm can reduce the maximum size of the window from 12 to 4 for  $K_{\rm eNBCH}$  of size 16, from 7 to 4 for  $K_{\rm F}$ , from 12 to 5 for  $K_{\rm L}$  and from 28 to 17 for  $K_{\rm eNBCH}$  of size 32. As a result, the computational complexity CC of the window decoder after applying the column permutations is reduced from 38089 to 465 for  $K_{\rm eNBCH}$  of size 16, from 1851 to 517 for  $K_{\rm F}$  and from 38089 to 728 for  $K_{\rm L}$  without any performance loss. Also, for  $K_{\rm eNBCH}$  of size 32, the good column permutation results in complexity reduction by factor of 1192, as compared to the original kernel.

Note that after applying column permutation proposed in [16] on  $K_{\rm eNBCH}$  of size 16, Viterbi decoder needs 5019 operations, while using our best permutations for window decoding requires only 446. Indeed, using window decoder for the kernels constructed in [16] requires 3000 and 6714318 operations approximately, while applying Viterbi decoder needs 5019 and 299235 operations, respectively. Moreover, window decoding with the obtained kernels provides much more efficient implementation of kernel processing compared to the algorithm presented in [10]. For example, the algorithm proposed in [10] requires  $16 \times 2487 \times 15 = 596880$  operations for the  $16 \times 16$  kernel  $K_L'$ , while window decoding using the CSE algorithm, for the same kernel, requires only 728, on average.

Fig. 3 illustrates the performance of the (4096, 2048) polar (sub)codes constructed with kernels  $K'_{eNBCH}$  and  $K'_{F}$  of size 16 under SC and SCL decoders over the AWGN channel with BPSK modulation. The construction is based on Monte-Carlo simulations. Note that the column permutation does not alter the polarization behaviours of the kernel, so the performance of kernel K is the same as the performance of kernel K'. It can be seen that polar codes based on kernels  $K'_{F}$ ,  $K'_{eNBCH}$  provide significant performance gain compared to polar codes with Arıkan's kernel. Indeed, kernel  $K'_{F}$  provides better performance compared to  $K'_{eNBCH}$ , due to lower scaling exponent. It can be observed that randomized polar subcodes [15] with  $K'_{eNBCH}$  under SCL with list size L=8 provides approximately the same performance as polar subcodes with

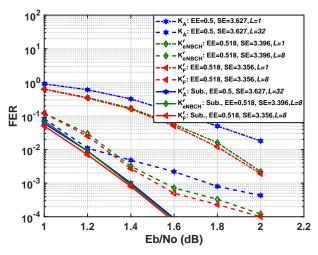


Fig. 3: Performance comparison for polar (sub)codes with N = 4096 and R = 0.5, for different kernels.

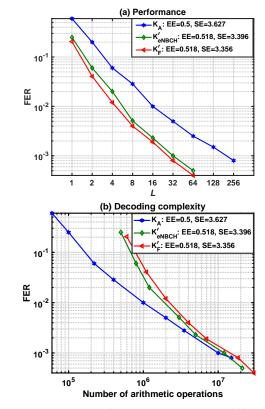


Fig. 4: SCL decoding of polar subcodes with different kernels.

Arıkan's kernel under SCL with L = 32.

Fig. 4 (a) shows the performance of the (4096, 2048) polar subcodes constructed with  $K'_{\text{eNBCH}}$  and  $K'_F$  of size 16 under SCL with different list sizes L at Eb/No=1.25 dB. It can be observed that these kernels need a lower list size to achieve the same performance as  $K_A$ . Moreover,  $K'_F$  performs slightly better than  $K'_{\text{eNBCH}}$  with the same list size L. Fig. 4 (b) shows the actual decoding complexity of the polar subcodes constructed with kernels  $K'_{\text{eNBCH}}$  and  $K'_F$  of size 16 in terms of the number of arithmetical operations (summation and comparison) for different list sizes. It can be observed that

TABLE II: Comparison of different size 16 kernels.

	Kenbch				$K'_{ m eNBCH}$			$K_{ m F}$			$K_{ m F}'$			$K_{ m L}$			$K'_{\rm L}$							
i	$h_i$	$ D_i $	$AC_i$	$CC_i$	$h_i$	$ D_i $	$AC_i$	$CC_i$	$h_i$	$ D_i $	$AC_i$	$CC_i$	$h_i$	$ D_i $	$AC_i$	$CC_i$	$h_i$	$ D_i $	$AC_i$	$CC_i$	$h_i$	$ D_i $	$AC_i$	$CC_i$
0	0	0	15	15	0	0	15	15	0	0	15	15	0	0	15	15	0	0	15	15	0	0	15	15
1	13	12	39793	17326	4	3	97	63	8	7	2673	972	4	3	97	63	13	12	39793	17326	4	3	97	63
2	14	12	24575	20735	4	2	1	1	8	6	1	1	4	2	1	1	14	12	24575	20735	4	2	1	1
3	14	11	1	1	4	1	1	1	8	5	1	1	4	1	1	1	14	11	1	1	4	1	1	1
4	14	10	1	1	8	4	323	127	8	4	1	1	8	4	323	127	14	10	1	1	8	4	323	127
5	14	9	1	1	9	4	63	48	10	5	223	223	9	4	63	48	14	9	1	1	10	5	223	207
6	14	8	1	1	9	3	1	1	12	6	703	575	10	4	95	95	14	8	1	1	10	4	1	1
7	14	7	1	1	10	3	47	47	12	5	1	1	10	3	1	1	14	7	1	1	12	5	351	279
8	14	6	1	1	12	4	175	143	12	4	1	1	12	4	175	143	14	6	1	1	12	4	1	1
9	14	5	1	1	12	3	1	1	12	3	1	1	12	3	1	1	14	5	1	1	12	3	1	1
10	14	4	1	1	12	2	1	1	12	2	1	1	12	2	1	1	14	4	1	1	12	2	1	1
11	14	3	1	1	12	1	1	1	14	3	55	55	12	1	1	1	14	3	1	1	13	2	15	15
12	14	2	1	1	12	0	1	1	14	2	1	1	13	1	7	7	14	2	1	1	13	1	1	1
13	14	1	1	1	14	1	13	13	14	1	1	1	14	1	11	11	14	1	1	1	14	1	11	11
14	14	0	1	1	14	0	1	1	14	0	1	1	14	0	1	1	14	0	1	1	14	0	3	3
15	15	0	1	1	15	0	1	1	15	0	1	1	15	0	1	1	15	0	1	1	15	0	1	1
	CC = 38089 $CC = 465$				CC = 1851 $CC = 517$					CC = 38089			CC = 728											

TABLE III: Comparison of size 32 eNBCH kernels.

	KeN	ВСН		$K'_{eNBCH}$						
i	$h_i$	$ D_i $	$AC_i$	i	$h_i$	$ D_i $	$AC_i$			
0	0	0	31	0	0	0	31			
1	29	28	2.6e + 9	1	1	0	3			
2	29	27	1	2	2	0	5			
3	30	27	805306367	3	4	1	21			
4	30	26	1	4	8	4	323			
5	30	25	1	5	16	11	75551			
6	30	24	1	6	16	10	1			
7	30	23	1	7	24	17	2738175			
8	30	22	1	8	24	16	1			
9	30	21	1	9	24	15	1			
10	30	20	1	10	24	14	1			
11	30	19	1	11	24	13	1			
12	30	18	1	12	24	12	1			
13	30	17	1	13	24	11	1			
14	30	16	1	14	24	10	1			
15	30	15	1	15	24	9	1			
16	30	14	1	16	28	12	50175			
17	30	13	1	17	28	11	1			
18	30	12	1	18	28	10	1			
19	30	11	1	19	28	9	1			
20	30	10	1	20	28	8	1			
21	30	9	1	21	28	7	1			
22	30	8	1	22	28	6	1			
23	30	7	1	23	28	5	1			
24	30	6	1	24	28	4	1			
25	30	5	1	25	28	3	1			
26	30	4	1	26	30	4	111			
27	30	3	1	27	30	3	1			
28	30	2	1	28	30	2	1			
29	30	1	1	29	30	1	1			
30	30	0	1	30	30	0	1			
31	31	0	3	31	31	0	3			
AC = 3.4144e + 09					AC = 2864420					

 $K'_{\rm eNBCH}$  provides better performance with the same decoding complexity for FER  $\leq 8 \times 10^{-4}$  compared to the Arıkan's kernel.

## V. CONCLUSION

In this paper, we modified some good polarization kernels avaliable in the literature to reduce the computational complexity of their window decoder. This modification, based on the column permutations of the kernel, was applied to some kernels constructed in the literature, e.g. eNBCH, and the results showed that the complexity of the window decoder for these modified kernels was substantially lower as compared to the original ones.

#### ACKNOWLEDGMENT

The first author would like to thank Peter Trifonov, Grigorii Trofimiuk, Mohammad Rowshan, Hanwen Yao and Lilian Khaw for very helpful discussion. The authors would like to thank the Editor, Khoa Le, and the anonymous reviewers for their constructive comments.

#### REFERENCES

- [1] E. Arikan, "Channel polarization: A method for constructing capacity-achieving codes for symmetric binary-input memoryless channels," *IEEE Trans. Inf. Theory*, vol. 55, no. 7, pp. 3051-3073, Jul. 2009.
- [2] I. Tal, and A. Vardy, "List decoding of polar codes," *IEEE Trans. Inf. Theory*, vol. 61, no. 5, pp. 2213-2226, 2015.
- [3] S. B. Korada, E. Sasoglu, and R. Urbanke, "Polar codes: Characterization of exponent, bounds, and constructions," *IEEE Trans. Inf. Theory*, vol. 56, no. 12, pp. 6253-6264, Dec. 2010.
- [4] R. Mori and T. Tanaka, "Source and channel polarization over finite fields and Reed-Solomon matrices," *IEEE Trans. Inf. Theory*, vol. 60, no. 5, pp.2720-2736, May. 2014.
- [5] A. Fazeli and A. Vardy, "On the scaling exponent of binary polarization kernels," in Proc. of 52nd Annual Allerton Conference on Communication, Control and Computing, 2014, pp. 797 – 804.
- [6] H. Lin, S. Lin, and K. A. S. Abdel-Ghaffar, "Linear and nonlinear binary kernels of polar codes of small dimensions with maximum exponents," *IEEE Trans. Inf. Theory*, vol. 61, no. 10, pp. 5253-5270, Oct. 2015.
- [7] P. Trifonov, "Binary successive cancellation decoding of polar codes with Reed-Solomon kernel," in Proc. IEEE Int. Symp. on Inf. Theory (ISIT), Honolulu, USA, 2014.
- [8] V. Miloslavskaya and P. Trifonov, "Design of binary polar codes with arbitrary kernel," in Proc. IEEE Inf. Theory Workshop (ITW), 2012.
- [9] G. Trofimiuk and P. Trifonov, "Efficient decoding of polar codes with some 16 × 16 kernels," https://arxiv.org/pdf/2001.03921.pdf, 2020.
- [10] Z. Huang, S. Zhang, F. Zhang, C. Duanmu, F. Zhong, and M. Chen, "Simplified successive cancellation decoding of polar codes with mediumdimensional binary kernels," *IEEE Access*, vol. 6, pp. 26707–26717, 2018.
- [11] V. Bioglio and I. Land, "On the marginalization of polarizing kernels", Proc. of International Symposium on Turbo Codes and Iterative Information Processing, 2018.
- [12] G. Trofimiuk and P. Trifonov, "Construction of polarization kernels of size 16 for low complexity processing," in Proc. Fourth Conference on Software Engineering and Information Management (SEIM), 2019.
- [13] V. Miloslavskaya and P. Trifonov, "Sequential decoding of polar codes," IEEE Communications Letters, vol. 18, no. 7, pp. 1127–1130, 2014.
- [14] P. Trifonov, "A score function for sequential decoding of polar codes," in Proc. IEEE Int. Symp. on Inf. Theory (ISIT), Vail, USA, 2018.
- [15] P. Trifonov, "Design of Randomized Polar Subcodes with Non-Arikan Kernels," in Proc. International Workshop on Algebraic and Combinatorial Coding Theory, 2018.
- [16] E. Moskovskaya, P. Trifonov, "Design of BCH Polarization Kernels with Reduced Processing Complexity," *IEEE Communications Letter*, vol. 24, no. 7, pp. 1383-1386, 2020.