# **FrostNet: Towards Quantization-Aware Network Architecture Search**

Taehoon Kim Machine Learning Laboratory Sogang University

taehoonkim@sogang.ac.kr

Youngjoon Yoo Clova AI Research, NAVER Corporation

youngjoon.yoo@navercorp.com

Jihoon Yang Machine Learning Laboratory Sogang University yangjh@sogang.ac.kr

## Abstract

INT8 quantization has become one of the standard techniques for deploying convolutional neural networks (CNNs) on edge devices to reduce the memory and computational resource usages. By analyzing quantized performances of existing mobile-target network architectures, we can raise an issue regarding the importance of network architecture for optimal INT8 quantization. In this paper, we present a new network architecture search (NAS) procedure to find a network that guarantees both full-precision (FLOAT32) and quantized (INT8) performances. We first propose critical but straightforward optimization method which enables quantization-aware training (QAT) : floating-point statistic assisting (StatAssist) and stochastic gradient boosting (GradBoost). By integrating the gradient-based NAS with StatAssist and GradBoost, we discovered a quantizationefficient network building block, Frost bottleneck. Furthermore, we used Frost bottleneck as the building block for hardware-aware NAS to obtain quantization-efficient networks, FrostNets, which show improved quantization performances compared to other mobile-target networks while maintaining competitive FLOAT32 performance. Our FrostNets achieve higher recognition accuracy than existing CNNs with comparable latency when quantized, due to higher latency reduction rate (average 65%).

## 1. Introduction

Quantization of the weight and activation of the deep model has been a promising approach to reduce the model complexity, along with other techniques such as pruning [29] and distillation [15]. Previous studies, both on weight-only quantization and weight-activation quantization, have achieved meaningful progress on computer vision tasks. Especially, the scalar (INT8) quantization provides practically applicable performances with enhanced latency, and has become a new standard technique for the deployment of mobile-target lightweight networks on edge devices. However, the actual amount of performance gain

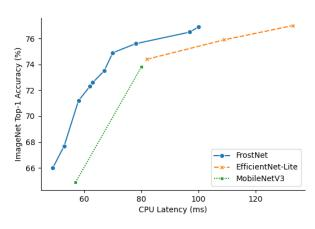


Figure 1: CPU Latency vs. ImageNet Top-1 Accuracy in INT8 quantized setting. All latencies were measured on the same device with each model's original input resolution. Our FrostNets show outperforming trade-offs between latency and accuracy compared to other lightweight models.

that can be obtained from quantization varies greatly depending on the network architecture. From the results in Table 1, we can raise an issue regarding effective quantization of current lightweight network architectures: *What is quantization-aware architecture design scheme*?

Previous methods [8, 32, 23, 17] report meaningful latency-enhancement of the convolutional block, but this couldn't always lead to the overall speed-up. While the quantization statistics of weight layers are fixed, the quantization statistics of normalization and activation layers constantly changes according to the input. We cannot expect significant latency improvement if we were to update these numbers for each input mini-batch. The integration process of the weight, normalization, and activation into a single layer, called *layer fusion* [23], is essential to boosting quantization performances. Since the fusible combinations of operations are very limited, the layer fusion restricts the selection of the normalization and activation for network components. For example, Tan et al. [52] removed squeezeand-excite (SE) [19] and replaced all swish [45] with ReLU6 [49] for their mobile/IoT friendly EfficientNet-Lite.

Model	CPU(f)	CPU(q)	Rate
MobileNetV3-Large [17]	197 ms	80 ms	59.3%
MobileNetV3-Small [17]	113 ms	57 ms	49.5%
EfficientNet-Lite0 [52]	197 ms	82 ms	58.4%
EfficientNet-Lite1 [52]	273 ms	109 ms	60.1%
EfficientNet-Lite2 [52]	350 ms	133 ms	62.0%
FrostNet-Large	234 ms	78 ms	66.7%
FrostNet-Base	233 ms	70 ms	69.9%
FrostNet-Small	185 ms	62 ms	66.5%
ShuffleNetV2 [54]	153 ms	237 ms	-54.9%
GhostNet [12]	229 ms	381 ms	-66.3%

Table 1: Inference latency results of different lightweight models in FLOAT32 full-precision and INT8 quantized settings. **CPU(f)**: CPU latency in FLOAT32. **CPU(q)**: CPU latency in INT8. **Rate**: Latency reduction rate from FLOAT32 to INT8. All latencies were measured on the same device with each model's original input resolution. Our FrostNets show better latency reduction rates compared to other lightweight models.

This paper describes the series of approaches we took to find the quantization-friendly network architecture, *Frost-Net.* As shown in Figure 1, our FrostNets guarantee outperforming trade-offs between accuracy and latency in the INT8 quantized setting. We first found some prototypes for a new quantization-friendly network building block by running gradient-based network architecture search (NAS) [37, 4, 53], in the *quantization-aware-training* (QAT) [23] setting. Since current QAT mechanisms doesn't support the *fake-quantized* training from scratch [23, 26], we additionally propose intensive and flexible strategies that enable the scratch QAT. After manual pruning process described in Section 4.1, we ran hardware-aware NAS [51, 2] again in the scratch QAT setting to find FrostNet architectures specified in Table 2.

Specifically, our contributions for the quantization-aware network architecture search are summarized as follows:

- We introduce floating-point statistic assisting (*StatAssist*) and stochastic gradient boosting (*GradBoost*) for stable and cost-saving QAT from scratch. Our method leads to successful QAT in various tasks including classification [13, 49, 40], object detection [49, 33], segmentation [41, 42, 49, 17], and style transfer [22].
- By combining StatAssist and GradBoost QAT with various NAS algorithms, we developed a novel network architecture, *FrostNet*, which shows improved accuracy-latency trade-offs compared to other state-ofthe-art lightweight networks while maintaining competitive full-precision performances.

• Our FrostNet also highly surpass other mobile-target networks when used as a drop-in replacement for the backbone feature extractor, achieving 33.7 mAP (FrostNet-Small-Retinanet) in object detection task with MS COCO 2017 [36] *val* split.

Section 2 briefly reviews mobile-target network building blocks, network architecture search algorithms, and network quantization from previous works. Section 3 describes the StatAssist and GradBoost algorithms for QAT from scratch without quantized performance degradation. Section 4 explains how we designed a new building block to improve its quantization efficiency and introduces the final FrostNet architecture. Section 5 shows extensive experiments on different computer vision tasks to demonstrate main contributions of this paper. Section 6 summarizes our paper with a meaningful conclusion.

## 2. Background

To run deep neural networks on mobile devices, designing deep neural network architecture for the optimal tradeoff between accuracy and efficiency has been an active research area in recent years. Both handcrafted structures and automatically found structures with NAS have played important roles in providing on-device deep learning experiences with reduced latency and power consumption.

## 2.1. Efficient Mobile Building Blocks

Mobile-target models have been built on computationally efficient building blocks. Depth-wise separable convolution was first introduced in MobileNetV1 [18] to replace traditional convolution layers. Depth-wise separable convolutions effectively factorized traditional convolution operation with the competitive functionality by separating spatial filtering from the feature generation mechanism. Separated feature generation are done by heavier  $1 \times 1$  pointwise convolutions which is usually placed right after each depth-wise convolution.

MobileNetV2 [49] introduced an improved version of mobile building block with the linear bottleneck and inverted residual structure, making the computation more efficient. This block design is defined by a  $1 \times 1$  expansion convolution followed by a  $n \times n$  depth-wise convolution and a  $1 \times 1$  linear projection layer. This structure maintains a compact representation at the input and the output, expanding to a higher-dimensional feature space internally.

MnasNet [51] further enhances the performance of the *inverted residual bottleneck* (*MBConv*) [49] by adding lightweight attention modules based on squeeze and excitation [19] into the original bottleneck structure. MobilenetV3 [17] further replace the non-linear activation function of the block with *swish* [45] non-linearity for better accuracy. Using *MBConv* equipped with *squeeze*-

*and-excite* (SE) [19] and *swish* [45], EfficientNet [52] achieved state-of-the-art performance in Imagenet [6] classification. However, the *squeeze-and-excite* and *swish* were removed from the mobile/IoT friendly version of Efficient-Net (EfficientNet-Lite) to support mobile accelerators and post-quantization.

#### 2.2. Network Architecture Search

While most of network architectures in early stages of research were manually designed and tested by humans, the automated architecture design process, network architecture search (NAS) [55, 44, 51], has been reducing man-power spent for trials and errors in recent works. Reinforcement learning (RL) was first introduced as a key component to search efficient architectures with practical accuracy.

To reduce the computational cost, gradient-based NAS algorithms [37, 4, 53] were proposed and have shown comparable results to architectures searched in a fully configurable search space. Focusing on layer-wise search by using existing network building blocks, hardware-aware NAS algorithms [51, 2] also presents efficient network architectures with great accuracy and efficiency trade-offs.

#### 2.3. Network Quantization

Network quantization requires approximating the weight parameters  $W \in \mathcal{R}$  and activation  $a \in \mathcal{R}$  of the network Fto  $W_q \in \mathcal{R}_q$  and  $a_q \in \mathcal{R}_q$ , where the space  $\mathcal{R}$  and  $\mathcal{R}_q$  each denotes the space represented by FLOAT32 and INT8 precision. From Jacob *et al.* [23], the process of approximating the original value  $x \in \mathcal{R}$  to  $x_q \in \mathcal{R}_q$  can be represented as:

$$x_q = A(x; S(x)),$$
  

$$S(x) = \{min(x), max(x), zero(x)\}$$
(1)

Here, the approximation function A and its inverse function  $A^{-1}$  are defined by the same parameters S(x). It means that if we store the quantization statistics S(x) including minimum, maximum, and zero point of x, we can convert x to  $x_q$  and revert  $x_q$  to x. Now we assume the multiplication \* of the vector  $x_{1q} = A(x_1)$  and  $x_{2q} = A(x_2)$ , where the both vectors lie on  $\mathcal{R}_q$ . Then, also from Jacob *et al.* [23], the resultant value  $v \in \mathcal{R}$  is formulated as,

$$v = x_1 * x_2 \simeq A^{-1}(q(x_{1q} * x_{2q}); S(v)),$$
  

$$S(v) = f(S(x_1), S(x_2))$$
(2)

where the function f derives the statistics  $S_v$  from  $S(x_1)$ and  $S(x_2)$  and the function q only includes lower-bit calculation. From the equation, we can replace the FLOAT32 operation  $x_1 * x_2$  to INT8 operation. Ideally, this provides faster INT8 operation and hence faster calculation.

Static Quantization Despite the theoretical speedenhancement, achieving the enhancement by the network quantization is not straightforward. One main reason is the quantization of the activation a. At the inference time, we can easily get the quantization statistics of weights S(W) since the value of W is fixed. In contrast, the quantization statistics of the activation S(a) constantly change according to the input value of F. Since replacing the floating-point operation x with the lower-bit operation  $x_q$  always requires S(x), a special workaround is essential for the activation quantization.

Instead of calculating the quantization statistics dynamically, approximating S(a) with the pre-calculated the statistics from a number of samples  $x_i \in X, i = 1, ..., N$  can be one solution to detour the problem, and called the *static quantization* [23]. In the static quantization process, the approximation function A uses the pre-calculated statistics  $S_{static} = \{s_{min}, s_{max}, s_{zero}\}$ , where the statistic is from the set of samples X. Since we fix the statistics, there exists a sample  $x_{new}$  such that  $x_{new} \notin [s_{min}, s_{max}]$ , and we truncate the sample to the bound. The static quantization including the calibration of the quantization statistics are also called *post-quantization* [23]. As we briefly mentioned in Section 1, quantization methods also requires *layer fusion*, integration of the convolution, normalization, and activation, for enhanced quantized latency.

**Quantization-Aware Training** To alleviate the performance degradation from post-quantization, Jacob *et al.* propose *quantization-aware training* (QAT) [23] to fine-tune the network parameters. In training phase, QAT converts the convolutional block to the fake-quantization module, which mimics the fixed-point computation of the quantized module with the floating-point arithmetic. In the inference phase, each fake-quantized module is actually converted to the lower-bit (INT8) quantized counterpart using the statistics and the weight value of the fake-quantized module.

The optimization of QAT is reported to be unstable [8] due to the approximation errors occurred in the fakequantization with the straight through estimator (STE) [1]. This instability restricts the applicability of QAT as a finetuning process with pre-trained FLOAT32 weights. In Section 3, we study the causes of fragility in training by analyzing the gradients and propose a novel method for stable QAT from scratch.

## 3. StatAssist and GradBoost

In this section, we propose strategies for efficient quantization-aware training from scratch with better quantization performance, as well as reducing training cost. Our proposal tackles two common factors that lead to the failure of QAT from scratch: 1) the gradient approximation error and 2) the gradient instability from the inaccurate initial quantization statistics.

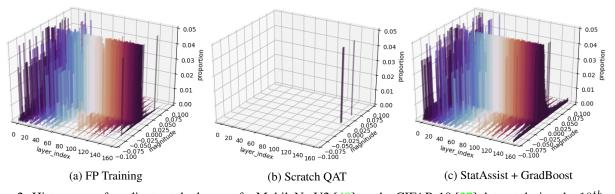


Figure 2: Histograms of gradients at the layers of a MobileNetV2 [49] on the CIFAR-10 [27] dataset during the  $10^{th}$  epoch of the full-precision (FP) training (*left*), original scratch quantization-aware training (QAT) [23] (*middle*), and proposed StatAssist + GradBoost QAT (*right*). While the scratch QAT model (*middle*) suffers from the vanishing gradient problem [16] due to the gradient approximation error caused by the straight through estimator (STE) [1], the StatAssist + GradBoost QAT model (*right*) shows a distribution of gradients similar to that of the FP-trained counterpart (*left*), thus provides a comparable performance to the FP baselines.

### **3.1. Gradient Approximation Error**

Let the quantity g(W) be the gradient computed for the weight W by the floating point precision. Then, in each update step t, the weight  $W_t$  is updated as follows:

$$W_{t+1} = W_t + \eta g(W_t) + \beta m_t \tag{3}$$

where the term  $m_t$  denotes the momentum statistics accumulating the traces of the gradient computed in previous time-steps. The term  $\eta$  governs the learning rate of the model training. In QAT setting, the fake quantization module approximates the process by the function  $A(W_t; S_t)$  in section 2.3, as:

$$W_{t+1,q} = W_{t,q} + \eta g(W_{t,q}) + \beta m_{t,q}$$
(4)

The term  $S_t$  denotes the quantization statistics of  $W_t$ . The quantization step of  $W_t$  includes the value clipping by the  $s_{min}$  and  $s_{max}$  of the quantization statistics  $S_{static}$ . This let the calculation  $g(W_{t,q})$  occur erroneous approximation, and propagated to the downstream layers invoking gradient vanishing, as in Figure 2b. The inaccurate calculation of the gradient invokes the inaccurate statistic update, and this inaccurate statistic again induces the inaccurate gradient calculation, forming a feedback loop which amplifies the error.

We suggest that the error amplification can be prevented by assigning a proper momentum value  $\hat{m}_t$ . If the momentum has a proper weight update direction, the weight  $W_{t+1}$ of Equation 4 will ignore the inaccurate gradient  $g(W_{t,q})$ . In this case, we can expect the statistics  $S_{static}$  in the next time step t + 1 to become more accurate than those in t. This positive feedback reduces the gradient update error as well as accumulates the statistics from full-precision (FLOAT32). In the previous QAT case, the use of the pre-trained weight and the statistic calibration (and freeze) helped reducing the initial gradient computation error. Still, the learning rate value  $\eta$  is restricted to be small.

Then, how should the proper value be imposed to the momentum  $m_t$ ? We suggest that the momentum which have accumulated the gradient from a single epoch of FP training is enough to control the gradient approximation error that occurs in every training pipeline. This strategy, called StatAssist, gives another answer to control the instability in the initial stage of the training; while previous QAT focuses on a good pre-trained weight, StatAssist focuses on a good initialization of the momentum.

### 3.2. Stochastic Gradient Boosting

Even with the proposed momentum initialization, *StatAssist*, there still exists a possibility of earlyconvergence due to the gradient instability caused by the inaccurate initial quantization statistics. The gradient calculated with erroneous information may narrow the search space for optimal local-minima and drop the performance. Previous works [23, 26] suggest to postpone activation quantization for certain extent or use the pre-trained weight of FP model to walkaround this issue.

We suggest a simple modification to the weight update mechanism in Equation 4 to get over the unexpected localminima in early stages of QAT. In each training step, the gradient  $g(W_{t,q})$  is computed using STE during the backpropagation. Our stochastic gradient boosting, *GradBoost* works as follows:

In each update step t, We first define a probability distribution of quantized weights  $\Psi(g(W_q))$ . Among various probability distributions, we chose a Laplace distribution  $Laplace(0, b_{W,t})$  with a scale parameter  $b_{W,t}$  by layer-wise analysis of the histogram of gradients (Figure 2). In each update step t, the term  $b_{W,t}$  is updated as follows:

$$b_{W,t} = EM_t^{max}(g(W_q)) - EM_t^{min}(g(W_q))$$
(5)

where  $EM_t^{max}(g(W_q))$  is the exponential moving average of  $max(g(W_q))$  and  $EM_t^{min}(g(W_q))$  is the exponential moving average of  $min(g(W_q))$  in each update step t.

We further choose a random subset of weights  $D_t$  from  $W_{t,q}$ . For each  $w \in D_t$ , we apply some distortion to its gradient g(w) with  $\psi \sim \Psi(g(W_q))$  in a following way:

$$\psi \leftarrow sign(g(w)) * |\psi| \tag{6}$$

$$\psi \leftarrow \min(\max(\psi, 0), \epsilon) \tag{7}$$

$$g(w) \leftarrow g(w) + \lambda \psi \tag{8}$$

where  $\epsilon$  is a clamping factor to prevent the exploding gradient problem and  $\lambda$  is taken to the power of t for an exponential decay. By matching the sign of  $\psi$  with the original gradient g(w) as in Equation 6 and adding  $\psi$  to g(w) randomly boosts the gradient toward its current direction. For each  $w \notin D_t$ , the gradient g(w) remains unchanged.

Note that our GradBoost can be easily combined with Equations 3 and 4 and use it as an add-on to any stochastic gradient descent (SGD) optimizers [47, 14, 25, 39]. In our supplementary material, we also provide detailed workflow examples of StatAssist and GradBoost QAT, implemented with Pytorch 1.6 [43].

## 3.3. Optimal INT8 QAT from Scratch

In our supplementary material, we demonstrate the effect of StatAssist and GradBoost on quantized model performances with various lightweight models. Due to its training instability, QAT have required a full-precision (FLOAT32) pre-trained weight for fine-tuning and the performance is bound to the original FLOAT32 model with floating-point computations. From extent experiments, we discovered that the scratch QAT shows comparable performance to the full-precision counterpart without any help of the pretrained weights, especially when the model becomes complicated. We also show that our method successfully enables QAT of various deep models from scratch: classification, object detection, semantic segmentation, and style transfer, with comparable or often better performance than their FLOAT32 baselines.

### 4. FrostNet

Using computationally efficient inverted residual bottleneck (*MBConv*) [49] as a building block for hardware-aware NAS, current state-of-the-art mobile-target network architectures [51, 17, 52] are showing great performances with practical accuracy-latency trade-offs. While changing the width, depth, and resolution of a network is efficient enough to control the trade-off between accuracy and latency [52], it's still in the level of macroscopic manipulation.

While adding cost-efficient add-on modules such as *squeeze-and-excite* (SE) or using different non-linearities like *swish* allows effective microscopic manipulations in the full-precision (FLOAT32) environment, those are not practical in low-precision (INT8) or mobile settings. Especially for the quantization, it is important to compose a network only with series of *Conv-BN-ReLU*, *Conv-BN*, and *Conv-ReLU* for the best quantized performance by supporting *layer fusion*.

For the building block of our novel FrostNet, we introduce *Feature Reduction Operation with Squeeze and concaT (Frost)* bottleneck, *FrostConv*, which uses newly designed SE-like module as an add-on for the *MBConv* block.

### 4.1. NAS Based Block Design

Before we start block design, we first used the gradientbased NAS, PDARTS [4], with StatAssist and GradBoost QAT setting to find promising candidates that can replace the SE module. Using squeeze convolution [20] (*Squeeze-Conv*), expand convolution [20, 49] (*ExpandConv*), average pooling (*AvgPool*), and max pooling (*MaxPool*) as cell component candidates, we trained PDARTS with CIFAR10 and CIFAR100 [28] datasets. The cells we initially found are depicted in our supplementary material.

Since initial cells found with PDARTS were still too computationally expensive, we also performed manual pruning process with following criteria:

- Remove redundant concatenations (*Concat*) to reduce memory access during CPU inference.
- Only use MaxPool because AvgPool tends to cause errors in QAT setting.
- Remove the  $k 2^{th}$  branch from cells.
- Select the most dominant branch as a main convolution module.
- Reuse  $k 1^{th}$  features by concatenating them with  $k^{th}$  features to reduce size of the model and efficiently reuse feature maps.
- Fix the minimum channel size to 8 since channel size under 8 slows down operations.

After small grid search to find some block prototypes, we compared the performance of block candidates with other widely used mobile building blocks using EfficientNet-B0 [52] as a base architecture and chose the one with best overall performance as our Frost bottleneck block (*FrostConv*). Figure 3 shows the final *FrostConv* architecture.

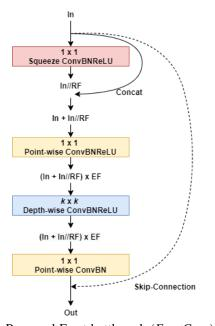


Figure 3: Proposed Frost bottleneck (*FrostConv*). In : Input channel size. **Out** : Output channel size. **EF** : Channel expansion factor. Expands *n* channels to  $n \times EF$ . **RF** : Channel squeeze factor. Squeezes *n* channels to n//RF. **ConvBN** : *Conv2d* - *BatchNorm*. **ConvBNReLU** : *Conv2d* - *BatchNorm* - *ReLU*. **Concat** : *Concatenate* operation. **Skip-connection** : Residual skip connection with *Add* operation. Only executed when the input channel size is same as the output channel size and the stride is 2.

#### 4.2. Block Specification

Our Frost bottleneck (*FrostConv*) is based on inverted residual bottleneck (*MBConv*) [49]. To replace the SE [19] module which is usually placed after the depth-wise convolution filters, we place  $1 \times 1$  channel squeeze convolution that reduces the channel size by a certain reduce factor (RF) before  $1 \times 1$  channel expansion convolution. After concatenating squeezed features with raw output features from the previous block, we passed them through the expansion convolution. This squeeze-and-concatenate (SC) module acts as a quantization-friendly SE module since the SC module fully supports *layer fusion*. Our *FrostConv* shows average 65% latency reduction rate when quantized while the MB-Conv with SE module shows only 46.63% with similar accuracy performance in classification tasks.

#### 4.3. Architecture Search

We employ proxylessNAS [2] with StatAssist and Grad-Boost QAT setting and reinforcement learning (RL) based objective function using our *FrostConv* as the building block. We also use multi-objective reward  $ACC(m) \times [FLOPS(m)/TAR]^w$  to approximate Pareto-optimal so-

In	Operation	Out	EF	RF	S
$224^2 \times 3$	ConvBNReLU, 3x3	32	-	-	2
$112^2 \times 32$	FrostConv, 3x3	16	1	1	1
$112^2 \times 16$	FrostConv, 5x5	24	6	4	2
$56^2 \times 24$	FrostConv, 3x3	24	3	4	1
$56^2 \times 24$	FrostConv, 5x5	40	3	4	2
$28^2 \times 40$	FrostConv, 5x5	40	3	4	1
$28^2 \times 40$	FrostConv, 5x5	80	3	4	2
$14^2 \times 80$	FrostConv, 3x3	80	3	4	1
$14^2 \times 80$	FrostConv, 5x5	96	3	2	1
$14^2 \times 96$	FrostConv, 3x3	96	3	4	1
$14^2 \times 96$	FrostConv, 5x5	96	3	4	1
$14^2 \times 96$	FrostConv, 5x5	96	3	4	1
$14^2 \times 96$	FrostConv, 5x5	192	6	2	2
$7^2 \times 192$	FrostConv, 5x5	192	3	2	1
$7^2 \times 192$	FrostConv, 5x5	192	3	2	1
$7^2 \times 192$	FrostConv, 5x5	192	3	2	1
$7^2 \times 192$	FrostConv, 5x5	320	6	2	1
$7^2 \times 192$	ConvBNReLU, 1x1	1280	-	-	1
$7^2 \times 1280$	AvgPool, 7x7	-	-	-	1
$1^2 \times 1280$	Conv2d, 1x1	k	-	-	1

Table 2: Specifications for FrostNet-Base. k denotes number of class labels (1000). In : Input resolution and channel size. **Out** : Output channel size. **EF** : Channel expansion factor. Expands n channels to  $n \times EF$ . **RF** : Channel squeeze factor. Squeezes n channels to n//RF. **s** : Stride. **Conv2d** : 2d convolution filter. **ConvBNReLU** : *Conv2d* - *BatchNorm* - *ReLU*. **FrostConv** : Frost bottleneck. **Avg-Pool** : 2d average pooling.

lutions, by balancing model accuracy ACC(m) and FLOPs FLOPS(m) for each model m on the target FLOPs TAR. Specifically, we use  $3 \times 3$  and  $5 \times 5$  depth-wise convolution [18],  $\times 3$  and  $\times 6$  channel expansion factor (EF), and  $\times 0.25$  and  $\times 0.5$  channel squeeze factor (RF) as a set of block configuration. For target FLOPs, we use 500M (Large), 400M (Base), and 300M (Small) FLOPs in search for high to low resource-targeted models respectively.

### 4.4. Architecture Specification

The specification for *FrostNet-Base* architecture is provided in Table 2. Specifications of other FrostNet architectures (*Large, Small*) are also included in our supplementary material. FrostNet-Large and FrostNet-Small are targeted at high and low computing resource environments respectively. For optimized CPU and GPU performance, the minimum output channel size for each convolution is set to 8.

Furthermore, we have used *channel width multipliers* 0.5, 0.75, 1.0, and 1.25 with a fixed resolution of 224 to cover broader range of classification performance (Top 1 accuracy) in our experiments. We fixed the stem and head while scaling models up to keep them small and fast.

Model	Params	FLOPs	Top-1(f)	Top-1(q)	CPU(f)	CPU(q)
GhostNet 0.5 [12]	2.6 M	42 M	66.2	-	197 ms	433 ms
MobileNetV3-Small 0.75 [17]	2.4 M	44 M	65.4	-	107 ms	52 ms
FrostNet-Small 0.5	2.3 M	100 M	65.8	63.1	125 ms	43 ms
FrostNet-Base 0.5	2.3 M	112 M	<b>68.7</b>	66.0	137 ms	49 ms
FrostNet-Large 0.5	2.6 M	141 M	69.8	67.7	151 ms	53 ms
MobileNetV3-Small 1.0 [17]	2.7 M	54 M	67.4	64.9	113 ms	57 ms
MobileNetV3-Small 1.25 [17]	3.2 M	96 M	70.4	-	129 ms	61 ms
FrostNet-Small 0.75	3.4 M	211 M	72.6	71.2	158 ms	58 ms
GhostNet 1.0 [12]	5.2 M	141 M	73.9	-	229 ms	381 ms
MobileNetV3-Large 0.75 [17]	4.0 M	155 M	73.3	-	176 ms	74 ms
FrostNet-Small 1.0	4.8 M	315 M	74.6	72.3	185 ms	62 ms
FrostNet-Large 0.75	4.0 M	302 M	74.9	73.5	200 ms	67 ms
GhostNet 1.3 [12]	7.3 M	226 M	75.7	-	298 ms	773 ms
MobileNetV3-Large 1.0 [17]	5.4 M	219 M	75.2	73.8	197 ms	80 ms
EfficientNet-Lite0 [52]	4.7 M	407 M	75.1	74.4	197 ms	82 ms
FrostNet-Base 1.0	5.0 M	362 M	75.6	74.9	233 ms	70 ms
FrostNet-Large 1.0	5.8 M	449 M	76.5	75.6	234 ms	78 ms
MobileNetV3-Large 1.25 [17]	7.5 M	373 M	76.6	-	240 ms	98 ms
EfficientNet-Lite1 [52]	5.4 M	631 M	76.7	75.9	273 ms	109 ms
FrostNet-Base 1.25	6.9 M	582 M	77.1	76.5	273 ms	97 ms
EfficientNet-Lite2 [52]	6.1 M	899 M	77.6	77.0	350 ms	133 ms
FrostNet-Large 1.25	8.2 M	717 M	77.8	77.0	297 ms	100 ms

Table 3: Classification results (Top 1 accuracy) on the ImageNet [48] with INT8 post-quantization. Models with similar Top-1 accuracy and CPU latency are grouped together for efficient comparison. **Params**: Number of parameters of each model. **FLOPs**: FLOPs of each model with different width multipliers. **Top-1(f)**: Top-1 classification accuracy in FLOAT32 **Top-1(q)**: Top-1 classification accuracy in INT8. **CPU(f)**: CPU latency in FLOAT32 **CPU(q)**: CPU latency in INT8. In each group, our FrostNets consistently show higher Top-1 accuracy in both full-precision and post-quantization settings with less quantized CPU latency.

## 5. Experiments

In this section, we demonstrate the practical and costefficient performance of our proposed FrostNet with results on classification and object detection tasks. Performance comparison with other state-of-the-art quantization-friendly lightweight models are provided in Table 3. We also show effectiveness of our FrostNet as a drop-in replacement for the backbone feature extractor of object detection frameworks in Table 4.

#### 5.1. Experimental Setting

For classification, we use ImageNet [6] as a benchmark dataset and compare accuracy versus latency with other state-of-the-art lightweight models in both FLOAT32 and post-quantized setting. We further evaluate the performance of our model as a feature extractor for well-known object detection models, RetinaNet [35] and Faster R-CNN [46] with Feature Pyramid Networks (FPN) [46, 34], on MS COCO object detection benchmark [36]. We train our classification models with newly proposed training setting in [11]. Using pre-trained FrostNet weights as feature extractor backbones, we train RetinaNet and Faster R-CNN with the original training settings from [35] and [46].

For fair evaluation without any hardware-specific acceleration, we measure the latency of each model using a single machine equipped with AMD Ryzen Threadripper 3960X 24-Core Processor, 2 NVIDIA RTX Titan GPU cards, and Pytorch 1.6 [43]. We use 4 threads to measure FLOAT32 and quantized INT8 latency on CPU.

### 5.2. Classification

Table 3 shows the performance of all FrostNet models on ImageNet [6] classification task with other state-of-theart lightweight models. We have also included the performance of each model in FLOAT32 full-precision setting for a rough analysis of models with no officially reported

(a) RetinaNet [35]

Backbone	FLOPs	mAP
MobileNetV2 1.0 [49, 12]	300 M	26.7
MobileNetV3-Large 1.0 [17, 12]	219 M	26.4
GhostNet 1.1 [12]	164 M	26.6
EfficientNet-Lite0 [52]	407 M	29.2
FrostNet-Small 1.0	315 M	33.7
FrostNet-Base 1.0	362 M	35.6
FrostNet-Large 1.0	449 M	36.5
ResNet18 [13]	1.8 B	31.8
ResNet34 [13]	3.6 B	34.3
ResNet50 [13]	3.8 B	35.8
ResNet101 [13]	7.6 B	37.6

(b) Faster R-CNN [46]

Backbone	FLOPs	mAP
MobileNetV2 1.0 [49, 12]	300 M	27.5
MobileNetV3-Large 1.0 [17, 12]	219 M	26.9
GhostNet 1.1 [12]	164 M	26.9
EfficientNet-Lite0 [52]	407 M	31.8
FrostNet-Small 1.0	315 M	34.4
FrostNet-Base 1.0	362 M	36.1
FrostNet-Large 1.0	449 M	37.1
ResNet18 [13]	1.8 B	33.4
ResNet34 [13]	3.6 B	36.8
ResNet50 [13]	3.8 B	38.4
ResNet101 [13]	7.6 B	39.8

Table 4: Object detection results (mAP) on MS COCO 2017 [36] *val* split with one-stage RetinaNet [35] and two-stage Faster R-CNN [46] with Feature Pyramid Networks (FPN) [46, 34]. **Backbone**: Type of ImageNet [6] pre-trained backbone. **Detection Framework**: Type of detection framework with FPN. **Params**: Number of parameters of each backbone model. **FLOPs**: FLOPs of each backbone model measured w.r.t. a  $224 \times 224$  input. Our Frost-Nets show significant performances (mAP) as the backbone feature extractor compared to other lightweight models.

post-quantization accuracy results. Our models outperform the current state of the art mobile and edge device target lightweight models such as GhostNet [12], MobileNetV3 [17], and EfficientNet-Lite [52]. In each group, our Frost-Nets consistently show higher Top-1 accuracy in both fullprecision and post-quantization settings with less quantized CPU latency.

Components of a network have a great influence on the latency compression rate when quantized. As in Table 1, widely-used squeeze-and-excite (SE) [19] module and *swish* [45, 17, 52] are not suitable for post-quantization.

Modules like channel-shuffle [54] and Ghost [12] even show counter effects in quantized setting with increased latency. In contrast, our FrostNet models show better accuracy-latency trade-offs in the INT8 quantized setting. With INT8 post-quantization, our models show average 65% reduced CPU latency.

Exponential activation functions (i.e., *sigmoid*, *swish*) force the lower-bit (INT8) to full-precision (FLOAT32) conversion for the exponential calculation, leading to a significant latency drop. The use of a hard-approximation version (i.e., *hard-sigmoid*, *hard-swish*) [17] can be a walkaround, but not optimal solution for quantization-friendly model modification. For the optimal quantization performance, we provide specific tips on network architecture modification for better trade-off between accuracy (mAP, mIOU) and computational resource usage (latency, weight file size) in our supplementary material.

#### **5.3.** Object Detection

For further evaluation on the generalized feature extraction ability of our model, we replace the backbone of RetinaNet [35] and Faster R-CNN [46] with ImageNet pretrained FrostNets and conduct object detection experiments on MS COCO 2017 [36]. While maintaining computational resource usages measured in Table 4, our FrostNets achieve outperforming mean Average Precision (mAP) on MS COCO 2017 *val* split with both one-stage RetinaNet and two-stage Faster R-CNN Feature Pyramid Networks (FPN) [46, 34] as in Table 4.

While other lightweight models show insufficient tradeoffs between the mAP and backbone FLOPs, our models achieve similar mAP with ResNet [13] backbones with significantly reduced FLOPs. Results in Table 4 demonstrate that FrostNet can act as a drop-in replacement for the backbone feature extractor to deploy various object detection frameworks on mobile devices or other resource limited environments.

## 6. Conclusion

In this paper, we present a series of approaches towards quantization-aware network architecture search (NAS) to find a network that guarantees both full-precision (FLOAT32) and quantized (INT8) performances. To train NAS algorithms from scratch on the *fake-quantized* environment, we first propose a critical but straightforward optimization method, *StatAssist* and *GradBoost* for stable quantization-aware training from scratch. By integrating StatAssist and GradBoost with PDARTS [4] and proxyless-NAS [2], we discovered a quantization-friendly network architecture, *FrostNet*. While conducting better architecture search with our *Frost bottleneck (FrostConv)* still remains as an open question, our FrostNet takes a first positive step in quantization-aware architecture search.

### Acknowledgement

We would like to thank Clova AI Research team, especially Jung-Woo Ha for their helpful feedback and discussion. NAVER Smart Machine Learning (NSML) platform [24] has been used in the experiments.

## References

- Yoshua Bengio, Nicholas Léonard, and Aaron C. Courville. Estimating or propagating gradients through stochastic neurons for conditional computation. *CoRR*, abs/1308.3432, 2013. 3, 4
- [2] Han Cai, Ligeng Zhu, and Song Han. ProxylessNAS: Direct neural architecture search on target task and hardware. In *International Conference on Learning Representations*, 2019. 2, 3, 6, 8, 12
- [3] Liang-Chieh Chen, Yukun Zhu, George Papandreou, Florian Schroff, and Hartwig Adam. Encoder-decoder with atrous separable convolution for semantic image segmentation. *CoRR*, abs/1802.02611, 2018. 15
- [4] Xin Chen, Lingxi Xie, Jun Wu, and Qi Tian. Progressive differentiable architecture search: Bridging the depth gap between search and evaluation. In *Proceedings of the IEEE International Conference on Computer Vision*, pages 1294– 1303, 2019. 2, 3, 5, 8, 12
- [5] Marius Cordts, Mohamed Omran, Sebastian Ramos, Timo Rehfeld, Markus Enzweiler, Rodrigo Benenson, Uwe Franke, Stefan Roth, and Bernt Schiele. The cityscapes dataset for semantic urban scene understanding. In Proc. of the IEEE Conference on Computer Vision and Pattern Recognition (CVPR), 2016. 15
- [6] J. Deng, W. Dong, R. Socher, L.-J. Li, K. Li, and L. Fei-Fei. ImageNet: A Large-Scale Hierarchical Image Database. In *CVPR*, 2009. 3, 7, 8
- [7] M. Everingham, L. Van Gool, C. K. I. Williams, J. Winn, and A. Zisserman. The PASCAL Visual Object Classes Challenge 2007 (VOC2007) Results. http://www.pascalnetwork.org/challenges/VOC/voc2007/workshop/index.html. 15
- [8] Angela Fan, Pierre Stock, Benjamin Graham, Edouard Grave, Remi Gribonval, Herve Jegou, and Armand Joulin. Training with quantization noise for extreme fixed-point compression. arXiv preprint arXiv:2004.07320, 2020. 1, 3, 16, 17
- [9] Xavier Glorot, Antoine Bordes, and Yoshua Bengio. Deep sparse rectifier neural networks. In Geoffrey Gordon, David Dunson, and Miroslav Dudík, editors, *Proceedings of the Fourteenth International Conference on Artificial Intelli*gence and Statistics, volume 15 of *Proceedings of Machine Learning Research*, pages 315–323, Fort Lauderdale, FL, USA, 2011. PMLR. 15, 16
- [10] Ian Goodfellow, Jean Pouget-Abadie, Mehdi Mirza, Bing Xu, David Warde-Farley, Sherjil Ozair, Aaron Courville, and Yoshua Bengio. Generative adversarial nets. In Z. Ghahramani, M. Welling, C. Cortes, N. D. Lawrence, and K. Q. Weinberger, editors, Advances in Neural Information Pro-

*cessing Systems* 27, pages 2672–2680. Curran Associates, Inc., 2014. 16, 17

- [11] Dongyoon Han, Sangdoo Yun, Byeongho Heo, and YoungJoon Yoo. Rexnet: Diminishing representational bottleneck on convolutional neural network, 2020. 7
- [12] Kai Han, Yunhe Wang, Qi Tian, Jianyuan Guo, Chunjing Xu, and Chang Xu. Ghostnet: More features from cheap operations, 2020. 2, 7, 8
- [13] Kaiming He, Xiangyu Zhang, Shaoqing Ren, and Jian Sun. Deep residual learning for image recognition. In Proceedings of the IEEE conference on computer vision and pattern recognition, pages 770–778, 2016. 2, 8, 16
- [14] Geoffrey Hinton, Nitish Srivastava, and Kevin Swersky. lecture 6a overview of mini-batch gradient descent. *Neural networks for machine learning*, 14(8), 2012. 5
- [15] Geoffrey Hinton, Oriol Vinyals, and Jeff Dean. Distilling the knowledge in a neural network. arXiv preprint arXiv:1503.02531, 2015. 1
- [16] Sepp Hochreiter. The vanishing gradient problem during learning recurrent neural nets and problem solutions. *Int. J. Uncertain. Fuzziness Knowl.-Based Syst.*, 6(2):107–116, Apr. 1998. 4
- [17] Andrew Howard, Mark Sandler, Grace Chu, Liang-Chieh Chen, Bo Chen, Mingxing Tan, Weijun Wang, Yukun Zhu, Ruoming Pang, Vijay Vasudevan, et al. Searching for mobilenetv3. In *Proceedings of the IEEE International Conference on Computer Vision*, pages 1314–1324, 2019. 1, 2, 5, 7, 8, 15, 16
- [18] Andrew G Howard, Menglong Zhu, Bo Chen, Dmitry Kalenichenko, Weijun Wang, Tobias Weyand, Marco Andreetto, and Hartwig Adam. Mobilenets: Efficient convolutional neural networks for mobile vision applications. arXiv preprint arXiv:1704.04861, 2017. 2, 6
- [19] Jie Hu, L. Shen, and Gang Sun. Squeeze-and-excitation networks. 2018 IEEE/CVF Conference on Computer Vision and Pattern Recognition, pages 7132–7141, 2018. 1, 2, 3, 6, 8
- [20] Forrest N Iandola, Song Han, Matthew W Moskewicz, Khalid Ashraf, William J Dally, and Kurt Keutzer. Squeezenet: Alexnet-level accuracy with 50x fewer parameters and; 0.5 mb model size. arXiv preprint arXiv:1602.07360, 2016. 5
- [21] Sergey Ioffe and Christian Szegedy. Batch normalization: Accelerating deep network training by reducing internal covariate shift. arXiv preprint arXiv:1502.03167, 2015. 15
- [22] Phillip Isola, Jun-Yan Zhu, Tinghui Zhou, and Alexei A. Efros. Image-to-image translation with conditional adversarial networks. *CoRR*, abs/1611.07004, 2016. 2, 16, 17
- [23] Benoit Jacob, Skirmantas Kligys, Bo Chen, Menglong Zhu, Matthew Tang, Andrew Howard, Hartwig Adam, and Dmitry Kalenichenko. Quantization and training of neural networks for efficient integer-arithmetic-only inference. In 2018 IEEE/CVF Conference on Computer Vision and Pattern Recognition, pages 2704–2713. IEEE, 2018. 1, 2, 3, 4, 15, 17
- [24] Hanjoo Kim, Minkyu Kim, Dongjoo Seo, Jinwoong Kim, Heungseok Park, Soeun Park, Hyunwoo Jo, KyungHyun Kim, Youngil Yang, Youngkwan Kim, et al. Nsml: Meet the

mlaas platform with a real-world case study. *arXiv preprint arXiv:1810.09957*, 2018. 9

- [25] Diederik P. Kingma and Jimmy Ba. Adam: A method for stochastic optimization, 2014. 5, 16
- [26] Raghuraman Krishnamoorthi. Quantizing deep convolutional networks for efficient inference: A whitepaper. *CoRR*, abs/1806.08342, 2018. 2, 4
- [27] Alex Krizhevsky. Learning multiple layers of features from tiny images. Technical report, Canadian Institute For Advanced Research, 2009. 4, 17
- [28] Alex Krizhevsky, Vinod Nair, and Geoffrey Hinton. Cifar-10 (canadian institute for advanced research). 5
- [29] Yann LeCun, John S Denker, and Sara A Solla. Optimal brain damage. In Advances in neural information processing systems, pages 598–605, 1990. 1
- [30] Hao Li, Zheng Xu, Gavin Taylor, Christoph Studer, and Tom Goldstein. Visualizing the loss landscape of neural nets. In S. Bengio, H. Wallach, H. Larochelle, K. Grauman, N. Cesa-Bianchi, and R. Garnett, editors, *Advances in Neural Information Processing Systems 31*, pages 6389–6399. Curran Associates, Inc., 2018. 17
- [31] Muyang Li, Ji Lin, Yaoyao Ding, Zhijian Liu, Jun-Yan Zhu, and Song Han. Gan compression: Efficient architectures for interactive conditional gans. In *Proceedings of the IEEE/CVF Conference on Computer Vision and Pattern Recognition*, 2020. 16
- [32] R. Li, Y. Wang, F. Liang, H. Qin, J. Yan, and R. Fan. Fully quantized network for object detection. In 2019 IEEE/CVF Conference on Computer Vision and Pattern Recognition (CVPR), pages 2805–2814, 2019. 1
- [33] Yuxi Li, Jiuwei Li, Weiyao Lin, and Jianguo Li. Tiny-dsod: Lightweight object detection for resource-restricted usages. *CoRR*, abs/1807.11013, 2018. 2, 15, 16
- [34] Tsung-Yi Lin, Piotr Dollár, Ross Girshick, Kaiming He, Bharath Hariharan, and Serge Belongie. Feature pyramid networks for object detection, 2017. 7, 8
- [35] Tsung-Yi Lin, Priya Goyal, Ross Girshick, Kaiming He, and Piotr Dollár. Focal loss for dense object detection, 2018. 7, 8
- [36] Tsung-Yi Lin, Michael Maire, Serge Belongie, Lubomir Bourdev, Ross Girshick, James Hays, Pietro Perona, Deva Ramanan, C. Lawrence Zitnick, and Piotr Dollár. Microsoft coco: Common objects in context, 2015. 2, 7, 8
- [37] Hanxiao Liu, Karen Simonyan, and Yiming Yang. Darts: Differentiable architecture search. *arXiv preprint arXiv:1806.09055*, 2018. 2, 3
- [38] Wei Liu, Dragomir Anguelov, Dumitru Erhan, Christian Szegedy, Scott Reed, Cheng-Yang Fu, and Alexander C Berg. Ssd: Single shot multibox detector. In *European conference on computer vision*, pages 21–37. Springer, 2016. 16
- [39] Ilya Loshchilov and Frank Hutter. Fixing weight decay regularization in adam. *CoRR*, abs/1711.05101, 2017. 5, 12
- [40] Ningning Ma, Xiangyu Zhang, Hai-Tao Zheng, and Jian Sun. Shufflenet v2: Practical guidelines for efficient cnn architecture design. In *The European Conference on Computer Vi*sion (ECCV), 2018. 2, 15, 16

- [41] Sachin Mehta, Mohammad Rastegari, Anat Caspi, Linda Shapiro, and Hannaneh Hajishirzi. Espnet: Efficient spatial pyramid of dilated convolutions for semantic segmentation. In Proceedings of the European Conference on Computer Vision (ECCV), pages 552–568, 2018. 2, 15, 16
- [42] Sachin Mehta, Mohammad Rastegari, Linda Shapiro, and Hannaneh Hajishirzi. Espnetv2: A light-weight, power efficient, and general purpose convolutional neural network. In Proceedings of the IEEE conference on computer vision and pattern recognition, 2019. 2, 15, 16
- [43] Adam Paszke, Sam Gross, Francisco Massa, Adam Lerer, James Bradbury, Gregory Chanan, Trevor Killeen, Zeming Lin, Natalia Gimelshein, Luca Antiga, Alban Desmaison, Andreas Kopf, Edward Yang, Zachary DeVito, Martin Raison, Alykhan Tejani, Sasank Chilamkurthy, Benoit Steiner, Lu Fang, Junjie Bai, and Soumith Chintala. Pytorch: An imperative style, high-performance deep learning library. In Advances in Neural Information Processing Systems 32, pages 8024–8035. Curran Associates, Inc., 2019. 5, 7, 14, 15, 16
- [44] Hieu Pham, Melody Y. Guan, Barret Zoph, Quoc V. Le, and Jeff Dean. Efficient neural architecture search via parameter sharing, 2018. 3
- [45] Prajit Ramachandran, Barret Zoph, and Quoc V. Le. Searching for activation functions, 2017. 1, 2, 3, 8
- [46] Shaoqing Ren, Kaiming He, Ross Girshick, and Jian Sun. Faster r-cnn: Towards real-time object detection with region proposal networks. In Advances in neural information processing systems, pages 91–99, 2015. 7, 8
- [47] Herbert E. Robbins. A stochastic approximation method. Annals of Mathematical Statistics, 22:400–407, 2007. 5
- [48] Olga Russakovsky, Jia Deng, Hao Su, Jonathan Krause, Sanjeev Satheesh, Sean Ma, Zhiheng Huang, Andrej Karpathy, Aditya Khosla, Michael Bernstein, et al. Imagenet large scale visual recognition challenge. *International Journal of Computer Vision*, 115(3):211–252, 2015. 7, 15, 16
- [49] M. Sandler, A. Howard, M. Zhu, A. Zhmoginov, and L. Chen. Mobilenetv2: Inverted residuals and linear bottlenecks. In 2018 IEEE/CVF Conference on Computer Vision and Pattern Recognition, pages 4510–4520, 2018. 1, 2, 4, 5, 6, 8, 15, 16, 17
- [50] Ilya Sutskever, James Martens, George Dahl, and Geoffrey Hinton. On the importance of initialization and momentum in deep learning. In Sanjoy Dasgupta and David McAllester, editors, *Proceedings of the 30th International Conference* on Machine Learning, volume 28 of Proceedings of Machine Learning Research, pages 1139–1147, Atlanta, Georgia, USA, 2013. PMLR. 12, 15
- [51] M. Tan, Bo Chen, R. Pang, V. Vasudevan, and Quoc V. Le. Mnasnet: Platform-aware neural architecture search for mobile. 2019 IEEE/CVF Conference on Computer Vision and Pattern Recognition (CVPR), pages 2815–2823, 2019. 2, 3, 5
- [52] M. Tan and Quoc V. Le. Efficientnet: Rethinking model scaling for convolutional neural networks. ArXiv, abs/1905.11946, 2019. 1, 2, 3, 5, 7, 8
- [53] Yuhui Xu, Lingxi Xie, Xiaopeng Zhang, Xin Chen, Guo-Jun Qi, Qi Tian, and Hongkai Xiong. {PC}-{darts}: Par-

tial channel connections for memory-efficient architecture search. In *International Conference on Learning Representations*, 2020. 2, 3

- [54] Xiangyu Zhang, Xinyu Zhou, Mengxiao Lin, and Jian Sun. Shufflenet: An extremely efficient convolutional neural network for mobile devices. *arXiv preprint arXiv:1707.01083*, 2017. 2, 8
- [55] Barret Zoph, Vijay Vasudevan, Jonathon Shlens, and Quoc V. Le. Learning transferable architectures for scalable image recognition, 2018. 3

## A. Prototype Cells from PDARTS

We include cell prototypes found with PDARTS [4] in Figure 4. Normal cells are used when stride is 1 and Reduction cells are used when stride is 2.

### **B.** FrostNet Specifications

Specifications for FrostNet-Large and FrostNet-Small are provided in Table 5 and 6 respectively. FrostNet-Large and FrostNet-Small are targeted at high and low computing resource environments respectively. The models are searched through applying proxylessNAS [2] with reinforcement learning (RL) based objective function. The minimum output channel size for each convolution is set to 8 for optimized CPU and GPU performance.

In	Operation	Out	EF	RF	s
$224^2 \times 3$	ConvBNReLU, 3x3	32	-	-	2
$112^2 \times 32$	FrostConv, 3x3	16	1	1	1
$112^2 \times 16$	FrostConv, 3x3	24	6	4	2
$56^2 \times 24$	FrostConv, 3x3	24	3	4	1
$56^2 \times 24$	FrostConv, 5x5	40	6	4	2
$28^2 \times 40$	FrostConv, 3x3	40	3	4	1
$28^2 \times 40$	FrostConv, 5x5	80	6	4	2
$14^2 \times 80$	FrostConv, 5x5	80	3	4	1
$14^2 \times 80$	FrostConv, 5x5	80	3	4	1
$14^2 \times 80$	FrostConv, 5x5	96	6	4	1
$14^2 \times 96$	FrostConv, 5x5	96	3	4	1
$14^2 \times 96$	FrostConv, 3x3	96	3	4	1
$14^2 \times 96$	FrostConv, 3x3	96	3	4	1
$14^2 \times 96$	FrostConv, 5x5	192	6	2	2
$7^2 \times 192$	FrostConv, 5x5	192	6	4	1
$7^2 \times 192$	FrostConv, 5x5	192	6	4	1
$7^2 \times 192$	FrostConv, 5x5	192	3	4	1
$7^2 \times 192$	FrostConv, 5x5	192	3	4	1
$7^2 \times 192$	FrostConv, 5x5	320	6	2	1
$7^2 \times 192$	ConvBNReLU, 1x1	1280	-	-	1
$7^2  imes 1280$	AvgPool, 7x7	-	-	-	1
$1^2 \times 1280$	Conv2d, 1x1	k	-	-	1

Table 5: Specifications for FrostNet-Large. k denotes number of class labels (1000). In : Input resolution and channel size. **Out** : Output channel size. **EF** : Channel expansion factor. Expands n channels to  $n \times EF$ . **RF** : Channel squeeze factor. Squeezes n channels to n//RF. **s** : Stride. **Conv2d** : 2d convolution filter. **ConvBNReLU** : *Conv2d* - *BatchNorm* - *ReLU*. **FrostConv** : Frost bottleneck. **Avg-Pool** : 2d average pooling.

Input	Operation	Out	EF	RF	s
$224^2 \times 3$	ConvBNReLU, 3x3	32	-	-	2
$112^2 \times 32$	FrostConv, 3x3	16	1	1	1
$112^2 \times 16$	FrostConv, 5x5	24	6	4	2
$56^2 \times 24$	FrostConv, 3x3	24	3	4	1
$56^2 \times 24$	FrostConv, 5x5	40	3	4	2
$28^2 \times 40$	FrostConv, 5x5	40	3	4	1
$28^2 \times 40$	FrostConv, 5x5	80	3	4	2
$14^2 \times 80$	FrostConv, 3x3	80	3	4	1
$14^2 \times 80$	FrostConv, 5x5	96	3	2	1
$14^2 \times 96$	FrostConv, 3x3	96	3	4	1
$14^2 \times 96$	FrostConv, 5x5	96	3	4	1
$14^2 \times 96$	FrostConv, 5x5	192	6	2	2
$7^2 \times 192$	FrostConv, 5x5	192	3	2	1
$7^2 \times 192$	FrostConv, 5x5	192	3	2	1
$7^2 \times 192$	FrostConv, 5x5	320	6	2	1
$7^2  imes 192$	ConvBNReLU, 1x1	1280	-	-	1
$7^2  imes 1280$	AvgPool, 7x7	-	-	-	1
$1^2 \times 1280$	Conv2d, 1x1	k	-	-	1

Table 6: Specifications for FrostNet-Small. k denotes number of class labels (1000). In : Input resolution and channel size. **Out** : Output channel size. **EF** : Channel expansion factor. Expands n channels to  $n \times EF$ . **RF** : Channel squeeze factor. Squeezes n channels to n//RF. **s** : Stride. **Conv2d** : 2d convolution filter. **ConvBNReLU** : *Conv2d* - *BatchNorm* - *ReLU*. **FrostConv** : Frost bottleneck. **Avg-Pool** : 2d average pooling.

## C. Example Workflow of Quantization-Aware Training

In this section, we describe an example workflow of our StatAssist and GradBoost quantization-aware training (QAT) with PyTorch. Our workflow in Algorithm 1 closely follows the methodology of the official PyTorch 1.6 quantization library. Detailed algorithms and PyTorch codes for the StatAssist and Gradboost are also provided in Section C.1 and C.2.

### C.1. StatAssist in Pytorch 1.6

We provide a typical PyTorch 1.6 code illustrating StatAssist implementation in Algorithm 2. The actual implementation may vary according to training workflows or PyTorch versions.

### C.2. GradBoost Optimizers

Our Gradboost method in Section 3.2 is applicable to any existing optimizer implementations by adding extra lines to the gradient calculation. An example algorithm for GradBoost-applied momentum-SGD [50] and AdamW [39] are provided in Algorithm 3 and 4. Please refer to

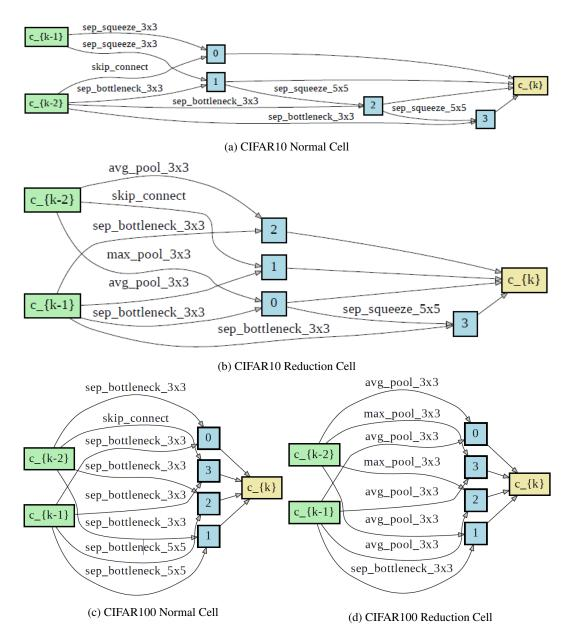


Figure 4: Visualizations of cells found with PDARTS in StatAssist and Gradboost QAT setting. **sep\_squeeze\_nxn**: squeeze convolution with depth-wise convolutions and point-wise convolutions. **sep\_bottleneck\_nxn**: squeeze convolution with  $n \times n$  depth-wise convolutions and  $1 \times 1$  point-wise convolutions. **skip\_connect**: a skip connection with Add operation. **max\_pool\_nxn**:  $n \times n$  max pooling. **avg\_pool\_nxn**:  $n \times n$  average pooling.

optimizer.py in our source code for detailed Grad-Boost applications to Pytorch 1.6 optimizers.

### **D.** Experiments on StatAssist and GradBoost

To empirically evaluate our proposed StatAssist and GradBoost, we perform three sets of experiments on training different lightweight models with StatAssist and Grad-Boost QAT from scratch. The results on classification, object detection, semantic segmentation, and style transfer prove the effectiveness of our method in both quantitative and qualitative ways.

## **D.1. Experimental Setting**

**Training Protocol** Our main contribution in Section 1 focuses on making the optimizer robust to gradient approximation error caused by STE during the back-propagation of QAT. To be more specific, we initialize the optimizer with

Algorithm 1 Quantization-aware training (QAT) with StatAssist and GradBoost

- 1: Prepare a full-precision (FP) model with *fakequantization* compatibility.
- 2: Create a training workflow of the Full-precision (FP) model.
- 3: Replace the optimizer with the GradBoost-applied version.
- 4: Run StatAssist using the code provided in Algorithm 2.
- 5: Prepare the model for QAT with *layer-fusion* and *fakequantization*.
- 6: Start QAT from scratch.
- 7: Convert model to INT8-quantized version.
- 8: Evaluate the model performance.

#### Algorithm 2 PyTorch code for StatAssist

```
import torch
import torch.nn as nn
import torch.optim as optim
import torch.quantization as quantization
```

# Define model, optimizer, and learning rate scheduler.

FP\_EPOCHS = 1

```
for epoch in range(FP_EPOCHS):
    lr = lr_scheduler.step(epoch)
```

for param\_group in optimizer.param\_groups:
 param\_group['lr'] = lr
 train\_acc, train\_loss = train(model,

train\_loader, optimizer, criterion, num\_class, epoch, device=device)

# Start training

```
# Convert model to INT8 for evaluation.
quantization.convert(model.eval(),inplace = True)
```

StatAssist and distort a random subset of gradients on each update step via GradBoost. As an optimizer updates its momentum by itself each step, we simply apply StatAssist by running the optimizer with FP model for a single epoch. Our StatAssist also replaces the learning rate warm-up process in conventional model training schemes. For Grad-Boost, we modify the gradient update step of each optimizer with equations 5 through 8.

**Implementation Details** We train our models using Py-Torch [43] and follow the methodology of PyTorch quan-

#### Algorithm 3 SGD with GradBoost

- given initial learning rate α ∈ ℝ, momentum factor β<sub>1</sub> ∈ ℝ, weight decay L<sub>2</sub> regularization factor λ ∈ ℝ, exponential-moving max and min decay factor γ<sub>1</sub> ∈ ℝ, noise clamping factor γ<sub>2</sub> ∈ ℝ, and noise decay factor γ<sub>3</sub> ∈ ℝ
- initialize time step t ← 0, parameter vector θ<sub>t=0</sub> ∈ ℝ<sup>n</sup>, first moment vector m<sub>t=0</sub> ← θ, schedule multiplier η<sub>t=0</sub> ∈ ℝ, gradient maximum max<sup>g</sup><sub>0</sub> ← 1, and gradient minimum min<sup>g</sup><sub>0</sub> ← 0
- 3: repeat

```
4: t \leftarrow t + 1
```

- 5:  $\nabla f_t(\theta_{t-1}) \leftarrow \text{SelectBatch}(\theta_{t-1}) \triangleright \text{select batch and return}$ the corresponding gradient
- 6:  $\boldsymbol{g}_t \leftarrow \nabla f_t(\theta_{t-1}) + \lambda \theta_{t-1}$
- 7:  $max_t^g \leftarrow \gamma_1 max_{t-1}^g + (1 \gamma_1)max(max_{t-1}^g, g_t) \triangleright$  here and below all operations are element-wise
- 8:  $\min_{t}^{\mathbf{g}} \leftarrow \gamma_{1} \min_{t=1}^{\mathbf{g}} + (1 \gamma_{1}) \min(\min_{t=1}^{\mathbf{g}}, \mathbf{g}_{t})$
- 9:  $b_t = max_t^g min_t^g$
- 10: Random sample  $\psi \sim Laplace(0, b_t)$  and  $k \sim Bernoulli(0, \frac{1}{2})$
- 11:  $\psi \leftarrow sign(\boldsymbol{g}_t) * |\psi|$
- 12:  $\psi \leftarrow min(max(\psi, 0), \gamma_2)$
- 13:  $g_t \leftarrow g_t + k(1 \gamma_3^t)\psi \triangleright$  add noise only if k = 1.  $\gamma_3$  is taken to the power of t
- 14:  $\eta_t \leftarrow \text{SetScheduleMultiplier}(t) \triangleright$  can be fixed, decay, be used for warm restarts
- 15:  $\boldsymbol{m}_t \leftarrow \beta_1 \boldsymbol{m}_{t-1} + \eta_t \alpha \boldsymbol{g}_t$
- 16:  $\theta_t \leftarrow \theta_{t-1} m_t \eta_t \lambda \theta_{t-1}$
- 17: **until** stopping criterion is met
- 18: return optimized parameters  $\theta_t$

### Algorithm 4 AdamW with GradBoost

- given initial learning rate α ∈ ℝ, momentum factor β<sub>1</sub> ∈ ℝ, second-order momentum factor β<sub>2</sub> ∈ ℝ, ε = 10<sup>-8</sup>, weight decay L<sub>2</sub> regularization factor λ ∈ ℝ, exponential-moving max and min decay factor γ<sub>1</sub> ∈ ℝ,noise clamping factor γ<sub>2</sub> ∈ ℝ, and noise decay factor γ<sub>3</sub> ∈ ℝ
- 2: initialize time step  $t \leftarrow 0$ , parameter vector  $\theta_{t=0} \in \mathbb{R}^n$ , first moment vector  $\boldsymbol{m}_{t=0} \leftarrow \boldsymbol{\theta}$ , second moment vector  $\boldsymbol{v}_{t=0} \leftarrow \boldsymbol{\theta}$ , schedule multiplier  $\eta_{t=0} \in \mathbb{R}$ , gradient maximum  $max_0^g \leftarrow 1$ , and gradient minimum  $min_0^g \leftarrow 0$
- 3: repeat
- 4:  $t \leftarrow t+1$
- 5:  $\nabla f_t(\theta_{t-1}) \leftarrow \text{SelectBatch}(\theta_{t-1}) \triangleright \text{select batch and return}$ the corresponding gradient
- 6:  $\boldsymbol{g}_t \leftarrow \nabla f_t(\theta_{t-1}) + \lambda \theta_{t-1}$
- 7:  $max_t^g \leftarrow \gamma_1 max_{t-1}^g + (1 \gamma_1)max(max_{t-1}^g, g_t) \triangleright$  here and below all operations are element-wise
- 8:  $\min_{t}^{\mathbf{g}} \leftarrow \gamma_1 \min_{t=1}^{\mathbf{g}} + (1 \gamma_1) \min(\min_{t=1}^{\mathbf{g}}, \mathbf{g}_t)$
- 9:  $b_t = max_t^g min_t^g$
- 10: Random sample  $\psi \sim Laplace(0, b_t)$  and  $k \sim Bernoulli(0, \frac{1}{2})$
- 11:  $\psi \leftarrow sign(\mathbf{g}_t) * |\psi|$
- 12:  $\psi \leftarrow min(max(\psi, 0), \gamma_2)$
- 13:  $\boldsymbol{g}_t \leftarrow \boldsymbol{g}_t + k(1 \gamma_3^t)\psi \triangleright$  add noise only if k = 1.  $\gamma_3$  is taken to the power of t
- 14:  $\boldsymbol{m}_t \leftarrow \beta_1 \boldsymbol{m}_{t-1} + (1 \beta_1) \boldsymbol{g}_t$ 15:  $\boldsymbol{v}_t \leftarrow \beta_2 \boldsymbol{v}_{t-1} + (1 - \beta_2) \boldsymbol{g}_t^2$
- 15:  $\mathbf{v}_t \leftarrow \beta_2 \mathbf{v}_{t-1} + (1 \beta_2) \mathbf{g}_t^2$ 16:  $\hat{\mathbf{m}}_t \leftarrow \mathbf{m}_t / (1 - \beta_1^t)$ 
  - $\triangleright \beta_1$  is taken to the power of t
- 17:  $\hat{\mathbf{v}}_t \leftarrow \mathbf{v}_t/(1-\beta_t^2)$   $\triangleright \beta_2$  is taken to the power of t 18:  $\eta_t \leftarrow \text{SetScheduleMultiplier}(t) \triangleright \text{ can be fixed, decay, or also be used for warm restarts}$
- 19:  $\theta_t \leftarrow \theta_{t-1} \eta_t \left( \alpha \hat{w}_t / (\sqrt{\hat{v}_t} + \epsilon) + \lambda \theta_{t-1} \right)$
- 20: until stopping criterion is met
- 21: **return** optimized parameters  $\theta_t$

tization library. Typical PyTorch [43] code illustrating StatAssist implementation is in Appendix C.1. Detailed algorithms for different GradBoost optimizers are in Appendix C.2.

For the optimal latency, we tuned the components of each model for the best trade-off between model performance and compression. As mentioned in Section 2.3, the latency gap between the conceptual design and the actual implementation is critical. The *layer fusion*, integrating the convolution, normalization, and activation into a single convolution operation, can improve the latency by reducing the conversion overhead between FP and lower-bit. For better trade-off between the accuracy (mAP, mIOU, image quality) and efficiency (latency, FLOPs, compression rate), we modified models in the following ways: .

- We first replaced each normalization and activation function that comes after a convolution (Conv) layer with the Batch Normalization (BN) [21] and ReLU [9]. For special modules like *Conv-Concatenate-BN-ReLU* or *Conv-Add-BN-ReLU* in ESPNets [41, 42], we inserted an extra 1 × 1 *Conv* before BN.
- For MobileNetV3 + LRASPP, we replaced the 49 × 49 *Avg-Pool Stride=(16, 20)* in LRASPP with 25 × 25 *Avg-Pool Stride=(8, 8)* to train models with 768 × 768 random-cropped images instead of 2048 × 1024 fullscale images.
- Quantizing the entire layers of a model except the last single layer yields the best trade-off between accuracy and efficiency.

### **D.2.** Classification

We first compare the *classification* performance of different lightweight models on the ImageNet [48] dataset in Table 7.We used the quantized-version of each model, pre-trained FP weights, and training methodology from torchvision [43] 0.6.0. We found out that the performance gap between a quantized model fine-tuned with FP weights and each FP counterpart varies according to the architectural difference. In particular, the channelshuffle mechanism in ShuffleNetV2 [40] seems to widen the gap. Our method successfully narrows the gap to no more than 0.9%, proving that the scratch training of *fakequantized* [23] models with StatAssist and GradBoost is essential for better quantized performance.

### **D.3.** Object Detection

For the *object detection*, we used two lightweightdetectors: SSD-Lite-MobileNetV2 (SSD-mv2) [49] and Tiny-DSOD (T-DSOD) [33]. We trained the models with Nesterov-momentum SGD [50] on PASCAL-VOC 2007 [7] following default settings of the papers. For training T-DSOD, we set the initial learning rate lr = 2e - 2 and scaled the rate into 0.1 at the iterations 120K and 150K, over entire 180K iteration. In SSD-mv2 training case, we used total 120K iteration with scaling at 80K and 100K. The initial learning rate was set to 1e - 2. For each case, we set the batch size of 64. For testing, we slightly modified the detectors to fuse all the layers in each model.

Table 8 shows the evaluation results on two light-weight detectors, T-DSOD and SSD-mv2. Following our theoretical analysis, the quantized model trained with pre-trained FP weight fine-tuning could not surpass the performance of the FP model, which acts like an upper-bound. On the contrary, we can see that it is possible to make the quantized outperform the original FP by training each model from scratch using our method.

This is counter-intuitive in that there still exists enough room for improvements in the FP's representational capacity. However, our method still can't be a panacea for any INT8 conversion since the model architecture should be modified due to limitations explained in Section 2.3. This modification would induce a performance degradation if the FP model was not initially designed for the quantization.

### **D.4. Semantic Segmentation**

We also evaluated our method on *semantic segmentation* with three lightweight-segmentation models: ESPNet [41], ESPNetV2 [42], and MobileNetV3 + LRASPP (Mv3-LRASPP) [17]. We trained the models on Cityscapes [5] following default settings from [3]. For training, we used Nesterov-momentum SGD [50] with the initial learning rate lr = 7e - 3 and *poly* learning rate schedule [17]. We trained our models with 768 × 768 random-cropped *train* images to fit a model in a single NVIDIA P40 GPU. The evaluation was performed with full-scale 2048 × 1024 *val* images. For Mv3-LRASPP, we also made extra variations to the original architecture settings from [17] (as in our supplementary material) to examine promising performance-compression trade-offs.

The segmentation results in Table 9 are in consensus with the results in D.3. While quantized models fine-tuned with FP weights suffer from an average 0.65% *mIOU drop* compared to their FP counterparts, the StatAssist + GradBoost trained models maintain or slightly surpass the performance of the FP with an average 0.13% *mIOU gain*. While it is cost-efficient to use *hard-swish* activation [17] in the FP versions of the MobileNetV3, the Add and Multiply operations used in *hard-swish* seems to generate extra quantization errors during the training and degrade the final quantized performance. Our modified version of MobileNetV3 (Mv3-LRASPP-Large-RE, Mv3-LRASPP-Small-RE), in which all *hard-swish* activations are replaced with the ReLU, states that the right choice of activation function is impor-

Model	Params	FLOPs	FP training	QAT Fine-tune	StatAssist Only	StatAssist GradBoost
ResNet18 [13]	11.68M	1.82B	69.7	68.8	68.9	69.6
MobileNetV2 [49]	3.51M	320.2M	71.8	70.3	70.7	71.5
ShuffleNetV2 [40]	2.28M	150.6M	69.3	63.4	67.7	68.8
ShuffleNetV2×0.5 [40]	1.36M	43.65M	58.2	44.8	56.8	57.3

Table 7: Classification results (Top 1 accuracy) on the ImageNet [48] dataset. **FP**: Full-Precision models with floatingpoint computations. **QAT**: Quantized models trained or fine-tuned with quantization-aware-training. **Params**: Number of parameters of each model. **FLOPs**: FLOPs measured w.r.t. a  $224 \times 224$  input. The performance gap between each quantized model fine-tuned with FP pre-trained weights (**QAT Fine-tune**) and its FP counterpart (**FP Training**) varies according to the model architecture. Our method (**StatAssist & GradBoost**) effectively narrows the gap, especially for ShuffleNetV2 [40] structures (**Row 3 and 4**). We used the quantized-version of each model, pre-trained FP weights, and training methodology from torchvision [43].

Model	Params	FLOPs	FP training	QAT Fine-tune	StatAssist Only	StatAssist GradBoost
T-DSOD [33] SSD-mv2 [38]	2.17M	2.24B	71.5 71.0	71.4 70.8	71.9 71.1	72.0 71.3

Table 8: Object detection results (mAP) on PASCAL-VOC 2007 dataset. **FP**: Full-Precision models with floating-point computations. **QAT**: Quantized models trained or fine-tuned with quantization-aware-training. **Params**: Number of parameters of each model. **FLOPs**: FLOPs measured w.r.t. a  $300 \times 300$  input. While quantized models fine-tuned with FP pre-trained weights (**QAT Fine-tune**) show an marginal mAP drop compared to their FP counterparts (**FP Training**), the models trained from scratch with our proposed method (**StatAssist & GradBoost**) achieve the mAP gain in the INT8 quantization setting.

Model	Params	FLOPs	FP Training	QAT Fine-tune		StatAssist GradBoost
ESPNet [41]	0.60M	30.2B	65.4	64.6	65.0	65.5
ESPNetV2 [42]	3.43M	48.6B	64.4	63.8	64.6	64.5
Mv3-LRASPP-Large [17]	2.42M	12.8B	65.3	64.5	64.7	65.2
Mv3-LRASPP-Small [17]	0.75M	3.95M	62.5	61.7	61.6	62.1
Mv3-LRASPP-Large-RE (Ours) Mv3-LRASPP-Small-RE (Ours)			65.5 61.5	64.9 61.2	65.1 62.1	65.8 62.3

Table 9: Semantic segmentation (mIOU) on Cityscapes *val* set. **FP**: Full-Precision models with floating-point computations. **QAT**: Quantized models trained or fine-tuned with QAT. **RE**: Replace the *hard-swish* activation [17] with *ReLU* [9]. **Large & Small**: Different model configurations targeted at high and low resource use cases respectively. **Params**: Number of parameters of each model. **FLOPs**: FLOPs measured w.r.t. a  $2048 \times 1024$  input. While quantized models fine-tuned with FP pre-trained weights (**QAT Fine-tune**) show an average 0.65% *mIOU* drop compared to their FP counterparts (**FP Training**), models trained from scratch with our proposed method (**StatAssist & GradBoost**) achieve an average 0.13% *mIOU gain* even in the INT8 quantization setting. Row 5 and 6 are promising segmentation candidates for an edge-device with high and low resource capacity accordingly.

tant for the quantization-aware model architecture.

## **D.5. Style Transfer**

We further evaluate the robustness of our method against unstable training losses by training the *Pix2Pix* [22] *style*  *transfer* model with minimax [10] generation loss. For the *layer fusion* compatibility, we used ResNet-based Pix2Pix model proposed by Li *et al.* [31] and Adam [25] optimizer with our StatAssist and GradBoost. We only applied the *fake-quantization* [8] to the model's *Generator* since the

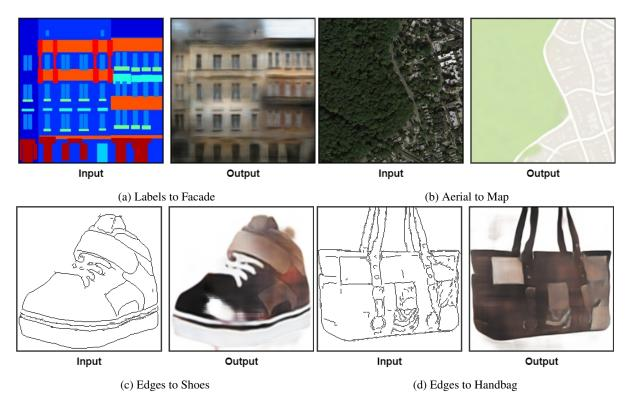


Figure 5: Examples results of the quantized Pix2Pix [22] model on several image-to-image style transfer problems. The proposed StatAssist and GradBoost enables the scratch training of Pix2Pix model with minimax image generation loss even in the *fake-quantized* [8] condition.

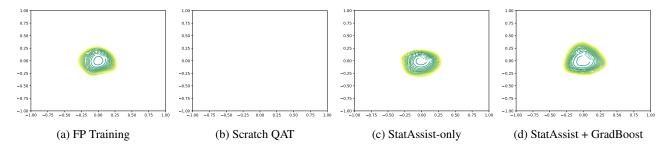


Figure 6: Loss landscapes [30] of a MobileNetV2 [49] on the CIFAR-10 [27] with full-precision (FP) training, original scratch quantization-aware training (QAT) [23], StatAssist-only, and StatAssist + GradBoost QAT (*left to right*). Each StatAssist-only and StatAssist + GradBoost QAT model shows a stable loss landscape similar to that of the FP-trained model while the scratch QAT model draws a flat surface. The StatAssist + GradBoost QAT model also covers a wider range of the loss terrain, indicating that the GradBoost method broadens the search area for optimal local-minima.

*Discriminator* is not used during the inference. Example results on several image-to-image style transfer problems are in Figure 5. We demonstrate that our method also fits well to the *fuzzy* training condition without causing the *mode collapse* [10], which is considered as a sign of failure in minimax-based generative models. As demonstrated in Figure 5, our method successfully trained the Pix2Pix model on different image-to-image style transfer problems.

# E. Possible Considerations for Quantization-Aware Model Designing and Training

From the above results, we can raise an issue regarding the importance of the full-precision (FLOAT32) pretrained model to initiate quantization-aware training. Previous works have assumed that the loss surface of a quantized (INT8) model is the approximated version of the loss surface of full-precision (FLOAT32) model, and hence, been focusing on fine-tuning of *fake-quantized* model to narrow the approximation gap. Our observations, however, show a new possibility that the quantized loss surface itself has a different and better local minima. In above experiments, we show that using only a single epoch in full-precision (FLOAT32) setting to warm-up the optimizer with a proper direction of gradient momentum can achieve comparable or better results than using the fullprecision (FLOAT32) pre-trained weight. As shown in Figure 6d, the combination of StatAssist and GradBoost stabilizes the training and broadens the search area for optimal local minima during QAT.