Dark Matter and the XENON1T electron recoil excess

Kristjan Kannike, Martti Raidal, and Hardi Veermäe

National Institute of Chemical Physics and Biophysics, Rävala 10, Tallinn 10143, Estonia

Alessandro Strumia

Dipartimento di Fisica dell'Università di Pisa, Italia

Daniele Teresi

Dipartimento di Fisica dell'Università di Pisa and INFN, Italia

(Dated: June 15, 2022)

We show that the electron recoil excess around 2 keV claimed by the XENON collaboration can be fitted by DM or DM-like particles having a fast component with velocity of order ~ 0.1 . Those particles cannot be part of the cold DM halo of our Galaxy, so we speculate about their possible nature and origin, such as fast moving DM sub-haloes, semi-annihilations of DM and relativistic axions produced by a nearby axion star. Feasible new physics scenarios must accommodate exotic DM dynamics and unusual DM properties.

INTRODUCTION

The XENON collaboration reported results of searches for new physics with low-energy electronic recoil data recorded with the XENON1T detector [1]. They claim an excess of events over the known backgrounds in the recoil energy E_R range 1-7 keV, peaked around 2.4 keV. The local statistical significance is around 3-4 σ , although part of the excess could be due to a small tritium background in the XENON1T detector [1].

The statistical significance of the excess is 3.5σ when interpreted in terms of axions [2-4] emitted by thermal processes in the Sun. This interpretation, considered by the XENON collaboration [1], depends on the axionelectron coupling g_{ae} , that dominates both the detection and the production in the Sun. Interestingly, the Sun emits such axions in the desired energy range with a spectrum that can fit the excess. Although the solar axion scenario has all the ingredients to explain the anomaly, the needed parameter space is excluded by stellar cooling bounds on the axion-electron coupling [5–9]. Indeed, to fit the excess, the XENON collaboration requires $g_{ae} \approx 3.7 \cdot 10^{-12}$ while stellar cooling constraints imply $g_{ae} \lesssim 0.3 \cdot 10^{-12}$. As the XENON1T rate scales as g_{ae}^4 , bounds from cooling of hotter stars rule out this scenario quite convincingly. Neutrinos with a hypothetical magnetic moment are similarly excluded [1]. Particles with small renormalizable interactions are less constrained by hotter stars [10, 11]. Still, this study demonstrates the need for a flux of fast particles in order to fit the data.

Since DM exists, it is interesting to study whether the XENON1T anomaly can be explained in some DM scenario. A narrow peak in the recoil energy E_R can be provided by absorption of a light bosonic DM particle [1, 12] or by DM DM $e \rightarrow$ DM e semi-absorption [13]. Scatterings of DM particles provide a broader structure, but cold DM particles are too slow, even when taking into account a Maxwellian-like tail of their velocity distribution around or above the cut-off due to the escape velocity from the Milky Way, 0.0015 < $v_{\rm esc}$ < 0.002 [14] in natural units. As we will see, the XENON1T excess needs a flux of fast (and possibly even relativistic) particles.

In this work we demonstrate that a flux of fast DM can provide a good fit to the XENON1T excess, and determine the necessary flux and velocity. Our results show that adding a free tritium abundance to the detector does not improve the fit. We later speculate about possible origins of such a fast DM component.

FAST DM FIT TO XENON1T DATA

We consider an elastic $DM e \rightarrow DM e'$ scattering between a DM particle with initial velocity \vec{v}_{DM} and an electron with initial velocity \vec{v}_e that acquires final velocity \vec{v}'_e . Assuming, for simplicity, that they are parallel and non-relativistic, the transferred recoil energy is

$$E_R \equiv E_{e'} - E_e = 2\mu v_{\rm rel} v_{\rm CM}$$

$$\simeq \begin{cases} 2m_{\rm DM} v_e (v_{\rm DM} - v_e) & \text{for } m_{\rm DM} \ll m_e, \\ 2m_e v_{\rm DM} (v_{\rm DM} - v_e) & \text{for } m_{\rm DM} \gg m_e, \end{cases}$$
(1)

and the transferred momentum is

$$q \equiv m_{\rm DM}(v'_{\rm DM} - v_{\rm DM}) = -2\mu v_{\rm rel}$$
$$\simeq -\begin{cases} 2m_{\rm DM}(v_{\rm DM} - v_e) & \text{for } m_{\rm DM} \ll m_e, \\ 2m_e(v_{\rm DM} - v_e) & \text{for } m_{\rm DM} \gg m_e, \end{cases}$$
(2)

where $v_{\rm CM} \equiv (m_e v_e + m_{\rm DM} v_{\rm DM})/(m_e + m_{\rm DM})$ is the center-of-mass velocity, $v_{\rm rel} \equiv v_{\rm DM} - v_e$ is the relative velocity, and $\mu \equiv m_e m_{\rm DM}/(m_e + m_{\rm DM})$ is the reduced mass. We see that the desired $E_R \sim 2.4 \,\rm keV$ can be obtained for $m_{\rm DM} \gg m_e$ with $v_{\rm DM} \approx 0.1$ or for $m_{\rm DM} \ll m_e$ and faster DM, that becomes relativistic for $m_{\rm DM} \sim 0.1 m_e$. Notice that $E_R \simeq q v_{\rm CM}$ so that $q^2 \approx (40 \,\rm keV)^2$.

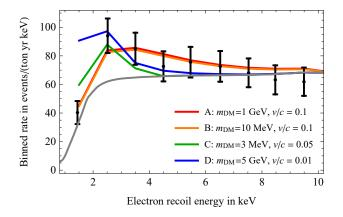


FIG. 1. Sample spectra for different values of DM mass and velocity. The gray curve is the background claimed by XENON1T (assuming negligible tritium contribution) and the data points are shown in black.

We validate the above estimates by performing a detailed computation taking into account the Xe atomic structure, along the lines of [15, 16]. In particular, we use the relativistic wave-functions for the ionization factor provided in [16].

For a fixed DM velocity v_{DM} (hereafter denoted by v to simplify the notation), the differential cross-section is

$$\frac{d\sigma v}{dE_R} = \frac{\sigma_e}{2m_e v} \int_{q_-}^{q_+} a_0^2 q \, dq |F(q)|^2 K(E_R, q), \qquad (3)$$

where σ_e is the free electron cross-section at fixed momentum transfer $q = 1/a_0$, where $a_0 = 1/(\alpha m_e)$ is the Bohr radius. The limits of integration are

$$q_{\pm} = m_{\rm DM} v \pm \sqrt{m_{\rm DM}^2 v^2 - 2m_{\rm DM} E_R}.$$
 (4)

We assume the DM form factor F(q) = 1 obtained, e.g., from heavy mediators. The atomic excitation factor $K(E_R, q)$ is taken from [17] and includes the relativistic corrections, relevant at large momentum exchange. For $E_R \sim \text{keV}$ recoil energies, the excitation factor is dominated by the n = 3 and n = 4 atomic shells, the former starting at $E_R > 1.17$ keV. The differential rate is given by

$$\frac{dR}{dE_R} = n_T n_{\rm DM} \frac{d\sigma v}{dE_R} \,, \tag{5}$$

where $n_T \simeq 4.2 \times 10^{27}$ /ton is the number density of Xenon atoms, and $n_{\rm DM}$ is the number density of the fast DM component. The rate depends on the product $n_{\rm DM}\sigma_e$, which we fit to the XENON1T excess. To compare the spectra with the XENON1T data, we smear them by a detector resolution $\sigma_{\rm det} = 0.45$ keV [18], approximated as constant, multiply by the efficiency given in [1] and bin them as the available data in [1]. We perform the

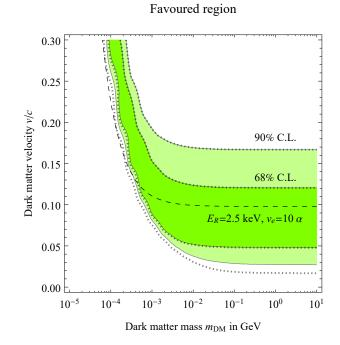


FIG. 2. Fit to the XENON1T excess as a function of the DM mass and velocity assuming negligible tritium (continuous contours) and allowing for a free tritium abundance (dotted contours). The numerical fit roughly follows the analytic estimate of eq. (1) (dashed curve).

fit both with negligible and free tritium abundance. In the latter case, the tritium signal shape is taken from [18] and its magnitude is fitted.

Fig. 1 compares the XENON1T data to sample spectra of the electron excess, computed for some values of the DM mass and velocity.

Fig. 2 shows which values of these parameters best fit the energy spectrum of the excess. We find that DM heavier than the electron with velocities $v_{\rm DM} \sim 0.1$ fits the excess well. On the other hand, lower masses do not provide sufficiently high electron recoil (unless the DM velocity is increased to relativistic values), whereas slower DM (even if heavier, to provide sufficient recoil) tends to give a too large signal in the first bin 1–2 keV. Allowing for a free amount of tritium background (dotted contours in fig. 2) does not shift significantly the best-fit regions because tritium reproduces the energy spectrum of the excess less well than fast DM.

Fig. 3 shows the values of the number density of the fast DM component times its cross section on electrons needed to reproduce the excess rate claimed by XENON1T.

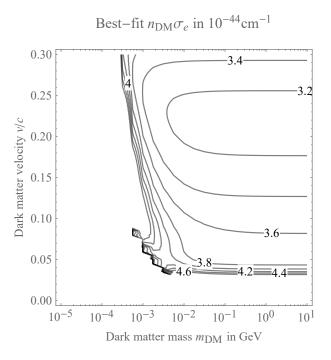


FIG. 3. Value of the DM number density (fast component) times cross section on electrons that best fits the excess rate claimed by T as a function of the DM mass and velocity. Regions that provide a good fit are shown in Fig. 2.

DISCUSSION AND SPECULATIONS

We have seen that the XENON1T electron recoil excess can be interpreted as due to a flux of high velocity particles. Their velocities have to be so high that these particles cannot be gravitationally bound to the DM halo of our Galaxy. Here we will speculate about possible physical origins of such flux of fast DM-like particles. One needs to consider non-trivial DM dynamics, that must be consistent with all constraints. For example, DM upscattering by cosmic rays [19] seems not to be consistent with other experiments.

One possibility is that the Earth is currently passing through a DM (sub-)halo that moves with a very high speed relative to us. The origin of such halo is, however, unclear, as the required velocities $v \gtrsim 0.05$ are an order of magnitude larger than the velocity dispersions in nearby rich galaxy clusters.

Another possibility is that a flux of fast DM is produced by semi-annihilation processes (see e.g. [20–24]) such as $\phi\phi \rightarrow \phi X$, where ϕ denotes the DM particle and X is extra particles. In case X has a negligible mass, a mono-energetic flux with $v_{\rm DM} = 0.6$ is produced. The speed can be different if, instead of ϕ , the final state contains a particle ϕ' with a different mass (and possibly different interactions with electrons and SM particles). A continuous spectrum is obtained if multiple particles X are involved in the process. DM heavier than $T/v_{\rm esc} \sim 1 \, {\rm GeV}$ can accumulate in the Sun or the Earth through elastic scattering with SM particles. The resulting rate of semi-annihilation process in their centers is at most equal to the capture rate, that is at most geometric. In the most optimistic limit where all DM particles are captured the equilibrium flux of fast DM particles from the Earth is $\Phi_{\rm DM} = \rho_{\rm DM}^{\rm slow} v_{\rm DM}^{\rm slow}/(8m_{\rm DM})$, where $\rho_{\rm DM}^{\rm slow} \approx 0.3 \, {\rm GeV/cm^3}$ is the usual density of DM particles with $v_{\rm DM}^{\rm slow} \sim 10^{-3}$. The XENON excess rate can be reproduced, for example, if the DM cross section on electrons is a few orders of magnitude below $10^{-36} \, {\rm cm^2}$, the critical value for efficient capture by the Earth, consistently with experimental bounds [25]. Similarly, one can consider radioactive DM that slowly decays into energetic dark particles.

Another possibility is that DM contains structures similar to matter, with a lighter faster dark-electron coupled by some dark photon to slower and heavier dark-nuclei, possibly in the form of dark-atoms (see e.g. [26]).

As another example, some DM may consist of axions in the form of axion stars [27-29], in addition to DM in the form of smooth halos. This implies that some fraction of the DM mass is confined in the compact star-like objects, and the observed DM halos contain axion stars. As is well known, scenarios of this kind require some hypothetical mechanism of axion star formation. The generic prediction of axion star dynamics is that they oscillate and emit both relativistic axions as well as photons in the form of radio bursts [28, 30]. The axion-electron coupling g_{ae} (needed to explain the XENON1T results) can differ from the axion-photon coupling $g_{a\gamma}$ (which produces radio bursts and other axion signatures involving photons and electric and magnetic fields). So one can conceive scenarios of axion stars that satisfy bounds from photon signals. If a nearby axion star exists, such as the hypothetical Planet 9 [31–33], it may be invisible and yet produce the required relativistic flux of axions without being excluded. Whether such exotic axion stars exist or not requires a dedicated study.

CONCLUSIONS

The excess in the electron recoil energy spectrum around 2 keV claimed by the XENON1T collaboration could be produced by fast DM or DM-like particles hitting electrons with DM velocity $v \sim 0.1$. A fast DM component is needed because the cold DM with $v \sim 10^{-3}$ recoiling on electrons produces an excess at lower energies. This result persists the XENON1T is partly due to tritium background. We speculated about possible exotic DM dynamics that produces the needed fast DM component.

ACKNOWLEDGEMENTS

AS thanks Robert Foot, Christian Gross, Maxim Pospelov, Filippo Sala and Juri Smirnov for discussions. DT thanks Dario Buttazzo and Paolo Panci for discussions and collaboration on related work. The work of AS and DT is supported by the ERC grant NEO-NAT. KK, MR and HV were supported by the Estonian Research Council grants PRG803 and PRG434, by the European Regional Development Fund and programme Mobilitas grants MOBTT86, MOBJD381, MOBTT5, MOBTP135, and by the EU through the European Regional Development Fund CoE program TK133 "The Dark Side of the Universe".

- [1] E. Aprile et al., (2020), arXiv:2006.09721 [hep-ex].
- [2] R. Peccei and H. R. Quinn, Phys. Rev. Lett. 38, 1440 (1977).
- [3] S. Weinberg, Phys. Rev. Lett. 40, 223 (1978).
- [4] F. Wilczek, Phys. Rev. Lett. 40, 279 (1978).
- [5] N. Viaux, M. Catelan, P. B. Stetson, G. Raffelt, J. Redondo, A. A. R. Valcarce, and A. Weiss, Phys. Rev. Lett. 111, 231301 (2013), arXiv:1311.1669 [astro-ph.SR].
- [6] M. M. Miller Bertolami, B. E. Melendez, L. G. Althaus, and J. Isern, JCAP **10**, 069 (2014), arXiv:1406.7712 [hepph].
- [7] A. H. Córsico, A. D. Romero, L. r. G. Althaus, E. García-Berro, J. Isern, S. O. Kepler, M. M. Miller Bertolami, D. J. Sullivan, and P. Chote, J. Cosmology Astropart. Phys. **2016**, 036 (2016), arXiv:1605.06458 [astro-ph.SR].
- [8] T. Battich, A. H. Córsico, L. G. Althaus, M. M. Miller Bertolami, and M. Bertolami, JCAP 08, 062 (2016), arXiv:1605.07668 [astro-ph.SR].
- [9] M. Giannotti, I. G. Irastorza, J. Redondo, A. Ringwald, and K. Saikawa, JCAP **10**, 010 (2017), arXiv:1708.02111 [hep-ph].
- [10] H. An, M. Pospelov, and J. Pradler, Phys. Rev. Lett. 111, 041302 (2013), arXiv:1304.3461 [hep-ph].
- [11] H. An, M. Pospelov, J. Pradler, and A. Ritz, Phys. Lett. B 747, 331 (2015), arXiv:1412.8378 [hep-ph].
- [12] F. Takahashi, M. Yamada, and W. Yin, (2020), arXiv:2006.10035 [hep-ph].

- [13] J. Smirnov and J. F. Beacom, (2020), arXiv:2002.04038 [hep-ph].
- [14] M. C. Smith *et al.*, Mon. Not. Roy. Astron. Soc. **379**, 755 (2007), arXiv:astro-ph/0611671.
- [15] R. Essig, J. Mardon, and T. Volansky, Phys. Rev. D 85, 076007 (2012), arXiv:1108.5383 [hep-ph].
- [16] B. Roberts and V. Flambaum, Phys. Rev. D 100, 063017 (2019), arXiv:1904.07127 [hep-ph].
- [17] B. Roberts, V. Dzuba, V. Flambaum, M. Pospelov, and Y. Stadnik, Phys. Rev. D 93, 115037 (2016), arXiv:1604.04559 [hep-ph].
- [18] E. Aprile *et al.* (XENON), (2020), arXiv:2003.03825 [physics.ins-det].
- [19] Y. Ema, F. Sala, and R. Sato, Phys. Rev. Lett. 122, 181802 (2019), arXiv:1811.00520 [hep-ph].
- [20] F. D'Eramo and J. Thaler, JHEP 06, 109 (2010), arXiv:1003.5912 [hep-ph].
- [21] A. Kamada, H. J. Kim, H. Kim, and T. Sekiguchi, Phys. Rev. Lett. **120**, 131802 (2018), arXiv:1707.09238 [hepph].
- [22] G. Belanger, K. Kannike, A. Pukhov, and M. Raidal, JCAP **01**, 022 (2013), arXiv:1211.1014 [hep-ph].
- [23] G. Bélanger, K. Kannike, A. Pukhov, and M. Raidal, JCAP 06, 021 (2014), arXiv:1403.4960 [hep-ph].
- [24] A. Hektor, A. Hryczuk, and K. Kannike, JHEP 03, 204 (2019), arXiv:1901.08074 [hep-ph].
- [25] R. Essig, A. Manalaysay, J. Mardon, P. Sorensen, and T. Volansky, Phys. Rev. Lett. **109**, 021301 (2012), arXiv:1206.2644 [astro-ph.CO].
- [26] J. D. Clarke and R. Foot, JCAP 01, 029 (2016), arXiv:1512.06471 [astro-ph.GA].
- [27] E. W. Kolb and I. I. Tkachev, Phys. Rev. Lett. 71, 3051 (1993), arXiv:hep-ph/9303313.
- [28] D. Levkov, A. Panin, and I. Tkachev, Phys. Rev. Lett. 121, 151301 (2018), arXiv:1804.05857 [astro-ph.CO].
- [29] B. Eggemeier and J. C. Niemeyer, Phys. Rev. D 100, 063528 (2019), arXiv:1906.01348 [astro-ph.CO].
- [30] D. Levkov, A. Panin, and I. Tkachev, (2020), arXiv:2004.05179 [astro-ph.CO].
- [31] K. Batygin, F. C. Adams, M. E. Brown, and J. C. Becker, Phys. Rep. 805, 1 (2019), arXiv:1902.10103 [astro-ph.EP].
- [32] K. Batygin and M. E. Brown, AJ 151, 22 (2016), arXiv:1601.05438 [astro-ph.EP].
- [33] J. Scholtz and J. Unwin, (2019), arXiv:1909.11090 [hepph].