# **Efficient Initial Pose-graph Generation for Global SfM**

Daniel Barath<sup>1,2</sup>, Dmytro Mishkin<sup>1</sup>, Ivan Eichhardt<sup>2</sup>, Ilia Shipachev<sup>1</sup>, and Jiri Matas<sup>1</sup>

Visual Recognition Group, Faculty of Electrical Engineering, Czech Technical University in Prague

Machine Perception Research Laboratory, SZTAKI, Budapest

barath.daniel@sztaki.mta.hu

#### **Abstract**

We propose ways to speed up the initial pose-graph generation for global Structure-from-Motion algorithms. To avoid forming tentative point correspondences by FLANN and geometric verification by RANSAC, which are the most time-consuming steps of the pose-graph creation, we propose two new methods - built on the fact that image pairs usually are matched consecutively. Thus, candidate relative poses can be recovered from paths in the partly-built posegraph. We propose a heuristic for the A\* traversal, considering global similarity of images and the quality of the posegraph edges. Given a relative pose from a path, descriptorbased feature matching is made "light-weight" by exploiting the known epipolar geometry. To speed up PROSACbased sampling when RANSAC is applied, we propose a third method to order the correspondences by their inlier probabilities from previous estimations. The algorithms are tested on 402 130 image pairs from the 1DSfM dataset and they speed up the feature matching 17 times and pose estimation 5 times.

## 1. Introduction

Structure-from-Motion (SfM) has been intensively researched in computer vision for decades. Most of the early methods adopt an incremental strategy, where the reconstruction is built progressively and the images are carefully added one-by-one in the procedure [39, 36, 35, 1, 53, 41]. Recent studies [15, 16, 7, 26, 4, 9, 18, 33, 12, 8, 54] show that global approaches, considering all images simultaneously when reconstructing the scene, lead to comparable or better accuracy than incremental techniques while being significantly more efficient. Also, global methods are less dependent on local decisions or image ordering.

Typically, structure-from-motion pipelines consist of the following steps, see Fig. 2. First, features are extracted in all images. Such step is easily parallelizable and has  $\mathcal{O}(n)$  time complexity, where n is the number of images to be included in the reconstruction. These features are then






Figure 1: Reconstruction by initializing Theia's [48] global SfM with the pose-graph from the proposed algorithms.

often used to order the image pairs from the most probable to match to the most difficult ones, e.g., via bag-ofvisual-words [43]. Next, tentative correspondences are generated between all image pairs by matching the often highdimensional (e.g., 128 for SIFT [25]) descriptors of the detected feature points. Then, the correspondences are filtered and relative poses are estimated between all image pairs by applying RANSAC [14]. Usually, the feature matching and geometric estimation steps are by far the slowest parts, both having quadratic complexity in the number of images. Moreover, feature matching has a quadratic worst-case time complexity as it depends on the product of the number of features in the respective images. Finally, a global bundle adjustment obtains the accurate reconstruction from the pair-wise poses. Interestingly, this step has negligible time demand, i.e., a few minutes in our experiments, compared to the initial pose-graph generation.

This paper has three major contributions – three new algorithms which allow removing the need of RANSAC-based geometric estimation and, also, to make descriptor-based feature matching "light-weight". *First*, a method is proposed exploiting the partly-built pose-graph to avoid the computationally demanding RANSAC-based robust estimation. To do so, we propose a heuristic for the A\* [17] algorithm which guides the path-finding even without having a metric distance between the views. The lack of such

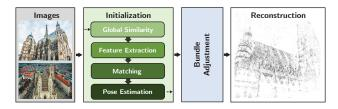


Figure 2: The architecture of a global SfM pipeline.

a distance originates from the fact that the edges of a posegraph represent relative poses and, thus, neither the global scale nor the length of any of the translations are known. Second, we propose a technique to make the expensive descriptor-based feature matching "light-weight" by using the pose determined by A\*. This guided matching approach uses the fundamental matrix to efficiently select keypoints, which lead to correspondences consistent with the pose, via hashing. Third, an algorithm is proposed to adaptively re-rank the point-to-point correspondences based on their history - whether one or both of the points had been inliers in previous estimations. The method exploits the fact that these inlying feature points likely represent 3D points consistent with the rigid reconstruction of the scene. This adaptive ranking speeds up the robust estimation by guiding PROSAC [10] to find a good sample early. The proposed techniques were tested on the 1DSfM dataset [52], see Fig. 1 for an example reconstruction. They consistently and significantly speed up the pose-graph generation.

#### 1.1. Related Techniques

Robust estimation. To speed up robust estimation, there has been a number of algorithms proposed over the years. NAPSAC [31], PROSAC [10] and P-NAPSAC [6] modify the RANSAC sampling strategy to increase the probability of selecting an all-inlier sample early. PROSAC exploits an a priori predicted inlier probability rank of the points and starts the sampling with the most promising ones. NAPSAC is built on the fact the real-world data often are spatially coherent and selects samples from local neighborhoods, where the inlier ratio is likely high. P-NAPSAC combines the benefits of PROSAC and NAPSAC by first sampling locally, and then progressively blending into global sampling. The Sequential Probability Ratio Test [11] (SPRT), inspired by Wald's theory, is applied for rejecting models early if the probability of being better than the previous best model falls below a threshold. All of the mentioned RANSAC improvements consider the case of a single, isolated two-view robust estimation. Here, we exploit information arising while performing estimation on some subset of the  $\binom{N}{2}$  image pairs where some images are matched more than once.

**Feature matching** can be sped up in several ways, e.g., by the use of binary descriptors [40, 2, 50] or by limiting the

number of features detected, as often done in SLAM systems [30]. However, this often results in inaccurate camera poses for the general 3D reconstruction problem [21]. Often, approximate nearest neighbor algorithms are employed, such as kd-tree or product quantization [29, 23]. Hardware-based speed-ups include using a GPU [22]. None of these techniques consider that the matching is performed on a number of image pairs, where the relative pose might be known, at least approximately, prior to the matching.

Global image similarity. Matching an unordered image collection is usually a harder and more time consuming task than, matching, e.g., a video sequence. There are two reasons for that. First, many image pairs might not have any commonly visible part of the scene and the time spent on matching attempts is wasted. Moreover, no-match is the worst case scenario for RANSAC, which will run the maximum number of iterations, often orders of magnitude more than in the matching-possible case. Second, the time spent on the estimation of epipolar geometry highly depends on the inlier ratio of the tentative correspondences [13]. The inlier ratio, in turn, depends on the difference between the two viewpoints: the bigger the difference, the fewer tentative correspondences are correct [28, 27]. A natural question would be – is it possible to order the image pairs from the most probable ones to the most difficult or impossible to match? Image retrieval techniques are commonly used for it, e.g., one could re-use extracted local features to find the most promising candidates for matching via bag-of-visualwords [43] and then quickly reorder the preliminary list using geometric constraints [34, 42] as it is implemented in COLMAP SfM [41]. Such systems work well, but have significant memory footprint and are now overcome by CNNbased global descriptors [38, 37, 51], which are both faster to compute and provide more accurate results.

We use the following approach to generate a fully connected image similarity graph as a preliminary step. First, we extract GeM [38] descriptors with ResNet-50 [20] CNN, pre-trained on GLD-v1 dataset [32]. Then we calculate the inner-product similarity between all the descriptors, resulting in an  $n \times n$  similarity matrix. The calculation of the similarity matrix is the only quadratic step of our pipeline. However, the scalar product operation is extremely fast. In practice, the creation and processing of the similarity matrix takes negligible time.

#### 2. Relative Pose from Directed Walks

We propose an approach to speed up the pose-graph generation by avoiding running RANSAC when possible. The core idea exploits the fact that when estimating the relative pose between the (t+1)th image pair from an image collection, we are given a pose-graph consisting of t edges, i.e., t view pairs. This pose-graph can often be used to estimate the pose without running RANSAC-like robust estimation.

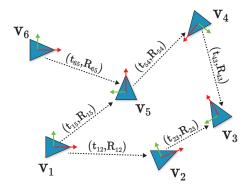


Figure 3: A schematic pose-graph, used for initializing global SfM algorithms. Vertices (images) are connected by edges representing relative pose  $(\mathbf{t}_{ij}, \mathbf{R}_{ij}) \in SE(3)$ .

Symbols used in this paper				
$\mathcal{G} = (\mathcal{V}, \mathcal{E})$	- Directed graph,			
$v \in \mathcal{V}$	- A vertex from the vertex set			
$e = (v_i, v_j) \in \mathcal{E}$	- Edge between vertices $v_i$ and $v_j$			
$f \in \{e, e^{-1}\}$	- An edge or its inverse			
$\phi(e): \mathcal{E} \to \mathrm{SE}(3)$	- Relative pose of edge $e$			
$ ho(e):\mathcal{E} o\mathbb{R}$	- Quality of edge $e$			
$\delta(v_i, v_j) : \mathcal{V} \times \mathcal{V} \to \mathbb{R}$	- Distance of vertices $v_i$ and $v_j$			
$W \in \{(f_1, \dots, f_n) \mid 1 < n\}$	- A walk			
$ \rho(\mathcal{W}): \{(f_1,\ldots,f_n)\} \to \mathbb{R} $	- Quality of walk ${\cal W}$			

In the rest of the description, we assume that the view pairs are ordered by their similarity scores. Thus, we start the pose estimation from the most similar view pair. Let us assume that we have already matched t image pairs successfully and, thus, we are given pose-graph  $\mathcal{G}_t = (\mathcal{V}, \mathcal{E}_t)$ , where  $\mathcal{E}_t \subseteq \{(v_1, v_2) \mid v_1, v_2 \in \mathcal{V}\}$  are the  $|\mathcal{E}_t| = t$  edges and  $\mathcal{V}$  is the set of images in the dataset, see Fig. 3 for an example. Function  $\phi: \mathcal{E}_t \to \mathrm{SE}(3)$  maps edge  $e \in \mathcal{E}_t$  to its estimated relative pose.

When estimating the relative pose between the (t+1)th view pair, we are given two options. The traditional one is to run robust estimation on the corresponding points between the two images. The estimated pose  $\mathbf{P} \in \mathrm{SE}(3)$  is then added to the pose-graph as the pose of the new edge. Thus,  $\mathcal{E}_{t+1} = \mathcal{E}_t \cup \{e = (v_s, v_d)\}^1$  and  $\phi(e) = \mathbf{P}$ . The problem with this step is that when having few inliers and, thus, low inlier ratio, the estimation can be often time-consuming. Due to this step being done approximately  $\binom{|\mathcal{V}|}{2}$  times, the slow pair-wise pose estimation has a *severe impact* on the processing time of the entire pose-graph estimation.

Therefore, instead of estimating the pose blindly between a pair of views  $(v_s, v_d)$ , we propose to use the previously generated pose-graph  $\mathcal{G}_t$ . Let us assume that there exists a finite directed walk  $\mathcal{W} = (f_{w_1}, f_{w_2}, \dots, f_{w_{n-1}})$ , for which there is a sequence of vertices  $(v_{w_1}, v_{w_2}, \dots, v_{w_n})$ 

such that  $f_{w_i} \in \{e_{w_i}, e_{w_i}^{-1}\}$ ,  $e_{w_i} = (v_{w_i}, v_{w_{i+1}})$  for  $i = 1, 2, \ldots, n-1$ , and  $v_{w_1} = v_s, v_{w_n} = v_d$ . See Fig. 4 for examples. The direction of edge e can be inverted as  $e^{-1}$  by inverting the relative pose as  $\phi(e_i^{-1}) = \phi(e_i)^{-1}$  and swapping its vertices as  $e_i^{-1} = (v_{i+1}, v_i)$ . We define the pose implied by walk  $\mathcal W$  recursively as

$$\begin{aligned}
\phi(\mathcal{W}) &= \phi(f_{w_1}, f_{w_2}, \dots, f_{w_{n-1}}) \\
&= \phi(f_{w_1}, f_{w_2}, \dots, f_{w_{n-2}}) \phi(f_{w_{n-1}}) \\
&= \phi(f_{w_1}, f_{w_2}, \dots, f_{w_{n-3}}) \phi(f_{w_{n-2}}) \phi(f_{w_{n-1}}) \\
&= \dots \\
&= \phi(f_{w_1}) \phi(f_{w_2}) \dots \phi(f_{w_{n-1}}).
\end{aligned} \tag{1}$$

Consequently, the relative pose between views  $v_s$  and  $v_d$  is calculated as  $\phi(\mathcal{W})$  given a finite walk  $\mathcal{W}$ .

The problem with (1) is that a single incorrectly estimated pose  $\phi(f)$ ,  $f \in \mathcal{W}$ , makes the entire  $\phi(\mathcal{W})$  wrong. Therefore, we aim at finding *multiple walks* within a given distance, *i.e.*, the maximum depth is restricted to avoid infinitely long walks. The walks returned are evaluated sequentially and immediately, see Alg. 1. Whenever a new walk  $\mathcal{W}$  is found, its inlier ratio is calculated from pose  $\phi(\mathcal{W})$  and the correspondences between the source and destination images,  $v_s$  and  $v_d$ , respectively.

**Termination.** There are two cases when the procedure of finding and testing walks terminates. They are as follows:

- 1. The process finishes when there are no more walks found within the maximum distance.
- 2. If there is a reasonably good pose  $\mathbf{P}$  found, the process terminates. We consider a relative pose reasonably good if it has at least  $I_{\min}$  inliers.<sup>2</sup>

**Pose refinement.** In case the pose is obtained successfully from one of the walks, it is calculated solely from the edges of pose-graph  $\mathcal{G}_t$  without considering the correspondences between images  $v_s$  and  $v_d$ . In order to improve the accuracy and obtain  $\mathbf{P}^*$ , we apply iteratively re-weighted least-squares fitting initialized by the newly estimated model  $\mathbf{P}$ . Finally,  $\mathcal{E}_{t+1} = \mathcal{E}_t \cup \{e = (v_s, v_d)\}$  and  $\phi(e) = \mathbf{P}^*$ .

**Failures.** There are cases when at least a single walk exists between views  $v_s$  and  $v_d$ , but the implied pose is incorrect, *i.e.*, it does not lead to a reasonable number of inliers. In those cases, we apply the traditional approach, *i.e.*, RANSAC-based robust estimation.

**Visibility.** Deciding if there is at least a single walk in the pose-graph between views  $v_s$  and  $v_d$  can be done by the union-find algorithm in  $\mathcal{O}(1)$  time. On average, the time complexity of the update is  $\mathcal{O}(\log(n))$ .

**Parallel graph building.** Building graph  $\mathcal{G}$ , checking the visibility, finding and evaluating walks in parallel on multiple CPUs is efficiently doable by using readers-writer lock-

 $<sup>^{1}</sup>v_{s}$  – source view,  $v_{d}$  – destination view

 $<sup>^2 \</sup>rm Parameter~\it I_{\rm min}$  is typically set to 20 in most of the recent Structure-from-Motion algorithms [48, 41].

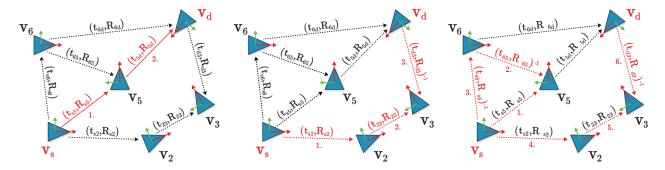


Figure 4: Example walks between vertices  $v_s$  and  $v_d$  with edge inversion allowed. The relative pose  $\mathbf{P}_{sd} = (\mathbf{t}_{sd}, \mathbf{R}_{sd}) \in$ SE(3) from  $v_s$  to  $v_d$  is calculated as  $\mathbf{P}_{sd} = \mathbf{P}_{nd} \dots \mathbf{P}_{12} \mathbf{P}_{s1}$ , where  $\mathbf{P}_{s1}$  is the pose of the first edge in the walk and  $\mathbf{P}_{nd}$  is that of the last one, n is the length of the walk.

```
Algorithm 1 Pose from Pose-Graph.
```

```
Input: \mathcal{G}_t – current pose-graph; v_s, v_d – views to match
              V – visibility table; \mathcal{P} – point correspondences
              d_{\rm max} – maximum depth
 Output: P - pose; \mathcal{I} - inliers
1: if \neg Visible(V, v_s, v_d) then
2:
     while \neg Terminate(\mathcal{I}) do
3:
            \mathcal{W} \leftarrow \texttt{GetNextWalk}(\mathcal{G}_t, v_s, v_d, d_{\max})
4:
            if EmptyWalk(W) then
5:
                   break
6:
            \mathbf{P}_{\mathcal{W}} \leftarrow \phi(\mathcal{W})
7:
            \mathcal{I}_{\mathcal{W}} \leftarrow \texttt{GetInliers}(\mathbf{P}_{\mathcal{W}}, \mathcal{P})
8:
            if |\mathcal{I}_{\mathcal{W}}| > |\mathcal{I}| then
9:
                   \mathbf{P} \leftarrow \mathbf{P}_{\mathcal{W}}, \mathcal{I} \leftarrow \mathcal{I}_{\mathcal{W}}
10:
```

ing mechanisms where each thread matches the next best view pair. The readers are the processes trying to find walks between two views or the ones checking if view  $v_s$  is visible from  $v_d$ . A process becomes writer only when it adds a new edge to the pose-graph or updates the union-find method for visibility checking which both takes only a few operations.

## 2.1. Pose-graph Traversal

It is a rather important question how to find a walk between views  $v_s$  and  $v_d$  efficiently. There are a number of graph traversals, however, most of them are not suitable for returning walks in a large graph in reasonable time. We choose the A\* [17] algorithm since it works well for such a task when a good heuristic exists. In this section, we propose a way of obtaining multiple walks in pose-graph  $\mathcal{G}_t$  by defining a heuristic for the A\* algorithm.

The objective is to define a heuristic which guides the  $A^*$  algorithm from node  $v_s$  to node  $v_d$  while visiting as few vertices as possible. Since we are given a graph of relative

#### Algorithm 2 Epipolar Hashing.

```
Input: \mathcal{K}_1, \mathcal{K}_2 – sets of keypoints; \mathbf{R}, \mathbf{t} – relative pose;
          \mu – inlier-outlier threshold; b – bin number
Output: P – point correspondences
1: \mathbf{E} = [\mathbf{t}]_{\times} \mathbf{R}
```

```
2: \mathcal{B} \leftarrow \text{Hashing}(\mathcal{K}_2, \mathbf{E}, b)
  3: for \mathbf{p}_1 \in \mathcal{K}_1 do
                  \mathbf{d}_1 \leftarrow \mathtt{Descriptor}(\mathbf{p}_1), \delta \leftarrow \infty, \mathbf{p}^* \leftarrow \mathbf{0}
  4:
                  for \mathbf{p}_2 \in \mathcal{B}(\mathbf{p}_1) do
  5:
                          if \epsilon(\mathbf{p}_1, \mathbf{p}_2, \mathbf{E}) < \mu then
                                                                                                      ⊳ Sampson dist.
  6:
                                   \mathbf{d}_2 \leftarrow \texttt{Descriptor}(\mathbf{p}_2)
  7:
                                   if |\mathbf{d}_2 - \mathbf{d}_1| < \delta then
  8:
                                            \delta \leftarrow |\mathbf{d}_2 - \mathbf{d}_1|, \mathbf{p}^* \leftarrow \mathbf{p}_2
  9:
                  \mathcal{P} \leftarrow \mathcal{P} \cup \{(\mathbf{p}_1, \mathbf{p}^*)\}
10:
```

poses, we are unable to define a metric, measuring the Euclidean distance of a view pair. When having relative poses, both the global and local scales remain unknown and, thus, all translations have unit length. As a consequence, it is unclear whether two views are close to or far from each other. The proposed heuristic is composed of two functions.

First, the global similarity of views  $v_s$  and  $v_d$  are measured as  $\delta(v_s, v_d)$ ,  $\delta: \mathcal{V} \times \mathcal{V} \to \mathbb{R}$ . It is determined via the inner-product of GeM [38] descriptors with ResNet-50 [20] CNN, pre-trained on GLD-v1 dataset [32] as described earlier. Second, reflecting the fact that a single incorrectly estimated edge severely affects the pose of the entire walk, we also consider the quality of edge e via function  $\rho(e): \mathcal{E} \to \mathbb{R}$ . To our experiments, the inlier ratio is usually a good indicator of the pose quality. Function  $\rho(e)$  returns the inlier ratio calculated given the pose  $\phi(e)$  of the current edge and the point correspondences.

To measure the quality of the entire walk  $\mathcal{W}$ , we have to consider that a single incorrect pose makes  $\phi(W)$  incorrect as well. Thus, the quality of  $\mathcal W$  is measured as

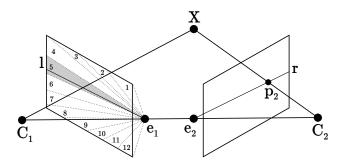


Figure 5: Epipolar Hashing. Point  $\mathbf{p}_2$  in image  $\mathbf{C}_2$  is assigned to the bin in  $\mathbf{C}_1$  (gray area) which its corresponding epipolar line  $\mathbf{l}$  selects. The bins are defined on the angles of the epipolar lines in  $\mathbf{C}_1$ . The epipoles are  $\mathbf{e}_1$  and  $\mathbf{e}_2$ .

 $Q(\mathcal{W}) = \min_{f \in \mathcal{W}} \rho(f)$ , *i.e.*, the quality of the least accurate edge. To measure the similarity of walk  $\mathcal{W}$  between the destination view  $v_d$ , we define function  $\Delta(\mathcal{W}, v_d) = \max_{f=(v_1,v_2)\in\mathcal{W}} \delta(v_2,v_d)$ , *i.e.*, the most similar vertex determines the similarity. The heuristic considering both the quality of the walk and similarity to the destination is as

$$h(\mathcal{W}) = \lambda \min_{f \in \mathcal{W}} \rho(f) + (1 - \lambda) \max_{f = (v_1, v_2) \in \mathcal{W}} \delta(v_2, v_d), \tag{2}$$

where  $\lambda \in [0,1]$  is a weighting parameter. Expression  $\min_{f \in \mathcal{W}} \rho(f)$  forces the A\* algorithm to find a walk maximizing the minimum inlier ratio along the walk. Expression  $\max_{f=(v_1,v_2)\in\mathcal{W}} \delta(v_2,v_d)$  affects the graph traversal in a way such that it maximizes the maximum similarity to the destination view along the path.

#### 3. Guided Matching with Pose

When matching an image collection, the most timeconsuming process is often the local descriptor matching [21] aka establishing tentative correspondences. The reason is that it has  $\mathcal{O}(n^2)$  complexity both, w.r.t. the number of local features, i.e. for a single image pair, and w.r.t. the number of images, *i.e.* for the whole collection. We have already addressed the second problem (see Section 1.1), but matching a single image pair still takes a significant amount of time. The common way to accelerate feature matching is by using approximate nearest neighbor search, instead of the exact one, e.g. using the kd-tree algorithm as implemented in FLANN [29]. Yet, even the approximate matching still takes a considerable amount of time and decreases the accuracy of the camera pose [21]. We propose an alternative solution instead – to exploit the poses coming from walks in the current pose-graph to establish tentative correspondences. These poses will be used to make the standard descriptor matching "light-weight" by checking only those correspondences which are consistent with the pose.

Guided feature matching with pose. Let us assume that

we are given sets of keypoints  $\mathcal{K}_i$ ,  $\mathcal{K}_j$  in the ith and jth images, respectively, and a relative pose  $\mathbf{P}_{ij} = (\mathbf{t}_{ij}, \mathbf{R}_{ij}) \in$  SE(3) from the ith image to the jth one. One can easily calculate essential matrix  $\mathbf{E}_{ij} = [\mathbf{t}_{ij}]_{\times} \mathbf{R}_{ij}$  and use it to measure the distance  $\epsilon$  of point pairs via the Sampson Distance or the Symmetric Epipolar Error [19]. Therefore, the objective is to find pairs of points  $(\mathbf{p}_i, \mathbf{p}_j)$ , where  $\mathbf{p}_i \in \mathcal{K}_i$ ,  $\mathbf{p}_j \in \mathcal{K}_j$  and  $\epsilon(\mathbf{p}_i, \mathbf{p}_j, \mathbf{E}_{ij})$  is smaller than the inlier-outlier threshold. In contrast to the traditional approach, where the feature matching is defined over the high-dimensional descriptor vectors of all possible keypoints using the  $L_2$  norm, we propose to select a small subset of candidate matches using the essential matrix. Consequently, the descriptor matching becomes significantly faster.

Due to doing the matching in 2D, the procedure can be done by hashing instead of a brute-force or approximated pair-wise process. Using the essential matrix, finding possible pairs of a point in the source image degrades to finding points in the destination one where the corresponding epipolar lines project to the correct position, *i.e.*, onto the selected point in the source image. Therefore, the points in the destination image can be put into bins according to their epipolar lines in the source image. A straightforward choice is to define the bins on the angles of the epipolar lines as it is visualized in Fig. 5. We call this technique in the further sections *Epipolar Hashing* (EH). Note that EH is applicable even when the intrinsic camera parameters are unknown and, thus, we only have a fundamental matrix.

Let us denote the angle of the corresponding epipolar line I in the first image of point (x,y) in the second image as  $\alpha_{(x,y)} \in [0,\pi)$ . Due to the nature of epipolar geometry, certain  $\alpha_{(x,y)}$  angles are impossible. Therefore, we define the interval consisting of the valid angles and, thus, which we will cover by a number of bins as [a,b], where

$$\begin{array}{lcl} a & = & \min\left(\alpha_{(0,0)},\alpha_{(w_2,0)},\alpha_{(0,h_2)},\alpha_{(w_2,h_2)}\right), \\ b & = & \max\left(\alpha_{(0,0)},\alpha_{(w_2,0)},\alpha_{(0,h_2)},\alpha_{(w_2,h_2)}\right). \end{array}$$

Point (0,0) is the top-left corner of the second image,  $w_2$  is its width, and  $h_2$  is its height. When hashing the points, the size of a bin will be  $\frac{b-a}{\#bins}$ . This is an important step in practice since sometimes the epipole is far outside the image and, thus, the range of angles is < 1. Without the adaptive bin size calculation, the algorithm does not speed up the matching in such cases. Note that [a,b] is  $[0,\pi)$  when the epipole falls inside the image. When doing the traditional descriptor matching, we consider only those matches which are in the corresponding bin and has lower Sampson distance than the threshold used for determining the pose.

After the guiding is performed, descriptor matching is done on 2 to 30 possible candidates instead of all keypoints. To further clean it up, we apply standard SIFT ratio test [25, 21] with adaptive ratio threshold, depending on number of

Table 1: Run-time of pose estimation on 402 130 view pairs from the 1DSfM dataset using GC-RANSAC, breadth-first traversal and A\* with the proposed heuristic (unit: seconds).

method	avg	med	total
GC-RANSAC [5]	0.815	0.915	327 574
Breadth-first	2.916	0.703	1 429 423
$A^*$	0.173	0.056	82 672

nearest neighbors – the smaller the pool, the stricter the ratio test is. Details are added to the supplementary material.

The matching process is applied after A\* if that finds a good pose. Since A\* requires a set of correspondences to determine if a pose is reasonably good, we use correspondences from those point tracks where the current images are visible. The multi-view tracklets are calculated and updated when a new image pair is matched successfully. Since both global and incremental SfM algorithms require point tracks, this step does not add to the final processing time.

## 4. Adaptive Correspondence Ranking

In this section, we propose a strategy to adaptively set the weight of the point correspondences for PROSAC sampling [10] when doing pair-wise relative pose estimation in large-scale problems. PROSAC exploits an a priori predicted inlier probability rank of the points and starts the sampling with the most promising ones. Progressively, samples which are less likely to lead to the sought model are drawn. The main idea of the proposed algorithm is based on the fact that features detected in one image and matched to the other ones often appear multiple times when matching the image collection. Therefore, correspondences containing points which were inliers earlier are to be used first in the PROSAC sampling. Conversely, points that were outliers in the previous images should be drawn later.

Assume that we are given the t-th image pair to match with sets of keypoints  $K_i$ ,  $K_j$ . Each keypoint  $\mathbf{p}$ , from either set, has score  $s_{\mathbf{p}}^{(t)} \in [0,1]$  for determining its outlier rank among all keypoints. After successfully estimating the pose  $P_{ij}$  of the image pair, we are given the probability  $P((\mathbf{p}, \mathbf{q}) \mid \mathbf{P}_{ij})$  of  $(\mathbf{p}, \mathbf{q})$  being outlier given pose  $\mathbf{P}_{ij}$ , where  $(\mathbf{p}, \mathbf{q})$  is a tentative correspondence,  $\mathbf{p} \in \mathcal{K}_i$ ,  $\mathbf{q} \in$  $\mathcal{K}_j$ . Probability  $P((\mathbf{p}, \mathbf{q}) \mid \mathbf{P}_{ij})$  can be calculated, e.g., as in MSAC [49], MLESAC [49] or MAGSAC++ [6] from the point-to-model residuals assuming normal or  $\chi^2$  distributions. Since we do not know how probabilities  $P(\mathbf{p} \mid \mathbf{P}_{ij})$ and  $P(\mathbf{q} \mid \mathbf{P}_{ij})$  relate, we assume that  $\mathbf{p}$  and  $\mathbf{q}$  being consistent with the rigid reconstruction are independent events and, thus,  $P((\mathbf{p}, \mathbf{q}) \mid \mathbf{P}_{ij}) = P(\mathbf{p} \mid \mathbf{P}_{ij})P(\mathbf{q} \mid \mathbf{P}_{ij})$ . To be able to decompose probability  $P((\mathbf{p}, \mathbf{q}) \mid \mathbf{P}_{ij})$ , we assume that  $P(\mathbf{p} \mid \mathbf{P}_{ij}) = P(\mathbf{q} \mid \mathbf{P}_{ij}) = \sqrt{P((\mathbf{p}, \mathbf{q}) \mid \mathbf{P}_{ij})}$ . This probability is then used to update score  $s_{\mathbf{p}}$  and  $s_{\mathbf{q}}$  af-

Table 2: Run-time of matchers used for forming tentative correspondences with and without exploiting the relative pose in the proposed way (unit: seconds).

matcher	avg	3	med		
matcher	w/o pose	pose	w/o pose	pose	
Brute-force	7.609	1.078	1.047	1.139	
FLANN [29]	0.992	0.318	0.728	0.137	
Epipolar Hashing	-	0.057	-	0.046	

ter the t-th image pair matched as  $s_{\mathbf{p}}^{(t+1)} = s_{\mathbf{p}}^{(t)} P(\mathbf{p} \mid \mathbf{P}_{ij})$  and  $s_{\mathbf{q}}^{(t+1)} = s_{\mathbf{q}}^{(t)} P(\mathbf{q} \mid \mathbf{P}_{ij})$ . Let us set  $s_{\mathbf{p}}^{(0)} = 1$  since all keypoints are similarly likely to be outliers in the beginning.

When the (t+1)th image pair is matched by using PROSAC sampling, the correspondences are ordered according to their outlier ranks  $s_{\mathbf{p}}^{(0)}$  increasingly, such that the first one is the least likely to be an outlier.

## 5. Experiments

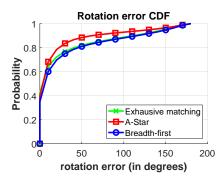
We tested the proposed algorithms on the 1DSfM dataset [52]. It consists of 13 scenes of landmarks with photos of varying sizes collected from the internet. 1DSfM provides 2-view matches with epipolar geometries and a reference reconstruction from incremental SfM (computed with Bundler [44, 45]) for measuring error. We used the SIFT features [25] as implemented in OpenCV with Root-SIFT [3] descriptors. In each image, 8000 keypoints are detected in order to have a reasonably dense point cloud reconstruction and precise pair-wise geometry camera poses [21]. We combined mutual nearest neighbor check with standard distance ratio test [24] to establish tentative point correspondences, as recommended in [21]. The bin number for Epipolar Hashing was set to 45. We matched all image pairs with global similarity higher than 0.4 with which we got accurate reconstruction in reasonable time. The algorithms were tested on a total of 402 130 image pairs.

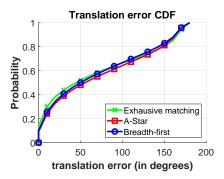
The methods are implemented in C++ using the Eigen and Sophus [47] libraries. The graph traversal algorithms are implemented by ourselves. For robust estimation, we always use the GC-RANSAC algorithm [5] with the five-point algorithm of Stewenius *et al.* [46]. Note that the used GC-RANSAC implementation contains PROSAC sampling [10], SPRT test [11] and a number of sample and model degeneracy tests to be as efficient as possible.

#### **5.1. Alternatives for RANSAC**

Pose-graph generation algorithms are compared in this section, including the proposed A\*-based technique. The compared methods are:

1. The standard exhaustive matching (EM) where each tested image pair is matched.





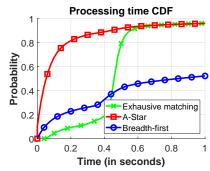


Figure 6: The cumulative distribution functions of the errors (in degrees) and processing times (in seconds) of the pose-graphs generated by different initialization techniques on all scenes of the 1DSfM dataset. All algorithms returned 402 130 poses.

Table 3: The results of a global SfM [48] algorithm averaged over all scenes from the 1DSfM dataset [52]. The global SfM is initialized with pose-graphs generated by the traditional exhaustive matching (EM), breadth-first-based (BF), A\*-based (A\*), and Spanning-tree-based (MST) pose-graph building. The reported properties are: the pose-graph generator method (1st), the number of views (2nd) and multi-view tracks (3rd) reconstructed by the global SfM procedure given an initial pose-graph; the total time of the pose-graph generation and bundle adjustment on a single CPU (4th); rotation error of the reconstructed global poses in degrees (5th), position error in meters (6th) and focal length errors (7th).

			time	time orientation err (°)		position err (m)			focal len. err ( $\times 10^{-2}$ )			
	# views	# tracks	(hours)	AVG	MED	STD	AVG	MED	STD	AVG	MED	STD
EM	437	76837	202	9.8	6.6	6.2	10.9	8.4	13.9	2.0	1.2	3.7
BF	463	73864	507	7.7	7.0	7.1	10.7	6.1	18.8	2.2	1.2	3.9
$\mathbf{A}^*$ + FLANN	439	69312	58	8.6	6.9	6.6	11.2	6.6	19.4	2.2	1.2	3.8
$A^* + EH$	444	78335	29	7.8	6.1	5.2	10.8	6.2	19.5	2.4	1.4	4.1
MST	84	10334	4	25.4	10.6	7.6	12.5	23.0	7.9	2.4	1.5	3.5

- 2. A minimal spanning tree (MST) where the global similarity score is used as weights.
- 3. The proposed A\*-based technique, where the pose comes from a path determined by A\* if possible. Otherwise, the standard matching is applied.
- 4. Breadth-first (BF) traversal applied similarly as the proposed A\* algorithm.

The cumulative distribution functions of the rotation and translation errors (in angles) and processing times (in seconds) are shown in Fig. 6. We do not include MST here since it matches significantly fewer image pairs (9922) than the other methods (402 130). In terms of accuracy, the A\*-based technique leads to the most accurate rotation matrices while having similar translation errors as the breadth-first-based and exhaustive matching. In terms of processing time, the proposed A\*-based technique leads to a significantly more efficient pose-graph generation than EM or BF. Note that the break-points in the processing time curves are caused by setting the maximum number of RANSAC iterations to 5000. This is to avoid running RANSAC for extremely long when the inlier ratio is low.

The average, median and total processing times of the

pair-wise pose estimation algorithms are shown in Table 1. The run-times contain those cases as well when no valid pose was found by the A\* or breadth-first traversals and, thus, GC-RANSAC was applied to recover the pose. The A\* algorithm leads to a speedup of almost an order of magnitude with its median time being approx. 20 times lower than that of GC-RANSAC. It validates the proposed heuristic that the breadth-first algorithm is significantly slower than A\*. Consequently, the proposed heuristic guides the path-finding in the pose-graph successfully.

## 5.2. Matching with Pose

We compare the feature matching speed with or without exploiting the pose determined by the A\* algorithm. In FLANN and brute-force matching, this means that we find all candidate matches which lead to smaller epipolar error than the inlier-outlier threshold. The best candidate is then selected by descriptor-based matching. The run-times are reported in Table 2. Using the pose speeds up both the FLANN-based and brute-force algorithm significantly. The proposed Epipolar Hashing leads to a more than 17 times speedup compared to the traditional FLANN-based feature matching. Also, by the Epipolar Hashing, the neighbors are

Table 4: Run-time of PROSAC using different ordering techniques: unordered (RANSAC-like uniform [14]), SIFT ratio [10] and the proposed adaptive one (unit: seconds).

ordering	avg	med	total
Unordered	0.736	0.768	295 997
SIFT ratio	0.664	0.698	266 849
Adaptive ordering	0.615	0.643	247 320

found precisely without approximation as done in FLANN.

#### 5.3. Adaptive Ranking

The average, median and total processing times (in seconds) of the robust estimation using different correspondence ranking techniques for PROSAC are shown in Table 4. Three methods are compared: the uniform matching proposed originally for RANSAC (unordered); PROSAC when the correspondences are ordered according to their SIFT ratios [10]; and the proposed adaptive re-ranking considering the prior information about the points from earlier estimations. While ordering the correspondences according to their SIFT ratios speeds up the estimation by  $10\,\%$  compared to the uniform sampling, the proposed adaptive re-ranking leads to an additional  $8\,\%$  speedup on average.

### 5.4. Applying Global SfM Algorithm

Once relative poses are estimated for camera pairs of a given dataset, along with the inlier correspondences, they are fed to the Theia library [48] that performs global SfM [9, 52] using its internal implementation. That is, feature extraction, image matching and relative pose estimation were performed by our code either using the proposed algorithm or the traditional brute-force pair-wise matching using the 5PT [46] solver. The key steps of global SfM are robust orientation estimation, proposed by Chatterjee et al. [9], followed by robust nonlinear position optimization by the method of Wilson et al. [52]. The estimation of global rotations and positions enables triangulating 3D points, and the reconstruction is finalized by the bundle adjustment of camera parameters and point coordinates. Since the reconstruction always failed on scene Gendarmenmarkt, we did not consider that scene when calculating the errors.

Table 5 reports the results of Theia initialized by pose-graphs generated by the traditional exhaustive matching (EM), breadth-first graph traversal (BF), the proposed A\*-based graph-traversal, and by using a minimum spanning tree (MST). While the generation of the minimum spanning tree-based pose-graph is extremely fast, it can be seen that it is not good enough for the global SfM algorithm to provide a reconstruction of reasonable size. The average number of views reconstructed when initialized by MST is significantly lower than using the other techniques. It can be seen

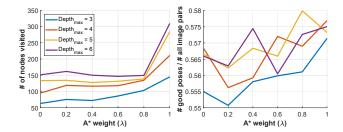


Figure 7: Average # of nodes visited by  $A^*$  (left) and ratio of accurate relative poses obtained (right) in scene Alamo plotted as the function of weight  $\lambda$  and the max. depth.

that the proposed A\*-based methods lead to similar number of views and similar error to the traditional approach.

#### **5.5.** Heuristic for A\* Traversal

In this section, the  $A^*$  traversal parameters are tuned on scene Alamo. For this purpose, the ground truth pose-graph is loaded and the pose is obtained by  $A^*$  between all possible image pairs which were not connected directly in the graph. The parameters tuned are the weight  $\lambda$  from (2) and the maximum depth allowed when obtaining the walks. They were then used for all other tests and scenes.

In Fig. 7, the average number of nodes visited by the A\* traversal (left) and the ratio of accurate relative poses obtained (right) are plotted as the function of weight  $\lambda$ . Different maximum depths are shown by the different curves. Parameter  $\lambda=0$  means that there is no constraint on the edge quality, the only goal is to get to a node similar to the destination. Parameter  $\lambda=1$  is interpreted as walking on the highest quality edges without trying to get close to the destination. The number of nodes visited, *i.e.* proportional to the processing time, is nearly constant for  $\lambda \in [0,0.8]$ . The highest success rate is achieved by  $\lambda=0.8$  and Depth<sub>max</sub> = 5. Since  $\lambda=0.8$  with Depth<sub>max</sub> = 5 also leads to a reasonably low number of nodes visited, we chose these values in all our experiments.

## 6. Conclusions

The final bundle adjustment of global SfM algorithms has a negligible time demand compared to the initial posegraph generation. To speed this step up by almost an order of magnitude, we proposed three new algorithms. The standard procedure (*i.e.*, feature matching by FLANN; pose estimation by RANSAC-like robust estimation) for estimating the pose-graph for all scenes from the 1DSfM dataset took a total of 726 487 seconds on a single CPU – approx. 202 hours. By using the proposed set of algorithms (*i.e.*, A\*-based pose estimation; Epipolar Hashing for matching; adaptive re-ranking), the total run-time is reduced to 105 593 seconds (29 hours). In the experiments, A\* found

a valid pose in 93.8% of the image pairs. Thus, traditional FLANN-based feature matching and pose estimation by RANSAC was applied only to 6.2% of the image pairs.

#### References

- [1] Sameer Agarwal, Yasutaka Furukawa, Noah Snavely, Ian Simon, Brian Curless, Steven M Seitz, and Richard Szeliski. Building rome in a day. *Communications of the ACM*, 54(10):105–112, 2011. 1
- [2] Alexandre Alahi, Raphaël Ortiz, and Pierre Vandergheynst. FREAK: Fast retina keypoint. Conference on Computer Vision and Pattern Recognition, 2012. 2
- [3] Relja Arandjelovic and Andrew Zisserman. Three things everyone should know to improve object retrieval. In Conference on Computer Vision and Pattern Recognition, pages 2911–2918, 2012. 6
- [4] Mica Arie-Nachimson, Shahar Z Kovalsky, Ira Kemelmacher-Shlizerman, Amit Singer, and Ronen Basri. Global motion estimation from point matches. In Second International Conference on 3D Imaging, Modeling, Processing, Visualization & Transmission, pages 81–88. IEEE, 2012. 1
- [5] Daniel Barath and Jiří Matas. Graph-cut RANSAC. In Conference on Computer Vision and Pattern Recognition, pages 6733–6741, 2018. 6
- [6] Daniel Barath, Jana Noskova, Maksym Ivashechkin, and Jiri Matas. MAGSAC++, a fast, reliable and accurate robust estimator. In *Conference on Computer Vision and Pattern Recognition*, pages 1304–1312, 2020. 2, 6
- [7] Matthew Brand, Matthew Antone, and Seth Teller. Spectral solution of large-scale extrinsic camera calibration as a graph embedding problem. In *European Conference on Computer Vision*, pages 262–273. Springer, 2004. 1
- [8] Luca Carlone, Roberto Tron, Kostas Daniilidis, and Frank Dellaert. Initialization techniques for 3d slam: a survey on rotation estimation and its use in pose graph optimization. In *IEEE International Conference on Robotics and Automation*, pages 4597–4604. IEEE, 2015. 1
- [9] Avishek Chatterjee and Venu Madhav Govindu. Efficient and robust large-scale rotation averaging. In *International Conference on Computer Vision*, pages 521–528, 2013. 1, 8
- [10] Ondrej Chum and Jiri Matas. Matching with PROSAC-progressive sample consensus. In Conference on Computer Vision and Pattern Recognition, volume 1, pages 220–226. IEEE, 2005. 2, 6, 8
- [11] Ondřej Chum and Jiří Matas. Optimal randomized RANSAC. *IEEE Transactions on Pattern Analysis and Machine Intelligence*, 30(8):1472–1482, 2008. 2, 6
- [12] Zhaopeng Cui and Ping Tan. Global structure-from-motion by similarity averaging. In *International Conference on Computer Vision*, pages 864–872, 2015. 1
- [13] Jana Noskova Daniel Barath, Jiri Matas. MAGSAC: marginalizing sample consensus. In Conference on Computer Vision and Pattern Recognition, 2019. 2
- [14] Martin A. Fischler and Robert C. Bolles. Random sample consensus: a paradigm for model fitting with applications to

- image analysis and automated cartography. *Communications of the ACM*, 24(6):381–395, 1981. 1, 8
- [15] Venu Madhav Govindu. Combining two-view constraints for motion estimation. In Conference on Computer Vision and Pattern Recognition, volume 2, pages II–II. IEEE, 2001. 1
- [16] Venu Madhav Govindu. Lie-algebraic averaging for globally consistent motion estimation. In Conference on Computer Vision and Pattern Recognition, volume 1, pages I–I. IEEE, 2004. 1
- [17] Peter Hart, Nils Nilsson, and Bertram Raphael. A formal basis for the heuristic determination of minimum cost paths. *IEEE Transactions on Systems Science and Cybernetics*, 4(2):100–107, 1968. 1, 4
- [18] Richard Hartley, Jochen Trumpf, Yuchao Dai, and Hongdong Li. Rotation averaging. *International Journal of Computer Vision*, 103(3):267–305, 2013.
- [19] Richard Hartley and Andrew Zisserman. Multiple view geometry in computer vision. Cambridge university press, 2003, 5
- [20] Kaiming He, Xiangyu Zhang, Shaoqing Ren, and Jian Sun. Deep residual learning for image recognition. In Conference on Computer Vision and Pattern Recognition, 2016. 2, 4
- [21] Yuhe Jin, Dmytro Mishkin, Anastasiia Mishchuk, Jiri Matas, Pascal Fua, Kwang Moo Yi, and Eduard Trulls. Image matching across wide baselines: From paper to practice. *International Journal of Computer Vision*, 2020. 2, 5, 6, 11
- [22] Jeff Johnson, Matthijs Douze, and Hervé Jégou. Billionscale similarity search with gpus. *arXiv preprint arXiv:1702.08734*, 2017. 2
- [23] Hervé Jégou, Matthijs Douze, and Cordelia Schmid. Product quantization for nearest neighbor search. *IEEE Transactions* on Pattern Analysis and Machine Intelligence, 33(1):117– 128, 2011. 2
- [24] David Lowe. Object recognition from local scale-invariant features. In *International Conference on Computer Vision*. IEEE, 1999. 6
- [25] David Lowe. Distinctive image features from scale-invariant keypoints. *International Journal of Computer Vision*, 60(2):91–110, 2004. 1, 5, 6, 11
- [26] Daniel Martinec and Tomas Pajdla. Robust rotation and translation estimation in multiview reconstruction. In Conference on Computer Vision and Pattern Recognition, pages 1–8. IEEE, 2007.
- [27] Krystian Mikolajczyk and Cordelia Schmid. A Performance Evaluation of Local Descriptors. In Conference on Computer Vision and Pattern Recognition, pages 257–263, June 2003.
- [28] Krystian Mikolajczyk, Tinne Tuytelaars, Cordelia Schmid, Andrew Zisserman, Jiri Matas, Frederik Schaffalitzky, Timor Kadir, and Luc Van Gool. A comparison of affine region detectors. *International Journal of Computer Vision*, 65(1):43– 72, 2005. 2
- [29] Marius Muja and David Lowe. Fast approximate nearest neighbors with automatic algorithm configuration. In *International Conference on Computer Vision Theory and Applications*, 2009. 2, 5, 6

- [30] Raúl Mur-Artal, José M. M. Montiel, and J. Tardós. ORB-Slam: A Versatile and Accurate Monocular Slam System. IEEE Transactions on Robotics, 31(5):1147–1163, 2015.
- [31] R. D. Myatt, Philip Torr, Slawomir Nasuto, John Bishop, and R. Craddock. NAPSAC: High noise, high dimensional robust estimation - it's in the bag. In *British Machine Vision Conference*, 2002. 2
- [32] Hyeonwoo Noh, Andre Araujo, Jack Sim, Tobias Weyand, and Bohyung Han. Large-scale image retrieval with attentive deep local features. In *Conference on Computer Vision and Pattern Recognition*, pages 3456–3465, 2017. 2, 4
- [33] Onur Ozyesil and Amit Singer. Robust camera location estimation by convex programming. In Conference on Computer Vision and Pattern Recognition, pages 2674–2683, 2015.
- [34] James Philbin, Ondrej Chum, Michael Isard, Josef Sivic, and Andrew Zisserman. Object Retrieval with Large Vocabularies and Fast Spatial Matching. In Conference on Computer Vision and Pattern Recognition, 2007. 2
- [35] Marc Pollefeys, David Nistér, Jan-Michael Frahm, Amir Akbarzadeh, Philippos Mordohai, Brian Clipp, Chris Engels, David Gallup, S-J Kim, Paul Merrell, et al. Detailed real-time urban 3d reconstruction from video. *International Journal of Computer Vision*, 78(2-3):143–167, 2008.
- [36] Marc Pollefeys, Luc Van Gool, Maarten Vergauwen, Frank Verbiest, Kurt Cornelis, Jan Tops, and Reinhard Koch. Visual modeling with a hand-held camera. *International Journal of Computer Vision*, 59(3):207–232, 2004.
- [37] Filip Radenović, Ahmet Iscen, Giorgos Tolias, Yannis Avrithis, and Ondrej Chum. Revisiting oxford and paris: Large-scale image retrieval benchmarking. In *Conference on Computer Vision and Pattern Recognition*, 2018. 2
- [38] Filip Radenović, Giorgos Tolias, and Ondrej Chum. Finetuning CNN image retrieval with no human annotation. *IEEE Transactions on Pattern Analysis and Machine Intelligence*, 2018. 2, 4
- [39] Carsten Rother. Multi-view reconstruction and camera recovery using a real or virtual reference plane. PhD thesis, Numerisk analys och datalogi, 2003.
- [40] Ethan Rublee, Vincent Rabaud, Kurt Konolidge, and Gary Bradski. ORB: An Efficient Alternative to SIFT or SURF. In *Internation Conference on Computer Vision*, 2011. 2
- [41] Johannes L Schonberger and Jan-Michael Frahm. Structurefrom-motion revisited. In *Conference on Computer Vision* and Pattern Recognition, pages 4104–4113, 2016. 1, 2, 3
- [42] Johannes Lutz Schönberger, True Price, Torsten Sattler, Jan-Michael Frahm, and Marc Pollefeys. A vote-and-verify strategy for fast spatial verification in image retrieval. In Asian Conference on Computer Vision, 2016.
- [43] J. Sivic and A. Zisserman. Video Google: A Text Retrieval Approach to Object Matching in Videos. In *ICCV*, 2003. 1,
- [44] Noah Snavely, Steve Seitz, and Richard Szeliski. Photo tourism: exploring photo collections in 3d. In *ACM Trans. Gr.*, volume 25, pages 835–846. ACM, 2006. 6
- [45] Noah Snavely, Steve Seitz, and Richard Szeliski. Modeling the world from internet photo collections. *International Journal of Computer Vision*, 80(2):189–210, 2008. 6

- [46] H. Stewenius, C. Engels, and D. Nistér. Recent developments on direct relative orientation. *Journal of Photogram*metry and Remote Sensing, 60(4):284–294, 2006. 6, 8
- [47] Hauke Strasdat. Sophus library. https://github.com/ strasdat/Sophus. 6
- [48] Chris Sweeney. Theia multiview geometry library. http://theia-sfm.org. 1, 3, 7, 8, 11
- [49] Philip H. S. Torr and Andrew Zisserman. MLESAC: A new robust estimator with application to estimating image geometry. *Computer vision and image understanding*, 78(1):138– 156, 2000. 6
- [50] Tomasz Trzcinski, Christos Marios Christoudias, and Vincent Lepetit. Learning image descriptors with boosting. IEEE Transactions on Pattern Analysis and Machine Intelligence, 37(3), 2015.
- [51] Tobias Weyand, Andre Araujo, Bingyi Cao, and Jack Sim. Google Landmarks Dataset v2 - A Large-Scale Benchmark for Instance-Level Recognition and Retrieval. In *Conference* on Computer Vision and Pattern Recognition, 2020.
- [52] K. Wilson and N. Snavely. Robust Global Translations with 1DSfM. In European Conference on Computer Vision, pages 61–75, 2014. 2, 6, 7, 8
- [53] Changchang Wu. Towards linear-time incremental structure from motion. In *International Conference on 3D Vision*, pages 127–134. IEEE, 2013. 1
- [54] Siyu Zhu, Runze Zhang, Lei Zhou, Tianwei Shen, Tian Fang, Ping Tan, and Long Quan. Very large-scale global sfm by distributed motion averaging. In *Conference on Computer Vision and Pattern Recognition*, pages 4568–4577, 2018.

## 7. Second Nearest Ratio Test with Pool Sizesensitive Threshold

This section supplement Section 3 in the main paper. The common way of filtering unreliable tentative correspondence is the second-nearest ratio test (*aka* SIFT ratio test or Lowe ratio test) [25, 21]. In this test, after the descriptor matching, tentative correspondences get rejected if their "best" match is not significantly closer than the second best one. Thus, correspondences are filtered if

$$\frac{\text{distance of 1st nearest neighbor}}{\text{distance of 2nd nearest neighbor}} > \gamma,$$

where  $\gamma$  is the SIFT ratio threshold. Parameter  $\gamma$  is typically set to 0.7-0.9, the common default being 0.8.

When applying the proposed *Epipolar Hashing* algorithm to select a subset of candidate matches for each feature point, this SIFT ratio test is rendered almost completely ineffective without the adaptation of threshold  $\gamma$ . This is caused by the fact that *Epipolar Hashing* reduces the number of features in the pool from which the neighbors are selected, significantly, to 2-30 on average in our experiments. Due to this small pool, the density of points and thus the distance to second nearest descriptor is increased. Therefore the second best one is unlikely to be almost as close as the best match. In such cases, the standard SIFT ratio test fails to filter incorrect correspondences. In other words, there are many false positive matches.

Let us assume that non-matching descriptors are randomly distributed w.r.t the query descriptor. Consequently, the more descriptors we have in the pool, the lower the distance to the closest ones to the query will be. Therefore, if an equally strict condition on the quality of the tentative correspondences is required, in terms of false positives, regardless the number of features detected, we need to adapt the SNN ratio test threshold  $\gamma$  based on the number of features in the pool.

Table 5: The results of a global SfM [48] algorithm on scene Madrid Metropolis with and without adaptive second nearest distance ratio when applying the proposed Epipolar Hashing. The reported properties are: the number of views (2nd) and multi-view tracks (3rd) reconstructed by the global SfM procedure.

	# views	# tracks
w/o adaptive ratio test	136	9486
with adaptive ratio test	282	$\mathbf{29665}$

The following experiment was run on each image pair from the HPatches-Sequences [?] dataset. First, 8000 SIFT features were detected in both images. For each feature point, the nearest neighbor (minimizing the SIFT descriptor

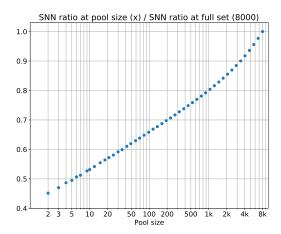


Figure 8: Dependence of Lowe's SNN ratio on the descriptor pool size. Averaged over HPatches image pairs, 8000 SIFT features.

distance) and "reference" second nearest neighbor (second nearest at 8000) were found using the full set of features in the other image. The second nearest neighbor was selected from a random p-sized subset of points (second nearest at x). We then calculated the distance ratio of the nearest and second nearest neighbors. The results were averaged over all features and image pairs. In Fig. 8, this ratio is plotted as a function of the pool size p from which the second nearest neighbor is selected. The dependence of the SNN ratio on the feature pool size is almost linear in the log space. We use this dependence to correct the SNN ratio threshold – the default value of 0.9 for mutual SNN ratio [21] is multiplied by the y-value depending on the feature number in the pool. For example, for 5 features, the resulting threshold is 0.45.

Example reconstruction results with and without adaptive ratio test on scene Madrid Metropolis are shown in Table 5. It can be seen that the adaptive ratio test is extremely important in Epipolar Hashing. The large difference in the number of reconstructed views is caused by the following phenomenon. The proposed A\*-based algorithm first attempts to efficiently connect a new image to the pose-graph by extending tracks using Epipolar Hashing. If this process produces seemingly sufficient number of correspondences, full descriptor-based matching does not take place. A high number of false positives in the Epipolar Hashing process leads to an incorrect decision that full matching is not needed and an incorrect pose is obtained from the false positive matches, which are all, by construction, consistent with the initial estimated epipolar geometry, which is incorrect or very imprecise.

### 8. Adaptive Correspondence Ranking

This section supplement Section 4 in the main paper. In order to compare the effect of the proposed correspondence



Figure 9: Example triplets of images and the found inlier correspondences used for calculating the values in Fig. 10. (**Orange**) Inlier correspondences between the 1st and 2nd images which are visible in the 3rd one. (**Green**) Correspondences which got good rank by the proposed method and are consistent with the ground truth epipolar geometry between the 2nd and 3rd images. (**Red**) Correspondences which got good rank and are inconsistent with the epipolar geometry. Significantly more "good" correspondences got good ranking than incorrect ones – the number of green points is higher than that of the red ones.

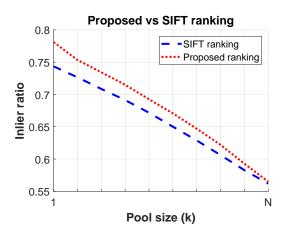


Figure 10: Inlier ratio in the first k correspondences when ordered by the proposed or SIFT rankings. The values are calculated from 500 randomly selected image triplets from the London Bridge dataset.

re-ranking strategy, we selected 500 image triplets from the London Bridge dataset, see Fig. 9 for examples. The images

in each triplet were selected randomly but in a way to ensure that they have a commonly visible area. For each triplet, the epipolar geometry was estimated between the first two images by standard RANSAC. Next, for estimating the relative pose between the second and third images, the correspondences were ordered either by the proposed re-ranking strategy or by their SIFT scores. Finally, we measured the inlier ratio in the sets consisting of the first k correspondences,  $k \in [1, N]$ . Fig. 10 plots the inlier ratio, averaged over the 500 tests, as a function of the pool size k. The proposed algorithm leads to a better ordering than exploiting the SIFT scores – its inlier ratio is higher among the first k correspondences.