Who is the best coach of all time? A network-based assessment of the career performance of professional sports coaches

Şirag Erkol¹ and Filippo Radicchi¹

¹Center for Complex Networks and Systems Research, Luddy School of Informatics, Computing, and Engineering, Indiana University, Bloomington, Indiana 47408, USA

We consider two large datasets consisting of all games played among top-tier European soccer clubs in the last 60 years, and among professional American basketball teams in the past 70 years. We leverage game data to build networks of pairwise interactions between the head coaches of the teams, and measure their career performance in terms of network centrality metrics. We identify *Arsène Wenger, Sir Alex Ferguson, Jupp Heynckes, Carlo Ancelotti*, and *José Mourinho* as the top 5 European soccer coaches of all time. In American basketball, the first 5 positions of the all-time ranking are occupied by *Red Auerbach, Gregg Popovich, Phil Jackson, Don Nelson,* and *Lenny Wilkens.* We further establish rankings by decade and season. We develop a simple methodology to monitor performance throughout a coach's career, and to dynamically compare the performance of two or more coaches at a given time. The manuscript is accompanied by the website coachscore.luddy.indiana.edu where complete results of our analysis are accessible to the interested readers.

I. INTRODUCTION

In a standard soccer league, teams are ranked on the basis of the total number of points they gather during the season. Points are assigned to teams depending on the outcome of individual games they take part in. All teams play the same total number of games in the league by generally facing each other twice through the season. This is a simple, effective, and fair method to measure team performance in a single season. However, this standard metric does not differentiate the quality of a result depending on the opponent faced in the game. For example, beating a championship contender has the same importance as beating a team that is positioned low in the league standings. Also, the metric is not designed to properly measure performance over arbitrary time windows, e.g., a portion of a season or the aggregate of multiple seasons.

A simple way to partially address the above-mentioned issues and go beyond the mere counting of points is relying on a macroscopic perspective of the league, where individual games are not seen as events that are independent one from the other, rather they are all seen as elementary contacts forming a complex network of interactions. The importance of a team in the web of contacts is self-established by the very structure of the network. The spirit is similar to the one used in attempts of gauging the importance of web pages in information networks [1, 2], establishing the relevance of papers [3], scientists [4] and journals [5] in scientific networks, and measuring the influence of individuals [6-9] in social networks. Standard metrics of performance, such as the counting of points and/or wins, can be easily reconciled with local centrality metrics, e.g., in-degree and in-strength [7, 10]. However, non-local metrics of centrality may allow to capture different aspects of performance [7]. In particular, metrics such as the Bonacich [11] and the PageRank [1] centralities allow to weigh the quality of wins and the quality of the opponents with simple, but reasonable self-consistent recipes.

Graph-based metrics of performance for teams and/or players have already been applied to soccer [12–16], basketball

[17–19], and various other sports [20–24]. The current paper explores the possibility of leveraging network centrality metrics to gauge career performance of coaches in two professional sports: soccer and basketball. There are no wellestablished metrics of performance for sports coaches, especially when the focus is on extended periods of time such as those corresponding to entire careers. One could be tempted to evaluate career performance by simply counting the number of trophies won by coaches. However, the importance of a trophy (e.g., an international cup) compared to another (e.g., a national championship) is hardly quantifiable, and, even for the same trophy, may vary from season to season depending on several factors. Also, the actual number of coaches with at least a trophy won during their career is a small fraction of the total number of coaches that managed professional teams, thus making the counting of trophies a recipe not very useful for the quantification of performance for the vast majority of coaches. One could evaluate performance on other events, e.g., number of wins, rank positions in leagues, etc. However, the difficulty of properly quantifying the relative importance of the various elementary events would be exacerbated by a multitude of potential factors, e.g., type of competition, season, strength of the team trained, etc. The motivation behind our approach is indeed avoiding to make any complicated choice about the specific value to be assigned to the elementary events, and measure the performance of individual coaches in a self-contained manner by leveraging the structure of the head-to-head network among coaches.

We are not the first to consider the problem of measuring the performance of sports coaches. However, the number of existing studies is quite limited. One of the most analyzed problems is the effect of sacking coaches, either during or at the end of a season, on the short- or long-term performance of teams [25–28]. We are aware of only two papers focusing on the analysis of coaches' career performance. Xu *et al.* use a Technique for Order of Preference by Similarity to Ideal Solution (TOPSIS) model to rank college basketball coaches [29]. Hu *et al.* consider data envelopment analysis and PageRank for ranking coaches in college sports [30].

As in Hu et al. [30], also here we use PageRank as the main metric of performance for sports coaches. However, we differentiate from the work by Hu et al. in two main respects. First, Hu et al. arbitrarily weigh the importance of games on the basis of exogenous factors. In our approach, each game has the same a priori importance; the effective value of a game is an emerging property of the system, depending on the quality of the opponents that are facing each other in the game. Second, Hu et al. consider datasets that regard games in the American college baseball, basketball and football leagues from 1990 to 2013. These data permit the construction of networks consisting of less than 100 nodes. Our data span over temporal windows longer than 60 years and allow us to build networks composed of more than 1,000 nodes. The data further allows us to leverage dynamical ranking techniques to monitor entire career trajectories of many coaches.

The paper is organized as follows. In section II, we provide details of data selection, acquisition and curation, we describe how information from the individual games is aggregated to form dynamic, directed, and weighted networks among coaches, and we illustrate the recipe at the basis of the network centrality metric used to measure the performance of coaches. In section III, we present our rankings of coaches. We consider all-time rankings, and top coaches of decades and seasons. Also, we use dynamic rankings to monitor career trajectories of individual coaches. In section IV, we provide our final considerations. Robustness of our results to some of the ingredients used in our ranking recipe are provided in appendix B. Additional results are available on the website coachscore.luddy.indiana.edu. The website allows interested readers to generate custom rankings, and to visualize career trajectories of all coaches included in our set of data.

II. METHODS

A. Data

Our analysis for comparing the performance of sports coaches is focused on two sports, men's soccer and basketball.

1. Soccer

Our main source of data is transfermarkt.com. We collected publicly available information about the outcome of all games played by professional clubs in the top five national leagues of European soccer: Premier League (England) [31], Ligue 1 (France) [32], Bundesliga (Germany) [33], Serie A (Italy) [34], and La Liga (Spain) [35]. The top five national leagues are selected on the basis of the most recent country coefficients released by UEFA [36]. We note that some of the league names changed during the period of time covered by our dataset. For example, the major English league was named "First Division" till season 1991/92 and named "Premier League" since season 1992/93. For each game, we collected information about the two teams playing the game,

the outcome of the game, either a win by one of the two teams or a tie, and the day when the game was played. We uniquely identified all professional teams that took part in at least one edition of the above-mentioned leagues since season 1980/81. For some leagues, we were able to trace back matches played since 1960/61. Also, we included games of major European competitions that were played between the teams belonging to the top five European leagues. We considered the UEFA Champions League (previously named Champion Clubs' Cup), the UEFA Europa League (previously named UEFA Cup), the UEFA Cup Winners' Cup, and the UEFA Super Cup (see Table VII for abbreviations). For consistency with the data for the national leagues, we disregarded the results of extra times (or penalties), and only considered the results of the regular 90-minute time even if the games went to the extra times. The last season included in the dataset for all competitions is the 2019/20 season.

League	Country	Start	Matches	Coaches
Premier League	England	1970/71	20,713	364
Ligue 1	France	1980/81	14,709	286
Bundesliga	Germany	1963/64	17,375	404
Serie A	Italy	1960/61	18,144	350
La Liga	Spain	1960/61	20,304	492
European cups	-	1980/81	2,043	370
Total	-	1960/61	93, 288	1,777
Combined	-	1980/81	72,981	1,438

Table I. **Summary table for the soccer dataset.** From left to right, we report the name of the national league and the country of the league, the first season included in our dataset (all data have been collected till season 2019/20), the number of matches of the league included in our data, and the number of coaches identified in the league. The dataset named "Combined" includes data from all the national leagues and European cups since season 1980/81 only. This is the common period of coverage shared by all datasets of the individual national leagues and European competitions at our disposal.

Please note that we did not include any games played for national cups nor games in minor European cups such as the UEFA Intertoto Cup. Also, no games played between national teams are included in our data. We stress that our selection excludes important national leagues, and glorious European soccer teams taking part in these leagues. The main reason behind our choice is the time coverage of the data from transfermarkt.com. For example, data for the Portuguese Primeira Liga [37] are reported only starting from season 1997/98.

Still relying on data from transfermarkt.com, we determined the coaches that managed the teams playing each of the individual games of our sample. To this end, we gathered the coaching histories of all soccer teams in our dataset, and accounted for eventual changes of managers throughout the seasons. We identified a few inconsistencies in the data from transfermarkt.com, that is, individual games of a team managed either by more than two coaches or no coach at all. We corrected those inconsistencies by relying on other sources of information, such as bdfutbol.com and wikipedia.com. After data curation, we were able to find unique coach-to-team assignments for more than 99% of the games in our sample.

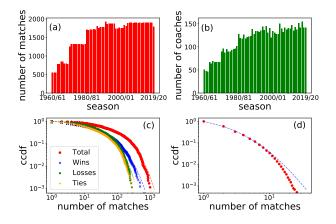


Figure 1. Statistics of the soccer dataset. (a) Total number of matches in our dataset per season. We combined together games from all the national leagues and European cups. (b) Number of coaches in our dataset per season. Each season includes every coach that has managed at least one game in that season. We combined the data of all games of the national leagues and European cups. (c) Complementary cumulative distribution functions (ccdf) of the number of matches managed, won, lost, and tied by coaches in our dataset. The stretched exponential ccdfs that best fit the empirical data are displayed as dashed curves. The stretched exponential ccdf is defined as $f(x) = \exp(-x^{\beta})$. The parameter of the best fits are $\beta = 0.694$ for total matches, $\beta = 0.591$ for wins, $\beta = 0.788$ for losses, and $\beta = 0.676$ for ties. (d) Ccdf for the number of head-tohead matches played between pairs of coaches. The best fit curve to the empirical data is also shown. In this case, we used the lognormal ccdf $g(x) = 1 - \frac{1}{2} \operatorname{erf}\left(\frac{\log(x) - \mu}{\sqrt{2}\sigma}\right)$. The parameters of the best fit are $\mu = 0.453$ and $\sigma = 0.944$.

In total, we obtained information for 93,288 soccer matches. We identified 1,777 unique coaches who have managed at least one game. If we restrict our attention only to matches played from season 1980/81 on, i.e., the period for which we have full information for all leagues considered in our study, then the total number of matches is 72,981 and the total number of unique coaches is 1,438 (see Table I for details). As Figure 1 shows, the number of games covered by our dataset consistently increases until 1980, and stays more or less constant after that season. The same trend is observed for the number of coaches, although one could notice a slight increase even after 1980. This fact indicates a growing tendency of replacing coaches during the season.

We used the total number of games managed by a coach as a proxy for the career length of the coach (Figure 1). Empirical data are well described by a stretched exponential distribution whose parameter values are determined by maximum likelihood estimation [40]. Stretched exponentials are good fits also for the distributions of total wins, losses and ties. Our finding is not compatible with previous results about career lengths of professional athletes, such as soccer, basketball, tennis, and baseball players [21, 38, 39], that are usually well fitted by power-law distributions. Our finding could reflect the fact that a coach's career is more resilient than an athlete's career. For instance, since there is only one coach in a team but many players, replacing a coach may be much more destabilizing for a team than replacing a player. Also, coaches have generally longer periods of apprenticeship than players. Only the very top coaches are able to become the managers of top-tier teams, thus leading to a selection bias towards a population with relatively homogeneous skills.

According to our dataset, Arsène Wenger tops the ranking in all four categories, with 1, 339 total games, 689 wins, 307 losses, and 343 ties. We further measured the total number of head-to-head (h2h) games between pairs of coaches. Arsène Wenger and Sir Alex Ferguson top the ranking of h2h games with 36 games played one against the other, followed by the pair Sir Alex Ferguson and Harry Redknapp with 33 h2h games. Overall, empirical data are relatively well described by a log-normal distribution (parameters of the distribution are fitted using maximum likelihood estimation), but the tail of the empirical distribution is overestimated by the fitted log-normal distribution. (Figure 1).

2. Basketball

We collected results for the National Basketball Association (NBA) [41] and the American Basketball Association (ABA) [42] leagues from basketball-reference. com. NBA data start from season 1946/47 (it was originally named as the Basketball Association of America, BAA) and end in season 2019/20. We included regular-season and postseason games. Also, we included games of the ABA league, which co-existed with NBA between 1967/68 and 1975/76, until the two associations merged. We collected a total of 69, 549 games (Table II). For each game, we collected information about the two teams playing one against the other, the outcome of the game, and the day when the game was played. As ties do not exist in basketball, we consider the result after eventual overtimes as the actual game outcome. We further identified the coach of each team in the dataset, for a total of 364 coaches.

League	Start	End	Matches	Coaches
NBA	1946/47	2019/20	65,400	333
ABA	1967/68	1975/76	4,149	56
Total	1946/47	2019/20	69, 549	364

Table II. **Summary table for the basketball dataset.** From left to right, we report the name of the league, the starting season, the ending season, the number of matches, and the number of coaches.

In Figure 2, we see that both the number of games and coaches exhibit a sharp increase at the end of the 1960s. This is when ABA started. After the merger of NBA and ABA in 1976, the number of games and coaches decrease, then increase again, and finally reach a plateau. The plot of the number of games per season displays three clear dips. The

1998/99 and 2011/12 seasons were shorter due to NBA lockouts, and the 2019/20 regular season was shorter due to the COVID-19 pandemic.

Also in Figure 2, we display the complementary cumulative distribution functions of the number of games, wins, and losses per coach, and we show the distribution of the number of h2h games between pairs of coaches. Data are well fitted by the same functions as those used in the analysis of soccer coaches (see Figure 1). Lenny Wilkens has the most matches coached and lost, respectively with 2,665 games coached and 1,253 losses. There is a tie between Larry Brown and Gregg Popovich for the highest number of wins, i.e., 1,447 wins. In particular, Gregg Popovich has the highest number of wins in NBA; however, considering the union of ABA and NBA games, Larry Brown equals Gregg Popovich in the number of wins. The matchup that happened the most has been between Red Holzman and Gene Shue with 109 h2h games, followed by Rick Adelman and Jerry Sloan with 104 h2h games.

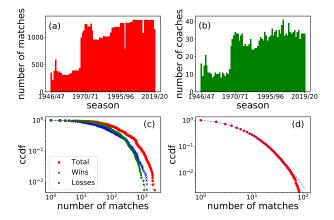


Figure 2. **Statistics of the basketball dataset.** (a) Total number of matches per season. (b) Number of coaches per season. Each season includes all coaches that have managed at least one game in that season. (c) Complementary cumulative distribution functions (ccdf) of the number of matches managed, won, and lost by coaches in our dataset. The stretched exponential ccdf is defined as $f(x) = \exp(-x^{\beta})$. The parameter of the best fits are $\beta = 0.746$ for total matches, $\beta = 0.664$ for wins, and $\beta = 0.821$ for losses. (d) Ccdf for the number of head-to-head matches played between pairs of coaches. The best fit curve to the empirical data is also shown. In this case, we used the log-normal ccdf $g(x) = 1 - \frac{1}{2} \operatorname{erf}\left(\frac{\log(x)-\mu}{\sqrt{2}\sigma}\right)$. The parameters of the best fit are $\mu = 1.567$ and $\sigma = 1.098$.

B. Networks of contacts among sports coaches

We take advantage of the datasets described above to construct directed and weighted networks of contacts between coaches. A node in the network corresponds to a coach; pairwise interactions among coaches represent h2h games. In particular, networks are obtained by aggregating data about h2h games between pairs of coaches. A single data point is given by the game g in which coach i_g has a h2h game against j_g at time t_g (recall that time accuracy is one day). The contribution $c_{g \to ij}(t)$ at time $t \ge t_g$ of such a data point to the weight of the edge ij is

$$c_{g \to ij}(t) = \delta_{i_g,i} \,\delta_{j_g,j} \, e^{-\beta(t-t_g)} \times \begin{cases} q_{\text{tie}} & \text{, if } i_g \text{ and } j_g \text{ tie in game } g \\ q_{\text{loss}} & \text{, if } i_g \text{ loses against } j_g \text{ in game } g \end{cases}$$
(1)

Clearly, $c_{g \rightarrow ij}(t) = 0$ if $t < t_g$. In Eq. (1), the Kronecker δ function (i.e., $\delta_{x,y} = 1$ if x = y and $\delta_{x,y} = 0$, otherwise) tells us that a non-null contribution to the edge *i j* requires that the game g was indeed a h2h match between coaches i and j. The factor $e^{-\beta(t-t_g)}$ is an aging term identical to one used in Ref. [43] for the dynamic ranking of tennis players. We consider two possible choices: $\beta = 0$, meaning that the contribution of a game never ages; $\beta = 1/365$, meaning that the contribution is suppressed by a factor $e^{-1} \simeq 0.37$ every year. The parameters q_{tie} and q_{loss} serve to weigh the contribution of the game outcome in the construction of the network. We arbitrarily set $q_{\text{tie}} = 1$ and $q_{\text{loss}} = 2$ in most of the results of the paper. Under this choice a win counts twice as much as a tie (only for the directed edge from the loser to the winner), but a tie is counted twice (for the edges in both directions). In appendix B, we report results corresponding to the case $q_{tie} = 1$ and $q_{\text{loss}} = 3$ in which a win counts three times as much as a tie, but still a tie is counted twice. This choice is in line with how points are currently assigned in soccer leagues; however, the different choice does not significantly affect the outcome of our analysis (see Figure 10).

The actual weight $w_{ij}(t)$ of the edge ij at time t is given by the sum of all individual contributions of the games in a given set \mathcal{G} , i.e.,

$$w_{ij}(t) = \sum_{g \in \mathcal{G}} c_{g \to ij}(t) .$$
⁽²⁾

As apparent from Eq. (2), edge weights are dependent on the particular choice of the set of games G used in the construction of the network. As an example, in Figure 3, we display the networks of contacts restricted to subsets of top-tier soccer and basketball coaches. In what follows, we consider natural choices for such a set, as for example the set of all games played in specific national leagues and/or in specific seasons.

C. CoachScore

Given a directed and weighted network composed of N coaches and constructed according to the recipe of Eqs. (1) and (2), we rank all coaches in the network using standard PageRank centrality [1]. Given the context, we name the network centrality metric as CoachScore. Specifically, the CoachScore $p_i(t)$ of coach i at time t is computed as

$$p_{i}(t) = \alpha \sum_{j=1}^{N} \frac{w_{ji}(t) p_{j}(t)}{s_{j}^{(\text{out})}(t) + \delta_{s_{j}^{(\text{out})}(t),0}} (1 - \delta_{s_{j}^{(\text{out})}(t),0}) + \frac{\alpha}{N} \sum_{j=1}^{N} p_{j}(t) \delta_{s_{j}^{(\text{out})}(t),0} + \frac{1 - \alpha}{N} .$$
(3)

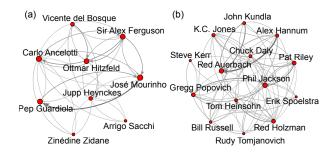


Figure 3. Network of contact among top coaches. (a) We display the network of contact among soccer coaches that have won the UEFA Champions League at least twice after 1980. The network is built by setting $\beta = 0$ in Eq. (1) and including all games in our dataset. In the visualization, the size of the nodes is proportional to their in-strength, and the width of the lines connecting pairs of nodes is proportional to the weight of the corresponding edge. (b) Same as in panel a, but for top basketball coaches. We visualize the network of contacts among coaches that have won at least 2 NBA titles.

The equation is valid for all nodes i = 1, ..., N, with the constraint that $\sum_{i=1}^{N} p_i(t) = 1$. $s_j^{(\text{out})}(t) = \sum_{q=1}^{N} w_{jq}(t)$ is the so-called out-strength of coach *j*, i.e., the sum of the weights of all edges departing from node j [10]. The scores of the coaches are computed by iteration, starting from the suitable initial condition $p_i(t) = 1/N$ (although convergence of the algorithm does not require to start from such an initial condition). Intuitively, each coach in the network carries a unit of "prestige" or "credit," and we imagine that this quantity flows in the graph along its weighted connections. At each iteration of the algorithm, each coach j distributes the entire credit to all its neighbors. The amount of credit given by coach j to coach i is proportional to the weight $w_{ji}(t)$. The term $\alpha \sum_{j=1}^{N} \frac{w_{ji}(t) p_j(t)}{s_j^{(\text{out})}(t) + \delta_{s_j^{(\text{out})}(t),0}} (1 - \delta_{s_j^{(\text{out})}(t),0})$ represents the portion of score received by coach *i* from the immediate neighbors. In addition, each coach distributes part of the prestige equally to all the other coaches in the system, i.e., the term $\frac{1-\alpha}{N}$. Finally, the term $\frac{\alpha}{N} \sum_{j=1}^{N} p_j(t) \delta_{s_j^{(out)}(t),0}$ on the rhs of Eq. (3) serves as a correction for the case of dandling nodes, i.e., nodes with null out-strength, which otherwise would behave as sinks in the diffusion process. The system of Eq. (3) converges (within a priori fixed precision ϵ , here we set $\epsilon = 10^{-6}$) after a certain number of iterations of the algorithm. The resulting score $p_i(t)$ quantifies the relative credit that coach *i* has at time *t*. The factor $0 \le \alpha \le 1$ determines the relative importance between local diffusion of prestige among immediate neighbors, and global redistribution of credit to the entire network. In our calculations, we choose the customary value $\alpha = 0.85$.

If the network is constructed by setting $\beta = 0$ in Eq. (1), all games in the input set \mathcal{G} (up to the time *t* when the score is actually measured) have the same weight in the determination of the score of a coach. Instead for $\beta = 1/365$, the score of a coach is mainly determined by the games close to the time *t* when the score is quantified.

CoachScore is highly correlated with the number of wins (see Figure 9). High correlation between CoachScore and lo-

cal centrality metrics, e.g., the in-strength (sum of the weights of the incoming connections of a node) is apparent too [21]. With respect to local centrality metrics, however, CoachScore has the advantage of giving high importance to wins (and ties) against quality opponents, where quality is self-consistently quantified by CoachScore. We do not claim that Coach-Score is a better metric of performance than other metrics. It just provides a way of measuring the performance of sports coaches different from the simple enumeration of wins.

III. RESULTS

We present results obtained by ranking coaches on the basis of their CoachScore values. The set \mathcal{G} of games used to construct the weighted network that serves for the computation of the centrality metric is the main ingredient we play with. Most of our results are obtained by setting $\beta = 0$ in Eq. (1) while aggregating games to build the network. Also, we consider the setting $\beta = 1/365$ as a simple way to define a dynamical score useful to monitor the career evolution of coaches over time. In the following, we present results first for soccer coaches, and then for basketball coaches.

A. Soccer

1. Top coaches of all time

First, we report on the all-time rankings at the national level. We consider all games of the national leagues listed in Table I, and construct weighted networks using games of national leagues only as the set \mathcal{G} in Eq. (2). In particular while computing edge weights, we set $\beta = 0$ and t equal to the day of the most recent game in \mathcal{G} in Eq. (1).

The top 10 all-time coaches of each national league are reported in Table I. In the English Premier League, Sir Alex Ferguson, the legendary coach of Manchester United FC for more than 25 years and winner of 13 national championships, is at the top of the ranking. For the French Ligue 1, Guy Roux is ranked number 1. He was the coach of AJ Auxerre for roughly 40 years, winning 1 championship in 1995/96. Otto Rehhagel, winner of 3 league titles, sits in the first place of the German Bundesliga. Giovanni Trapattoni tops the ranking of the Italian Serie A. "II Trap" won 7 Italian championships. Finally, in the Spanish La Liga, Luis Aragonés turns out to be the best performing coach. He was the manager of several teams in Spain, and won 1 championship with Atlético Madrid in 1976/77.

We note that career length is a quite important factor for PageRank. This type of dependence of the PageRank metric in dynamic/growing networks is well known [44, 45]. Also in our case, the age dependence of the centrality metric is a natural consequence of the fact that all games are aggregated together in a memory-less fashion, and coaches that managed teams for tens of seasons are represented by nodes that are very well connected, thus highly central, in the graph of contacts. Carlo Mazzone, Luciano Spalletti, and Francesco

Rank	England	France	Germany	Italy	Spain	Combined
1	Sir Alex	Guy	Otto	Giovanni	Luis	Arsène
1	Ferguson	Roux	Rehhagel	Trapattoni	Aragonés	Wenger
2	Arsène	Claude	Jupp	Carlo	Miguel	Sir Alex
2	Wenger	Puel	Heynckes	Mazzone	Munoz	Ferguson
3	Brian	Jean	Udo	Nils	Javier	Jupp
5	Clough	Fernandez	Lattek	Liedholm	Irureta	Heynckes
4	Sir Bobby	Joël	Thomas	Carlo	Ernesto	Carlo
4	Robson	Muller	Schaaf	Ancelotti	Valverde	Ancelotti
5	Harry	Frédéric	Ottmar	Fabio	Víctor	José
5	Redknapp	Antonetti	Hitzfeld	Capello	Fernandez	Mourinho
6	José	Rolland	Felix	Nereo	Diego	Claudio
0	Mourinho	Courbis	Magath	Rocco	Simeone	Ranieri
7	David	Jean-Claude	Erich	Luciano	Joaquín	Otto
	Moyes	Suaudeau	Ribbeck	Spalletti	Caparrós	Rehhagel
8	Ron	Élie	Hennes	Francesco	John	Pep
0	Atkinson	Baup	Weisweiler	Guidolin	Toshack	Guardiola
9	Sam	Rudi	Christoph	Luigi	Javier	Jürgen
9	Allardyce	Garcia	Daum	Radice	Clemente	Klopp
10	Sir Kenny	Jacques	Dieter	Helenio	Gregorio	Guy
10	Dalglish	Santini	Hecking	Herrera	Manzano	Roux

Table III. **Top** 10 **coaches in European soccer of all time.** We report the 10 best coaches for each of the national leagues we consider in this paper (see Table I). In the rightmost column, we report the top 10 coaches obtained on the basis of the combination of all games, national and international, at our disposal since season 1980/81.

Guidolin, for example, all managed Italian Serie A teams for 20 years or more, but they never won a national championship in Italy. We believe that performance is a multidimensional metric, and career length should be seen as one of its dimensions. Indeed, the ability of a coach to remain active for many years is certainly an uncommon skill (see Figure 1). We stress that the use of the PageRank metric based on the aggregation of multiple decades of data clearly penalizes coaches that had short, even if successful, careers. Coaches that are not well represented by our datasets, for example because they are still coaching today or they managed teams earlier than the starting date of the matches covered by our datasets, are penalized too.

Also, we establish the ranking of soccer coaches based on their overall careers by considering the so-called "combined" dataset, which consists of all national and international games since season 1980/81 (see Table I). Maybe surprisingly, Arsène Wenger comes at the top of this ranking. He has been the coach of AS Nancy and AS Monaco FC. More notably, Wenger has been the manager of Arsenal FC for more than 20 years, achieving many successes. He is followed by Sir Alex Ferguson. Jupp Heynckes occupies the third place. Heynckes has coached important clubs such as Real Madrid CF and FC Bayern Munich, winning 4 national league and 2 Champions League titles. As for the overall national rankings, still here career length is extremely valued. However, the international nature of the careers is valued too. We see that the top 10 rank positions are occupied by several coaches who successfully managed teams in different European countries. A paradigmatic example is Claudio Ranieri, who started his

career in the late 1980s and coached teams in all major leagues considered in this study except for the German Bundesliga. Ranieri won the Premier League title in 2015/16 with Leicester City FC. Finally, a special mention is necessary for José Mourinho. Our results are based on a dataset that does not include any of his games for seasons 2002/03 and 2003/04, when he was the head coach of FC Porto. We stress that he won the national championships in both seasons; he further won the UEFA Cup in 2002/03 and the UEFA Champions League in 2003/04. Given the importance of the coach for European soccer, we performed a separate analysis by including in the combined dataset all games of the Portuguese Primeira Liga [37] and games of the European competitions involving Portuguese teams for the two aforementioned seasons. The actual value of the score for José Mourinho increases by more than 15%. However, the increment is not sufficient to let him gain any position in the all-time ranking.

2. Top coaches of the decade

We repeated a similar analysis by dividing game data in decades. These sets of games are subsamples of the sets considered in the section above when establishing the all-time rankings. For example, the 1960s decade of Serie A consists of all games played in the Italian Serie A in the 10 consecutive seasons ranging from 1960/61 to 1969/70. We could not consider some combinations of league/decade for lack of data, e.g., Ligue 1 in the 1960s. For the Bundesliga in the 1960s, the ranking is established only on the seven seasons at our disposal. We remark that the specific choice made here for the selection of the games that contribute to the creation of the networks still favors some coaches with respect to others. For example, the 1970s performance of a coach with career spanning 10 consecutive seasons from 1965/66 till 1974/75 is unavoidably penalized compared to the performance of a coach with a career of identical length but spanning from season 1970/71 to season 1979/80.

With those considerations in mind, we first constructed networks by setting the parameter $\beta = 0$, and then evaluated the CoachScore of each coach in the network. We remark that the network is constructed at a time *t* equal to the day of the most recent game in the set, so that all games of the input set G are aggregated together to form the corresponding network. Top coaches by decade are reported in Table IV. Several of the coaches already present in the all-time top 10 ranking appear here too. At the continental level, Jupp Heynckes tops the 1980s ranking, Sir Alex Ferguson is elected as the best coach of the 1990s and 2000s, and Pep Guardiola is identified as the best coach of the past decade.

3. Top coaches of the season

Finally, we establish rankings for individual seasons. Networks are built by selecting games played in a given season only. Weights of the network edges are still calculated by setting the parameter $\beta = 0$ and using the *t* value of the most re-

Decade	Premier League	Ligue 1	Bundesliga	Serie A	La Liga	Combined
1960s	-	-	Helmuth	Helenio	Miguel	-
19008			Johannsen	Herrera	Munoz	
1970s	Dave	-	Udo	Nils	Carriega	-
17703	Sexton		Lattek	Liedholm		
1980s	Brian	Aimé	Jupp	Giovanni	Javier	Jupp
17003	Clough	Jacquet	Heynckes	Trapattoni	Clemente	Heynckes
1990s	Sir Alex	Guy	Otto	Marcello	Javier	Sir Alex
19908	Ferguson	Roux	Rehhagel	Lippi	Irureta	Ferguson
2000s	Sir Alex	Claude	Thomas	Carlo	Joaquín	Sir Alex
20003	Ferguson	Puel	Schaaf	Ancelotti	Caparrós	Ferguson
2010s	Arsène	Christophe	Dieter	Massimiliano	Diego	Pep
20105	Wenger	Galtier	Hecking	Allegri	Simeone	Guardiola

Table IV. **Top European soccer coaches by decade.** For each decade, we report the best coach of each of the national leagues we consider in this paper (see Table I). Empty cells indicate that no data are at our disposal for the corresponding combination of league/decade. In the rightmost column, we report the best coach of each decade obtained on the basis of the combination of all data at our disposal, including national and international competitions.

cent game in the set. In Tables VIII-IX, we list the top coaches for all seasons covered by our dataset. We see many of the coaches already listed in the top rankings of all time and by decade. Some of them are elected as the best coach for multiple seasons. In general, we note that the coach of the team winning the national league tops the CoachScore ranking of the season too. Points made in the league and CoachScore are indeed highly correlated, as for instance shown in Figure 4 for the 2018/19 English Premier League. There are, however, several seasons where the elected best coach according to CoachScore is not the one who actually won the national championship. Examples from the Italian Serie A are Giancarlo De Sisti in 1981/82, Sven-Göran Eriksson in 1985/86, Fabio Capello in 2001/02, and Claudio Ranieri in 2009/10, whose teams ranked second in the league only one point behind the season champions. Similar "anomalies" are present in the other national leagues too. In the rankings based on the combination of national and European games of a season, we see that the top coach is generally the Champions League winner (in some cases, the winner of the Europa League too). Also, here there are some anomalies, in the sense that the top European coach of the season won only the national championship and reached the final stages of a European competition without winning it. Examples are Diego Simeone in 2013/14, Luis Enrique in 2015/16, and Ernesto Valverde in 2018/19. There are also cases where the top European coach neither won the national league nor a European competition, such as Javier Irureta in 2001/02, and Julian Nagelsmann in 2019/20.

4. Dynamic ranking

We now turn our attention on the dynamical version of the ranking by building weighted networks where we account for the aging of the contribution of individual games. To this end, we set $\beta = 1/365$ in Eq. (1). At each point in time *t*, we reconstruct the network, and recompute the CoachScore rank

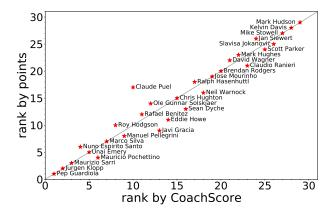


Figure 4. **CoachScore** *vs.* **number of points.** We report the rank positions for soccer coaches who managed teams in the 2018/19 English Premier League. We rank coaches on the basis of their Coach-Score and compare those ranks with those obtained with the number of points they gathered in the league. Spearman rank correlation coefficient is $\rho = 0.973$, and Kendall rank correlation coefficient is $\tau = 0.896$. The line stands for perfect agreement between the two rankings. Note that some of the coaches did not manage their team for the entire season. For example, both José Mourinho and Ole Gunnar Solskjær appear in the plot as they both served as head coaches for Manchester United FC during the 2018/19 season.

of all coaches in the network.

We use dynamic ranking to first establish the best coaches at time of writing of this paper. Please note that no games of season 2020/21 are included, thus our current ranking is based on games played till August 2020. In Table V, we list the top 10 coaches at the national and continental levels. Jürgen Klopp is the best coach in the English Premier League and in Europe. Christophe Galtier, Julian Nagelsmann, Gian Piero Gasperini, and Diego Simeone top their national rankings.

Also, we take advantage of dynamic CoachScore to monitor performances of coaches throughout their careers. We use the combination of all national and continental games to construct networks. In Figure 5, we display the career trajectories of Pep Guardiola and José Mourinho.

Guardiola started his career at FC Barcelona in 2008/09. According to our metric, he enters in the top 10 ranking at the end of his first season, in the top 5 list at the end of the second season, and tops the ranking during the 2011/12 season. During the "sabbatical" 2012/13 season, he loses rank positions. From 2013/14 till 2015/16 he was the coach of FC Bayern Munich. In spite of being consistently ranked in the top 10, he never reaches the actual top of the ranking during that period. Finally, he started coaching Manchester City FC in 2016/17. His dominant performance in the English Premier League makes him consistently ranked in the top 5 coaches in Europe. He is ranked at the top position for a great part of season 2017/18, and currently sits at position number 2 right behind Jürgen Klopp.

The career trajectory of José Mourinho does not include any of the seasons prior to 2004/05, when he started coaching Chelsea FC. We remind the reader that he was the head coach of FC Porto in seasons 2002/03 and 2003/04. He won the

Rank	Premier League	Ligue 1	Bundesliga	Serie A	La Liga	Combined
1	Jürgen	Christophe	Julian	Gian Piero	Diego	Jürgen
1	Klopp	Galtier	Nagelsmann	Gasperini	Simeone	Klopp
2	Pep	Thomas	Lucien	Simone	Zinédine	Pep
2	Guardiola	Tuchel	Favre	Inzaghi	Zidane	Guardiola
3	Ole Gunnar	David	Peter	Maurizio	Ernesto	Diego
5	Solskjaer	Guion	Bosz	Sarri	Valverde	Simeone
4	José	Michel Der	Christian	Stefano	José Luis	Julian
4	Mourinho	Zakarian	Streich	Pioli	Mendilibar	Nagelsmann
5	Sean	Rudi	Hans-Dieter	Antonio	Quique	Thomas
5	Dyche	Garcia	Flick	Conte	Setién	Tuchel
6	Nuno Espírito	Stéphane	Marco	Sinisa	Pepe	Lucien
0	Santo	Moulin	Rose	Mihajlovic	Bordalás	Favre
7	Roy	Leonardo	Adi	Roberto De	Javier	Maurizio
	Hodgson	Jardim	Hütter	Zerbi	Calleja	Sarri
8	Ralph	Thierry	Dieter	Gennaro	Paco	José
0	Hasenhüttl	Laurey	Hecking	Gattuso	López	Mourinho
9	Frank	Julien	Florian	Massimiliano	Imanol	Carlo
,	Lampard	Stéphan	Kohfeldt	Allegri	Alguacil	Ancelotti
10	Mauricio	Patrick	Niko	Walter	Gaizka	Zinédine
10	Pochettino	Vieira	Kovac	Mazzarri	Garitano	Zidane

Table V. **Current list of top coaches in European soccer.** We report the 10 currently best coaches for each of the national leagues we consider in this paper. In the rightmost column, we report the top 10 coaches obtained on the basis of the combination of all national and international games at our disposal. Weights of network edges are computed at the end of season 2019/20. We use $\beta = 1/365$ in Eq. (1).

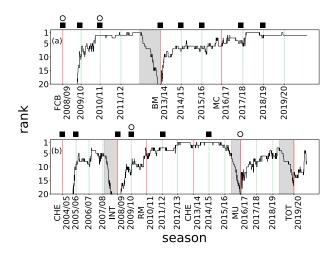


Figure 5. **Monitoring the career performance of soccer coaches.** (a) We visualize the dynamic rank of Pep Guardiola throughout his career. Rank positions are updated after each game day. Red lines indicate when the coach takes over a new team, dashed green lines indicate the start of a new season with the current team, and grey shaded areas represent periods of time when the coach is not managing any team. For each season of the coach's career, we draw a full black square to indicate the victory of the national championship, and an empty circle to represent the win of a European cup. FCB stands for FC Barcelona, BM for FC Bayern Munich, and MC for Manchester City FC. (b) Same as in panel a, but for José Mourinho. CHE stands for Chelsea FC, INT for FC Internazionale Milano, RM for Real Madrid CF, MU for Manchester United FC, and TOT for Tottenham Hotspur FC.

national championships in both seasons; he further won the UEFA Cup in 2002/03 and the UEFA Champions League in 2003/04. The very fact that these data points are not included in our dataset clearly penalizes his performance as measured in the all-time and 2000s rankings. Also, it affects the effective performance measured by the dynamic CoachScore at the beginning of his tenure as the head coach of Chelsea FC. We see, however, that thanks to his excellent performance at Chelsea FC he is ranked in the top 10 between 2005 and 2007. While coaching FC Internazionale Milano, Real Madrid CF, and, for the second time, Chelsea FC, he is steadily ranked in the top 10. He is ranked in the top 10 also during his recent tenures at Manchester United FC and Tottenham Hotspur FC. Clear drops in rank positions are visible only during the three breaks he had in part of the seasons 2007/08, 2015/16 and 2018/19.

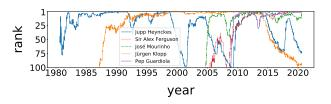


Figure 6. **Comparing career performance of soccer coaches.** We display career trajectories for five selected coaches: Jupp Heynckes, Sir Alex Ferguson, José Mourinho, Jürgen Klopp, and Pep Guardiola.

Dynamic scores can be used to compare the performance of coaches at any given point in time. In Figure 6 for example, we display dynamic rank positions of five selected coaches. We see that Jupp Heynckes and Sir Alex Ferguson top the ranking for long periods of time. After retirement, rank positions are lost exponentially fast due to the choice we made for the kernel function of Eq. (1). The most recent seasons are instead dominated by José Mourinho, Pep Guardiola, and Jürgen Klopp, who is ranked number one by the end of season 2019/20.

B. Basketball

We repeat a similar analysis on the basketball dataset. First, we establish the all-time ranking by aggregating all games in our dataset. We consider two different sets of games: the union of ABA and NBA games, and NBA games only. In Eq. (1), we use $\beta = 0$ and set t equal to the day of the most recent game in the dataset. The list of the top 10 coaches of all time is reported in Table VI. As already stressed for the alltime ranking of soccer coaches, also here we note that career longevity is strongly correlated with overall performance (see Figure 9). The inclusion/exclusion of ABA games slightly modify the rank position of some coaches, although the names appearing in the top 10 are basically the same irrespective of the particular dataset considered. Red Auerbach is elected as the best coach of all time. He was the head coach of the Boston Celtics for more than 15 seasons winning 9 NBA titles. Auerbach is followed by Gregg Popovich, who is the current coach of the San Antonio Spurs. He has been coaching the same team for more than 20 years. Under Gregg Popovich, except for his first and last seasons, the Spurs always made the playoffs, they never fell below 50% win percentage, and won 5 NBA championships. In the third place is Larry Brown, who had a long career both in the ABA and NBA. He coached in both leagues for more than 25 seasons, winning 1 NBA championship, and reaching 2 NBA and 1 ABA Finals. When we consider NBA games only and exclude ABA, Larry Brown drops from the third to the tenth place in the ranking. The third place in the all-time ranking based on NBA games only is occupied by Phil Jackson, head coach of the Chicago Bulls during the 1990s and of the Los Angeles Lakers in two separate periods, winner of 11 NBA titles.

Rank	ABA + NBA	NBA only
1	Red Auerbach	Red Auerbach
2	Gregg Popovich	Gregg Popovich
3	Larry Brown	Phil Jackson
4	Don Nelson	Don Nelson
5	Phil Jackson	Lenny Wilkens
6	Lenny Wilkens	Jerry Sloan
7	Jerry Sloan	Pat Riley
8	Pat Riley	George Karl
9	George Karl	John Kundla
10	John Kundla	Larry Brown

Table VI. **Top** 10 **coaches in American basketball of all time.** We report the 10 best coaches using ABA + NBA games, and then using NBA games only. The difference between the two networks considered are games played in the ABA between seasons 1967/68 and 1975/76 (see Table II). In both cases, the games considered in the analysis were played from the 1946/47 season till the 2019/20 season. Weighted networks of contact among coaches are constructed by setting $\beta = 0$ in Eq. (1).

The top coaches of the decade are: Red Auerbach in the 1950s, Alex Hannum in the 1960s, Dick Motta in the 1970s, Pat Riley in the 1980s, Phil Jackson in the 1990s, and Gregg Popovich in the 2000s and 2010s.

The top coaches of the season are reported in Table X. We see that coaches making in the all-time top 10 ranking are topping the ranking in several seasons. Generally, the top coach of the season corresponds to the coach of the NBA champion team. The one-to-one map is more apparent in basketball than in soccer due to the structure of the NBA basketball tournament. Top-performing basketball teams play a high number of post-season games; in national soccer championships, the number of games is the same for all teams.

We finally take advantage of dynamic weights to establish the list of the top 10 coaches currently managing NBA teams. Erik Spoelstra is at the top of the list. As the coach of Miami Heat, he reached the NBA Finals in the 2019/20 season. The rest of the ranking is: Doc Rivers, Brad Stevens, Mike D'Antoni, Mike Malone, Frank Vogel, Gregg Popovich, Mike Budenholzer, Nick Nurse, and Terry Stotts. Dynamic weighted networks are further used to monitor the career evolution of coaches, as done for example in Figure 7, where we display the career trajectories of Phil Jackson and Steve Kerr.

Phil Jackson started his career at the Chicago Bulls, where he won 6 NBA titles. Later, he won 5 more NBA titles with the Los Angeles Lakers in two separate periods. Throughout his career, he is consistently ranked in the top 5 (very often at the very top), according to his dynamic score. The only period when he drops out of the top 5 ranking, except for the periods when he was not coaching, is around 1994/95, the second season of the first retirement of Michael Jordan from basketball.

The career trajectory of Steve Kerr, although short, is very successful. In his 6 seasons with Golden State Warriors, he reached 5 NBA Finals and won 3 NBA titles. According to dynamic CoachScore, he enters in the top 5 ranking at the start of his second season and does not drop out of the top 5 ranking until his last season.

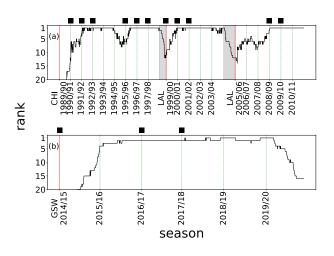


Figure 7. Monitoring the career performance of basketball coaches. (a) We visualize the dynamic rank of Phil Jackson throughout his career. Rank positions are updated after each game day. Red lines indicate when a coach takes over a new team, dashed green lines indicate the start of a new season with his current team, and grey shaded areas represent periods of time when the coach is not managing any team. A black square indicates that the coach won the NBA championship in the corresponding season. CHI stands for Chicago Bulls, and LAL for Los Angeles Lakers. (b) Same as in panel a, but for Steve Kerr. GSW stands for Golden State Warriors.

Dynamic rank is also used to compare the performance of different coaches at the same instant of time, as done for example in Figure 8. Here, we see Pat Riley at the top of the ranking around the mid 1980s and the mid 1990s. Phil Jackson and Gregg Popovich both have long runs at the top of the ranking for around 20 years. Rick Carlisle and Erik Spoelstra reach the top 5 ranking in the 2010s. Rick Carlisle won a NBA title in 2010/11 with Dallas Mavericks. Erik Spoelstra won 2 titles in 2011/12 and 2012/13 with Miami Heat.

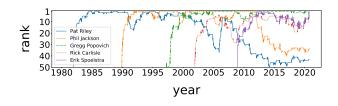


Figure 8. **Comparing career performance of basketball coaches.** We display career trajectories for five selected coaches: Pat Riley, Phil Jackson, Gregg Popovich, Rick Carlisle, and Erik Spoelstra.

IV. CONCLUSIONS

The proper evaluation of the career of a professional soccer coach should account for a myriad of factors, e.g., the strength of the teams coached and the level of difficulty of the competitions where the coach participates in. However, these factors are hardly measurable, making the task of gauging performance on the basis of trophies or other achievements very challenging. For instance, should one value more a title in the Italian Serie A in the early 2000s, in the Spanish La Liga in the mid 2010s, or in the English Premier League today? Also, the challenge is exacerbated by the fact that a career may span tens of seasons, and involve multiple teams and leagues. Cases like Sir Alex Ferguson, who managed the same team for 20+ years, are quite rare. Even for these special cases, the high variability of the rest of the system makes extremely difficult to account for all the potential factors that one should quantify when assessing their career performance.

As only one league exists, gauging the performance of coaches of professional American basketball teams seems easier than it is for coaches of European soccer clubs. However, also in American basketball, factors that are important to measure the career performance of a coach vary on a time scale much shorter than the duration of the coach's career. Thus, attempts to compare coaches on the basis of simple counting strategies – e.g., number of wins, number of trophies – may not be completely fair, as the value of individual events may not be comparable from season to season, especially over extended periods of time.

In this paper, we avoid to explicitly give values to specific events. We just let the system decide the importance of the events in a self-consistent manner. Our approach is based on a macroscopic perspective of sports competitions. A game between two teams is seen as an elementary interaction among their respective coaches, with the direction of the interaction depending on the game outcome. The aggregation of data from many games allows us for the construction of a web of contacts among coaches. We use PageRank centrality, here renamed as CoachScore, to self-consistently determine the relative performance of a coach in the system.

We do not claim that our way of quantifying performance is better than others. For instance, we are aware of the limitations in the use of PageRank in dense networks [46]. Also, PageRank displays a strong age dependence when used in growing/dynamic networks [44, 45], and has the tendency of weighing losses much less than wins [47]. Different metrics of performance can be used to alleviate the above issues. However, we expect that any metric is affected by some limitations that narrow its usage and allow to properly gauge some specific features of performance only. We indeed believe that no single metric should be used to make direct comparisons among coaches, as performance is a multidimensional object. Our proposed score can be seen as one of these dimensions. With these considerations in mind, we hope that sports fans could enjoy the additional results provided in the companion website coachscore.luddy.indiana.edu that is integral part of the present work.

FUNDING

This work was partially supported by National Science Foundation [CMMI-1552487].

ACKNOWLEDGEMENTS

The authors thank D. Mazzilli for comments on the manuscript.

Appendix A: List of abbreviations

In Table VII, we report full forms of abbreviations used in the paper.

Abbreviation	Full form (or translation)
UEFA	Union of European Football Associations
FC / CF	Football Club
AJ	Youth Association
AS	Sport Association
NBA	National Basketball Association
ABA	American Basketball Association
h2h	head-to-head

Table VII. **List of abbreviations used in the paper.** From left to right, we report the abbreviation and the corresponding full form.

Appendix B: Additional results

In Figures 9, 10, and 11, we report on additional results from our analysis. Specifically, we consider rank correlation plots between: CoachScore and number of wins (Fig. 9); CoachScore computed on networks with different ratios of win/tie (Fig. 10); CoachScore computed for different values of the parameter α (Fig. 11). In Tables VIII-IX, we report the top coaches for all seasons covered in our dataset in soccer. In Table X, we report the top coaches for all seasons in NBA.

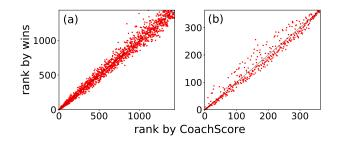


Figure 9. Comparison of rankings by CoachScore and number of wins. (a) We report the rank position of all soccer coaches in our combined dataset (see Table I). Rankings are performed by either relying on the CoachScore values or the number of wins. Each point in the plot is a coach. Spearman correlation coefficient is $\rho = 0.989$, while Kendall correlation coefficient is $\tau = 0.923$. (b) Similar to panel a, but for basketball coaches. Rank correlation coefficients are $\rho = 0.979$ and $\tau = 0.888$.

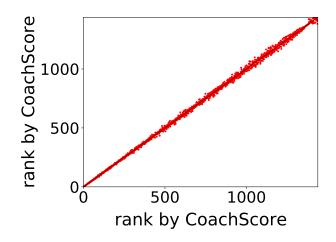


Figure 10. Comparison of rankings by CoachScore obtained by using different weights for a loss in soccer. We report the rank position of all soccer coaches of our combined dataset. The ranking on the x-axis relies on the network where a win has twice the weight of a tie [i.e., $q_{tie} = 1$ and $q_{loss} = 2$ in Eq. (1)]. The ranking on the y-axis relies on a network where a win has three times the weight of a tie [i.e., $q_{tie} = 1$ and $q_{loss} = 3$ in Eq. (1)]. Spearman correlation coefficient is $\rho = 0.999$, while Kendall correlation coefficient is $\tau = 0.983$.

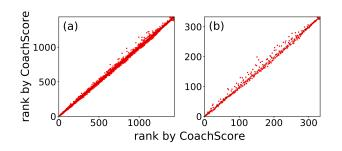


Figure 11. Comparison of rankings by CoachScore while using different damping factors. (a) We report the rank position of all soccer coaches of our combined dataset. The ranking on the x-axis is for CoachScore with damping factor $\alpha = 0.85$, and the ranking on the y-axis with $\alpha = 0.95$. Spearman correlation coefficient is $\rho = 0.999$, while Kendall correlation coefficient is $\tau = 0.973$. (b) Same as in panel a, but basketball coaches in NBA. Spearman correlation coefficient is $\tau = 0.954$.

Season	England	France	Germany	Italy	Spain	Combined
1960/61	-	-	-	Paolo Todeschini	Miguel Munoz	-
1961/62	-	-	-	Nereo Rocco	Miguel Munoz	-
1962/63	-	-	-	Helenio Herrera	Miguel Munoz	-
1963/64	-	-	Georg Knöpfle	Helenio Herrera	Miguel Munoz	-
1964/65		-	Willi Multhaup	Helenio Herrera	Roque Olsen	-
1965/66	-	-	Max Merkel	Bruno Pesaola	Roque Olsen	-
1966/67		-	Helmuth Johannsen	Heriberto Herrera	Jenő Kalmár	-
1967/68	-	-	Max Merkel	Nereo Rocco	Salvador Artigas	-
1968/69		-	Branko Zebec	Bruno Pesaola	Miguel Munoz	-
1969/70	-	-	Hennes Weisweiler	Manlio Scopigno	Marcel Domingo	-
	Don Revie	-	Hennes Weisweiler	Nereo Rocco	Alfredo di Stéfano	-
	Don Revie	-	Udo Lattek	Cestmir Vycpalek	Alfredo di Stéfano	-
	Bertie Mee	-	Udo Lattek	Cestmir Vycpalek	José Santamaría	-
	Don Revie	-	Udo Lattek	Cestmir Vycpalek	Rinus Michels	-
	Dave Mackay	_	Kuno Klötzer	Carlo Parola	Miljan Miljanic	-
	Dave Sexton	-	Udo Lattek	Luigi Radice	Miljan Miljanic	_
	Bob Paisley	_	Friedel Rausch	Luigi Radice	Luis Aragonés	_
	Brian Clough		Hennes Weisweiler		Luis Molowny	
	Bob Paisley	_	Jürgen Sundermann	Nils Liedholm	Luis Molowny	
	Bob Paisley	-	Branko Zebec	Eugenio Bersellini	Alberto Ormaetxea	-
	Ron Atkinson	- Jean Vincent	Pál Csernai	Giovanni Trapattoni	Vujadin Boskov	- Sir Bobby Robson
		Gérard Banide		Giancarlo De Sisti	Alberto Ormaetxea	Udo Lattek
	Sir Bobby Robson		Ernst Happel			
	Bob Paisley	Jean-Claude Suaudeau		Nils Liedholm	Alfredo di Stéfano	Ernst Happel
	Joe Fagan	Aimé Jacquet	Jupp Heynckes	Giovanni Trapattoni	Alfredo di Stéfano	Otto Rehhagel
	Howard Kendall	Aimé Jacquet	Udo Lattek	Osvaldo Bagnoli	Terry Venables	Aimé Jacquet
	Sir Kenny Dalglish		Erich Ribbeck	Sven-Göran Eriksson	· · · ·	Luis Molowny
	Howard Kendall	Aimé Jacquet	Udo Lattek	Ottavio Bianchi	Terry Venables	Leo Beenhakker
	Sir Kenny Dalglish	-	Otto Rehhagel	Arrigo Sacchi	Leo Beenhakker	Leo Beenhakker
	George Graham	Arsène Wenger	Jupp Heynckes	Giovanni Trapattoni	Leo Beenhakker	Ottavio Bianchi
	Sir Kenny Dalglish		Jupp Heynckes	Arrigo Sacchi	John Toshack	John Toshack
	George Graham	Arsène Wenger	Jupp Heynckes	Vujadin Boskov	Javier Irureta	Karl-Heinz Feldkamp
	Howard Wilkinson	-		Fabio Capello	Luis Aragonés	Christoph Daum
	-	Arsène Wenger	Otto Rehhagel	Fabio Capello	Johan Cruyff	Johan Cruyff
	Sir Alex Ferguson	Artur Jorge	Friedel Rausch	Fabio Capello	Arsenio Iglesias	Fabio Capello
1994/95	Sir Kenny Dalglish	Jean-Claude Suaudeau	Otto Rehhagel	Marcello Lippi	Jorge Valdano	Marcello Lippi
1995/96	Sir Alex Ferguson	Patrice Bergues	Ottmar Hitzfeld	Fabio Capello	Radomir Antić	Ottmar Hitzfeld
1996/97	Sir Alex Ferguson	Jean Tigana	Giovanni Trapattoni	Marcello Lippi	Fabio Capello	Sir Bobby Robson
1997/98	Arsène Wenger	Daniel Leclercq	Otto Rehhagel	Marcello Lippi	Bernd Krauss	Radomir Antić
1998/99	Arsène Wenger	Élie Baup	Ottmar Hitzfeld	Alberto Zaccheroni	Louis van Gaal	Ottmar Hitzfeld
1999/00	Sir Alex Ferguson	Claude Puel	Christoph Daum	Sven-Göran Eriksson	Txetxu Rojo	Sven-Göran Eriksson
2000/01	Sir Alex Ferguson	Jacques Santini	Huub Stevens	Fabio Capello	Luis Aragonés	Ottmar Hitzfeld
2001/02	Arsène Wenger	Jacques Santini	Ottmar Hitzfeld	Fabio Capello	Rafael Benítez	Javier Irureta
	Sir Alex Ferguson	Paul Le Guen	Ottmar Hitzfeld	Marcello Lippi	Vicente del Bosque	Vicente del Bosque
	Arsène Wenger	Vahid Halilhodzic	Thomas Schaaf	Carlo Ancelotti	Rafael Benítez	Javier Irureta
	José Mourinho	Paul Le Guen	Falko Götz	Roberto Mancini	Frank Rijkaard	Carlo Ancelotti
	Sir Alex Ferguson	Gérard Houllier	Thomas Doll	Fabio Capello	Frank Rijkaard	Frank Rijkaard
	Sir Alex Ferguson	Gérard Houllier	Armin Veh	Roberto Mancini	Fabio Capello	Roberto Mancini
	Sir Alex Ferguson	Laurent Blanc	Ottmar Hitzfeld	Roberto Mancini	Bernd Schuster	Sir Alex Ferguson
2007/06						0

Table VIII. **Top European soccer coaches of the season.** For each season, we report the best coach of each of the national leagues we consider in this paper (see Table I). Empty cells indicate that no data are at our disposal for the specific combination of league/season. In the rightmost column, we report the best coach of each season obtained on the basis of the combination of all data at our disposal, including national and international competitions.

Season	England	France	Germany	Italy	Spain	Combined
2009/10	Carlo Ancelotti	Jean Fernandez	Louis van Gaal	Claudio Ranieri	Pep Guardiola	José Mourinho
2010/11	Sir Alex Ferguson	Rudi Garcia	Jürgen Klopp	Massimiliano Allegri	Pep Guardiola	Pep Guardiola
2011/12	Roberto Mancini	René Girard	Jürgen Klopp	Antonio Conte	José Mourinho	Pep Guardiola
2012/13	Sir Alex Ferguson	Carlo Ancelotti	Jürgen Klopp	Antonio Conte	José Mourinho	Jupp Heynckes
2013/14	José Mourinho	Laurent Blanc	Jürgen Klopp	Antonio Conte	Diego Simeone	Diego Simeone
2014/15	José Mourinho	Laurent Blanc	Dieter Hecking	Massimiliano Allegri	Luis Enrique	Luis Enrique
2015/16	Claudio Ranieri	Laurent Blanc	Pep Guardiola	Massimiliano Allegri	Diego Simeone	Luis Enrique
2016/17	Jürgen Klopp	Leonardo Jardim	Carlo Ancelotti	Massimiliano Allegri	Luis Enrique	Zinédine Zidane
2017/18	José Mourinho	Unai Emery	Ralph Hasenhüttl	Massimiliano Allegri	Ernesto Valverde	Zinédine Zidane
2018/19	Pep Guardiola	Thomas Tuchel	Lucien Favre	Massimiliano Allegri	Ernesto Valverde	Ernesto Valverde
2019/20	Jürgen Klopp	Thomas Tuchel	Julian Nagelsmann	Maurizio Sarri	Zinédine Zidane	Julian Nagelsmann

Table IX. Top European soccer coaches of the season. Continuation of Table VIII.

Season	NBA	Season	NBA
1946/47	Red Auerbach	1983/84	K.C. Jones
1947/48	Buddy Jeannette	1984/85	K.C. Jones
1948/49	John Kundla	1985/86	K.C. Jones
1949/50	John Kundla		K.C. Jones
1950/51	Les Harrison	1987/88	Pat Riley
1951/52	John Kundla	1988/89	Chuck Daly
1952/53	John Kundla	1989/90	Rick Adelman
1953/54	John Kundla	1990/91	Mike Dunleavy
1954/55	Al Cervi	1991/92	Phil Jackson
1955/56	George Senesky	1992/93	Phil Jackson
1956/57	Red Auerbach	1993/94	Rudy Tomjanovich
1957/58	Red Auerbach	1994/95	Rudy Tomjanovich
1958/59	Red Auerbach	1995/96	Phil Jackson
1959/60	Red Auerbach	1996/97	Phil Jackson
1960/61	Red Auerbach	1997/98	Phil Jackson
1961/62	Red Auerbach	1998/99	Gregg Popovich
1962/63	Red Auerbach	1999/00	Phil Jackson
1963/64	Red Auerbach	2000/01	Phil Jackson
1964/65	Red Auerbach	2001/02	Phil Jackson
1965/66	Red Auerbach		Gregg Popovich
1966/67	Alex Hannum	2003/04	Phil Jackson
1967/68	Bill Russell	2004/05	Gregg Popovich
1968/69	Bill Russell	2005/06	Avery Johnson
1969/70	Red Holzman		Gregg Popovich
1	Larry Costello	2007/08	Doc Rivers
1971/72	Bill Sharman	2008/09	Phil Jackson
1972/73	Red Holzman	2009/10	Phil Jackson
	Larry Costello	2010/11	Rick Carlisle
	K.C. Jones	2011/12	Erik Spoelstra
	Tom Heinsohn		Gregg Popovich
	Jack Ramsay		Gregg Popovich
	Dick Motta		Steve Kerr
	Lenny Wilkens		Steve Kerr
	Billy Cunningham		Steve Kerr
1980/81	Bill Fitch	2017/18	Steve Kerr
1981/82	Billy Cunningham	2018/19	Nick Nurse
1982/83	Billy Cunningham	2019/20	Frank Vogel

Table X. Top NBA coaches of the season. We consider NBA games only. We report the name of the top coach of the season according to our ranking. Weights of the network connections are obtained by setting $\beta = 0$ in Eq. (1).

- [2] Kleinberg, J. M. (1999) Authoritative sources in a hyperlinked environment. *Journal of the ACM (JACM)*, 46(5), 604–632.
- [3] Chen, P., Xie, H., Maslov, S. & Redner, S. (2007) Finding scientific gems with Google's PageRank algorithm. *Journal of Informetrics*, 1(1), 8–15.
- [4] Radicchi, F., Fortunato, S., Markines, B. & Vespignani, A. (2009) Diffusion of scientific credits and the ranking of scientists. *Physical Review E*, **80**(5), 056103.
- [5] Bergstrom, C. T., West, J. D. & Wiseman, M. A. (2008) The eigenfactor[™] metrics. *Journal of Neuroscience*, 28(45), 11433– 11434.
- [6] Kempe, D., Kleinberg, J. & Tardos, É. (2003) Maximizing the spread of influence through a social network. In *Proceedings of* the Ninth ACM SIGKDD International Conference on Knowledge Discovery and Data mining, pages 137–146.
- [7] Lü, L., Chen, D., Ren, X.-L., Zhang, Q.-M., Zhang, Y.-C. & Zhou, T. (2016) Vital nodes identification in complex networks. *Physics Reports*, 650, 1–63.
- [8] Erkol, Ş., Castellano, C. & Radicchi, F. (2019) Systematic comparison between methods for the detection of influential spreaders in complex networks. *Scientific Reports*, 9(1), 1–11.
- [9] Erkol, Ş., Mazzilli, D. & Radicchi, F. (2020) Influence maximization on temporal networks. *Physical Review E*, **102**(4), 042307.
- [10] Barrat, A., Barthelemy, M., Pastor-Satorras, R. & Vespignani, A. (2004) The architecture of complex weighted networks. *Proceedings of the National Academy of Sciences*, **101**(11), 3747– 3752.
- [11] Bonacich, P. (1987) Power and centrality: A family of measures. *American Journal of Sociology*, 92(5), 1170–1182.
- [12] Duch, J., Waitzman, J. S. & Amaral, L. A. N. (2010) Quantifying the performance of individual players in a team activity. *PloS One*, 5(6), e10937.
- [13] Buldu, J. M., Busquets, J., Echegoyen, I. et al. (2019) Defining a historic football team: Using Network Science to analyze Guardiola's FC Barcelona. *Scientific Reports*, 9(1), 1–14.
- [14] Chacoma, A., Almeira, N., Perotti, J. I. & Billoni, O. V. (2020) Modeling ball possession dynamics in the game of football. *Physical Review E*, **102**, 042120.
- [15] Grund, T. U. (2012) Network structure and team performance: The case of English Premier League soccer teams. *Social Networks*, **34**(4), 682–690.
- [16] Sumpter, D. (2016) Soccermatics: mathematical adventures in the beautiful game. Bloomsbury Publishing.
- [17] Skinner, B. (2010) The price of anarchy in basketball. *Journal* of *Quantitative Analysis in Sports*, **6**(1).
- [18] Clauset, A., Kogan, M. & Redner, S. (2015) Safe leads and lead changes in competitive team sports. *Physical Review E*, **91**(6), 062815.
- [19] Ribeiro, H. V., Mukherjee, S. & Zeng, X. H. T. (2016) The advantage of playing home in NBA: Microscopic, team-specific and evolving features. *PloS One*, **11**(3), e0152440.
- [20] Park, J. & Newman, M.E. (2005) A network-based ranking system for US college football. *Journal of Statistical Mechanics: Theory and Experiment*, 2005(10), P10014.
- [21] Radicchi, F. (2011) Who is the best player ever? A complex network analysis of the history of professional tennis. *PloS One*, 6(2), e17249.

- [22] O'Brien, J. D. & Gleeson, J. P. (2021) A complex networks approach to ranking professional Snooker players. *Journal of Complex Networks*, 8, cnab003.
- [23] Saavedra, S., Powers, S., McCotter, T., Porter, M. A. & Mucha, P. J. (2010) Mutually-antagonistic interactions in baseball networks. *Physica A: Statistical Mechanics and its Applications*, 389(5), 1131–1141.
- [24] Radicchi, F. (2012) Universality, limits and predictability of gold-medal performances at the Olympic Games. *PloS One*, 7(7), e40335.
- [25] Goff, B., Wilson, D. & Zimmer, D. (2019) The effect of management changes on winning in professional sports: Analysis using a dynamic lag adjustment model. *Managerial and Decision Economics*, **40**(8), 982–992.
- [26] Madum, A. (2016) Managerial Turnover and Subsequent Firm Performance: Evidence from Danish Soccer Teams.. *International Journal of Sport Finance*, **11**(1).
- [27] Besters, L. M., van Ours, J. C. & van Tuijl, M. A. (2016) Effectiveness of in-season manager changes in English Premier League Football. *De Economist*, **164**(3), 335–356.
- [28] Muehlheusser, G., Schneemann, S. & Sliwka, D. (2016) The impact of managerial change on performance: The role of team heterogeneity. *Economic Inquiry*, 54(2), 1128–1149.
- [29] Xu, Q., Zhang, Y.-B., Zhang, J. & Lv, X.-G. (2015) Improved TOPSIS model and its application in the evaluation of NCAA basketball coaches. *Modern Applied Science*, 9(2), 259.
- [30] Hu, Z.-H., Zhou, J.-X., Zhang, M.-J. & Zhao, Y. (2015) Methods for ranking college sports coaches based on data envelopment analysis and PageRank. *Expert Systems*, **32**(6), 652–673.
- [31] English Premier League. https://www.premierleague. com. Accessed: 2021-03-22.
- [32] French Ligue 1. https://www.ligue1.com/en. Accessed: 2021-03-22.
- [33] German Bundesliga. https://www.bundesliga.com/en/ bundesliga. Accessed: 2021-03-22.
- [34] Italian Serie A. http://www.legaseriea.it/en/. Accessed: 2021-03-22.
- [35] Spanish La Liga. https://www.laliga.com/en-US. Accessed: 2021-03-22.
- [36] Union of European Football Associations. https://www.uefa.com. Accessed: 2021-03-22.
- [37] Portuguese Primeira Liga. https://www.ligaportugal. pt/en/homepage/. Accessed: 2021-03-22.
- [38] Petersen, A. M., Jung, W.-S. & Stanley, H. E. (2008) On the distribution of career longevity and the evolution of home-run prowess in professional baseball. *EPL (Europhysics Letters)*, 83(5), 50010.
- [39] Petersen, A. M., Jung, W.-S., Yang, J.-S. & Stanley, H. E. (2011) Quantitative and empirical demonstration of the Matthew effect in a study of career longevity. *Proceedings of the National Academy of Sciences*, **108**(1), 18–23.
- [40] Clauset, A., Shalizi, C. R. & Newman, M.E. (2009) Powerlaw distributions in empirical data. *SIAM review*, Quantitative and empirical demonstration of the Matthew effect in a study of career longevity. *Proceedings of the National Academy of Sciences*, **51**(4), 661–703.
- [41] National Basketball Association. https://www.nba.com. Accessed: 2021-03-22.
- [42] Wikipedia page of the American Basketball Association. https://en.wikipedia.org/wiki/American_ Basketball_Association. Accessed: 2021-03-22.

- [43] Motegi, S. & Masuda, N. (2012) A network-based dynamical ranking system for competitive sports. *Scientific Reports*, 2, 904.
- [44] Mariani M.S., Medo M. & Zhang Y.C. (2015) Ranking nodes in growing networks: When PageRank fails. *Scientific Reports*, 5(1), 1–10.
- [45] Liao H., Mariani M.S., Medo M., Zhang Y.C. & Zhou M.Y. (2017) Ranking in evolving complex networks. *Physics Re-*
- [46] Zhou Y., Wang R., Zhang Y.C., Zeng A. & Medo M. (2020) Limits of PageRank-based ranking methods in sports data. arXiv:2012.06366.
- [47] Masuda, N., Kawamura, Y & Kori, H. (2009) Impact of hierarchical modular structure on ranking of individual nodes in directed networks. *New Journal of Physics*, **11**(11), 113002.